Georgia Southern University

Georgia Southern Commons

Armstrong Women's Basketball Team Archives

Armstrong Women's Basketball Archives

2014

2014 AASU Women's Basketball Guide

Armstrong State University

Follow this and additional works at: https://digitalcommons.georgiasouthern.edu/armstrong-basket-wmn-team

Recommended Citation

Armstrong State University, "2014 AASU Women's Basketball Guide" (2014). *Armstrong Women's Basketball Team Archives*. 39.

https://digitalcommons.georgiasouthern.edu/armstrong-basket-wmn-team/39

This media guide is brought to you for free and open access by the Armstrong Women's Basketball Archives at Georgia Southern Commons. It has been accepted for inclusion in Armstrong Women's Basketball Team Archives by an authorized administrator of Georgia Southern Commons. For more information, please contact digitalcommons@georgiasouthern.edu.







2013-14 Armstrong Women's Basketball Squad. Standing (l-r): Morgan Mitchell, Amber Howell, Nichole Findura, Hanna Bognar, Brigitta Barta, Mauri Wells, Laura Redmond. Sitting (l-r): Bryonna Davis, Dee Hayward, Tyler Carlson, Stephenie Coney, Amber Johnson, Adoniah Lewis, Tori Klewicki-McNutt.

2013-14 Armstrong Atlantic State University Pirate Women's Basketball Roster

No.	NAME	Нт.	CL.	Pos.	Hometown / Previous School
0	Brigitta Barta	6-0	Fr.	F	Budapest, Hungary / University of Debrecen
2	Morgan Mitchell	5-9	Sr.	F	Lilburn, Ga. / Parkview HS
10	Dee Hayward	5-7	Jr.	G	Glasgow, Scotland / Leeds Met University
12	Stephenie Coney	5-2	Sr.	G	Miami, Fla. / Santa Fe CC
14	Amber Howell	5-11	Jr.	F	Athens, Ga. / Central Georgia Tech
15	Adoniah Lewis	5-9	Jr.	G	Auckland, New Zealand / Hillsborough CC
21	Tyler Carlson	5-6	Sr.	G	Richmond Hill, Ga. / Mars Hill
22	Bryonna Davis	5-8	Sr.	G	Gary, Ind. / Michigan State
23	Mauri Wells	6-0	Sr.	F/C	Rome, Ga. / Rome HS
24	Tori Klewicki-McNutt	5-8	Sr.	G	DeWitt, Mich. / Grand Valley State
25	Nichole Findura	6-2	Fr.	C	Stockbridge, Ga. / Woodland HS
30	Amber Johnson	5-8	Jr.	G	Decatur, Ga. / Central Georgia Tech
31	Laura Redmond	5-9	Fr.	G	Atlanta, Ga. / St. Pius X
32	Hanna Bognar	6-2	Jr.	C	Tata, Hungary / Seward CC
HEAD	Coach: Fala Bullock				

Assistant Coaches: CJ Pace, Shanae Vaifanua Volunteer Assistant Coach: Emery Davis

T ABLE OF CONTENTS



Contents

2013-14 Roster/Team Photo
2013-14 Outlook
Head Coach Fala Bullock
Assistant Coaches CJ Pace and Shanae Vaifanua
2013-14 Player Profiles6-16
Pirates on the Internet
Armstrong Atlantic State University
Armstrong Administration
Athletic Department Staff
Alumni Arena
Armstrong Athletic Training
2013-14 Opponents
Armstrong Basketball Media Services
2012-13 Season Review
2012-13 Results/Statistics
2012-13 Armstrong Player/Team Highs
The Peach Belt Conference 30-33
Armstrong Records
Honors38
All-Time Records 39
All-Time Results
This Is Savannah
2013-14 Schedule BC

Quick Facts

Location	Savannah, Ga. 31419
Founded	
Enrollment	7,500
Nickname	Pirates
Colors	Maroon and Gold
Athletics Webpage	
Affiliation	NCAA Division II
Conference	Peach Belt
Home Gym	Alumni Arena
Capacity	
President	
Athletic Director	Lisa Sweany
Women's Basketball Head Coach	Fala Bullock
Record at Armstrong (Years)	First Season
Overall Coaching Record (Years)	
2012-13 Overall Record	
2012-13 PBC Record/Finish	
Assistant Coaches	CJ Pace, Sh <mark>anae Vaifan</mark> ua

CREDITS

The 2013-14 Armstrong Atlantic State University media guide was published by the Armstrong Office of Sports Communications, Chad Jackson, director. Armstrong head coach Fala Bullock also contributed to this publication. For more information regarding the Armstrong women's basketball program, please contact:

Chad Jackson
Director of Sports Communications
Phone: 912-344-3114

Fax: 912-344-3422

Fala Bullock Head Women's Basketball Coach

Phone: 912-344-3110 Fax: 912-344-3422

E-Mail: Chad.Jackson@armstrong.edu E-Mail: Fala.Bullock@armstrong.edu



ARMSTRONG ATHLETIC DEPARTMENT PHONE DIRECTORY

Main Numbers	
Athletic Department	912-344-2813
Athletics FAX	912-344-3422

Administration Lisa Sweany Athletic Director Jennifer Rushton, Assoc. AD/Compliance Chad Jackson, Sports Communications Michael Smoose, Assistant AD / Marketing Adam Tom, Assistant AD / Facilities Dr. Donald Anderson, Student Services Ken Tessier, Head Athletic Trainer Caroline Brif, Asst. Athletic Trainer Derek Smith, Graduate Assistant 912-344-2813

Coaching Staff	
Calvain Culberson, Baseball	912-344-3147
Evans Davis, Interim Men's Basketball	912-344-2690
Brandon Chappell, Asst. Men's Basketball	912-344-2992
Zach Corliss, Asst. Men's Basketball	912-344-2598
Fala Bullock, Women's Basketball	912-344-3110
C.J. Pace, Asst. Wm. Basketball	912-344-2674
Shanae Vaifanua, Asst. Wm. Basketball	912-344-3117
Michael Sergi, Men's Cross Country	912-344-2371
Michael Butler, Men's & Women's Golf	912-344-2752
Simon Earnshaw, Tennis	912-344-3195
Iuliia Sherrod, Asst. Tennis	912-344-3195
Eric Faulconer, Women's Soccer	912-344-3095
Ted Evans, Softball	912-344-2727
Will Condon, Volleyball	912-344-3239
Alli Arbogast, Asst. Volleyball	912-344-3206

Other Numbers	
Press Table (Basketball)	912-344-3200
	912-344-2729
Armstrong Training Room	912-344-2866





BULLOCK ERA BEGINS WITH EXCITEMENT

The Armstrong women's basketball team gathered some momentum heading into the 2013-14 season by winning its last five games of the regular season, its longest winning streak since the 2004-05 season. As a result, the Pirates played their way into the Peach Belt Conference tournament.

Head coach Matt Schmidt resigned in the offseason to take an assistant coaching position at Duquesne University and head coach Fala Bullock, a former DII student-athlete at Northeastern State and assistant coach at Columbus State, was hired to replace him in June. She began the Central Georgia Tech junior college program from scratch and went 25-6 in 2012-13, advancing to the GCAA Championships.

So with a coaching change in the works for 2013-14, one might think that the momentum could not be maintained, but coach Fala Bullock is committed to

manual distribution of the second of the sec

SENIOR MAURI WELLS LED THE PBC IN REBOUNDING FOR A SECOND CONSECUTIVE YEAR, AVERAGING 9.7 REBOUNDS PER GAME. SHE IS THE THIRD PIRATE TO LEAD THE PBC IN REBOUNDING IN BACK-TO-BACK SEASONS.

keeping Armstrong women's basketball on the rise for this upcoming season as well as the future.

The Pirates return eight players and four starters from last season's squad for 2013-14, which gives coach Bullock a good foundation with which to build.

Armstrong will first and foremost look to senior forward **Mauri Wells** (6-0, Sr., Rome, Ga.) to do what she has done for three seasons - give the Pirates a double-double almost every night out. The PBC's leading rebounder each of the last two seasons, Wells missed the first

month of the season in 2012-13 but returned to average 8.7 points and 9.7 rebounds per game and she has 35 career double-doubles. She also enters her senior season needing just 225 rebounds to become only the second Armstrong player to record 1,000 career rebounds.

The frontcourt also returns senior center **Hanna Bognar** (6-2, Sr., Tata, Hungary), who blocked 19



SENIOR BRYONNA DAVIS AVERAGED 8.9 POINTS PER GAME AS A JUNIOR AND SCORED IN DOUBLE DIGITS IN HER FIRST SIX GAMES AS A PIRATE

shots in just 153 minutes of action and will look to improve her offensive game while remaining stalwart defensively. Also returning for the Pirates is senior guard/forward **Morgan Mitchell** (5-9, Sr., Lilburn, Ga.), who will focus solely on basketball this season after wrapping up a very successful four-year career with the Armstrong women's soccer program.

Newcomers to the frontcourt for coach Bullock include two more six-footers in freshmen **Brigitta Barta** (6-0, Fr., Budapest, Hungary) and **Nichole Findura** (6-2, Fr., Stockbridge, Ga.), as well as junior college transfer **Amber Howell** (5-11, Jr., Athens, Ga.). Howell played for coach Bullock at Central Georgia Tech last season while Barta was a member of the Hungarian U16 national team as a youth player in her native country. Findura was a multi-sport standout at Woodland HS.

The scoring load for the Pirates in 2012-13 was shouldered by shooting guard **Tori Klewicki-McNutt** (5-8, Sr., DeWitt, Mich.), as she led the Pirates and ranked among the PBC's leaders at 11.5 points per game. A preseason injury, however, will keep her out





For Future Of Pirate Basketball



SENIOR STEPHENIE CONEY AVERAGED 6.4 POINTS PER GAME AND LED THE PIRATES IN ASSISTS (76) AND STEALS (36) AS A JUNIOR

of action this season. That means that the Pirates will be looking to senior Bryon**na Davis** (5-8, Sr., Gary, Ind.) to recapture the scoring form she displayed early on in 2012-13 when she scored in double digits in her first six games as a Pirate. Also expected to step up offensively in her senior season is Tyler Carlson (5-6, Sr., Richmond Hill, Ga.), who averaged 7.3 points per game

last year after spending two seasons at Mars Hill College and ranked among the Peach Belt's leaders in assist/turnover ratio.

Newcomers at guard for the Pirates include Central Georgia Tech transfer **Amber Johnson** (5-8, Jr., Decatur, Ga.) as well as New Zealand native **Adoniah Lewis** (5-9, Jr., Auckland, New Zealand) and freshman **Laura Redmond** (5-9, Fr., Atlanta, Ga.). Johnson, like teammate Amber Howell, played for Coach Bullock at Central Georgia Tech and Lewis averaged 9.3 points per game at Hillsborough (Fla.) CC a season ago. Redmond was a part of the GHSA AAA State Champion St. Pius X squad a year ago.

Coach Bullock is excited to install her quick tempo offensive and defensive schemes which means that the point guard position will be perhaps the most important spot on the court for Armstrong this season. Returning for the Pirates are a pair of point guards with experience in senior **Stephenie Coney** (5-2, Sr., Miami, Fla.) as well as junior **Dee Hayward** (5-7, Jr., Glasgow, Scotland). Coney dished out a team-high 76

assists last season while also averaging 6.4 points per game, while Hayward saw action in 26 games with 39 assists. If needed, the Pirates can also use Johnson and Carlson at the point.

The schedule for coach Bullock and the Pirates begins with an exhibition contest at Division I crosstown rival Savannah State on October 31st. Armstrong will play six of its first eight games on the road, including tough tests at Benedict, Tampa, nationally-ranked Limestone and Eckerd in the non-conference slate. The Pirates will also host non-conference contests against Columbia (SC) and Coker.

Defending PBC regular season champion Clayton State has been picked to capture the league's title in 2013-14 with North Georgia picked to finish second in a preseason vote of the league's coaches. PBC Tournament finalist Flagler was picked to finish third, followed by USC Aiken, Columbus State, Montevallo and GRU Augusta (formerly Augusta State). Young Harris was picked to finish eighth, followed by Lander, Georgia College, UNC Pembroke, Armstrong, Francis Marion and Georgia Southwestern.



First-place votes in parenthesis. As voted on by the PBC Women's Coaches; Coaches could not vote for own team.

2013-14 PEACH BEIT PRESEASON WOMEN'S BASKETBALL POLL

Rĸ	SCHOOL	Votes
1.	Clayton State	168 (12
2.	North Georgia	153 (2)
3.	Flagler	130
4.	USC Aiken	115
5.	Columbus State	109
6.	Montevallo	100
7.	GRU Augusta	99
8.	Young Harris	81
9.	Lander	80
10.	Georgia College	75
11.	UNC Pembroke	50
12.	Armstrong	46
13.	Francis Marion	42
14.	Georgia Southwestern	16

2013-14 PBC Preseason All-Conference Team

Jaymee Carnes, North Georgia Mimi Hill, North Georgia Shorty Spencer, Flagler Taylor Beverly, Montevallo Ladondra Johnson, Young Harris

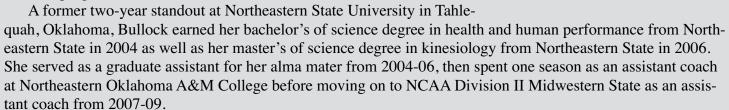


FALA BULLOCK HEAD WOMEN'S BASKETBALL COACH

The Armstrong Atlantic State University athletic department announced the hiring of Fala Bullock on June 20th as the Pirates' new head women's basketball coach. Bullock becomes the eighth head women's basketball coach in Armstrong history.

Bullock joins Armstrong from Central Georgia Technical College in Macon, Ga., where she started the program in 2011 and directed the Cougars to an impressive 25-6 record in just their second season of competition in 2012-13, advancing to the GCAA Championships.

No stranger to the Peach Belt Conference, Bullock was the assistant coach as well as the Senior Woman's Administrator (SWA) at Columbus State for two years. The Cougars featured WBCA first-team All-American selection Phoebe Smith and compiled a 32-23 record in her two seasons with the program.



The Irvine, California, native began her intercollegiate career at Irvine Valley College, transferring to Northeastern State as a junior and leading the RiverHawks to a Lone Star Conference championship and a first NCAA postseason berth as the team's captain in 2003.

Bullock and her husband, Dermayne, were married in June of 2011 and the couple reside in Savannah.

ARMSTRONG	C oach	IING RECO	ORDS
Солсн	Yrs	RECORD	Рст.
B.J. Ford	10	121-121	.500
Larry Tapp	2	8-39	.170
Lenny Passink	5	72-55	567

COACH	YRS	K ECORD	PCT.
B.J. Ford	10	121-121	.500
Larry Tapp	2	8-39	.170
Lenny Passink	5	72-55	.567
Kim Bynum	2	21-35	.389
Lynn Jarrett	4	46-63	.422
Roger Hodge	7	138-97	.587
Matt Schmidt	5	60-73	.451
Total	35	466-483	.491





Assistant Coaches CJ Pace and Shanae Vaifanua



CJ PACE Assistant Coach

CJ Pace begins her first season as assistant coach for the Armstrong Atlantic State University women's basketball team in 2013-14.

Pace joins the Pirates from Georgia Perimeter College, where she served as an assistant coach for the 2012-13 season. A former two-year standout at the University of South Carolina, Pace averaged 7.6 points per game and ranked among the SEC's leaders in rebounding at 5.9 per game as a senior. She played professionally in Portugal and Peru before starting her coaching career as an assistant at Chipola College, where she played for two seasons and earned her associate degree in 2007.

The Atlanta, Ga., native earned her bachelor's of arts degree in sociology from the University of South Carolina in August, 2010.




SHANAE VAIFANUA GRADUATE ASSISTANT COACH

Shanae Vaifanua begins her first season as a graduate assistant coach for the Armstrong Atlantic State University women's basketball program in 2013-14.

Vaifanua joins Armstrong from Dixie State College in Utah, where she was a four-year starter for the Storm from 2008-12 and left the school as the fourth all-time leading scorer, third all-time leading rebounder while ranking third all-time in assists and second all-time in steals.

The Hurricane, Utah, native received her bachelor's degree in human communication in 2012 and will be pursuing her graduate degree in communication and leadership from Armstrong beginning this fall.











Mauri Wells

SENIOR FORWARD/CENTER 6-0 • ROME, GA.



2012-13

Played in 19 games, making 14 starts as a junior for the Pirates ... Averaged 8.7 points and 9.7 rebounds per game ... Led the Peach Belt Conference in rebounding for a second straight season ... Grabbed 21 rebounds in Armstrong's 63-56 win over Flagler on Feb. 16 ... Also grabbed 16 rebounds at Francis Marion on Feb. 25 ... Notched 10 games with 10+ rebounds ... Scored a season-high 16 points twice, at UNC Pembroke on Feb. 3 and at USC Aiken on Feb. 23 ... Reached double digit scoring in eight games and recorded six double-doubles on the season ... Member of the PBC Presidential Honor Roll.

2011-12

Started all 26 games for the Pirates as a sophomore ... Averaged a team-leading 12.2 points and 13.0 rebounds per game ... Earned third team All-Peach Belt Conference honors ... PBC Player of the Week (Nov. 21) ... Led the Peach Belt and ranked fourth in NCAA Division II in total rebounding ... Also ranked second in the PBC in free throw percentage at 78.2 percent (79-of-101) ... Ranked 11th in scoring ... Notched 17 double-doubles on the season, sixth-most in NCAA Division II ... Reached double digit scoring in 19 games and double digit rebounds in 22 games ... Scored a career-high 22 points at Lander on Feb. 1 ...



WELLS' GAME HIGHS

Points:

22 at Lander, 2/1/12

REBOUNDS:

24 vs. Edward Waters, 11/29/11

Grabbed an Alumni Arena-record 24 rebounds against Edward Waters on Nov. 29 ... Member of the PBC Presidential Honor Roll.

2010-11

Played in all 26 games, starting 23, for the Lady Pirates as a freshman ... Averaged 11.9 points and 9.7 rebounds per game ... Ranked



third in the PBC in rebounding, eighth in field goal percentage (.481), 11th in free throw percentage (.743) and 16th in scoring ... Notched a double-double in her Armstrong debut with 15 points and 10 rebounds at Converse on Nov. 12 ... Scored a season-high 21 points against Flagler on Jan. 3 ... Grabbed a season-high 15 rebounds three times, at Flagler on Feb. 2, against Georgia Southwestern on Feb. 10 and against Francis Marion on Feb. 5 ... Notched 12 double-doubles during the season ... Member of the PBC Presidential Honor Roll.

HIGH SCHOOL

Played for four years at Rome High School ... Earned second-team All-State honors as a senior, as well as Region and Area Player of the Year honors ... Georgia Player of the Game in the GA/TENN All-Star Game in 2010 ... Region Tournament MVP ... Scored 1,000+ career points for the Wolves.

PERSONAL

Born Mauri Wells on November 15, 1991, in Rome, Ga., her hometown ... Daughter of Deidra and Jeff Wells ... Majoring in physical therapy ... Enjoys playing basketball and drawing ... Lists Candace Parker and LeBron James as favorite sports personalities.

Mauri Wells' Career Statistics

Year	GP-GS	MIN	FG-FGA	PCT	3PM-3PA	PCT	FTM-FTA	PCT	OR-DR-TR	RPG	TP	PPG	AST	TO	BS	ST
2010-2011	26-23	804	112-233	.481	10-28	.357	75-101	.743	94-159-253	9.7	309	11.9	24	72	19	25
2011-2012	26-26	887	110-241	.456	17-47	.362	79-101	.782	119-219-338	13.0	316	12.2	33	56	17	43
2012-2013	19-14	542	67-170	.394	3-20	.150	28-35	.800	68-116-184	9.7	165	8.7	18	27	12	19
3 Years	71-62	2233	289-644	.449	30-95	.316	182-237	.768	281-494-775	10.9	790	11.1	75	155	48	87





Morgan Mitchell

Senior Forward

5-9 • LILBURN, GA.

2012-13

Saw action in five games as a junior for the Pirates ... Will join the Pirates full-time as a senior after wrapping up a stellar four-year career with the Armstrong women's soccer squad.

2011-12

Played in seven games as a sophomore for the Pirates ... Notched three points, 10 rebounds and five assists in 34 minutes of action.

2010-11

Joined the Lady Pirates in December and played in 20 games, starting 18, for the Pirates ... Averaged 2.2 points, 3.6 rebounds and 2.6 assists per game ... Scored a season-high eight points with a season-high 10 rebounds at Georgia College on Jan. 15 ... Also grabbed 10 rebounds at Augusta State on Jan. 12 ... Dished out five assists twice, against Mount Olive on Dec. 17 and against Lander on Jan. 19 ... Member of the PBC Presidential Honor Roll.

HIGH SCHOOL

Played for three seasons at Parkview HS ... Also played women's soccer.



MITCHELL'S GAME HIGHS

Points:

8 at Georgia College, 1/15/11

REBOUNDS:

10 at Georgia College, 1/15/11 at Augusta State, 1/12/11



PERSONAL

Born Morgan Leigh Mitchell on March 17, 1991, in Lilburn, Ga., her hometown ... Daughter of Sheila and Charlie Mitchell ... Majoring in criminal justice ... Mother, Sheila, played basketball and father, Charlie, played football and ran track at Chadron State University ... Enjoys snowboarding, wakeboarding, skateboarding and working with animals ... Lists Michael Jordan as a favorite sports personality.

Morgan Mitchell's Career Statistics

Year	GP-GS	MIN	FG-FGA	PCT	3PM-3PA	PCT	FTM-FTA	PCT	OR-DR-TR	RPG	TP	PPG	AST	то	BS	ST
2010-2011	20-18	527	18-38	.474	7-18	.389	1-2	.500	17-54-71	3.6	44	2.2	46	59	3	23
2011-2012	7-0	34	1-3	.333	0-1	.000	1-2	.500	4-6-10	1.4	3	0.4	5	6	0	2
2012-2013	5-0	11	0-0	.000	0-0	.000	0-1	.000	1-5-6	1.2	0	0.0	0	1	0	0
3 Years	32-18	572	19-41	.463	7-19	.368	2-5	.400	22-65-87	2.7	47	1.5	51	66	3	25





Tyler Carlson

SENIOR GUARD

5-6 • RICHMOND HILL, GA.

2012-13

Played in all 27 games, making 20 starts for the Pirates as a junior ... Averaged 7.3 points, 2.1 rebounds and 2.4 assists per game ... Ranked eighth in the PBC in assist/turnover ratio (1.8) ... Notched a season-high 20 points at Flagler on Feb. 7 ... Scored 17 points in the Pirates' 79-36 win over Georgia Southwestern on Jan. 21 ... Reached double digit scoring in nine games ... Dished out a season-high six assists in Armstrong's 53-49 win at No. 16 USC Aiken on Feb. 23 ... Member of the PBC Presidential Honor Roll.

PREVIOUS SCHOOL

Played for two seasons at Mars Hill College ... Averaged 10.0 points and 2.7 rebounds per game as a freshman ... Dished out a season-high nine assists against Newberry on Feb. 2, 2011 ... Averaged 12.0 points, 3.5 rebounds and 2.5 assists per game as a sophomore ... Scored a career-high 24 points against Carson-Newman on Feb. 25, 2012 ... Named to the

20 at Flagler, 2/7/13 SAC All-Freshman Team in 2010-11. Assists: HIGH SCHOOL



CARISON'S GAME HIGHS

Points:

6 at USC Aiken, 2/23/13

Played for four years at Richmond Hill HS for former Armstrong assistant coach Elizabeth Bennett ... Earned honorable mention All-State honors in 2010 ... Two-time All-Region first team honoree ... 2008 Bryan County Athlete of the Year ... Three-time team MVP ... Also a standout cross country runner.



Born Tyler Nicole Carlson on February 11, 1992, in Mount Kisco, New York ... Hometown is Richmond Hill, Ga. ... Daughter of Glenn and Denise Carlson ... Majoring in history ... Enjoys working out, listening to music and hanging out with friends ... Lists Diana Taurasi as a favorite sports personality.



Tyler Carlson's Career Statistics

Year	GP-GS	MIN	FG-FGA	PCT	3PM-3PA	PCT	FTM-FTA	PCT	OR-DR-TR	RPG	TP	PPG	AST	TO	BS	ST
2012-2013	3 27-20	624	64-195	.328	30-91	.330	40-50	.800	23-35-58	2.1	198	7.3	24	43	3	30
1 Year	27-20	624	64-195	.328	30-91	.330	40-50	.800	23-35-58	2.1	198	7.3	24	43	3	30





STEPHENIE CONEY

SENIOR GUARD

5-2 • MIAMI, FLA.

2011-12

Started all 27 games for the Pirates as a junior ... Averaged 6.4 points, 1.8 rebounds and 2.8 assists per game ... Reached a season-high 14 points twice, against Columbus State on Jan. 19 and against Flagler on Feb. 16 ... Delivered season-high seven assists at Flagler on Feb. 7 ... Reached double digits in scoring eight times.

JUNIOR COLLEGE

Played for two seasons at Santa Fe CC ... Earned first-team All-Conference honors as a freshman and sophomore ... Scored 683 points in two seasons for the Saints, 14th all-time in Santa Fe CC history, and set a school record by playing in 61 games in two seasons ... Also dished out 244 assists in two seasons, seventh-most all-time.

HIGH SCHOOL

Played for Miami Horland HS ... Second-team Miami Herald All-Dade selection as a senior ... Vikings won state championships in 2009 and 2010 ... Team MVP as a junior and team captain as a senior.



CONEY'S GAME HIGHS

Points:

14 vs. CSU, 1/19/13 & vs. Flagler, 2/16/13

Assists:

7 at Flagler, 2/7/13



PERSONAL

Born Stephenie Coney on November 25, 1991, in Miami, Fla., her hometown ... Daughter of Toscha and Steven Coney ... Majoring in elementary education ... Enjoys watching TV and listening to music ... Lists Dwayne Wade and Rajon Rondo as favorite sports personalities.

STEPHENIE CONEY' CAREER STATISTICS

Year	GP-GS	MIN	FG-FGA	PCT	3PM-3PA	PCT	FTM-FTA	PCT	OR-DR-TR	RPG	TP	PPG	AST	TO	BS	ST
2012-13	27-27	703	65-180	.361	14-60	.233	29-48	.604	5-44-49	1.8	173	6.4	76	70	0	36
1 Year	27-27	703	65-180	.361	14-60	.233	29-48	.604	5-44-49	1.8	173	6.4	76	70	0	36





BRYONNA DAVIS

SENIOR GUARD 5-8 • GARY, IND.



2012-13

Played in 24 games, making 12 starts, for the Pirates as a junior ... Averaged 8.9 ppg and 2.7 rpg ... Scored a season-high 23 points vs. Palm Beach Atlantic on Nov. 25 ... Also notched 21 points against Eckerd on Nov. 9 ... Collected 10 or more points in nine games, including her first six as a Pirate.

PREVIOUS SCHOOL

Played for two seasons at Michigan State University ... Saw action in seven games as a sophomore in 2011-12, averaging 1.9 points per game ... Played in nine games as a freshman in 2010-11, averaging 2.3 points per game ... Scored a career-high nine points vs. Dartmouth on Dec. 18, 2010.

HIGH SCHOOL

Played for three seasons at Merrillville HS in Merrillville, Ind. ... Named Indiana Basketball Coaches Association First-Team All-State honoree and second-team AP All-State honoree as a senior ... 2010 Northwest Indiana Times and Post-Tribune Player of the Year ... Averaged 20.7 points, 3.4 rebounds, 1.9 assist and 3.6 steals as a senior for the Pirates ...

Scored a school-record 559 points and 46 three-pointers in 2010 ... MVP of the Duneland Conference ... Named to the Indiana All-Star Team.



Davis' GAME HIGHS

Points:

23 vs. Palm Beach Atlantic, 11/25/12

THREE-POINTERS MADE:

7 vs. Palm Beach Atlantic, 11/25/12



PERSONAL

Born Bryonna Davis on December 16, 1991, in Gary, Ind., her hometown ... Daughter of Kimberly Adams and Chris Thomas ... Majoring in criminal justice ... Enjoys watching television and playing video games ... Lists Steve Nash and Kevin Durant as favorite sports personalities.

BRYONNA DAVIS' CAREER STATISTICS

Year	GP-GS	MIN	FG-FGA	PCT	3PM-3PA	PCT	FTM-FTA	PCT	OR-DR-TR	RPG	TP	PPG	AST	TO	BS	ST
2012-2013	3 24-12	557	78-221	.353	33-123	.268	25-33	.758	17-48-65	2.7	214	8.9	49	54	1	17
1 Year	24-12	557	78-221	.353	33-123	.268	25-33	.758	17-48-65	2.7	214	8.9	49	54	1	17





Hanna Bognar

SENIOR CENTER

6-2 Tata, Hungary



2012-13

Played in 17 games, making four starts for the Pirates as a junior ... Averaged 3.2 points, 3.1 rebounds and 1.1 blocked shots per game ... Ranked seventh in the Peach Belt in blocked shots per game ... Scored a season-high 18 points on 7-of-9 shooting from the floor against Trinity Baptist on Nov. 12 ... Grabbed a season-high nine rebounds and blocked a season-high six shots against Lynn on Nov. 16 ... Member of the PBC Presidential Honor Roll.

JUNIOR COLLEGE

Played for two seasons at Seward County Community College in Kansas ... Averaged 5.2 points and 5.0 rebounds per game as a sophomore for the Saints ... Blocked a team-high 68 shots (2.19/gm), ranking 13th in the nation in that category ... Averaged 4.3 points and 4.4 rebounds as a freshman ... Blocked 88 shots (2.75/gm), ranking eighth in the nation.

IN HUNGARY

Attended Berzsenyi Dániel Evangélikus Gimnázium in Sopron, Hungary and played for coach Jozset Horvath ... Two-time All-Star and recorded the most blocked shots in the world school championships in Istanbul in 2009 ... Team won the Hungarian School Championships twice and finished runner-up a

... Team won the Hungarian School Championships twice and finished runner-up a third year.



BOGNAR'S GAME HIGHS

Points:

18 vs. Trinity Baptist, 11/12/12

BLOCKED SHOTS:

6 vs. Lynn, 11/16/12



PERSONAL

Born Hanna Bognar on February 29, 1992, in Kaposvar, Hungary ... Hometown is Tata, Hungary ... Daughter of Tibor Bognar and Erika Sill ... Father, Tibor, played basketball professionally in Hungary ... Majoring in psychology ... Enjoys listening to music, traveling and talking with her family through Skype ... Lists Candace Parker and Kevin Durant as favorite sports personalities.

HANNA BOGNAR'S CAREER STATISTICS

Year	GP-GS	MIN	FG-FGA	PCT	3PM-3PA	PCT	FTM-FTA	PCT	OR-DR-TR	RPG	TP	PPG	AST	TO	BS	ST
2012-2013	17-4	153	21-46	.457	0-0	.000	12-16	.750	17-36-53	3.1	54	3.2	3	9	19	3
1 Year	17-4	153	21-46	.457	0-0	.000	12-16	.750	17-36-53	3.1	54	3.2	3	9	19	3





Tori Klewicki-McNutt

SENIOR GUARD
5-8 • DEWITT, MICH.

2012-13

Played in all 27 games, starting 22, for the Pirates as a junior ... Led the team in scoring and ranked 16th in the Peach Belt at 11.6 ppg ... Also averaged 4.1 rpg ... Hit 54-of-152 three-point shots (35.5%), ranking fifth in the PBC in three-point baskets made per game and 63rd in NCAA Division II in three-point field goal percentage ... Scored a season-high 24 points on 9-of-12 shooting from the floor and 4-of-7 three-point shooting at Augusta State on Jan. 12 ... Also scored 24 points at No. 4 Clayton State on Jan. 3 ... Grabbed eight rebounds at Clayton State and at Georgia College on March 2 ... Notched five steals against North Georgia on Dec. 15 ... Member of the PBC Presidential Honor Roll.

PREVIOUS SCHOOL

Played for two seasons at Grand Valley State University ... Played in three games as a sophomore with 11 points and nine rebounds ... Played in all 28 games as a freshman, averaging 4.4 points and 1.3 rebounds per game ... Scored a career-high 13 points against Saginaw Valley State on Jan. 6, 2011.

HIGH SCHOOL

Played for two seasons at DeWitt HS ... Averaged 12.8 points and 4.2 rebounds per game as a junior for the Panthers, earning All-Con-

ference, All-State and BCAM All-State honors ... Named to the Lansing State Journal Dream Team ... Also played at East Lansing HS for the state runner-up team in 2007-08.



PERSONAL

Born Tori Klewicki-McNutt on July 30, 1992, in Lansing, Mich. ... Hometown is DeWitt, Mich. ... Daughter of Heather and Vic McNutt ... Majoring in criminal justice ... Grandfather, Tom Klewicki, played basketball at Michigan State ... Enjoys listening to country music and being outdoors ... Lists Manu Ginobilli and Michael Jordan as favorite sports personalities.

K lewicki-Mc Nutt's G ame Highs

Points:

24 at Augusta State, 1/12/13

REBOUNDS:

8 at Clayton, 1/3/13 & at GC, 3/2/13



Year	GP-GS	MIN	FG-FGA	PCT	3PM-3PA	PCT	FTM-FTA	PCT	OR-DR-TR	RPG	TP	PPG	AST	TO	BS	ST
2012-2013	3 27-22	786	113-283	.399	54-152	.355	31-43	.721	21-91-112	4.1	311	11.5	44	34	6	22
1 Year	27-22	786	113-283	.399	54-152	.355	31-43	.721	21-91-112	4.1	311	11.5	44	34	6	22





Dee Hayward

SENIOR GUARD 5-8 • DEWITT, MICH.

10

2012-13

Played in 26 games for the Pirates as a sophomore ... Averaged 2.6 points, 1.9 rebounds and 1.5 assists per game ... Tied her career high with 12 points against Saginaw Valley State on Dec. 30 ... Also collected 10 points against Anderson (SC) on Nov. 17 ... Dished out six assists at Francis Marion on Feb. 25 ... Member of the PBC Presidential Honor Roll.

2011-12

Played in 25 games as a freshman, averaging 4.8 points, 1.8 rebounds and 2.2 assists per game ... Shot 49.4 percent from the floor (39-of-79) and 73.9 percent from the free throw line (34-of-46) ... Scored a season-high 12 points against Montevallo on Jan. 19 ... Also notched 10 points at Columbus State on Jan. 12 and against Allen on Jan. 28 ... Dished out a season-high six assists at Georgia Southwestern on Jan. 14.

IN SCOTLAND

Attended Leeds Metropolitan University in Scotland ... Member of the Great Britain U-20 National Team, playing in nine games at the 2011 U-20 European Championship Division

A and averaging 24.7 minutes, 5.6 points and 2.6 rebounds per game ... Helped Great Britain to an 8th place finish out of the 16 teams competing in Division A.



Hayward's Game Highs

Points:

12 vs. Saginaw Valley State, 12/30/12 vs. Montevallo, 1/19/12



HIGH SCHOOL

Attended Barrhead High in Glasgow, Scotland ... Played club for Saint Mirren, where she was the Player of the Year and team MVP in 2009, as well as the club's best defensive player in 2008.

PERSONAL

Born Deanne Hayward on July 4, 1991, in Aberdeen, Scotland ... Hometown is Glasgow, Scotland ... Daughter of Marianne Hayward ... Majoring in physical therapy ... Enjoys playing basketball and horse riding ... Lists Usain Bolt as a favorite sports personality.

DEE HAYWARD'S CAREER STATISTICS

Year	GP-GS	MIN	FG-FGA	PCT	3PM-3PA	PCT	FTM-FTA	PCT	OR-DR-TR	RPG	TP	PPG	AST	TO	BS	ST
2011-2012	25-0	478	39-79	.494	7-24	.292	34-46	.739	11-35-46	1.8	119	4.8	55	71	10	23
2012-13	26-0	341	21-59	.356	10-32	.313	16-18	.889	20-29-49	1.9	68	2.6	39	46	6	17
2 Years	51-0	819	60-138	.435	17-56	.304	50-64	.781	31-64-95	1.9	187	3.7	94	117	16	40



JUNIORS AMBER HOWELL AND AMBER JOHNSON

AMBER HOWELL

JUNIOR FORWARD

5-11 • ATHENS, GA.

JUNIOR COLLEGE

Played for two seasons at Central Georgia Technical College for Armstrong head coach Fala Bullock.

HIGH SCHOOL

Played for four years at Prince Avenue Christian School in Athens, Ga. ... Named team MVP in 2009-10 for the Wolverines.

PERSONAL

Born Amber Celeste Howell on April 29, 1993, in Queens, N.Y. ... Hometown is Athens, Ga. ... Daughter of Tiheema and Raymon Howell ... Majoring in liberal arts Enjoys cooking and watching TV ... Lists Kevin Garnett and Charles Barkley as favorite sports personalities.



JUNIOR GUARD

5-8 • Decatur, Ga.

JUNIOR COLLEGE

Played for two seasons for Central Georgia Technical College for Armstrong head coach Fala Bullock ... Named to the President's List.

HIGH SCHOOL

Played for four seasons at Salem HS.

PERSONAL

Born Amber Johnson on February 28, 1993, in Atlanta, Ga. ... Hometown is Conyers, Ga. ... Daughter of Terron Johnson ... Father, Terron, played football at Georgia Tech ... Majoring in liberal arts ... Enjoys playing basketball, shopping and talking with friends ... Lists Kevin Durant, Floyd Mayweather Jr. and Kyrie Irving as favorite sports personalities.





Junior Adoniah Lewis and freshman Brigitta Barta



Adoniah Lewis

JUNIOR GUARD

5-9 • Auckland, New Zealand

JUNIOR COLLEGE

Played for one season at Hillsborough Community College ... Averaged 9.3 points and 3.1 rebounds per game as a sophomore in 2011-12 ... Also played at Ellsworth CC in 2010-11 ... Averaged 5.3 points and 1.4 rebounds per game.

IN NEW ZEALAND

Member of the New Zealand U20 National Team ... Attended Mount Albert Grammar School ... Led the Lions to fifth place in New Zealand and named one of the Top 10 national tournament players.

PERSONAL

Born Adoniah Lanie Heimataura Lewis on July 30, 1991, in Hamilton, New Zealand ... Hometown is Auckland, New Zealand ... Daughter of Vaniva Lewis ... Majoring in English ... Enjoys touch rugby and dancing ... Lists Rajon Rondo as a favorite sports personality.

Brigitta Barta

Freshman Forward

6-0 • Budapest, Hungary

0

IN HUNGARY

Attended Konyves Kalman Gimnazium in Hungary ... Attended University of Debrecen ... Member of the Hungary U16 national team.

PERSONAL

Born Brigitta Barta on March 4, 1993, in Budapest, Hungary, her hometown ... Daughter of Antal Barta and Anna Bartane Mate ... Majoring in economics ... Enjoys listening to music and hanging out with friends ... Lists LeBron James as a favorite sports personality.







Freshmen Nichole Findura and Laura Redmond

NICHOLE FINDURA

Freshman Center

6-2 • STOCKBRIDGE, GA.

25

HIGH SCHOOL

Played for three years at Woodland HS in Stockbridge, Ga. ... Also excelled in volleyball and track and field for the Wolfpack ... National Merit Scholar and a member of the National Honor Society ... Holds the school record in the high jump.

PERSONAL

Born Nichole Anne Findura on October 13, 1994, in Vermilion, Ohio ... Hometown is Stockbridge, Ga. ... Daughter of Colleen and Michael Findura ... Mother, Colleen, played basketball at Kent State and brother, Alex, plays football at Georgia State ... Majoring in nursing ... Enjoys playing volleyball, reading and helping the environment .. Lists Elena Delle Donne as a favorite sports personality.



LAURA REDMOND

Freshman Guard

5-9 • ATLANTA, GA.



HIGH SCHOOL

Played for three years at St. Pius X Catholic School in Atlanta ... Averaged 4.7 points and 4.3 rebounds per game as a senior for the Lions ... St. Pius X captured the 2012-13 GHSA AAA State Championship..

PERSONAL

Born Laura Ashley Redmond on September 15, 1995, in Atlanta, Ga., her hometown ... Daughter of James and Patrice Smith Redmond ... Majoring in middle grades education ... Enjoys coloring, listening to music and hanging out with friends ... Lists Cam Newton, Skylar Diggins, Dwayne Wade and J.J. Watt as favorite sports personalities.





ARMSTRONG ON THE INTERNET





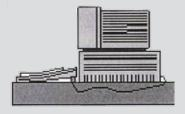


FOLLOW US ON SOCIAL MEDIA!

Your home for Armstrong Athletics on the internet Armstrongpirates.com

ARMSTRONG ATLANTIC STATE UNIVERSITY TO BRING YOU PIRATE BASKETBALL THROUGH WEBCASTING IN 2011-12!





The Armstrong Atlantic State athletic department will continue to bring home all of the exciting women's basketball action in 2013-14 right to your computer as the Pirates stream live audio and video of all 11 home games over the Internet.

Fans will be able to catch all of this season's action from the official Website of Armstrong Athletics, armstrongpirates.com, and ustream. tv/armstrongpirates, the Pirates' home of internet webcasting through UStream!

Armstrong debuted its Internet broadcasting system in 2001 with incredible success as every home men's and women's basketball game, volleyball match, the majority of the Pirates' baseball, softball and women's soccer games were available last season.

For more information about the Armstrong Web broadcast, visit the Armstrong Athletics Web Site or contact Director of Sports Communications Chad Jackson at Chad Jackson@armstrong.edu



ARMSTRONG ATLANTIC STATE UNIVERSITY



ince its founding in 1935 - more than 75 years ago - Armstrong Atlantic State University has continued to develop to meet the Savannah community's educational needs. From its first location in Armstrong House in downtown Savannah to its current home on a scenic 268-acre lot off of Abercorn, the university has become one of the finest educational institutions in the Southeastern United States. Last year, Armstrong celebrated its 75th anniversary as a premier institution of higher education in the Coastal Empire.

Armstrong Junior College was established by the Mayor of Savannah and other public officials in 1935. Housed in the beautiful and historic Armstrong House, a gift to the city from the family of George F. Armstrong, Armstrong Junior College grew over the years to occupy eight additional buildings in the Forsyth Park and Monterey Square areas.

In 1959, as Armstrong College of Savannah, it became a two-year unit of the University System. The Board of Regents conferred four-year status on Armstrong in 1964 and the college moved to a 250-acre location, a gift from Donald Livingston and the Mills B. Lane Foundation, in December of 1965. Additional buildings joined the eight original structures as Armstrong added professional and graduate programs and tripled in size.

In July of 1996, the Board of Regents voted to rename the college to Armstrong Atlantic State University to reflect its mission and identity. The university's reputation of excellence is still evident in its dedication to students, with a supportive environment.

Armstrong Atlantic State University was fully accredited as a senior institution by the Southern Association of Colleges and Schools in December, 1968, with accreditation retroactive to January 1, 1968, and was last reaccredited in December, 2002.

The university offers more than seventy-five academic programs and majors in the College of Arts and Sciences, College of Health Professions, College of Education and School of Computing. The academic community includes approximately 7,650 students





and more than 400 faculty members. Enrollment has more than doubled in the last 20 years, from 3,700 students in 1990 to its current number.

Across campus, evidence of the university's growth can be found in its facilities. Recently completed projects include the \$31 million Windward Commons, a 567-bed, freshman-dedicated residence hall completed over the summer, which brings the number of students living on campus to more than 1,400, and the new \$16 million, 60,180 square-foot Armstrong Student Union that was built entirely through student fees and opened in fall of 2010. A new Learning Commons was completed in spring 2013 bringing advanced learning technology to the campus.

The athletic department of Armstrong Atlantic State University is housed in the Armstrong Sports Center, completed in 1995. The Sports Center includes offices for the physical education department, training room and weight room areas, basketball courts, indoor track and offices for coaches and athletic department personnel. The building played host to the Peach Belt Conference's basketball tournament in 1998 and 1999 and hosts several in-season tournaments each year. A women's fieldhouse for soccer and softball was completed in the spring of 2007 and renovation of the Sports Center weight room was completed in 2013.

Armstrong sponsors 11 intercollegiate sports and is a charter member of the Peach Belt Conference, formed in 1991. Women's soccer and women's golf debuted in 2005 and men's cross country was reinstated in 2009, joining men's and women's basketball, volleyball, baseball, men's and women's tennis, men's golf and softball as sports that Armstrong sponsors. In 2012-13, Armstrong women's tennis teams captured its eighth NCAA Division II National Championship, the most among Division II institutions.

Continuing a mission begun in 1935, Armstrong Atlantic State University today serves a rich gamut of traditional and non-traditional students. Forty-three percent of Armstrong's student body are from the Savannah-Chatham area, while others come from around the state, nation and world. All have come to Savannah to experience and thrive on the campus of one of the fastest developing higher learning institutions in the nation - to be a part of Armstrong Atlantic State University.



DR. LINDA M. BLEICKEN UNIVERSITY PRESIDENT

Dr. Linda M. Bleicken joined Armstrong in 2009 after serving at Georgia Southern for 19 years. She is the seventh Armstrong president and the first woman to lead the institution since the establishment of Armstrong Junior College in 1935.

A woman with deep roots in Iowa farm country, Bleicken began her career at Georgia Southern as an assistant professor of management in 1990. Over the following years she would serve as acting chair of the department of management, associate dean of the College of Business Administration, vice president for student affairs, acting provost and vice president for academic affairs and lastly provost, a position she held since 2005.

A marketing major from Georgia State University who graduated magna cum laude, Bleicken's experiences in the business arena include a foray into real estate in Atlanta as owner and manager of residential properties and serving as a sales representative for Innerface International. She also spent two years in marketing research for BellSouth and Brittain Associates, both in Atlanta.



It was her experiences in marketing research that led her back to higher education. In 1987, she chose to continue her education in a university campus, this time as a teaching instructor at her alma mater, Georgia State University. Three years later she earned her academic credentials, a master's and Ph.D. in management, once again from Georgia State.

A long-time resident of Savannah—she commuted to Georgia Southern all those years—Bleicken knows and cares deeply about Savannah and the Coastal Georgia region. She has served on the Ossabaw Island Foundation Board since 2007 and been involved with the Savannah Downtown Neighborhood Association.

LISA SWEANY Athletic Director

Lisa M. Sweany begins her third season as Director of Athletics at Armstrong Atlantic State University for the 2013-14 academic year.

The Pirates had another outstanding athletic year in 2012-13, capturing a second consecutive PBC Commissioner's Cup while also claiming the school's third PBC Presidential Academic Award. Armstrong sent 8 of 11 teams to the NCAA postseason, capturing the school's 11th NCAA National Championship with women's tennis and also achieving its best-ever finish in the Learfield Sports Director's Cup standings.

Sweany joined Armstrong in July of 2011, coming from fellow NCAA Division II school Grand Valley State, where she served as assistant AD and then senior associate AD for ten years. With the Lakers, Sweany was responsible for budget, personnel and facilities management. Her other duties included direct supervision of seven coaches, overseeing game and event operations, as well as management of all athletics personnel. In addition, Sweany coordinated all aspects of compliance and eligibility for more than 500 student athletes.



Prior to joining GVSU, she served at Tri-State University in Angola, Indiana, starting in 1995 as athletics facilities director. During her five-year stint at Tri-State, she served in various capacities of increasing responsibility, including assistant basketball coach, head coach of softball and associate athletics director, a positioned she was named to in March 1995.

Sweany is a member of the National Association of Collegiate Women Athletics Administrators and the National Association of Collegiate Directors of Athletics, as well as the immediate past president of the CEFMA (Collegiate Event and Facility Management Association). She is also a member of the NCAA Division II Championships Committee.

She holds a master's degree in physical education with a concentration in sports management from Ball State University in Muncie, Indiana and a bachelor's degree with honors in business administration with a concentration in accounting from Tri-State University in Angola, Indiana.





ARMSTRONG ATHLETIC STAFF



JENNIFER
RUSHTON
ASSOCIATE AD FOR
COMPLIANCE & STUDENT SERVICES



C HAD
J ACKSON
DIRECTOR OF SPORTS
C OMMUNICATIONS



MICHAEL
SMOOSE
ASSISTANT AD FOR
BUSINESS & MARKETING



ADAM
T OM
ASSISTANT AD FOR FACILITIES
AND GAME OPERATIONS



DR. DONALD
ANDERSON
COMPLIANCE & STUDENT
SERVICES CONSULTANT



DR. WILL
LYNCH
FACULTY ATHLETIC
REPRESENTATIVE



C AIVAIN
CULBERSON
INTERIM HEAD BASEBALL
COACH



MICHAEL SERGI HEAD MEN'S CROSS COUNTRY COACH



EVANS
DAVIS
INTERIM HEAD MEN'S
BASKETBALL COACH



F ALA
BULLOCK
HEAD WOMEN'S
BASKETBALL COACH



MICHAEL
BUTLER
HEAD MEN'S AND
WOMEN'S GOLF COACH



T ED EVANS HEAD SOFTBALL COACH



ERIC FAULCONER HEAD WOMEN'S SOCCER COACH



SIMON
EARNSHAW
HEAD MEN'S & WOMEN'S
TENNIS COACH



WILL
CONDON
HEAD VOLLEYBALL
COACH



Alli Arbogast Assistant Volleyball Coach



Alumni Arena @ Armstrong Sports Center



The Armstrong Atlantic State University's athletic department prides itself on having one of the finest athletic facilities not only in the conference, but in the region as well.

Armstrong's Sports Center, completed in July of 1995, immediately became a top basketball complex by hosting the 1998 and 1999 Peach Belt Conference basketball tournaments.

This 82,000 square foot multipurpose building provides expanded academic offerings in spacious, modern surroundings. A recently expanded and updated Armstrong weight room and fitness center over

the summer of 2013 features all-new equipment including power racks, a unilateral leg press machine, a unilateral row machine, glut/ham machines, new flooring and olympic lifting.

Armstrong's athletic teams play home events in a 4,000 seat arena that contains theatre-type seating for all spectators, and also plays host to a wide variety of social and sporting events.

Alumni Arena Women's Basketball Highs

`~~~	
eam	

Most Points: 104

Francis Marion vs. Armstrong, 2/27/10 **Most Points, Both Teams, Overtime:** 200 Augusta St. (102) vs. Clayton St. (98), 2/19/99 **Most Points, Both Teams, Regulation:** 185 Francis Marion (104) vs. Armstrong (81), 2/27/10

Largest Victory Margin: 49

Francis Marion (92) vs. Clayton State (43), 2/24/98 **Largest Victory Margin, Armstrong:** 45 Armstrong (90) vs. Allen (45), 1/6/10 Armstrong (76) vs. Allen (31), 11/27/12

Individual

Most Points: 43

Demetria McClouden vs. Florida Tech, 12/3/98

Most Rebounds: 24

Mauri Wells vs. Edward Waters, 11/29/11 **Most Points by Opposing Player:** 41 JaToya Kemp (UNCP), 2/24/10

Most Rebounds by Opposing Player: 17

Tisha London (UNCP), 1/28/98

PIRATES @ ALUMNI ARENA

YEAR	RECORD
1995-96	5-8
1996-97	8-5
1997-98	6-6
1998-99	9-6
1999-2000	6-6
2000-01	7-8
2001-02	7-6
2002-03	13-0
2003-04	12-2
2004-05	11-2
2005-06	9-5
2006-07	11-3
2007-08	12-1
2008-09	9-6
2009-10	6-7
2010-11	5-9
2011-12	9-8
2012-13	10-7
18 YEARS	155-95



ARMSTRONG SPORTS CENTER EVENTS

- 1998 & 1999 PBC Basketball Championships
- Georgia Special Olympics
- Georgia HS Basketball Regional Tournament
- Atlanta Hawks training camp
- Chamber of Commerce South Side Socials
- 2001 5A Region Championships
 (Featuring No. 1 NBA pick Kwame Brown)
- 2012 Georgia JUCO Women's Final Four
- Annual Armstrong Fall Graduation Ceremonies
- Various Youth Athletic Events such as Gymnastics, Taekwando, Baton Twirling & Cheerleading





ARMSTRONG ATHLETIC TRAINING

Armstrong athletic teams benefit from the fine athletic training staff, headed by medical director Dr. John George and head athletic trainer Ken Tessier.

Armstrong's training room, part of the Armstrong Sports Center, sits adjacent to the fitness center and across the hall from the Pirate locker rooms. The room offers the most modern and advanced equipment to help players deal with injuries and rehabilitation.

ARMSTRONG ATHLETIC TRAINING CENTER ADMINISTRATION



Dr. John George Team Physician

Dr. John George begins his second year in the role of team physician for the Pirates. A 1983 graduate of the Medical College of Georgia, Dr. George is board certified by the America Board of Orthopedic Surgery and is a member of the AMA, the National Board of Medical Examiners, the Georgia Medical Society, the Medical Association of Georgia, the American Academy of Orthopedic Surgeons and the Georgia Orthopedic Society.



K EN T ESSIER HEAD ATHLETIC T RAINER

Ken Tessier begins his third year as the head athletic trainer at Armstrong for the 2013-14 athletic year. Tessier joined the Pirates from Savannah State University, where he was the head athletic trainer for four years. Prior to that he was the athletic trainer at St. Andrew's school in Savannah. He was also employed by the University of South Carolina Aiken, where he was the assistant athletic trainer. Tessier has also held various internship positions which included the Providence Bruins of the American Hockey League and with the Curry College football and hockey teams.

A native of North Smithfield, R.I., Tessier and earned his bachelor's of science degree in physical education with a concentration in sports medicine from Endicott College in 2002. He has been nationally board certified since June 2003 by the NATABOC and is licensed to practice athletic training in the state of Georgia. He is also CPR/AED certified and a member of the NATA, SEATA and GATA organizations.



C AROLINE BRIF Assistant Athletic Trainer



Doug Harger Graduate Assistant Athletic Trainer



KELSEY CURLEN Graduate Assistant Athletic Trainer



ALLYSON RILEY Graduate Assistant Athletic Trainer





CLAYTON STATE

Thursday, January 2, 2014 5:30 p.m. Alumni Arena @ Armstrong Sports Center

Location: Morrow, GA
Enrollment: 7,000
Colors: Blue and Orange
Conference: Peach Belt
President: Dr. Thomas Hynes
Athletic Director: Carl McAloose

Home Court (capacity):

Clayton State Athletics Center (1,200)

2012-13 Record: 32-1

2012-13 PBC Record: 19-0 (1st West) Letterwinners Returning/Lost: 7/7

Head Coach: Dennis Cox Career Record: 245-50

Record at Clayton: 245-50, 9 years Coach's Office Phone: (678) 466-4674

Assistant Coach:

Kaleena Coleman, Danielle Rector

SID: Gid Rowell

SID Phone: (678) 466-4681 **SID FAX:** (678) 466-4699

Web Address: claytonstatesports.com **Series Record:** Clayton leads 26-10 **Last Meeting:** Clayton 76-44 (3/7/13)

COLUMBUS STATE

Saturday, January 18, 2014 1:30 p.m. Frank G. Lumpkin Jr. Center, Columbus, Ga.

Location: Columbus, GA Enrollment: 8,300 Colors: Red, White and Blue Conference: Peach Belt

President: Dr. Tim Mescon Athletic Director: Jay Sparks Home Court (capacity):

Frank G. Lumpkin Jr. Center (4,500)

2012-13 Record: 16-11

2012-13 PBC Record: 12-7 (t2nd West) Letterwinners Returning/Lost: 4/7 Head Coach: Jonathan Norton Career Record: 194-130 Record at CSU: 64-45, 4 years

Coach's Office Phone: (706) 568-2010

Assistant Coach:
Quacy Timmons
SID: Cara Lynn Teague
SID Phone: (706) 569-3434

SID FAX: (706) 569-3435 **Web Address:** csucougars.com

Series Record: Columbus State leads 29-20 **Last Meeting:** Columbus State 72-68 (1/19/13)

FLAGLER

Thursday, February 6, 2014 5:30 p.m. Alumni Arena @ Armstrong Sports Center

Saturday, February 15, 2014 1:30 p.m. Flagler Gym, St. Augustine, Fla.

Location: St. Augustine, FL

Enrollment: 2,678 Colors: Red and Yellow Conference: Peach Belt

President: Dr. William T. Abare, Jr. Athletic Director: Jud Damon Home Court (capacity): Flagler Gym (1,760)
2012-13 Record: 15-13

2012-13 PBC Record: 10-9 (3rd East) Letterwinners Returning/Lost: 10-3 Head Coach: Erika Lang-Montgomery

Career Record: 33-74

Record at Flagler: 33-74, 4 years Coach's Office Phone: (904) 819-6388

Assistant Coaches:

Joe Harding, Shamesha Smith

SID: John Jordan

SID Phone: (904) 819-6252 **SID FAX:** (904) 810-2369

Web Address: flaglerathletics.com Series Record: Armstrong leads 21-4 Last Meeting: Armstrong 63-56 (2/16/13)

FRANCIS MARION

Saturday, January 4, 2014 1:30 p.m. Smith University Center, Florence, S.C.

Thursday, January 16, 2014 5:30 p.m. Alumni Arena @ Armstrong Sports Center

Location: Florence, SC **Enrollment:** 4,093

Colors: Red, White and Blue Conference: Peach Belt President: Dr. Fred Carter

Athletic Director: Murray Hartzler Home Court (capacity):

Smith University Center (3,027) **2012-13 Record:** 13-13

2012-13 PBC Record: 7-12 (5th East) Letterwinners Returning/Lost: 5/6

Head Coach: Kate Glusko Career Record: 40-49

Record at FMU: 40-40, 3 years Coach's Office Phone: (843) 661-1249

Assistant Coaches:

Karlton Grant, Zaria B. Williams SID: Michael G. Hawkins SID Phone: (843) 661-1222

SID FAX: (843) 661-4645 Web Address: fmupatriots.com Series Record: FMU leads 23-17

Last Meeting: Armstrong 75-61 (2/25/13)

GEORGIA COLLEGE

Saturday, March 1, 2014 1:30 p.m. Alumni Arena @ Armstrong Sports Center

Location: Milledgeville, GA

Enrollment: 6,500

Colors: Hunter Green and Navy Blue

Conference: Peach Belt
President: Dr. Steve Dorman
Athletic Director: Wendell Staton

Home Court (capacity): Centennial Center (4,071) 2012-13 Record: 12-14

2012-13 PBC Record: 8-11 (5th West) Letterwinners Returning/Lost: 7/7 Head Coach: Maurice Smith Career Record: 38-43

Record at GC: 38-43, 3 years **Coach's Office Phone:** (478) 445-1788

Assistant Coach:

Toby Wagoner, Huguette Yanga

SID: Al Weston

SID Phone: (478) 445-1779 SID FAX: (478) 445-1790 Web Address: gcsubobcats.com Series Record: GC leads 46-24

Last Meeting: Armstrong 71-69 (3/2/13)

GRU Augusta

Saturday, January 11, 2014 5:30 p.m. Alumni Arena @ Armstrong Sports Center

Thursday, January 30, 2014 5:30 p.m. Christenberry Fieldhouse, Augusta, Ga.

Location: Augusta, GA **Enrollment:** 9,557

Colors: Blue and Silver Grey Conference: Peach Belt President: Dr. Ricardo Azziz Athletic Director: Clint Bryant Home Court (capacity):

George A. Christenberry Fieldhouse (2,216)

2012-13 Record: 21-6

2012-13 PBC Record: 14-5 (1st East) Letterwinners Returning/Lost: 5/8 Head Coach: Nate Teymer

Career Record: 131-106
Record at GRUA: 41-39, 3 years
Coach's Office Phone: (706) 731-7915

Assistant Coach: Courtney Boyd SID: Joey Warren

SID Phone: (706) 731-7925 **SID FAX:** (706) 737-1782 **Web Address:** jaguarsroar.com

Series Record: GRU Augusta leads 30-29 **Last Meeting:** Augusta State 66-42 (1/31/13)





Georgia Southwestern

Monday, January 20, 2014 5:30 p.m. The Storm Dome, Americus, Ga.

Location: Americus, GA **Enrollment:** 3,300

Colors: Navy Blue and Old Gold

Conference: Peach Belt

President: Dr. Kendall A. Blanchard **Athletic Director:** Jaclyn Donovan

Home Court (capacity): The Storm Dome (2,200) 2012-13 Record: 3-23

2012-13 PBC Record: 1-18 (7th West) Letterwinners Returning/Lost: 2/10

Head Coach: Kelly Britsky Career Record: 138-233 Record at GSW: 54-107, 6 years Coach's Office Phone: (229) 931-2231

Assistant Coach: Kelly Turman SID: Keith Michlig

SID Phone: (229) 931-2217 SID FAX: (229) 931-2143 Web Address: gswcanes.com Series Record: Armstrong leads 16-11

Last Meeting: Armstrong 79-36 (1/21/13)

LANDER

Wednesday, January 8, 2014 5:30 p.m. Finis Horne Arena, Greenwood, S.C.

Wednesday, February 12, 2014 5:30 p.m. Finis Horne Arena, Greenwood, S.C.

Location: Greenwood, SC **Enrollment:** 3,000

Colors: Royal Blue and Gold Conference: Peach Belt President: Dr. Daniel W. Ball Athletic Director: Dr. Jeff May Home Court (capacity): Finis Horne Arena (2,500) 2012-13 Record: 12-16

2012-13 PBC Record: 6-13 (t6th East) Letterwinners Returning/Lost: 8/6 Head Coach: Kevin Pederson Career Record: 257-121 Record at LU: 155-91, 8 years

Coach's Office Phone: (864) 388-8257 Assistant Coach:

DeCole Shoemate **SID:** Bob Stoner

SID Phone: (864) 388-8962 SID FAX: (864) 388-8889 Web Address: landerbearcats.com Series Record: Armstrong leads 25-17 Last Meeting: Lander 50-45 (2/14/13)

Montevallo

Saturday, January 25, 2014 1:30 p.m. Alumni Arena @ Armstrong Sports Center

Location: Montevallo, AL Enrollment: 3,200 Colors: Purple and Gold Conference: Peach Belt

President: Dr. John W. Stewart III Athletic Director: Jim Herlihy Home Court (capacity): BankTrust Arena (2,200) 2012-13 Record: 17-12

2012-13 PBC Record: 12-7 (t2nd West) Letterwinners Returning/Lost: 6/4 Head Coach: Cindy Hilbrich Career Record: 28-28

Record at Montevallo: 28-28, 2 years Coach's Office Phone: (205) 665-6599

Assistant Coach: Manisha Redus SID: Wesley Hallman SID Phone: (205) 665-6592 SID FAX: (205) 665-6587

Web Address: montevallofalcons.com **Series Record:** Montevallo leads 3-1 **Last Meeting:** Montevallo 71-58 (1/26/13)

UNC PEMBROKE

Thursday, January 23, 2013 5:30 p.m. Alumni Arena @ Armstrong Sports Center

Saturday, February 1, 2013 1:30 p.m. Jones Athletic Complex, Pembroke, N.C.

Location: Pembroke, NC
Enrollment: 6,269
Colors: Black and Gold
Conference: Peach Belt
Chancellor: Dr. Kyle Carter
Athletic Director: Dick Christy
Home Court (capacity):
Jones Athletic Complex (3,000)
2012-13 Record: 12-16

2012-13 PBC Record: 6-13 (t6th East) Letterwinners Returning/Lost: 6/7 Head Coach: John Haskins Career Record: 122-129 Record at UNCP: 122-129, 9 years Coach's Office Phone: (910) 521-6345

Assistant Coach:
Kapica Davis
SID: Todd Anderson
SID Phone: (910) 521-6371
SID FAX: (910) 521-6551
Web Address: uncpbraves.com
Series Record: Armstrong leads 25-13
Last Meeting: Armstrong 71-61 (2/20/13)

North Georgia

Saturday, December 14, 2013 1:30 p.m. Memorial Hall Gymnasium, Dahlonega, Ga.

Location: Dahlonega, GA **Enrollment:** 5,222

Colors: Royal Blue and White Conference: Peach Belt President: Dr. Bonita Jacobs Athletic Director: Lindsay Reeves

Home Court (capacity):

Memorial Hall Gymnasium (2,500)

2012-13 Record: 14-15

2012-13 PBC Record: 10-9 (4th West) Letterwinners Returning/Lost: 6/5 Head Coach: Buffie Burson Career Record: 395-217

Record at NGA: 395-217, 21 Years **Coach's Office Phone:** (706) 867-2849

Assistant Coaches:

Lucas Hargrove, Katie Lewis

SID: Lee Glenn

SID Phone: (706) 867-3250 SID FAX: (706) 867-2865 Web Address: ungathletics.com Series Record: Armstrong leads 19-12 Last Meeting: North Georgia 74-63 (12/15/12)

USC AIKEN

Saturday, February 8, 2014 5:30 p.m. Convocation Center, Aiken, S.C.

Saturday, February 22, 2014 5:30 p.m. Alumni Arena @ Armstrong Sports Center

Location: Aiken, SC Enrollment: 3,250

Colors: Cardinal, Navy and White

Conference: Peach Belt Chancellor: Dr. Sandra Jordan Athletic Director: Randy Warrick Home Court (capacity): Convocation Center (3,600)

Convocation Center (3,600) 2012-13 Record: 22-8 2012-13 PBC Record: 13-6 (2nd East)

Letterwinners Returning/Lost: 4/7 Head Coach: Mike Brandt Career Record: 469-246

Record at USCA: 216-117, 11 years **Coach's Office Phone:** (803) 641-3491

Assistant Coach: Cameron Sealey SID: Brent Hager

SID Phone: (803) 641-3252 SID FAX: (803) 641-3759 Web Address: pacersports.com Series Record: Series tied 22-22

Last Meeting: Armstrong 53-49 (2/23/13)





Young Harris

Monday, December 16, 2013 11:00 a.m. Alumni Arena @ Armstrong Sports Center

Location: Young Harris, GA Enrollment: 1,035 Colors: Purple and White Conference: Peach Belt President: Cathy Cox

Athletic Director: Randy Dunn Home Court (capacity): YHC Basketball Arena (1,000) 2012-13 Record: 13-13

2012-13 PBC Record: 7-12 (6th West) Letterwinners Returning/Lost: 7/7

Head Coach: Brenda Paul **Career Record:** 488-457

Record at Young Harris: 47-29, 3 years **Coach's Office Phone:** (706) 379-5298

Assistant Coach: Matt Stearsman

SID: Michael MacEachern SID Phone: (706) 379-5106 SID FAX: (706) 379-4304 Web Address: yhcathletics.com Series Record: Series tied 1-1

Last Meeting: Young Harris 70-45 (12/17/12)

COKER

Sunday, December 1, 2013 2:00 p.m. Alumni Arena @ Armstrong Sports Center

Location: Hartsville, S.C. Enrollment: 1,300 Colors: Navy and Yellow

Conference: Conference Carolinas President: Dr. Robert Wyatt Athletic Director: Dr. Lynn Griffin

Home Court (capacity):

McArthur Physical Education Center (1,300)

2012-13 Record: 18-11

2012-13 CC Record: 14-8 (4th) Letterwinners Returning/Lost: 7/4

Head Coach: Jenny Finora Career Record: 34-48

Record at Coker: 34-48, 3 years Coach's Office Phone: (843) 383-8074

Assistant Coach: Vic Finora

SID: Christian Stryker SID Phone: (843) 383-8068 SID FAX: (843) 383-8167 Web Address: cokercobras.com Series Record: Armstrong leads 4-2 Last Meeting: Armstrong 77-75 (11/30/94)

ECKERD

Saturday, December 21, 2013 3:00 p.m. McArthur Physical Education Center

Location: St. Petersburg, Fla.

Enrollment: 1,840

Colors: Teal, Navy, Black and White Conference: Sunshine State President: Donald R. Eastman III Athletic Director: Dr. Bob Fortosis

Home Court (capacity):

McArthur Physical Education Center (1,300)

2012-13 Record: 14-12

2012-13 SSC Record: 9-7 (t3rd) Letterwinners Returning/Lost: 6/6 Head Coach: Paul Honsinger Career Record: 95-96

Record at Eckerd: 95-96, 7 years Coach's Office Phone: (727) 864-8586

Assistant Coach: Sarah Gaffney

SID: Ben Schlesselman SID Phone: (727) 864-8242 SID FAX: (727) 864-8968 Web Address: eckerdtritons.com Series Record: Armstrong leads 6-1 Last Meeting: Armstrong 68-57 (11/9/12)

Limestone

Saturday, November 23, 2013 2:00 p.m. Alumni Arena @ Armstrong Sports Center

Location: Gaffney, SC Enrollment: 3,400 Colors: Blue and Gold

Conference: Conference Carolinas President: Dr. Walt Griffin Athletic Director: Michael Cerino

Home Court (capacity): Timken Center (1,500) 2012-13 Record: 27-4

2012-13 CC Record: 21-1 (1st) Letterwinners Returning/Lost: 10/6

Head Coach: Corey Fox Career Record: 145-132

Record at Limestone: 145-132, 10 years Coach's Office Phone: (864) 488-4572

Assistant Coaches:

Melissa DeVore, Tasha Taylor

SID: Ernest Meyers **SID Phone:** (864) 488-4367 **SID FAX:** (864) 902-0714

Web Address: golimestonesaints.com

Series Record: Series tied 1-1

Last Meeting: Limestone 82-75 (11/15/09)

T AMPA

Saturday, November 16, 2013 Noon Bob Martinez Sports Center

Location: Tampa, FL Enrollment: 6,900

Colors: Red, Black and Gold Conference: Sunshine State President: Dr. Ronald L. Vaughn Athletic Director: Larry Marfise Home Court (capacity):

Bob Martinez Sports Center (3,432)

2012-13 Record: 17-14 2012-13 SSC Record: 3-13 (9th) Letterwinners Returning/Lost: 7/2 Head Coach: Richard Schmidt Career Record: 604-301

Record at Tampa: 590-288, 31 years **Coach's Office Phone:** (813) 257-3781

Assistant Coach:
Justin Pecka
SID: Alesia Wilson
SID Phone: (813) 257-3444
SID FAX: (813) 253-6288

Web Address: tampaspartans.com Series Record: Tampa leads 3-1 Last Meeting: Tampa 80-72 (12/19/09)

BENEDICT

Saturday, November 9, 2013 6:30 p.m. Benjamin E. Mays HRC Arena

Location: Columbia, SC Enrollment: 2,984 Colors: Purple and Gold Affiliation: NCAA Division II

Conference: SIAC

Web Address: www.benedicttigers.com Series Record: First Meeting

COLUMBIA (S.C.)

Wednesday, November 13, 2013 6:00 p.m. Alumni Arena @ Armstrong Sports Center

Location: Columbia, SC Enrollment: 1,300 Colors: Purple and White Affiliation: NAIA

Web Address: www.gokoalas.com Series Record: Armstrong leads 4-1 Last Meeting: Armstrong 95-59 (12/14/10)





ARMSTRONG WOMEN'S BASKETBALL MEDIA SERVICES

The Office of Sports Communications at Armstrong Atlantic State University thank you for your interest in Armstrong women's basketball. Should you need any further assistance in covering the Pirates during the 2013-14 season, please do not hesitate to contact us:

Office of Sports Communications Armstrong Atlantic State University Chad Jackson, Director 11935 Abercorn Street Savannah, GA 31419 Phone: (912) 344-3114 Fax: (912) 344-3422

email: Chad.Jackson@armstrong.edu

Thanks again for your coverage of the Pirates throughout the season.



Chad Jackson
Director of Sports Communications

MEDIA CREDENTIALS

Media credentials for photo and press are not needed, however seating on press row is limited. Requests for press row seating must be made in advance to Director of Sports Communications Chad Jackson via fax, email or phone at least two (2) days prior to each contest.

RADIO BROADCASTS

Opposing teams wishing to broadcast from Alumni Arena at the Armstrong Sports Center are welcome, however lines are limited. If you are planning on broadcasting an upcoming game, please contact Chad Jackson at least two (2) days prior to your contest.

PRE-GAME INTERVIEWS

Requests for interviews with Armstrong Atlantic State University players and coaches should be directed to Director of Sports Communications Chad Jackson. Arrangements will be made for players to call media members if a phone interview is requested - it is Armstrong Athletic Department policy not to publicize student-athlete's home phone numbers.

GAME SERVICES

The Office of Sports Communications staff will furnish media representatives with game programs, pre-game notes and statistics, in addition to halftime and final game statistics and play-by-play.



Press Area

The designated press area for Alumni Arena at the Armstrong Sports Center are on either side of the court. Seats are marked prior to each game and we ask that members of the media adhere to seating arrangements during the contest. Photo areas are at the baseline of either basket, but not directly behind the basket. The balconies above each basket are also accessi-

ble for photographers - an elevator is located at the southeast corner of the Arena.

Two press row phone lines are available for media members or visiting radio broadcasters. The numbers are (912) 927-1384 and (912) 927-1429. Wireless internet is also available with prior notice.

Post-Game Interviews

The Armstrong Atlantic State University women's basketball locker rooms are closed to the media. Head coach Fala Bullock and requested players will be brought out for postgame interviews following a 10-minute cooling off period.

ARMSTRONG LOCAL MEDIA COVERAGE

Print:

Savannah Morning News Beat Writer: Nathan Dominitz Phone: (912) 652-0350 Fax: (912) 525-0796

The Inkwell

Armstrong Campus Newspaper

Phone: (912) 344-3252 Fax: (912) 344-3475

Broadcast:

WSAV-TV 3 (NBC) Sports Director: Ken Slats Phone: (912) 644-6842 WTOC-TV 11 (CBS)

Sports Director: Rick Snow and Ken Griner

Phone: (912) 234-1111

WJCL-TV 22 (ABC) / WTGS-TV 28 (Fox)

Sports Director: Frank Sulkowski and Stephanie Frerotte

Phone: (912) 921-2222





2012-13 Season Review



The Armstrong Atlantic
State women's basketball squad
finished the 2012-13 season
with a 13-14 overall record and
an 8-11 mark in the Peach Belt
Conference, returning to the PBC
Tournament for the first time since
2008-09.

The Pirates used a five-game win streak late in the season to earn a spot into the postseason, a run that included a 53-49 win at No. 16-ranked USC Aiken on February 23rd. Earlier in the month, the Pirates knocked off then-No. 5 USC Aiken, 69-67, in overtime at home in a contest that represented the first Top 5-ranked opponent that Armstrong women's basketball has knocked off in program history.

Armstrong was not into the tournament until the final game of the season, a 71-69 win at Georgia College that capped the win streak and sent the Pirates to Columbus. The Pirates were the No. 4 seed out of the East Division.

Junior Mauri Wells returned to the Pirates lineup after missing most of November to once again lead the Peach Belt Conference in rebounding, av-



Armstrong Junior Mauri Wells led the PBC in rebounding for a second straight season, averaging 9.7 rebounds per game. She is the third P irate to accomplish the feat.

eraging 9.7 rebounds per game. Wells joins Zandrique Cason (2001-02) and Kaneetha Gordon (2007-08) as Pirates to lead the league in rebounding in backto-back seasons. She will enter the 2013-14 season on pace to become the school's all-time rebounding leader.

Junior transfer Tori Klewicki-McNutt led the Pirates in scoring in 2012-13, averaging 11.5 points per game while knocking down two three-pointers per game, good for fifth in the league.

Senior Demisha Mills averaged 10.1 points per game, second-best on the team, in her final season with the Pirates, while senior Briana McFarland was named to the PBC's All-Academic Team for a second-consecutive season. Seniors Karolina Rykowska (6.7 points, 4.5 rebounds per game) and Marissa Rimbert also wrapped up their Armstrong careers.

In April, head coach Matt Schmidt resigned after five years at the helm of the Pirates to accept an assistant coaching position at Duquesne University.

Armstrong hired Fala Bullock, the head women's basketball coach at Central Georgia Technical College, in June to take over the Pirate women's basketball program.

Armstrong returns eight letterwinners and four starters for the 2013-14 season.



JUNIOR T ORI K LEWICKI-MC NUTT (FAR LEFT) LED THE PIRATES IN SCORING IN 2012-13, AVERAGING 11.5 POINTS PER GAME. SENIOR DEMISHA MILLS (LEFT) AVERAGED 10.1 POINTS AND 5.9 REBOUNDS PER GAME IN HER SENIOR SEASON FOR THE PIRATES.





2012-13 Armstrong Atlantic State Game Results

Overall: 13-14 • Home: 10-7 • Away: 3-6 • Neutral: 0-1 • PBC: 8-11

DATE	OPPONENT	SCORE	HIGH SCORER	HIGH REBOUNDER
11/9/12	ECKERD	W 68-57	Bryonna Davis (21)	Bognar and Mills (5)
11/12/12	TRINITY BAPTIST	W 79-37	Hanna Bognar (18)	Karolina Rykowska (9)
11/16/12	@ LYNN	L 76-54	Bryonna Davis (15)	Hanna Bognar (9)
11/17/12	@ ANDERSON (SC)	W 79-68	Bryonna Davis (20)	Bognar and Mills (7)
11/25/12	PALM BEACH ATLANTIC	W 77-64	Bryonna Davis (23)	Karolina Rykowska (7)
11/27/12	ALLEN	W 76-31	Bryonna Davis (12)	Carreras and Rimbert (7)
12/15/12	* NORTH GEORGIA	L 74-63	Demisha Mills (18)	Rykowska and Mills (7)
12/17/12	* YOUNG HARRIS	L 70-45	Karolina Rykowska (16)	Karolina Rykowska (12)
12/30/12	SAGINAW VALLEY STATE	L 82-64	Bryonna Davis (15)	Wells and Davis (4)
1/3/13	* at Clayton State	L 71-54	Tori Klewicki-McNutt (24)	Karolina Rykowska (7)
1/5/13	* FRANCIS MARION	W 94-72	Karolina Rykowska (18)	Mauri Wells (13)
1/10/13	* LANDER	L 67-55	Tori Klewicki-McNutt (17)	Mauri Wells (10)
1/12/13	* at Augusta State	L 75-70	Tori Klewicki-McNutt (24)	Mauri Wells (8)
1/19/13	* COLUMBUS STATE	L 72-68	Stephenie Coney (14)	Three with 7
1/21/13	* GEORGIA SOUTHWESTERN STATE	W 79-36	Tyler Carlson (17)	Karolina Rykowska (9)
1/26/13	* at Montevallo	L 71-58	Mauri Wells (11)	Mauri Wells (10)
1/31/13	* AUGUSTA STATE	L 66-42	Tori Klewicki-McNutt (7)	Mauri Wells (9)
2/2/13	* at UNC Pembroke	L 81-78 2ot	Demisha Mills (17)	Wells and Mills (10)
2/7/13	* at Flagler	L 73-63	Tyler Carlson (20)	Wells and Mills (8)
2/9/13	* USC AIKEN	W 69-67 ot	Mills & Klewicki-McNutt (15)	Mauri Wells (11)
2/14/13	* at Lander	L 50-45	Tyler Carlson (12)	Demisha Mills (14)
2/16/13	* FLAGLER	W 63-56	Tori Klewicki-McNutt (19)	Mauri Wells (21)
2/20/13	* UNC PEMBROKE	W 71-61	Karolina Rykowska (20)	Demisha Mills (10)
2/23/13	* at USC Aiken	W 53-49	Mauri Wells (16)	Mauri Wells (12)
2/25/13	* at Francis Marion	W 75-61	Tori Klewicki-McNutt (16)	Mauri Wells (16)
3/2/13	* at Georgia College	W 71-69	Tori Klewicki-McNutt (18)	Mauri Wells (10)
3/7/13	# vs. Clayton State	L 76-44	Tori Klewicki-McNutt (9)	Mauri Wells (12)
* - Peach Be	It Conference Games			
@ - 2012 Fai	rfield Inn & Suites Pirate Classic	# - 2013 Peach	h Belt Conference Championship	S

2012-13 Pirate Cumulative Statistics

Player	GP/GS	MIN	FG-FGA	PCT	3PMG-3PA	PCT	FT-FTA	PCT	OR-DR-TR	RPG	TP	PPG	AST	то	BS	ST
Tori Klewicki-McNutt	27/22	786	113-283	.399	54-152	.355	31-43	.721	21-91-112	4.1	311	11.5	44	34	6	22
Demisha Mills	27/27	784	110-239	.460	4-13	.308	48-119	.403	48-112-160	5.9	272	10.1	57	79	16	35
Bryonna Davis	24/12	557	78-221	.353	33-123	.268	25-33	.758	17-48-65	2.7	214	8.9	49	54	1	17
Tyler Carlson	27/20	624	64-195	.328	30-91	.330	40-50	.800	23-35-58	2.1	198	7.3	66	47	3	30
Karolina Rykowska	26/9	537	60-150	.400	15-45	.333	39-47	.830	44-74-118	4.5	174	6.7	24	43	18	18
Stephenie Coney	27/27	703	65-180	.361	14-60	.233	29-48	.604	5-44-49	1.8	173	6.4	76	70	0	36
Mauri Wells	19/14	542	67-170	.394	3-20	.150	28-35	.800	68-116-184	9.7	165	8.7	18	27	12	19
Candace Carreras	23/0	273	21-64	.328	7-29	.241	23-41	.561	19-30-49	2.1	72	3.1	20	26	6	13
Dee Hayward	26/0	341	21-59	.356	10-32	.313	16-18	.889	20-29-49	1.9	68	2.6	39	46	6	17
Hanna Bognar	17/4	153	21-46	.457	0-0	.000	12-16	.750	17-36-53	3.1	54	3.2	3	9	19	3
Marissa Rimbert	10/0	77	12-27	.444	0-0	.000	5-6	.833	8-14-22	2.2	29	2.9	1	2	3	3
Brianna McFarland	9/0	73	10-24	.417	1-5	.200	0-0	.000	1-7-8	0.9	21	2.3	4	0	0	2
Angelia Hill	1/0	14	2-6	.333	0-0	.000	2-2	1.000	0-2-2	2.0	6	6.0	1	1	0	1
Morgan Mitchell	5/0	11	0-0	.000	0-0	.000	0-1	.000	1-5-6	1.2	0	0.0	0	1	0	0
TOTALS	27	5475	644-1664	.387	171-570	.300	298-459	.649	355-712-1067	39.5	1757	65.1	402	447	90	216



THE PEACH BEIT CONFERENCE



Entering its 24th year of existence in 2013-14, the Peach Belt Conference has cemented its status as one of the elite Division II conferences in the nation. Since its inception in 1990-91, the Peach Belt has developed a consistent history of excellence which continues to this day with 33 national championships and 28 national finalists.

Starting with only two championships in 1991, men's and women's basketball, the conference has expanded to 15 championship sports with the addition of men's and women's track and field in the 2013.

The conference traces its roots back to November of 1988 when 11 schools first met in Greenville, S.C. to form a Division II conference. Following a second meeting on Dec. 3, 1989, five of those 11 schools, plus two others, formed the Peach Belt and begin play in fall 1990.

The Peach Belt was less than a year old before capturing a national champion-ship. The Columbus State golf team took the honor by winning the 1992 national crown, the first of three golf champion-ships the Cougars own. One year later, the Lander men's tennis team began their record-breaking run of eight straight national titles, the first PBC dynasty. Since then, USCA men's golf has won three straight national titles from 2004-06.

The PBC is in the midst of another dynasty as the Armstrong women's tennis team captured the league's 33rd national championship in the spring of 2013. The Pirates have now won an NCAA-best eight women's tennis national titles, tied with the Lander men's tennis team for most by a PBC program, and have claimed five of the last six national championships.

Armstrong's achievement was the highlight to one of the most successful seasons in league history. Peach Belt teams advanced to the national championship round of competition in nine of our 15 sports, earning 51% of all NCAA regional spaces available. 51 PBC teams reached NCAA regional action and league teams hosted eight of nine NCAA regional tournaments. The USC Aiken baseball team, Clayton State women's basketball team, Armstrong women's soccer, women's tennis and men's tennis were all ranked #1 in the nation during the season.

The seven charter members of the conference were Armstrong Atlantic State University, Columbus State University, Francis Marion University, Georgia



College, Lander University, USC Aiken and USC Upstate. The name Peach Belt Athletic Conference was adopted in January of 1990 and modified to Peach Belt Conference in May of 2000.

Augusta State joined the conference in 1991 and UNC Pembroke became the ninth member on July 1, 1992. They were followed by Kennesaw State University on July 1, 1994, Clayton State University on July 1, 1995 and the University of North Florida on July 1, 1997. Kennesaw State and North Florida departed for the Division I ranks in 2005, USC Upstate did the same in 2007, and the conference welcomed in North Georgia College & State University in 2005 and Georgia Southwestern State University in 2006. In 2009-10, the Peach Belt added Montevallo and Flagler. For the 2012-13 season, the league is expanding once again with the addition of Young Harris College, giving the Peach Belt 14 members for the first time in its history.

David Brunk was named the second PBC commissioner in May of 2007. Brunk replaced Marvin Vanover, who was the first PBC commissioner from 1991 to 2007. Brunk is charged with continuing the strong growth of the conference in its second era. Dr. Fred Carter, president of Francis Marion University, returns for the second of his two-year term as president of the Peach Belt.

The conference currently holds championships in 15 sports, seven for men and eight for women. They are men's and women's cross country, men's and women's soccer, volleyball, men's and women's basketball, men's and women's tennis, baseball, softball, men's and women's golf and men's and women's track and field.

Peach Beit Conference 33 National Championships

BASEBALL

Kennesaw State (1994, 1996) Columbus State (2002)

Men's Basketball Kennesaw State (2003-04)

Men's Golf

Columbus State (1992, 1994, 1997) Francis Marion (2003) USC Aiken (2004, 2005, 2006)

Men's Tennis

Lander (1991-2000) Armstrong (2008-09, 2012)

Women's Basketball Clayton State (2010-11)

Women's Soccer Kennesaw State (2003)

W OMEN'S **T** ENNIS Armstrong (1995-96, 2005, 2008-10, 2012-13)

SOFTBALL Kennesaw State (1995, 1996)

PBC QUICK FACTS

Address: 503 Blackburn Drive

Martinez, GA 30907

FOUNDED: December 3, 1989
PHONE NUMBER: (706) 860-8499
FAX NUMBER: (706) 650-8113
Website: www.peachbelt.com

COMMISSIONER: David Brunk
MEDIA RELATIONS: Ken Gerlinger

Computance: Diana Kling





2012-13 PEACH BEIT CONFERENCE

FINAL STANDINGS



EAST DIVISION			
SCHOOL	PBC GAMES	DIVISION GAMES	ALL GAMES
Augusta State	14-5 .737	9-3 .750	21-6 .778
USC Aiken	13-6 .684	8-4 .667	22-8 .733
Flagler	10-9 .526	8-2 .800	15-13 .536
Armstrong	8-11 .421	6-6 .500	13-14 .481
Francis Marion	7-12 .368	5-7 .417	13-13 .500
UNC Pembroke	6-13 .316	3-9 .250	12-16 .429
Lander	6-13 .316	4-8 .333	9-17 .346
WEST DIVISION			

SCHOOL PBC GAMES DIVISION GAMES ALL GAMES 32-1 .970 Clayton State 19-0 1.000 12-0 1.000 16-11 .593 Columbus State 12-7 .632 7-5 .583 8-4 .667 Montevallo 12-7 .632 17-12 .586 10-9 .526 North Georgia 5-7 .417 14-15 .483 Georgia College 8-11 .421 5-7 .417 12-14 .462 Young Harris 7-12 .368 4-8 .333 13-13 .500 1-18 .053 3-23 .115 Georgia Southwestern 1-11 .083

2012-13 PBC Statistical Leaders

Scoring						
PLAYER (TEAM)	G	FG	3FG	FT	Pts	PPG
1. Ladondra Johnson (YHC)	17	150	0	41	341	20.1
2. Drameka Griggs (Clayton)	33	244	25	139	652	19.8
3. Jaymee Carnes (NGA)	27	193	24	71	481	17.8
4. Taylor Beverly (Mvallo)	29	215	0	71	501	17.3
5. Williesha Spencer (Flagler)	28	169	35	100	473	16.9
6. Shanteona Keys (GC)	26	152	54	80	438	16.8
7. Precious Elkins (Lander)	25	153	0	79	385	15.4
8. Daniela Tarailo (USCA)	30	158	97	46	459	15.3
9. Ashley Judge (Lander)	25	130	70	37	367	14.7
10. Mimi Hill (NGA)	29	160	15	74	409	14.1

RP
9.7
9.4
9.1
8.8
8.4
7.9
7.7
7.6
7.5
7.4

FIELD GOAL PERCENTAGE	
Player (Team)	FG%
1. Johnson (YHC)	.593
2. Mobley (Clayton)	.548
3. Griggs (Clayton)	.539
4. Roach (FMU)	.515
5. Robertson (YHC)	.508
6. Kemp (UNC)	.500

Assists	
PLAYER (TEAM)	APG
1. Smith (YHC)	6.3
2. Hill (USCA)	5.9
3. Moore-Smith(MVallo)	5.5
4. White (ASU)	5.2
5. Robinson (FMU)	4.6
6. Spencer (Flagler)	4.3
3-PT FG MADE	3PG
3-PT FG MADE PLAYER (TEAM)	3PG FT %
PLAYER (TEAM)	FT%
PLAYER (TEAM) 1. Tarailo (USCA)	FT % 3.2
PLAYER (TEAM) 1. Tarailo (USCA) 2. Judge (Lander)	FT % 3.2 2.8
PLAYER (TEAM) 1. Tarailo (USCA) 2. Judge (Lander) 3. Robinette (YHC)	FT % 3.2 2.8 2.5 2.1
PLAYER (TEAM) 1. Tarailo (USCA) 2. Judge (Lander) 3. Robinette (YHC) 4. Keys (GC)	FT % 3.2 2.8 2.5 2.1

2012-13 ALL-PEACH BELT TEAM

FIRST TEAM

Taylor Beverly, Montevallo Jaymee Carnes, North Georgia Drameka Griggs, Clayton State Williesha Spencer, Flagler Daniela Tarailo, USC Aiken

SECOND TEAM

Brittany Hill, USC Aiken Mimi Hill, North Georgia Tanchelle Hollingsworth, Augusta State Shanteona Keys, Georgia College Kayla Mobley, Clayton State Taren White, Columbus State

THIRD TEAM

Taylor Ayers, Augusta State Stephanie Huffman, North Georgia Shacamra Jackson, Clayton State Jazmine Kemp, UNC Pembroke

PLAYER OF THE YEAR: Drameka Griggs, Clayton State Defensive Player of the Year: Shacamra Jackson, Clayton Freshman of the Year: Kayla Pryce, Clayton State Coach of the Year: Nate Teymer, Augusta State

2012-13 Players of the Week

Nov. 12	Jasmine McSwain	Georgia Southwestern
Nov. 19	Taylor Beverly	Montevallo
	Ladondra Johnson	Young Harris
Dec. 4	Drameka Griggs	Clayton State
Dec. 10	Kayla Harris	USČ Aiken
	Kayla Harris	USC Aiken
Jan. 7	Drameka Griggs	Clayton State
Jan. 14	Ladondra Johnson	Young Harris
Jan. 22	Drameka Griggs	Clayton State
Jan. 28	Taren White	Columbus State
Feb. 4	Daniela Tarailo	USC Aiken
Feb. 11	Taren White	Columbus State
Feb. 18	Drameka Griggs	Clayton State
Feb. 25	Mimi Hill	North Georgia
Mar. 4	Williesha Spencer	Flagler



PEACH BEIT CONFERENCE YEAR-BY-YEAR



1990-1991 1991-1992	1992-1993
---------------------	-----------

TEAM	PBC	YEAR
1. USCA	9-3	24-6
2. USCS	7-5	18-10
GC	7-5	18-11
4. Armstrong	5-7	10-14
Lander	5-7	20-8
FMU	5-7	17-12
7. Columbus	3-9	8-17

PLAYER OF THE YEAR Tisha England, USCA

COACH OF THE YEAR Tammy Holder, USCS

FIRST TEAM ALL-PBC Tisha England, USCA Jametria Hannah, USCS Leslie Morgan, FMU Sherita Ballard, GC Deedra Howard, USCS

SECOND TEAM ALL-PBC Angelina Tate, USCA Bernadette Hill, GC Toni Bell-Yon, Armstrong Melissa Lewis, Lander Mary Jackson, FMU

	TEAM	PBC	YEAF
1.	Augusta	12-2	23-6
	GC	12-2	22-7
3.	USCA	9-5	18-11
4.	FMU	6-8	18-12
5.	Armstrong	5-9	14-13
	USCS	5-9	12-16
7.	Columbus	4-10	10-16

ROOKIE OF THE YEAR Yolanda Oliver, Armstrong

3-11 13-15

8. Lander

PLAYER OF THE YEAR Renee Rice, Armstrong

COACH OF THE YEAR Lowell Barnhart, AC

FIRST TEAM ALL-PBC Renee Rice, Armstrong Tisha England, USCA Mary Jackson, FMU Jametria Hannah, USCS Lorain Truesdale, LU

SECOND TEAM ALL-PBC Allison Barry, GC Tracey Strange, AC Kay Sanders, AC Angie Davis, CC Robin Edwards, AC Fenissa Rice, FMU

3. Armstrong	10-6	16-10
4. GC	8-8	17-11
5. Lander	7-9	11-16
6. Columbus	6-10	12-15
7. Pembroke	5-11	10-17
8. FMU	3-13	11-17
9. USCA	3-13	8-18
Kennesaw	0-0	19-11
* NCAA participant		

PBC YEAR

16-0 28-3

14-2 24-5

TEAM

1. USCS *

2. Augusta

ROOKIE OF THE YEAR April Haskins, CC PLAYER OF THE YEAR

Deedra Howard, USCS COACH OF THE YEAR Peggy Sells, USCS

TEAM

FIRST TEAM ALL-PBC Deedra Howard, USCS Lorian Truesdale, LU Jeanette Polk, AC LaTanya Sandifer, GC Valerie Scott, USCS Kay Sanders, AC

SECOND TEAM ALL-PBC April Haskins, CC Yolanda Oliver, Armstrong Tracey Strange, AC Iris Bethea, PSC Jennifer Teeple, Armstrong Vivian Edwards, CC

1993-1994 1994-1995 1995-1996

IEAM	PBC	YEAK	
1. USCS *	15-1	27-4	
2. Columbus	12-4	20-9	
3. Armstrong	11-5	17-9	
4. Augusta	9-7	16-11	
5. GC	8-8	16-12	
USCA	8-8	15-12	
7. Pembroke	4-12	6-19	
8. Lander	3-13	9-18	
9. FMU	2-14	6-21	
Kennesaw	0-0	18-11	
* NCAA participant			

NCAA participant ROOKIE OF THE YEAR Meredith Sisson, USCS

PLAYER OF THE YEAR Valerie Scott, USCS

COACH OF THE YEAR Jay Sparks, CC

FIRST TEAM ALL-PBC Valerie Scott, USCS Iris Bethea, PSC Jeanette Polk, AC Kathleen Shriver, CC Dwanna Gardner, AC Kim Moody, GC

SECOND TEAM ALL-PBC Oni Tyler, CC Yolanda Oliver, Armstrong Sonya Cato, USCA Amy Totten, GC Jennifer Teeple, Armstrong Paula Blackwell, USCS

TEAM	PBC	YEAI	
1. USCS *	14-4	25-6	
Augusta	14-4	19-9	
Columbus	14-4	21-7	
4. Kennesaw	12-6	15-12	
5. FMU	8-10	11-15	
6. Armstrong	8-10	12-17	
7. USCA	7-11	12-15	
GC	7-11	11-17	
9. Pembroke	5-13	8-18	
10. Lander	1-17	4-22	
* NCAA participant			

ROOKIE OF THE YEAR Lawanna Monday, AC PLAYER OF THE YEAR

Dwanna Gardner, AC

COACH OF THE YEAR Lowell Barnhart, AC

FIRST TEAM ALL-PBC Dwanna Gardner, AC Heather Abrams, USCS Nicole Smith, Armstrong Sharon Lee, CC Sarah McAllister, KSC Meredith Sisson, USCS

SECOND TEAM ALL-PBC Amanda Manning, GC Kisha Conway, FMU Barbara Hester, CC Shawn Blassingame, USCA Hayley Lystlund, AC Faye Wright, LU

1. GC*	14-4	21-9
2. FMU	13-5	18-9
3. KSC	12-6	17-12
4. Augusta	11-7	19-9
5. USCS	10-8	14-13
6. Pembroke	9-9	15-12
Columbus	9-9	13-15
8. Armstrong	7-11	9-18
9. Lander	3-15	9-15
10. USCA	2-16	3-23
Clayton	0-0	13-15

PBC YEAR

ROOKIE OF THE YEAR Carrie Long, CC PLAYER OF THE YEAR

* NCAA participant

Sarah McAllister, KSC COACH OF THE YEAR Wes Moore, FMU

FIRST TEAM ALL-PBC Hayley Lystlund, AC Kisha Conway, FMU Andrea Cox, PSC Alicia Wilson, GC

Sarah McAllister, KSC

Lawanna Monday, AC

SECOND TEAM ALL-PBC Christy Walker, GC Rachel Garner, PSC Heather Abrams, USCS Jennifer Puckett, FMU Christa Vaughan, Armstrong Faye Wright, LU

1996-1997 1997-1998 999

TEAM	PBC	YEAR
1. KSU*	17-1	30-2
2. FMU*	14-4	21-8
3. GCSU*	13-5	23-8
4. CSU	11-7	17-11
5. ASU	10-8	18-9
Armstrong	2 10-8	14-13
7. USCS	5-13	11-17
Lander	5-13	8-19
9. USCA	4-14	7-21
10. UNCP	1-17	1-25
Clayton	0-0	14-13
* NCAA part	ticipant	
Rookie c	of the Y	EAR (

Chiffonia Adderson, FMU

PLAYER OF THE YEAR Joanna Cuprys, KSU

COACH OF THE YEAR Colby Tilley, KSU

FIRST TEAM ALI-PBC Que Gilliam, CSU Christy Walker, GC&SU Joanna Cuprys, KSU Lawanna Monday, ASU Sarah McAllister, KSU Chiffonia Adderson, FMU

SECOND TEAM ALL-PBC Tammy Smith, USCS Jennifer Brabson, FMU Christale Spain, USCA Alicia Wilson, GC&SU Christy Bromley, ASU Faye Wright, LU

NORTH			
TEAM	PBC	YEAR	
1. FMU*	15-1	30-3	
2. ASU	9-7	18-10	
3. USCS	7-9	14-13	
Lander	7-9	12-14	
5 HISCA	6.10	10.17	

0-16 5-22

6. UNCP

SOUTH 1. CSU* 16-0 25-6 2. GCSU 11-5 19-8 3. KSU 10-6 18-10 4. UNF 6-10 11-17 5. Armstrong 5-11 12-16 6. Clayton 4-12 14-15

* NCAA participant FRESHMAN OF THE YEAR Damita Bullock, FMU

PLAYER OF THE YEAR Jennifer Brabson, FMU

COACH OF THE YEAR Jay Sparks, CSU

FIRST TEAM ALL-PBC Dion Thornton, KSU Tocshia Campfield, CSU Chiffonia Adderson, FMU Tamarra Brown, GC&SU Que Gilliam, CSU Jennifer Brabson, FMU

SECOND TEAM ALL-PBC Lawanna Monday, ASU Tracy Davis, GC&SU Janet Chadwick, KSU Christale Spain, USCA Tammy Smith, USCS Cindy Koone, LU

	19	998-1	
NORTH			
TEAM	PBC	YEAR	
1. FMU*	16-0	27-3	
2. Lander *	11-5	20-10	
3. ASU	7-9	13-15	
USCA	7-9	16-11	
5. USCS	3-13	6-21	
6. UNCP	0-16	5-22	
SOUTH			
1. KSU*	14-2	28-4 C	
2. CSU	12-4	25-7 J	
3 GCSII	0_7	17-11	

4. UNF 7-9 18-10 5. Armstrong 6-10 13-15 6. Clayton 4-12 9-18 * NCÁA participant

FRESHMAN OF THE YEAR Ginnell Curtis, UNCP

PLAYER OF THE YEAR Jennifer Brabson, FMU

COACH OF THE YEAR Sheila Rhodes, LU

FIRST TEAM ALL-PBC hiffonia Adderson, FMU lennifer Brabson, FMU Rima Petronyte, KSU Justyna Stanioch, KSU Dion Thornton, KSU Christy Wright, FMU

SECOND TEAM ALL-PBC Sylvia Allen, CSU Ginnell Curtis, UNCP Quintina Harris, GC&SU Reagan Househ, CSU Cindy Koone, LU Demetria McClouden, Armstrong





T

PEACH BELT CONFERENCE YEAR-BY-YEAR

1999-2000 2001-2002 2000-2001

N	ORTH	
EAM	PBC	YEAR

I. FMU*	13-3	25-8
2. Lander *	12-4	22-8
3. USCA	7-9	15-12
4. ASU	5-11	10-15
5. UNCP	3-13	11-15
6. USCS	2-14	5-21

SOUTH

1. KSU*	14-2	25-5
2. CSU*	12-4	28-8
3. UNF	10-6	16-11
4. GCSU	10-6	17-10
5. Clayton	4-12	8-18
6. Armstrong	4-12	7-19
* NCAA nat	rticinan	t

PLAYER OF THE YEAR Rima Brazenas, KSU

COACH OF THE YEAR Phil Stern, USCA

FIRST TEAM ALL-PBC Chiffonia Adderson, FMU Jennifer Brabson, FMU Rima Brazenas, KSU Jackie Entzminger, LU Amie Kane, KSU

Kinesha Harden, CSU

SECOND TEAM ALL-PBC Jova Collier, Clayton Jami Cornwell, USCA Ginnell Curtis, UNCP Janell Gerk, USCA Rosslon Horton, GC&SU Kamilah Moss, GC&SU Christy Wright, FMU

FRESHMAN OF THE YEAR Jami Cornwell, USCA

NORTH TEAM PBC YEAR

1. USCA	14-2	22-7
2. FMU *	13-3	24-7
3. UNCP	6-10	14-13
4. ASU	5-11	12-15
5. Lander	2-14	6-17
6. USCS	2-14	7-19

30	South			
1. CSU *	16-0	32-1		
2. GCSU	11-5	21-7		
3. KSU	10-6	19-8		
4. UNF	8-8	14-13		
5. Armstrong	5-11	10-16		
6. Clayton	4-12	6-20		
* NCAA pa	rticipa	nt		

CO-PLAYERS OF THE YEAR Kinesha Harden, CSU Amie Kane, KSU

COACH OF THE YEAR Jay Sparks, CSU

NORTH

FIRST TEAM ALL-PBC

Zandrique Cason, Armstrong Jami Cornwell, USCA Kinesha Harden, CSU Amie Kane, KSU Shemika Turner, GC&SU Christy Wright, FMU

SECOND TEAM AIL-PBC Abby Boone, CSU Ginnell Curtis, UNCP Monica Dajksler, KSU Beth Heyer, GC&SU Lashawn Mincey, CSU Julie Szabo, USCA

FRESHMAN OF THE YEAR Kia Manuel, USCS

NORTH

TEAM	PBC	YEAR
1. USCA *	16-3	22-6
2. FMU	12-7	16-11
3. UNCP	12-7	18-9
4. ASU	5-14	10-17
5. USCS	4-15	6-21
6. Lander	1-18	2-25

30	Juin	L
1. KSU	13-6	17-10
2. UNF	13-6	20-9
3. CSU	12-7	21-11
4. GCSU *	11-8	19-12
5. Clayton	8-11	13-15
6. Armstrong	7-12	11-18
* NCAA participant		

PLAYER OF THE YEAR Skye Barber, UNF

COACH OF THE YEAR Phil Stern, USC Aiken FIRST TEAM ALL-PBC Skye Barber, UNF Denisha Ferguson, KSU Ginnell Curtis, UNCP Jami Cornwell, USCA Julie Szabo, USCA

Betsy Foy, GC&SU SECOND TEAM ALL-PBC

Zandrique Cason, Armstrong Jennifer Lance, UNCP Christy Thomas, FMU Mikel Taylor, UNF Catreia Shaw, CC&SU Candace Turner, CSU

Freshman of the Year Apryl Brown, Clayton

2002-2003

R

TEAM	PBC	YEA
1. ASU *	13-6	19-10
2. USCA	9-10	19-13
3. USCS	7-12	13-15
4. Lander	6-12	12-15
5. FMU	5-14	12-18
6. UNCP	3-16	8-19

NORTH

SOUTH

1. Armstrong	* 17-2	27-4
2. CSU *	17-2	28-4
3. UNF *	12-7	20-12
4. Clayton	10-9	16-11
5. KSU	9-10	16-13
6. GCSU	6-13	13-10
* NCAA participant		
P LAYER OF THE YEAR		

Tishay Lewis, Armstrong COACH OF THE YEAR Roger Hodge, Armstrong FIRST TEAM ALL-PBC Skye Barber, UNF

Denisha Ferguson, KSU Sabrina Jones, ASU Tishay Lewis, Armstrong Catreia Shaw, CC&SU Candace Turner, CSU

SECOND TEAM ALL-PBC Jami Cornwell, USCA Jontell Johnson, FMU Andrea Lee, GC&SU Ebony Orr, UNCP Julie Szabo, USCA Tasha Washington, Armstrong

FRESHMAN OF THE YEAR Yakeeshia Ross, USCS

2003-2004

TEAM	PBC	YEA
1. Lander *	14-2	24-6
2. ASU *	11-5	24-8
3. FMU	7-9	14-1
4. USCA	6-10	14-1
5. USCS	4-12	9-18

6. UNC

SOUTH

1. Armstrong	* 12-4	23-8
2. UNF *	12-4	
		24-6
3. GCSU *	11-5	28-6
4. KSU	10-6	19-1
5. CSU	5-11	11-1
6. Clayton	2-14	10-1
* NCAA pa	rticipa	nt

PLAYER OF THE YEAR Denisha Ferguson, KSU

COACH OF THE YEAR Jonathan Norton, Lander

der *	14-2	24-6	
J *	11-5	24-8	
J	7-9	14-13	FIRST TEAM ALL-PBC
CA	6-10	14-14	Skye Barber, UNF
CS	4-12	9-18	Denisha Ferguson, KSU
CP	2-14	8-20	Tracy Jacobs, Lander
			Antionette Long, GC&SU
SOUTH			Latia Love, GC&SU

Tasha Washington, Armstrong SECOND TEAM ALL-PBC Natasha Hemphill, Lander

Alshaa' Hodges, ASU Vandy Noldon, Armstrong Latisha Perry, UNF Natasha Stotler, UNCP Ernesia Wideman, ASU

Freshman of the Year Kaneetha Gordon, Armstrong

NORTH

2004-2005

	TEAM	PBC	YEAR
1.	UNCP	10-6	18-10
2.	USCA*	9-7	19-3
3.	ASU	8-8	14-14
4.	FMU	7-9	11-17
	Upstate	7-9	14-14
	Lander	7-9	14-15

SOUTH

	~~~~~			
1. Clayton *	13-3	25-7		
2. CSU *	12-4	21-10		
3. GCSU	9-7	18-10		
4. KSU	8-8	18-12		
5. UNF	6-10	13-16		
6. Armstrong	7-9	17-13		
* NCAA participant				

PLAYER OF THE YEAR Danielle Richardson, UNCP

COACH OF THE YEAR John Haskins, UNCP

FIRST TEAM ALL-PBC Lindsay Bartholf, UNCP Shavonder Clarke, KSU Lucia Heston, CSU Jamika Hindsman, CSU Kasey Mills, USCA Danielle Richardson, UNCP

SECOND TEAM ALL-PBC Shelcey Harp, Clayton Kirsti Jones, GCSU Jasmine Patterson, Clayton Yakeeshia Ross, Upstate Creshenda Singletary, FMU Jacquay White, Lander

FRESHMAN OF THE YEAR Creshenda Singletary, FMU

#### 2005-2006

#### TEAM PBC YEAR NGCSU 19-1 23-4 17-3 25-6 Clayton* Upstate* 12-8 16-14 Armstrong 10-10 15-13 4. UNCP 10-10 15-13 CSII 9-11 17 - 15**FMU** 9-11 13-16 GCSU* 9-11 17-14 ASU 7-13 13-18 USCA 7 - 1311-17 Lander 1-19 5-23 NCAA participant

PLAYER OF THE YEAR Yakeeshia Ross, USC Upstate

COACH OF THE YEAR Buffie Burson, NGCSU

#### ALL-PBC HONORS

Shelcey Harp, Clayton Audosha Kelley, Armstrong LaWanna Leon, GCSU Syretha Marble, NGCSU Danielle Moore, FMU Jasmine Patterson, Clayton Yakeeshia Ross, Upstate Natasha Stotler, UNCP Cherwonna Walker, CSU Sharon Wiles, Clayton Katie Williamson, NGCSU

FRESHMAN OF THE YEAR Syretha Marble, NGCSU

#### 2006-2007

#### NORTH TEAM PBC YEAR 1. USCA 11-5 20-9

2. UNCP 10-6 13-15 3. Lander 9-7 15-13 4. NGA 7-9 12-14 5. Upstate 6-10 11-17 6. FMU 3-15 6-22

#### SOUTH

1. Clayton *	12-4	29-6	
2. CSU *	10-6	21-11	
3. GCSU *	10-6	22-10	
4. ASU	9-7	18-10	
5. Armstrong	8-8	15-14	
6. GSW	1-15	4-21	
* NCAA participant			

FRESHMAN OF THE YEAR Syretha Marble, NGCSU

#### AII-PBC HONORS

Mindy Allee, USCA Marquita Driskell, GCSU Tiara Good, Lander Kaneetha Gordon, Armstrong Megan Huffman, NGA Syretha Marble, NGA Deo Ngulela, ASU Stephanie Ponds, Lander Shantel Ragin, Clayton Natasha Stotler, UNCP Cherwonna Walker, CSU Sharon Wiles, Clayton

PLAYER OF THE YEAR Yakeeshia Ross, USC Upstate

COACH OF THE YEAR Buffie Burson, NGCSU







PEACH BEIT CONFEREN	ce Year-By-Year	
2007-08	2008-09 TEAM PBC YEAR	2009-10
1. ASU * 13-7 20-10 Clayton *13-7 20-11 FMU * 13-7 21-9 Lander * 13-7 23-12 USCA 13-7 20-8 6. CSU 12-8 17-12 7. Armstrong 11-9 20-11 8. NGA 9-11 17-12 9. GCSU 8-12 13-15 10. UNCP 5-15 10-18 11. GSW 0-20 1-26 * NCAA participant FRESHMAN OF THE YEAR Dominique Huffin, GCSU PLAYER OF THE YEAR Tiara Good, Lander COACH OF THE YEAR Heather Macy, FMU  Au-PBC Honors Lashonda Chiles, Lander Tiara Good, Lander Kaneetha Gordon, Armstrong Maria Grimes, CSU Megan Huffman, NGA Meredith Legg, USCA Syretha Marble, NGA Deo Ngulela, ASU Shantel Ragin, Clayton Kourtney Singleton, NGA Brittany Young, FMU	1. FMU* 17-3 27-5 2. Clayton *16-4 26-7 3. Armstrong 12-8 17-11 Lander * 12-8 20-11 USCA * 12-8 22-12 6. GCSU 11-8 16-11 7. CSU 10-10 18-14 8. UNCP 8-12 12-16 9. NGA 5-15 9-20 10. ASU 3-17 5-23 GSW 3-17 8-19 * NCAA participant  FRESHMAN OF THE YEAR Ciara Lyons, Lander  PLAYER OF THE YEAR Phebe Smith, CSU COACH OF THE YEAR Heather Macy, FMU  FIRST TEAM AIL-PBC Morgan Johnson, USCA Syretha Marble, NGA Kevina Ransom, FMU Shannon Singleton-Bates, FMU Phebe Smith, CSU Lacey Willis, Armstrong  SECOND TEAM AIL-PBC Tiauna Brantley, GCSU Meredith Legg, USCA Shannon McKever, Lander Shandrea Moore, GCSU Nikkisha Pritchett, Clayton  THIRD TEAM AIL-PBC TaSheba Butler, Lander Jasmine Godwin, ASU JaToya Kemp, UNCP Ciara Lyons, Lander Whitney Randolph, NGA	TEAST TEAM PBC YEAR  1. Lander * 17-1 27-4 2. FMU * 16-2 27-5 3. USCA 10-8 15-13 4. UNCP 8-10 14-14 5. Armstrong 6-12 9-17 6. Flagler 3-15 8-19 7. ASU 0-18 1-26 Shannon McKever, Lander WEST WEST 1. GC 13-4 21-8 Shannon Singleton-Bates, FMU Phebe Smith, CSU 3. CSU 11-6 17-11 Teshymia Tillman, Clayton 4. Mvallo 7-10 14-13 GSW 7-10 12-16 6. NGA 4-13 9-17 *NCAA participant FRESHMAN OF THE YEAR ALI-PBC Catherine Cain, USCA Eboni Fields, FMU Brittni Johnson, Lander Chimere Jordan, GC JaToya Kemp, UNCP  DEF. PLAYER OF THE YEAR Robin Colbert, FMU PLAYER OF THE YEAR Robin Colbert, FMU  PLAYER OF THE YEAR Phebe Smith, CSU  COACH OF THE YEAR Kevin Pederson, Lander  Coach OF THE YEAR Kevin Pederson, Lander
2010-11 EAST	YEAR-BY-YEAR PEACH BED	Conference Champions
TEAM PBC YEAR  1. Lander * 16-2 29-4 USC A* 16-2 27-6	REGULAR SEASON	T ournament
3. FMU 11-7 18-10 4. UNCP 8-10 12-15 5. Armstrong 4-14 8-18 6. Flagler 3-15 6-20 7. ASU 2-16 8-18	1990-91 USC Aiken 1991-92 Augusta State Georgia College 1992-93 USC Spartanburg	1992 Augusta State 1993 Augusta State 1994 USC Spartanburg
WEST 1. Clayton *17-0 35-1 2. GC 11-6 22-7	1992-93 USC Spartanburg 1993-94 USC Spartanburg 1994-95 USC Spartanburg	1995 USC Spartanburg 1996 Georgia College 1997 Kappasaw State

1	EAST				
TEAM	PBC	YEA	R		
1. Lander *		29-4			
USC A*	16-2	27-6			
3. FMU	11-7	18-10			
4. UNCP	8-10	12-15			
5. Armstrong	4-14	8-18			
6. Flagler					
7. ASU	2-16	8-18			
	VEST				
1. Clayton '					
2. GC	11-6				
3. CSU		15-12			
	6-11				
GSW	6-11				
Mvallo					
* NCAA pa	rticipar	ıt			
Freshman	OF THE	e <b>Y</b> ear	L		
Kayla H	arris, U	JSCA			
D. D	•				
Def. Playi					
Tanisha Wo	odard,	Clayto	on		
Player	OF THE	YFAR	FIRST TEAM ALL-PBC		
Shannon M			CI. I I CC		
Shamon 141	CITC VCI	, Land	Shannon McKever, Lande		
C OACH	of the '	YEAR	Shannon Singleton-Bates, FMU		
Dennis (	Cox, Cl	ayton	Teshymia Tillman, Claytor		
		·	Tanisha Woodard, Claytor		
			a = , pp.a		
			SECOND TEAM ALL-PBC		
			Hannah DeGraffinreed, USCA Dominique Gilbert, CSU		
			Dominique Huffin, GC		
			JaToya Kemp, UNCP		
			Lindsey Moss, NGA		
			211630 111033, 11071		

Regular Season			To	<b>T</b> ournament		
ı	1990-91	USC Aiken	1992	Augusta State		
ı	1991-92	Augusta State	1993	Augusta State		
ı		Georgia College	1994	USC Spartanburg		
ı	1992-93	USC Spartanburg	1995	USC Spartanburg		
ı	1993-94	USC Spartanburg	1996	Georgia College		
ı	1994-95	USC Spartanburg	1997	Kennesaw State		
ı		Augusta State Columbus State	1998	Francis Marion		
ı	1995-96	Georgia College	1999	Lander		
ı	1996-97	Kennesaw State	2000	Columbus State		
ı	1997-98	Columbus State	2001	Columbus State		
ı	1998-99	Francis Marion	2002	Georgia College		
ı	1999-2000	Kennesaw State	2003	Armstrong		
ı	2000-01	Columbus State	2004	Georgia College		
ı	2001-02	USC Aiken	2005	Clayton State		
J	2002-03	Armstrong	2006	Georgia College		
1	2003-04	Columbus State Lander	2007	Clayton State		
	2003-04	Clayton State	2008	Lander		
	2004-03	North Georgia	2009	Lander		
	2006-07	Clayton State	2010	Clayton State		
ı	2007-08	Five Teams	2011	Georgia College		
ı	2008-09	Francis Marion	2012	USC Aiken		
	2009-10	Lander	2013	Clayton State		
	2010-11	Clayton State		•		
	2011-12	Clayton State				
	2012-13	Clayton State				



THIRD TEAM ALI-PBC Robin Colbert, FMU Janyce Ealey, NGA Kayla Harris, USCA Jasmine Judge, Lander Courtney Mealing, FMU



# Individual Records

### Most Points

First Half: 30, Renee Rice vs. Brewton-Parker, 2-19-92 Second Half: 23, Renee Rice vs. Brewton-Parker, 2-19-92 Game: 53, Renee Rice vs. Brewton-Parker, 2-19-92 Season: 653, Terralyn Edwards, 1981-82 Career: 1,401, Kaneetha Gordon, 2003-08

### BEST SCORING AVERAGE

Season: 24.4, Terralyn Edwards, 1979-80 Career: 24.0, Renee Rice, 1991-92

### MOST FIELD GOALS MADE

Game: 24, Renee Rice vs. Brewton-Parker, 2-19-92 Season: 276 Renee Rice, 1991-92

Career: 566, Gigi Gibson, 1980-84

### MOST CONSECUTIVE FIELD GOALS

Game: 13, Renee Rice at USC Spartanburg, 2-1-92 Season: 17, Renee Rice vs. GC&SU, 1-29-92 (4) and at USC Spartanburg, 2-1-92 (13)


### MOST FIELD GOALS ATTEMPTED

Game: 34, Renee Rice vs. Brewton-Parker, 2-19-92 Season: 667, Terralyn Edwards, 1981-82 Career: 1,376, Gigi Gibson, 1980-84

### BEST FIELD GOAL PERCENTAGE

Game (min. 8 attempts): 1.000 (8-8), Kim Pitts vs. ASU, 1-20-86 Kim Pitts vs. GC&SU, 2-21-86 (min. 10 attempts):

.933 (14-15), Demetria McClouden vs. Fla. Tech, 12-3-98 Season: .643 (137-213), Christa Vaughan, 1995-96 Career: .601 (302-502), Christa Vaughan, 1995-98



THE PBC Freshman of the Year in 1991-92, Yolanda Oliver made a school record 99 career starts.

### Most 3-Pointers Made

Game: 9, Debra Morrell vs. Lander, 1-28-95 Season: 90, Lindsey Holmes, 2007-08 Career: 183, Michelle Hubbard, 1995-98, 00-01

### Most 3-Pointers Attempted

Game: 18, Debra Morrell vs. Lander, 1-28-95 Season: 256, Lindsey Holmes, 2007-08 Career: 543, Michelle Hubbard, 1995-98, 00-01

### BEST 3-POINT PERCENTAGE

Game (min. 6 att.):

.857 (6-7), Sheri Hanners vs. USC Aiken, 2-13-99 Season: .436 (41-94), Jamie Townsend, 1996-97 Career: .384 (56-146), Duanda Ball, 1999-2000

### Most Free Throws

Game: 17, Terralyn Edwards vs. Savannah State, 2-18-80 Season: 199, Terralyn Edwards, 1981-82 Career: 361, Terralyn Edwards, 1978-82

### Most Free Throws Attempted

Game: 20, Terralyn Edwards vs. Savannah State, 2-18-80 Season: 263, Terralyn Edwards, 1981-82 Career: 484, Terralyn Edwards, 1979-83

### BEST FREE THROW PERCENTAGE

Game (min. 10 attempts):

1.000 (12-12), Debra Danielson vs. Edward Waters, 11-21-83 (11-11), Tasha Washington vs. Fayetteville St., 11-22-03 Season: .825 (94-114), Dartayvia Thomas, 2008-09 Career: .768 (228-297), Lexie Martin, 1998-02

### Most Rebounds

Offensive: 14, Renee Rice at Lander, 1-11-92 Defensive: 18, Zandrique Cason vs. Lenoir-Rhyne, 12-15-00 Game: 27, Cindy Pound at Tift, 1-12-79

Season: 373, Gigi Gibson, 1981-82 Career: 1,158, Kaneetha Gordon, 2003-08

### BEST REBOUND AVERAGE

Season: 17.0, Cindy Pound, 1978-79 Career: 14.1, Cindy Pound, 1978-80

### Most Assists

Game: 15, Yolanda Oliver vs. Kennesaw State, 12-13-94

Season: 174, Yolanda Oliver, 1994-95 Career: 448, Yolanda Oliver, 1991-95

### MOST STEALS

Game: 10, Norma Faison at Tift, 11-17-84 Season: 106, Tasha Washington, 2003-04 Career: 302, Yolanda Oliver, 1991-95

### MOST BLOCKED SHOTS

Game: 8, Kelly Versluis at Columbus State, 1-22-09 Season: 59, Michelle Phillips, 1987-88 Kelly Versluis, 2008-09 Career: 101, Kelly Versluis, 2007-09

### Most GAMES

Season: 32, Beth Benefield, Gigi Gibson, Lee Harmer, 1981-82 Career: 119, Alicia Durham, 2002-06

### Most Minutes Played

Game: 49, Toni Bell-Yon at Francis Marion, 1-26-91 (20t) Season: 1,000 (29 games), Debra Morrell, 1994-95 Career: 3,511 (108 games), Yolanda Oliver, 1991-95

### Most Consecutive Starts

Career: 99, Yolanda Oliver, 1991-95

# Scoring Records

### Most Games w/20 Or More Points

Season: 22, Terralyn Edwards, 1981-1982 Career: 38, Terralyn Edwards, 1979-1983

### Most GAMES IN DOUBLE FIGURES

Season: 30 (30 games), Tasha Washington, 2003-04 Career: 73 (109 games), Gigi Gibson, 1980-1984

### CONSECUTIVE GAMES W/DOUBLE FIGURES

31, Tasha Washington, 2002-03 (last game) & 2003-04 (all 30)

### 30-Point Games

Date	Player	Pts.	Against	Score
1/27/78	Carmen Escartin	38	at Piedmont	W 85-75
1/12/79	Cindy Pound	34	Tift	W 79-69
2/20/79	Cindy Pound	38	at Charleston So.	
	Cindy Pound	38	at Savannah St.	W 80-71
	Cindy Pound	41	at Central Fla.	W 98-77
1/5/80	Terralyn Edwards	31	Ga. Southwestrn	W 71-59
1/14/80	Terralyn Edwards	32	at GC&SU	L 68-59
2/8/80	Terralyn Edwards	31	Fort Valley State	
2/9/80	Terralyn Edwards	37	at Charleston So.	
2/18/80	Terralyn Edwards	39	Savannah State	W 98-75
12/19/80	Debra David	35	at North Georgia	
1/8/82	Terralyn Edwards	36	Shorter	W 70-62
1/23/82	Gigi Gibson	30	at Shorter	W 74-70
3/11/82		31	Fla. International	
	Terralyn Edwards	38	Tift	W 105-66
2/2/85	Cynthia Hargrove	33		W 72-51
11/23/85	Norma Faison		Rollins	
	Norma Faison	32	Flagler	W 105-68
12/8/85	Norma Faison	30	North Georgia	W 83-78
12/8/87	Heather Poppell	38	at West Georgia	L 95-69
1/18/88	Heather Poppell	31	Flagler	W 74-68
2/13/88	Heather Poppell	35	at Columbia	W 79-67
2/16/88	Heather Poppell	30	Fort Valley State	L 109-68
2/22/88	Heather Poppell	36	Savannah State	L 78-66
12/9/88	Melissa Pettway	31	at West Georgia	L 96-68
1/8/92	Renee Rice	31	Francis Marion	L 66-64
2/1/92	Renee Rice	42	at USC Upstate	W 69-56
2/5/92	Renee Rice	37	Columbus State	W 60-52
2/17/92	Renee Rice	31	Spelman	W 79-49
2/19/92	Renee Rice	53	Brewton-Parker	W 89-84
12/11/93	Jennifer Teeple	34	Florida Tech	W 69-60
1/31/94	Jennifer Teeple	30	at Augusta State	W 66-59
12/13/94	Nicole Smith	34	Kennesaw State	L 87-86
1/31/98	Demetria McClouden	31	at Augusta State	L 83-79
12/3/98	Demetria McClouden	143	Florida Tech	W 78-72
1/2/99	Demetria McClouden		at GC&SU	L 85-73
2/19/99	Demetria McClouden	133	UNC Pembroke	W 69-60
	Zandrique Cason	31	at Spelman	W 79-61
1/4/03	Tishay Lewis	30	at Lander	W 82-72
1/15/03	Tishay Lewis	34	at USC Aiken	W 80-69
2/5/03	Tishay Lewis	30	Augusta State	W 86-53
2/12/03	Tishay Lewis	32	at North Florida	W 69-58
2/11/04	Tasha Washington	34	at North Florida	L 62-61
2/21/04	Tasha Washington	32	at USC Spartnbg	W 78-76
12/4/05	Audosha Kelley	37	at Presbyterian	W 75-68
3/1/08	Lacey Willis	35	at Lander	L 97-87
11/29/08	Lacey Willis	32	Limestone	W 66-47
12/6/10	Arpine Amirkhanyan	30	Augusta State	W 77-73
12/0/10	Aipine Aimikilanyan	30	Augusta State	W 11-13

### 20-REBOUND GAMES

	<b>20</b> RE	JC C1.	AD GAMES	
Date	Player	Reb.	Against	Score
1/31/78	Carmen Escartin	20	at Augusta State	L 87-67
2/17/78	Patty Rountree	23	Georgia Baptist	W 74-59
11/18/78	Cindy Pound	20	Spartanburg Meth	.W 79-64
12/4/78	Cindy Pound	24	at GC&SU	W 77-44
1/12/79	Cindy Pound	27	Tift	W 79-69
1/27/79	Cindy Pound	23	at Georgia Tech	W 61-51
2/11/79	Cindy Pound	23	Ga. Southwestrn	W 70-54
2/14/79	Cindy Pound	23	at Augusta State	L 79-76
2/20/79	Cindy Pound	23	at Baptist	W 76-63
11/26/79	Cindy Pound	25	at Central Fla.	W 98-77
11/17/80	Debra David	20	Savannah State	L 74-54
1/13/84	Debra Danielson	20	Shorter	L 86-71
1/28/84	Debra Danielson	22	North Georgia	W 76-69
2/4/84	Debra Danielson	20	at Tift	W 82-76
	Gigi Gibson	20	at Tift	W 82-76
1/29/92	Renee Rice	23	at GC&SU	L 66-59
12/15/00	Zandrique Cason	20	Lenoir-Rhyne	L 69-56
11/21/01	Zandrique Cason	24	at Fort Valley St.	L 53-47
2/13/02	Zandrique Cason	23	at North Florida	L 67-59
2/28/07	Kaneetha Gordon	23	vs. USC Upstate	W 76-63
11/19/11	Mauri Wells	24	Edward Waters	W 80-62
2/8/12	Mauri Wells	20	at Flagler	W 64-52
2/16/13	Mauri Wells	21	Flagler	W 63-56



# SEASON TOP 10s



Double-Double Seasons	FIELD GOALS MADE	Free T Hrow % (MIN. 2 FTM/GM)
Carmen Escartin, 77-78 17.2 ppg 10.6 rpg Cindy Pound, 78-79 19.7 ppg 17.0 rpg Terralyn Edwards, 79-80 24.4 ppg 11.8 rpg Cindy Pound, 79-80 20.6 ppg 11.7 rpg Gigi Gibson, 81-82	1. Renee Rice, 91-92       276         2. Terralyn Edwards, 81-82       227         3. Terralyn Edwards, 79-80       215         4. Tasha Washington, 03-04       205         5. Demetria McClouden, 98-99       201         6. Cindy Pound, 79-80       196         7. Gigi Gibson, 82-83       193         8. Norma Faison, 84-85       189         9. Tishay Lewis, 02-03       183         Lacey Willis, 08-09       183	1. Dartayvia Thomas, 08-09.
Kaneetha Gordon, 06-07 15.6 ppg 11.6 rpg	FIELD GOAL % (MIN. 150 ATT.)	Assists
Kaneetha Gordon, 07-08 14.2 ppg 10.2 rpg         Mauri Wells, 11-12	1. Christa Vaughan, 95-96       .643 (137-213)         2. Demetria McClouden, 98-99       .604 (201-333)         3. Dee Burns, 85-86       .601 (152-253)         4. Christa Vaughan, 96-97       .588 (137-233)         5. Renee Rice, 91-92       .584 (276-473)         6. Sonia Oliver, 97-98       .577 (138-239)         7. Angela Foote, 93-94       .571 (88-154)         8. Sonia Oliver, 96-97       .550 (93-169)         9. Debra Danielson, 83-84       .543 (164-302)         10. Sonya Mintz, 99-00       .532 (84-158)	1. Yolanda Oliver, 94-95       174         2. Catherine Shields, 95-96       130         3. Jasmine Herron, 07-08       128         4. Michelle Hubbard, 95-96       120         5. Michelle Hubbard, 97-98       118         6. Michelle Hubbard, 96-97       117         7. Renee Johnson, 83-84       115         8. Jasmine Herron, 06-07       108         9. Cheryl Pierce, 90-91       105         Andrea Popwell, 91-92       105         Tasha Washington, 03-04       105
8. Audosha Kelley, 04-05	3-POINT FIELD GOALS MADE  1. Lindsey Holmes, 07-08	STEALS
10. Norma Faison, 84-85	2. Tana Grifiths, 06-07	1. Tasha Washington, 03-04       106         2. Marva Lindsay, 92-93       97         3. Yolanda Oliver, 94-95       93         4. Tishay Lewis, 02-03       91         5. Yolanda Oliver, 92-93       89         6. Norma Faison, 83-84       87         7. Renee Rice, 91-92       80         8. Tasha Washington, 02-03       79         Alicia Durham, 05-06       79         10. Marva Lindsay, 93-94       78
9. Audosha Kelley, 04-05 18.2	3-Point % (min. 1 3PM/gm)	BLOCKED SHOTS
10. Tishay Lewis, 02-03	1. Jamie Townsend, 96-97       .436 (41-94)         2. Ashley Slade, 10-11       .402 (33-82)         3. Vandy Noldon, 02-03       .392 (29-74)         4. Tishay Lewis, 02-03       .389 (42-108)         Audosha Kelley, 04-05       .389 (37-95)         6. Tasha Washington, 02-03       .386 (49-127)         7. Duanda Ball, 99-00       .384 (56-146)         8. Toni Bell-Yon, 89-90       .383 (49-128)         9. Jennifer Teeple, 92-93       .381 (59-155)         10. Lexie Martin, 98-99       .371 (52-140)         Sarah Brown, 06-07       .371 (36-97)	1. Michelle Phillips, 87-88
10. Gigi Gibson, 82-83282	Free Throws Made	1991-92 PBC Player of the Year,
R EBOUNDS PER GAME         1. Cindy Pound, 78-79       17.0         2. Patty Rountree, 77-78       13.8         3. Renee Rice, 91-92       13.1         4. Mauri Wells, 11-12       13.0         5. Terralyn Edwards, 79-80       11.8         6. Cindy Pound, 79-80       11.7         7. Gigi Gibson, 81-82       11.6         Kaneetha Gordon, 06-07       11.6         9. Debra Danielson, 83-84       11.4         10. Carmen Escartin, 77-78       10.6         Zandrique Cason, 01-02       10.6	1. Terralyn Edwards, 81-82	AVERAGED 24.0 POINTS PER GAME THAT SEA- SON, THE SECOND-BEST SINGLE-SEASON SCORING AVERAGE IN PEACH BEIT CONFERENCE WOMEN'S BASKETBALL HISTORY. SHE ALSO OWNS THE PBC RECORD FOR POINTS IN ONE GAME WITH 53.







C mare Drawes	France Carra Maria	F 7 9/- ( 100 )
GAMES PLAYED	Field Goals Made	Free T Hrow % ( MIN. 100 ATT.)
1. Alicia Durham, 02-06	1. Gigi Gibson, 80-84	1. Arpine Amirkhanyan, 09-11789 (164-208) 2. Tishay Lewis, 02-03788 (149-189)
3. Jasmine Herron, 04-08 118	3. Yolanda Oliver, 91-95	3. Dartayvia Thomas, 06-09774 (202-261)
4. Lacey Willis, 05-09 114	4. Lacey Willis, 05-09485	4. Lexie Martin, 98-02
Dartayvia Thomas, 06-10	5. Terralyn Edwards, 79-83	Mauri Wells, 10
6. Marloes Renskers, 00-04	6. Norma Faison, 83-86	6. Audosha Kelley, 04-06753 (192-255) 7. Tasha Washington, 02-04749 (190-387)
8. Yolanda Oliver, 91-95	8. Michelle Hubbard, 95-98, 00-01 374	8. Terralyn Edwards, 79-83746 (361-484)
Kristi Steele, 92-96 108	9. Lexie Martin, 98-02	9. Michelle Hubbard, 95-01732 (183-250)
10. Michelle Hubbard, 95-98, 00-01 106	10. Lee Harmer, 78-82 355	10. Kristin Brewer, 99-02731 (95-130)
Points	FIELD GOAL % (MIN. 250 ATT.)	Assists
1. Kaneetha Gordon, 03-08 1401	1. Christa Vaughan, 95-98601 (302-502)	1. Yolanda Oliver, 91-95 448
2. Gigi Gibson, 80-84	2. Renee Rice, 91-92	2. Michelle Hubbard, 95-98, 00-01 413
3. Terralyn Edwards, 79-83	3. Dee Burns, 84-86	3. Jasmine Herron, 04-08
Yolanda Oliver, 91-95	4. Demetria McClouden, 97-99566 (341-602) 5. Sonia Oliver, 95-99	4. Lexie Martin, 98-02
6. Zandrique Cason, 00-03	6. Debra Danielson, 83-85528 (333-631)	6. Marloes Renskers, 00-04
7. Lexie Martin, 98-02 1119	7. Shaletra Hodge, 01-03487 (130-267)	7. Jazmin Walker, 09-12235
8. Michelle Hubbard, 95-98, 00-01 1114	8. Lacey Willis, 05-09	8. Lee Harmer, 78-82
9. Norma Faison, 83-86	9. Marva Lindsay, 92-94475 (215-453) 10. Cindy Pound, 76-80468 (347-750)	9. Katy Ballance, 83-88
10. Tasha Washington, 02-04 1064	, , ,	10. Tasha Washington, 02-04 173
POINTS PER GAME	3-Point Field Goals Made	STEALS
1. Renee Rice, 91-92	1. Michelle Hubbard, 95-98, 00-01 183	1. Yolanda Oliver, 91-95302
2. Heather Poppell, 87-88	2. Lexie Martin, 98-02	2. Alicia Durham, 02-06       268         3. Lexie Martin, 98-02       213
4. Cindy Pound, 78-80	4 Tana Griffiths, 05-07	4. Norma Faison, 83-86
5. Tishay Lewis, 02-03 18.0	5. Debra Morrell, 90-95	5. Jasmine Herron, 04-08196
6. Audosha Kelley, 04-06 17.7	6. Jennifer Teeple, 92-94 121	6. Tasha Washington, 02-04185
7. Tasha Washington, 02-04	7. Portia Jones, 07-10	7. Michelle Hubbard, 95-98, 00-01179
8. Carmen Escartin, 77-78 17.2	8. Toni Bell-Yon, 89-91	8. Marva Lindsay, 92-94175
0 Dahra David 78 80 16 3		
9. Debra David, 78-80       16.3         10. Kim Pitts, 85-86       16.0	Alicia Durham, 02-06	9. Lee Harmer, 78-82
9. Debra David, 78-80 16.3	Alicia Durham, 02-06 94	9. Lee Harmer, 78-82162
9. Debra David, 78-80	Alicia Durham, 02-06	9. Lee Harmer, 78-82
9. Debra David, 78-80	Alicia Durham, 02-06	9. Lee Harmer, 78-82
9. Debra David, 78-80	Alicia Durham, 02-06	9. Lee Harmer, 78-82
9. Debra David, 78-80	Alicia Durham, 02-06	9. Lee Harmer, 78-82
9. Debra David, 78-80	Alicia Durham, 02-06	9. Lee Harmer, 78-82
9. Debra David, 78-80	Alicia Durham, 02-06	9. Lee Harmer, 78-82
9. Debra David, 78-80	Alicia Durham, 02-06	9. Lee Harmer, 78-82
9. Debra David, 78-80	Alicia Durham, 02-06	9. Lee Harmer, 78-82
9. Debra David, 78-80	Alicia Durham, 02-06	9. Lee Harmer, 78-82
9. Debra David, 78-80	Alicia Durham, 02-06	9. Lee Harmer, 78-82
9. Debra David, 78-80	Alicia Durham, 02-06	9. Lee Harmer, 78-82
9. Debra David, 78-80	Alicia Durham, 02-06	9. Lee Harmer, 78-82
9. Debra David, 78-80	Alicia Durham, 02-06	9. Lee Harmer, 78-82
9. Debra David, 78-80	Alicia Durham, 02-06	9. Lee Harmer, 78-82
9. Debra David, 78-80	Alicia Durham, 02-06	9. Lee Harmer, 78-82
9. Debra David, 78-80	Alicia Durham, 02-06	9. Lee Harmer, 78-82
9. Debra David, 78-80	Alicia Durham, 02-06	9. Lee Harmer, 78-82
9. Debra David, 78-80	Alicia Durham, 02-06	9. Lee Harmer, 78-82
9. Debra David, 78-80	Alicia Durham, 02-06	9. Lee Harmer, 78-82
9. Debra David, 78-80	Alicia Durham, 02-06	9. Lee Harmer, 78-82
9. Debra David, 78-80	Alicia Durham, 02-06	9. Lee Harmer, 78-82
9. Debra David, 78-80	Alicia Durham, 02-06	9. Lee Harmer, 78-82
9. Debra David, 78-80	Alicia Durham, 02-06	9. Lee Harmer, 78-82





### Scoring

# FIELD GOALS

### REBOUNDS

### Most Points

First Half: 58, vs. USC Aiken, 2-13-99 Second Half: 58, vs Columbia, 1-23-88 Overtime: 19, vs Augusta, 1-12-85 Game: 105, vs Tift, 2-2-85 and vs Flagler, 11-26-85 Season: 2,328 (31 games), 2002-2003

### FEWEST POINTS

First Half: 7, at Valdosta State (52), 2-11-89 Second Half: 4, vs West Georgia (40), 1-27-88 Overtime: 2, at Savannah State, 12-5-87 Game: 24, vs West Georgia, 1-27-88 Season: 757 (15 games), 1976-1977

### MOST POINTS ALLOWED

First Half: 63, at Georgia College, 2-20-88 Second Half: 67, vs Fort Valley State, 2-16-88 Overtime: 16 (1ot), at Georgia College, 2-27-93 19 (2ot) at Francis Marion, 1-26-91 Game: 114, at Georgia College, 2-20-88 Season: 2,176, 1981-1982

### FEWEST POINTS ALLOWED

First Half: 9, vs. Allen, 11-15-10 Second Half: 15, at Voorhees, 12-12-92 Overtime: 4, vs. Augusta, 1-12-85 and at Brewton-Parker, 1-6-92 Game: 26, at Rollins, 11-14-80 Season: 1,046, 1976-1977

### Points

Most Points Game, Both Teams:
201, Armstrong (102), at Tift (99) ot, 2-17-79
Fewest Points Game, Both Teams:
85, Armstrong (48) at Coker (37), 12-8-93
Largest margin of victory:
57, Armstrong (83) at Rollins (26), 11-14-80
Largest margin of defeat:
64, Armstrong (28) at Valdosta State (92), 2-11-89
Most Points in a win:
105, vs Tift, 2-2-85 and vs Flagler, 11-26-85
Most Points in a road win: 102 at Tift (99) ot, 2-17-79
Fewest Points in a win:
46, Armstrong (46) at Savannah State (45), 12-10-01

Fewest Points in a home win:

47, Armstrong (47) vs. Columbus State (43), 1-28-06 Most Points in a loss:

87, Armstrong (87) at Lander (97), 3-1-08 Most Points in a home loss:

86, Armstrong (86) vs Kennesaw State (87), 12-13-94 Most Points in a road loss:

87, Armstrong (87) at Lander (97), 3-1-08 Fewest Points in a loss:

24, Armstrong (24) vs West Georgia (79), 1-27-88 Fewest Points in a road loss:

28, Armstrong (28) at Valdosta State (92), 2-11-89

### Wins and Losses

Most Wins: 27, 2002-2003 Best Winning Percentage: .870 (27-4), 2002-2003 Most Consecutive Wins: 14, 1-25-03 - 3-9-03 Most Consecutive Season Opening Wins: 5, 1978 to 1982 Most Consecutive Wins to start a season: 8, 1984-1985 Most Consecutive Home Wins: 15, 2-9-02 to 2-26-03 Most Consecutive Road Wins: 6 (three times) 2-17-79 to 12-8-79; 1-25-80 to 11-15-80; 1-29-03 to 3-1-03 Most Losses: 21, 1988-1989 Worst Winning Percentage: .125 (3-21), 1988-89 Most Consecutive Losses: 22, 1987-88 & 1988-89 Most Consecutive Losses in Season Openers: 2, 1976 to 1977, 1993 to 1994, 2003 to 2004 Most Consecutive Losses to start a season: 17, 1988-1989 Most Consecutive Home Losses: 13, 1-27-88 to 2-4-89 Most Consecutive Road Losses: 12, 1-27-86 to 1-9-88

### MOST FIELD GOALS

Game: 45, vs Tift, 2-2-85 Season: 930, (28 games), 1984-1985

### MOST FIELD GOALS ATTEMPTED

Game: 108, vs Tift, 2-2-85 Season: 2,304 (32 games), 1981-1982

### BEST FIELD GOAL PERCENTAGE

Half: .810 (17-21), 1st Half vs Augusta, 1-20-86 Game: .636 (28-44) at Lynn University, 11-29-97 (28-44) at GC&SU, 1-24-98 Season: .4464 (708-1,586), 1985-1986

### FEWEST FIELD GOALS

Game: 6, at Valdosta State, 2-11-89 Season: 275 (15 games), 1976-1977

### FEWEST FIELD GOALS ATTEMPTED

Game: 30, at Florida Atlantic, 12-9-89 Season: 937 (15 games), 1976-1977

### LOWEST FIELD GOAL PERCENTAGE

First Half: .056 (1-18), at Valdosta State, 2-11-89 Second Half: .087 (2-23), vs West Georgia, 1-27-88 Game: .154 (6-39), at Valdosta State, 2-11-89 Season: .293 (275-937), 1976-1977

# 3-Point Field Goals

### Most 3-Pointers Made

Game: 13 vs. UNC Pembroke, 2-24-10 Season: 203 (29 games) 2006-2007

### Most 3-Pointers Attempted

Game: 37, at GCSU, 2-6-06 Season: 648 (29 games), 2006-2007

### BEST 3-POINT PERCENTAGE

Game: .750 (6-8), vs. Mount Olive, 11-17-00 Season: .369 (69-187), 1989-1990

### Free Throws

### Most Free Throws Made

Game: 44, vs South Florida, 1-30-82 Season: 531 (31 games), 2002-2003

### Most Free Throws Attempted

Game: 57, vs South Florida, 1-30-82 Season: 836 (32 games), 1981-1982

### BEST FREE THROW PERCENTAGE

Game: .923 (12-13) vs. Clayton State, 3-6-08 Season: .729, 2008-09

# Fewest Free Throws Made

Game: 1, at Berry, 2-18-84 Season: 201 (27 games), 1995-96

### FEWEST FREE THROWS ATTEMPTED

Game: 3, at Berry, 2-18-84 and vs Ala.-Huntsville, 12-6-96 Season: 343 (27 games), 1995-96

### LOWEST FREE THROW PERCENTAGE

Game: .222 (4-18), at Rollins, 12-10-94 Season: .516 (330-640), 1982-1983

### Most Offensive Rebounds

Game: 45, vs Tift, 2-4-84 Season: 571 (28 games), 1984-1985

### Most Defensive Rebounds

Game: 45, vs Tift, 2-4-84 Season: 876 (28 games), 1984-1985

### MOST REBOUNDS

Game: 90, vs Tift, 2-4-84 Season: 1,447 (28 games), 1984-1985

### FEWEST OFFENSIVE REBOUNDS

Game: 0, vs Valdosta State, 12-14-87 Season: 196 (15 games), 1976-1977

### FEWEST DEFENSIVE REBOUNDS

Game: 11, at Georgia College, 2-20-88 Season: 291 (15 games), 1976-1977

### FEWEST TOTAL REBOUNDS

Game: 14, vs Valdosta State, 12-14-87 Season: 487 (15 games), 1976-1977

### REBOUND MARGIN

Game: 50, Armstrong (62), Atlanta Christian (12), 2-12-77 Season: 5.2, Armstrong (43.4), Opp (38.2), 2007-08

### OTHER RECORDS

### Most Personal Fouls

Game: 32, vs Gardner-Webb, 12-30-00 Season: 620 (31 games), 2002-2003

### FEWEST PERSONAL FOULS

Game: 6 vs. Augusta State, 1-31-13 Season: 337 (15 games), 1976-1977

### Most Assists

Game: 30, vs USC Aiken, 1-3-96 Season: 438 (31 games), 2002-2003; (29 games), 2006-07

### MOST STEALS

Game: 29, at Tift, 11-17-84 Season: 421 (31 games), 2002-2003

### MOST BLOCKED SHOTS

Game: 9, vs Clayton State, 12-7-03 Season: 117 (32 games), 1981-1982

### MOST THRNOVERS

Game: 45 vs. Fayetteville State, 11-26-99 Season: 669 (31 games), 2003-04

### FEWEST TURNOVERS

Game: 6, at USC Spartanburg, 2-1-92 Season: 354 (24 games), 1985-1986

### SEASON AVERAGES

Highest Offensive Average: 80.7, 1984-1985 Lowest Offensive Average: 50.5, 1976-1977 Best Defensive Average: 56.5, 1990-1991 Worst Defensive Average: 84.8, 1987-1988 Victory Margin: 15.8 (Armstrong: 75.1 Opp: 59.3), 2002-2003 Losing Margin: 28.5 (Armstrong: 52.3 Opp: 80.8), 1988-1989 Best Rebound Average: 51.7, 1984-1985 Best Assist Average: 15.5, 1991-1992 Best Steals Average: 15.9, 1980-1981





# PEACH BEIT CONFERENCE HONORS

### FIRST TEAM

Renee Rice (1991-92) Nicole Smith (1994-95) Zandrique Cason (2000-01) Tishay Lewis (2002-03) Tasha Washington (2003-04) Audosha Kelley (2005-06) Kaneetha Gordon (2006-07, 2007-08) Lacey Willis (2008-09)

### SECOND TEAM

Toni Bell-Yon (1990-91) Yolanda Oliver (1992-93, 1993-94) Jennifer Teeple (1993-94) Christa Vaughan (1995-96) Demetria McClouden (1998-99) Zandrique Cason (2001-02) Tasha Washington (2002-03) Vandy Noldon (2003-04)

### T HIRD T EAM

Mauri Wells (2011-12)

### PBC Tourney Honors

### All-Tournament Team

Jennifer Teeple (1993-94) Mary Ann Merritt (1994-95) Yolanda Oliver (1994-95) Zandrique Cason (2001-02) Tishay Lewis (2002-03) Tasha Washington (2002-03, 2003-04) Kaneetha Gordon (2006-07, 2007-08) Lacey Willis (2007-08)

### PBC TOURNAMENT MVP

Tishay Lewis (2002-03)

# PLAYER OF THE YEAR

Renee Rice (1991-92) Tishay Lewis (2002-03)

### COACH OF THE YEAR

Roger Hodge (2002-03)

# Freshman of the Year Yolanda Oliver (1991-92) Kaneetha Gordon (2003-04)

### PBC PLAYER OF THE WEEK

Renee Rice (Dec. 15, 1991, Jan. 6, 13 & 20, 1992. Feb. 3, 17 & 24, 1992) Nicole Smith (Dec. 5 & 19, 1994) Demetria McClouden (Jan. 4, 1999)

Zandrique Cason (Dec. 4 & 18, 2000, Jan. 14, 2002) Tishay Lewis (Jan. 6, 2003, Feb. 3 & 10, 2003)

Tasha Washington

(Dec. 8, 2003, Feb. 9, 23 & 29, 2004) Audosha Kelley (Jan. 10, 2005, Feb. 6 & 13, 2006)

Alicia Durham (Nov. 21, 2005) Tana Griffiths (Nov. 27, 2006) Kaneetha Gordon

(Dec. 11, 2006, Feb. 26, 2007, Dec. 3, 2007, Mar. 2, 2008)

Lacey Willis (Nov. 24, 2008, Dec. 1 & 8 2008, March 2, 2009) Lauren Hall

(Nov. 30, 2009) Arpine Amirkhanyan (Dec. 6, 2010) Mauri Wells (Nov. 21, 2011)

# KODAK/WBCA DII All-America



FIRST TEAM Tishay Lewis (2002-03)



HONORABLE MENTION Audosha Kellev (2005-06)



HONORABLE Mention Kaneetha Gordon (2006-07)

# ALL-REGION HONORS

### WBCA ALL-REGION 3

Tishay Lewis (2002-03) Roger Hodge (2002-03) Region Coach of the Year Tasha Washington (2003-04) Audosha Kelley (2005-06) Kaneetha Gordon (2006-07)

### DAKTRONICS ALL-REGION

Tishay Lewis (2002-03) Tasha Washington (2003-04) Kaneetha Gordon (2006-07, 2007-08) Lacey Willis (2008-09)

### A.I.A.W. ALL-REGION III

Terralyn Edwards (1981-82) Aurora Campbell (1981-82)

### NAIA All-District 25

Gigi Gibson (1982-83) Debra Danielson (1983-84, 1984-85) Norma Faison (1984-85)

# GIAC Honors

### ALL-CONFERENCE

Debra Danielson (1983-84, 1984-85) Norma Faison (1984-85)

### DII BULLETIN

### $\mathbf{A}$ ll- $\mathbf{A}$ merica

Tishay Lewis (2002-03) - Third Team Tasha Washington (2003-04) - Fourth Team

# DAKTRONICS

### ALL-AMERICA

Tishay Lewis (2002-03) - Third Team Tasha Washington (2003-04) - Honorable Mention

# NCAA T MT HONORS

### ALL-TOURNAMENT TEAM

Tasha Washington (2003-04)

# GAIAW Honors

### ALL-CONFERENCE

Cindy Pound (1978-79, 1979-80) Terralyn Edwards (1979-80, 1981-82) Sharleen Hamilton (1980-81) Lee Harmer (1981-82)

### ALL-TOURNAMENT TEAM

Terralyn Edwards (1981-82) Aurora Campbell (1981-82)

### Player of the Year

Cindy Pound (1979-80) Terralyn Edwards (1981-82)

### COACH OF THE YEAR

B.J. Ford (1978-79, 1981-82)





# SEASON-BY-SEASON RECORDS HOME-AWAY-NEUTRAL

YEAR	RECORD	Рст.	Conference	COACH	YEAR	HOME	Away	NEUTRAL
76-77	2-13	.133	GIAIW	B.J. Ford	76-77	1-3	1-7	0-3
77-78	4-16	.202	2-6	B.J. Ford	77-78	2-6	2-10	0-0
78-79	12-8	.600	7-3	B.J. Ford	78-79	7-3	5-2	0-3
79-80	17-7	.708	11-4	B.J. Ford	79-80	9-2	7-2	1-3
80-81	10-16	.385	3-9	B.J. Ford	80-81	6-6	3-8	1-2
81-82	20-12	.625	5-3	B.J. Ford	81-82	11-3	9-4	1-0
82-83	11-16	.407	GIAC	B.J. Ford	82-83	6-7	5-8	0-1
83-84	15-11	.577	5-7	B.J. Ford	83-84	7-4	8-6	0-1
84-85	21-7	.750		B.J. Ford	84-85	11-3	9-4	1-0
85-86	9-15	.375		B.J. Ford	85-86	6-6	3-9	0-0
86-87	,	NO TE	EAM	20.1014	86-87		NO TEAM	
87-88	5-18	.217		Larry Tapp	87-88	3-8	2-8	0-2
88-89	3-21	.125		Larry Tapp	88-89	2-10	1-10	0-1
89-90	15-9	.625	PBC	Lenny Passink	89-90	10-2	5-7	0-0
90-91	10-14	.417	5-7 (T4th)	Lenny Passink	90-91	5-6	5-8	0-0
91-92	14-13	.519	5-9 (T5th)	Lenny Passink	91-92	8-5	6-8	0-0
92-93	16-10	.615	10-6 (3rd)	Lenny Passink	92-93	9-3	7-5	0-2
93-94	17-9	.654	11-5 (3rd)	Lenny Passink	93-94	8-3	7-4	2-2
94-95	12-17	.414	8-10 (T5th)	Kim Bynum	94-95	8-4	3-11	1-2
95-96	9-18	.333	7-11 (T8th)	Kim Bynum	95-96	5-8	2-10	2-0
96-97	14-13	.519	10-9 (T5th)	Lynn Jarrett	96-97	8-5	5-7	1-1
97-98	12-16	.429	6-12 (T5th)	Lynn Jarrett	97-98	6-6	3-9	3-1
98-99	13-15	.464	6-10 (T4th-S)	Lynn Jarrett	98-99	9-6	3-8	1-1
99-00	7-19	.269	4-12 (T5th-S)	Lynn Jarrett	99-00	6-6	1-10	0-3
2000-01	10-16	.385	5-11 (5th-S)	Roger Hodge	2000-01	7-8	3-7	0-1
2001-02	11-18	.379	7-12 (6th-S)	Roger Hodge	2001-02	7-6	2-11	2-1
2002-03	27-4	.871	17-2 (T1st-S)	Roger Hodge	2002-03	13-0	10-3	4-1
2003-04	23-8	.742	12-4 (T1st-S)	Roger Hodge	2003-04	12-2	8-4	3-2
2004-05	17-13	.567	7-9 (T4th-S)	Roger Hodge	2004-05	11-2	5-8	1-3
2005-06	15-13	.536	10-10 (T4th)	Roger Hodge	2005-06	9-5	5-7	1-1
2006-07	15-14	.517	8-8 (5th-S)	Roger Hodge	2006-07	11-3	3-9	1-2
2007-08	20-11	.645	11-9 (7th)	Roger Hodge	2007-08	12-1	4-9	4-1
2008-09	17-11	.607	12-8 (t3rd)	Matt Schmidt	2008-09	9-6	7-4	1-1
2009-10	9-17	.346	6-12 (t5th-E)	Matt Schmidt	2009-10	6-7	3-9	0-1
2010-11	8-18	.308	4-14 (5th-E)	Matt Schmidt	2010-11	5-9	3-8	0-1
2011-12	13-13	.500	7-11 (t4th-E)	Matt Schmidt	2011-12	9-8	4-5	0-0
2012-13	13-14	.481	8-11 (4th-E)	Matt Schmidt	2012-13	10-7	3-6	0-1
2012 13	466-483	.491	188-191	141att Schillat		284-178	160-279	32-46
	100 405	.771				.615	.365	.410

# ARMSTRONG WOMEN'S BASKETBALL ALL-TIME VS. OPPONENTS

Alabama-Huntsville	. 2-4
Allen	. 4-0
Anderson (SC)	. 3-2
Atlanta Christian	. 1-0
Barry University	
Barton	. 0-2
Bellarmine	
Belmont Abbey	. 0-1
Benedict	. 0-0
Berry College	. 3-10
Bluefield College	. 1-0
Brewton-Parker	. 8-1
Brunswick CC	. 2-0
Cal Poly Pomona	. 1-0
Cal State Los Angeles	. 1-0
Carson-Newman	. 2-1
Catawba	. 0-2
Central Florida	. Z-I
Charleston (W. Va.)	. 0-1
Charleston Southern	. /-4
Clarifor State	10.26
Clayton State	. 10-20
Coastal Georgia	. 0-1
Coker	, 4- <i>L</i> 1 1
Columbia (S.C.)	. 4-1
Columbia (S.C.)Columbus State	. 4-1 . 20-29
Columbia (S.C.) Columbus State Concord (W. Va.).	. <b>4-1</b> . <b>20-29</b> . 1-0
Columbia (S.C.) Columbus State Concord (W. Va.).	. <b>4-1</b> . <b>20-29</b> . 1-0
Columbia (S.C.) Columbus State Concord (W. Va.).	. <b>4-1</b> . <b>20-29</b> . 1-0
Columbia (S.C.) Columbus State Concord (W. Va.) Converse Cumberland (Ky.) Davis & Elkins Eckerd	. 4-1 . 20-29 . 1-0 . 2-2 . 0-2 . 1-0
Columbia (S.C.) Columbus State Concord (W. Va.) Converse Cumberland (Ky.) Davis & Elkins Eckerd	. 4-1 . 20-29 . 1-0 . 2-2 . 0-2 . 1-0
Columbia (S.C.) Columbus State Concord (W. Va.) Converse Cumberland (Ky.) Davis & Elkins Eckerd Edinboro (Pa.)	. 4-1 . 20-29 . 1-0 . 2-2 . 0-2 . 1-0 . 6-1
Columbia (S.C.) Columbus State Concord (W. Va.) Converse Cumberland (Ky.) Davis & Elkins Eckerd Edinboro (Pa.) Edward Waters	. 4-1 . 20-29 . 1-0 . 2-2 . 0-2 . 1-0 . 6-1 . 0-1
Columbia (S.C.) Columbus State Concord (W. Va.) Converse Cumberland (Ky.) Davis & Elkins Eckerd Edinboro (Pa.) Edward Waters Elizabeth City State	. 4-1 . 20-29 . 1-0 . 2-2 . 0-2 . 1-0 . 6-1 . 0-1 . 9-1 . 0-2
Columbia (S.C.) Columbus State Concord (W. Va.) Converse Cumberland (Ky.) Davis & Elkins Eckerd Edinboro (Pa.) Edward Waters Elizabeth City State Fairmont State	. 4-1 . 20-29 . 1-0 . 2-2 . 0-2 . 1-0 . 6-1 . 0-1 . 9-1 . 0-2 . 1-0
Columbia (S.C.) Columbus State Concord (W. Va.) Converse Cumberland (Ky.) Davis & Elkins Eckerd Edinboro (Pa.) Edward Waters Elizabeth City State	. 4-1 . 20-29 . 1-0 . 2-2 . 0-2 . 1-0 . 6-1 . 0-1 . 9-1 . 0-2 . 1-0 . 3-5

Fort Valley State	l-10
Flagler	21-4
Flagler	)-1
Florida Atlantic	)-2
Florida Memorial	3-1
Florida Southern	)-2
Florida Tech	
Francis Marion	17-23
Gardner-Webb	
Georgia Baptist	
Georgia College	24-46
GRU Augusta	29-30
Georgia Southern (Georgia Southwestern Georgia Tech	)-8
Georgia Southwestern	16-11
Georgia Tech	l-4
Kennesaw State	16-17
Knoxville	)-2
Lander	25-17
Lenoir-Rhyne	2-4
Limestone	l <b>-1</b>
Livingstone	)-1
Lvnn	l-1
Mars Hill	1-2
Mesa State	l <b>-</b> ()
Miami Dade North	)-1
Michigan-Dearborn(	)-1
Montevallo	l <b>-3</b>
Morris College	3-1
Mount Olive	l-1
Newberry	)-2
Nicholls State	)-1
North Alabama	l-1
North Carolina Central	l-1
North Florida	7-13
North Georgia	19-12
Northern Michigan(	)-1

Northwood (Mich.)	1-0
Nova Southeastern Paine Palm Beach Atlantic	2-1
Paine	2-5
Palm Beach Atlantic	1-0
Pfeiffer	3-0
Piedmont	
Presbyterian (S.C.)	3-3
Queens (N.C.)	1-0
Quincy	1-0
Rollins	5-4
Saginaw Valley State	0-1
Savannah State	14-20
Shaw	
Shorter	
South Florida	1-1
Spartanburg Methodist	1-1
Spelman	5-2
SpelmanStetson	2-0
Saint Leo	
Tampa	. 1-3
Tennessee Wesleyan	0-1
Tift	14-4
Trinity Baptist	1-0
Troy State	0-1
Tusculum	2-0
UNC Asheville	1-2
UNC Pembroke	25-13
UNC Asheville UNC Pembroke USC Aiken USC Upstate	22-22
USC Upstate	15-17
Valdosta State	4-9
Voorhees	
West Georgia	
Wingate	
Winthrop	3-4
Winthrop Young Harris	1-1
Overall	466-483
<b>Bold</b> indicates 2013-14 opponent.	
**	- FE RE





# 1976-77 (2-13)

Nov. 16	Paine	L 48-59
Dec. 1	at Paine	L 53-80
Jan. 8	Tift	W 62-61
Jan. 14	at Claflin	L 50-103
Jan. 17	at Georgia Southern	L 48-74
Jan. 27	at Georgia Tech	L 54-57
Jan. 28	at Piedmont	L 57-70
Flagler Invitati	ional	
Feb. 4	vs. Miami Dade North	L 59-73
Feb. 5	vs. Central Florida	L 48-62
Feb. 5	vs. Florida	L 47-82
Feb. 11	at Spelman	L 44-48 ot
Feb. 12	at Atlanta Christian	W 76-38
Feb. 15	Georgia Southern	L 40-58
Feb. 19	at Tift	L 39-98
Feb. 22	Claflin	L 32-83

# 1977-78 (4-16, 2-6 GAIAW)

Nov. 12	at Tift *	L 68-83
Nov. 18	Piedmont	L 39-62
Nov. 19	Georgia Baptist	L 52-57
Dec. 2	Georgia College *	W 71-69
Dec. 3	at Georgia Tech *	L 36-90
Dec. 9	at Charleston Baptist	L 42-61
Jan. 7	North Georgia	L 46-82
Jan. 13	Georgia Tech *	L 73-90
Jan. 17	Augusta *	L 64-75
Jan. 20	at Spartanburg Methodist	L 60-77
Jan. 21	at Converse	L 58-63
Jan. 27	at Piedmont	W 85-75
Jan. 28	at North Georgia	L 52-60
Jan. 31	at Augusta *	L 67-87
Feb. 3	Tift *	W 71-55
Feb. 4	at Georgia College *	L 57-71
Feb. 9	at USC Aiken	L 47-75
Feb. 10	Charleston Baptist	L 39-49
Feb. 17	at Georgia Baptist	W 70-59
Feb. 18	at Spelman	L 66-76
* GAIAW Conf	ference	

# 1978-79 (12-8, 7-3 GAIAW)

Nov. 18	Spartanburg Methodist	W 79-64
Dec. 2	at Georgia Southwestern *	W 83-59
Dec. 4	at Georgia College *	W 77-44
Dec. 9	USC Aiken	L 63-66
North Georgia	Christmas Invitational	
Dec. 11	vs. Berry	L 67-79
Dec. 12	vs. Troy State	L 55-81
Jan. 5	Berry	W 79-73
Jan. 6	Georgia Tech *	L 71-80
Jan. 10	Augusta *	L 57-60
Jan. 12	Tift *	W 79-69
Jan. 13	North Georgia	W 62-59
Jan. 25	Georgia College *	W 78-66
Jan. 27	at Georgia Tech *	W 61-51
Jan. 29	Charleston Baptist	W 71-55
Feb. 2	at USC Aiken	L 79-88
Feb. 11	Georgia Southwestern *	W 70-54
Feb. 14	at Augusta *	L 76-79
Feb. 17	at Tift *	W 102-99 ot
Feb. 20	at Charleston Baptist	W 76-63
GAIAW State T	Tournament	
Feb. 22	vs. North Georgia	L 60-85

# 1979-80 (17-7 , II-4 GAIAW )

Nov. 19	at Savannah State	W 80-71
Nov. 26	at Central Florida	W 98-77
Nov. 28	Georgia College *	L 65-73
Dec. 1	at Georgia Southwestern *	W 84-64
Dec. 8	Winthrop	W 78-70
North Georgia	Christmas Invitational	
Dec. 13	vs. Georgia Southern	L 78-87
Dec. 14	vs. Tennessee Wesleyan	L 75-90

Jan. 5	Georgia Southwestern *	W 71-59	
Jan. 8	Augusta **	W 80-72	
Jan. 12	West Georgia **	W 73-62	
Jan. 14	at Georgia College *	L 59-68	
Jan. 16	at Fort Valley State *	L 71-82	
Jan. 22	Central Florida	W 87-74	
Jan. 25	at Tift *	W 81-62	
Jan. 26	at Berry **	W 76-73	
Feb. 1	Tift *	W 78-67	
Feb. 2	North Georgia **	W 65-52	
Feb. 8	Fort Valley State *	L 77-84	
Feb. 9	at Charleston Baptist	W 86-56	
Feb. 13	at Augusta **	W 77-76	
Feb. 16	Charleston Baptist	W 86-56	
Feb. 18	Savannah State *	W 98-75	
GAIAW State Tournament (Rome)			
Feb. 20	vs. Piedmont	W 78-77	
Feb. 21	vs. West Georgia	L 64-67	
* GAIAW South Conference			
** GAIAW North Conference			

### 1980-81 (10-16 , 3-9 GAIAW )

1980-	81 (10-10; 3-9)	
Nov. 14	at Rollins	W 83-26
Nov. 14	vs. Tampa	L 45-50
Nov. 15	at Stetson	W 78-68
Nov. 17	Savannah State	L 54-74
Dec. 5	Berry *	L 72-84
Dec. 11	Fort Valley State *	L 71-75
Dec. 13	at Winthrop	L 51-81
North Georgia	Christmas Invitational	
Dec. 18	vs. North Alabama	L 60-70
Dec. 19	at North Georgia	W 81-74 ot
Jan. 5	Augusta *	W 66-61
Jan. 9	Shorter *	L 61-66
Jan. 10	Winthrop	W 70-52
Jan. 12	at Savannah State	L 61-77
Jan. 16	Georgia Southwestern *	W 77-74 ot
Jan. 17	Flagler	W 82-67
Jan. 23	Georgia College *	L 78-79
Jan. 30	Tift *	W 79-76
Feb. 6	at Fort Valley State *	L 62-63
Feb. 7	West Georgia *	L 54-71
Feb. 9	Charleston Baptist	W 55-48
Feb. 13	at Tift *	L 67-80
Feb. 14	at Georgia College *	L 60-62
Feb. 16	at Charleston Baptist	L 57-69
Feb. 20	at Georgia Southwestern 3	k L 58-63
GAIAW State T	Tournament (Carrollton)	
Feb. 25	vs. North Georgia	W 63-56
Feb. 26	vs. Fort Valley State	L 56-82
* GAIAW Con	ference	

# 1981-82 (20-12, 5-3 GAIAW)

Nov. 17	at Savannah State	W 90-86	
Georgia Southern Tipoff Tournament			
Nov. 20	1 00	W 65 62	
	vs. North Georgia	W 65-63	
Nov. 21	at Georgia Southern	L 49-74	
Nov. 23	at Georgia Southwestern	L 65-84	
Nov. 30	at Winthrop	L 74-88	
Dec. 3	at Georgia Southern	L 58-73	
Dec. 5	West Georgia *	L 70-89	
Dec. 10	at Stetson	W 85-80	
Dec. 11	at South Florida	L 58-65	
Dec. 16	at Augusta *	W 60-57	
Dec. 17	Winthrop	L 59-69	
Dec. 19	North Georgia	W 72-59	
Jan. 8	Shorter *	W 70-62	
Jan. 11	Augusta *	W 77-70	
Jan. 13	Brewton-Parker	W 71-52	
Jan. 16	Piedmont	W 74-58	
Jan. 20	Savannah State	W 65-60	
Jan. 22	at Berry	L 54-77	
Jan. 23	at Shorter *	W 74-70	
Jan. 25	at Brewton-Parker	W 67-56	
Jan. 29	Tift *	W 60-45	

Jan. 30	South Florida	W 78-74	
Feb. 1	Georgia Southwestern	W 79-71	
Feb. 5	Georgia College	W 69-60	
Feb. 8	at Charleston Baptist	W 65-53	
Feb. 12	at Georgia College	W 75-61	
Feb. 13	at Tift *	L 68-72	
Feb. 19	at West Georgia *	L 69-77	
Feb. 22	Charleston Baptist	W 68-61	
GAIAW State To	ournament (Savannah)		
Feb. 26	Augusta	W 64-59	
Feb. 27	West Georgia	L 57-70	
AIAW Region II	II Tournament (Orlando)		
Mar. 12	vs. Florida International	L 77-81	
* GAIAW Conference			

# 1982-83 (11-16)

Nov. 20	at Brunswick JC	W 53-52	
Nov. 22	Edward Waters	W 70-63	
Nov. 27	at Florida International	L 59-83	
Nov. 29	at Flagler	W 80-58	
Dec. 1	Piedmont	L 51-70	
Dec. 4	Georgia Southwestern	L 52-65	
Dec. 6	Savannah State	L 44-63	
Dec. 8	at Augusta	W 70-68	
Dec. 13	Kennesaw State	W 66-53	
Dec. 14	North Georgia	W 62-58	
Jan. 7	at North Georgia	L 65-79	
Jan. 8	at Kennesaw State	L 50-65	
Jan. 11	at Edward Waters	W 66-58	
Jan. 14	UNC Asheville	L 58-67	
Jan. 17	Augusta	L 63-77	
Jan. 24	Brunswick JC	W 62-43	
Jan. 28	Tift	W 78-51	
Jan. 29	West Georgia	L 56-67	
Feb. 1	at Savannah State	L 41-71	
Feb. 4	Georgia College	W 68-56	
Feb. 5	Knoxville	L 65-85	
Feb. 12	at Knoxville	L 78-96	
Feb. 18	at Tift	W 87-64	
Feb. 19	at Piedmont	L 69-82	
Feb. 25	at West Georgia	L 66-89	
Feb. 26	at Georgia Southwestern	L 51-71	
NAIA District 25 Playoffs			
Feb. 28	at Berry	L 59-82	

# 1983-84 (15-11, 5-7 GIAC)

-, - 3	- / (-5/5 / -	, )
Nov. 16	Georgia Southwestern	L 64-72
Nov. 21	Edward Waters	W 83-72
Nov. 29	Berry *	L 64-79
Dec. 1	Georgia College *	L 79-88
Dec. 9	at Central Florida	L 60-85
Dec. 10	at Flagler	W 77-72 2ot
Dec. 14	at Augusta	L 68-80
Dec. 15	Kennesaw State	W 71-62
Jan. 6	at Piedmont *	W 88-63
Jan. 7	at North Georgia *	W 71-59
Jan. 11	Augusta	W 87-85
Jan. 13	Shorter *	L 71-86
Jan. 14	Tift	W 85-72
Jan. 16	at Edward Waters	W 87-72
Jan. 18	Savannah State	W 83-80
Jan. 21	at Eckerd	W 79-47
Jan. 22	at Saint Leo	W 70-68
Jan. 28	North Georgia *	W 76-69
Jan. 30	at Georgia Southwestern *	L 55-86
Feb. 3	at Georgia College *	W 91-76
Feb. 4	at Tift	W 82-76
Feb. 6	at Savannah State	L 62-79
Feb. 17	at Shorter *	L 63-78
Feb. 18	at Berry *	L 51-81
Feb. 25	Piedmont *	W 76-59
NAIA District 2	25 Playoffs	
Feb. 28	at Paine	L 66-72
* GIAC Confer	ence	



# ALL-TIME RESULTS



	1984-85 (21-7)	
Nov. 16	at Georgia College	W 85-76
Nov. 17	at Tift	W 78-59
Nov. 27	Berry	W 66-65
Dec. 7	at Rollins	W 86-61
Dec. 8	at Flagler	W 96-46
Dec. 10	North Georgia	W 92-52
Dec. 12	Kennesaw State	W 93-55
Jan. 4	at Kennesaw State	W 80-68
Jan. 5	at Georgia Southwestern	L 62-75
Jan. 7	Carson Newman	L 63-73
Jan. 11	Winthrop	W 78-67
Jan. 12	Paine	W 82-65
Jan. 15	Augusta	W 92-77 ot
Jan. 18	at North Georgia	W 74-59
Jan. 19	at Piedmont	W 90-72
Jan. 22	Edward Waters	W 86-75
Jan. 25	Piedmont	W 98-70
Jan. 26	Flagler	W 83-47
Feb. 1	Shorter	L 68-87
Feb. 2	Tift	W 105-66
Feb. 6	Georgia Southwestern	L 66-69
Feb. 8	at Paine	W 79-70
Feb. 13	Georgia College	W 95-86
Feb. 15	at Shorter	W 69-68
Feb. 16	at Berry	L 67-98
Feb. 22	at Augusta	L 86-96
NAIA District	25 Playoffs	
Feb. 25	Georgia College	W 79-77
Feb. 27	at Berry	L 61-72

	1985-86 (9-15)	
Nov. 23	Rollins	W 72-51
Nov. 26	Flagler	W 105-68
Nov. 30	Piedmont	W 62-59
Dec. 2	Georgia Southwestern	L 66-83
Dec. 8	North Georgia	W 83-78
Dec. 10	Berry	L 69-92
Dec. 13	at UNC Asheville	L 72-77
Jan. 4	Shorter	L 72-84
Jan. 8	Fort Valley State	L 65-89
Jan. 10	at Piedmont	W 86-78
Jan. 11	at North Georgia	L 53-61
Jan. 13	at Kennesaw State	W 94-86
Jan. 18	at Flagler	W 88-54
Jan. 20	Augusta	W 88-82
Jan. 24	Kennesaw State	L 77-78
Jan. 25	UNC Asheville	W 85-71
Jan. 27	at Fort Valley State	L 79-80
Jan. 30	at Berry	L 71-83
Feb. 1	at Shorter	L 61-62
Feb. 5	at Georgia Southwestern	L 68-88
Feb. 15	at Georgia College	L 77-84
Feb. 17	at Winthrop	L 52-72
Feb. 21	Georgia College	L 78-87
Feb. 22	at Augusta	L 57-63

# 1986-87 NO TEAM

# 1987-88 (5-18)

Nov. 21	Florida Memorial	L 56-65
Nov. 24	at Fort Valley State	L 52-90
Dec. 5	at Savannah State	L 70-76 ot
Dec. 8	at West Georgia	L 69-95
Dec. 12	at Edward Waters	L 70-91
Dec. 14	Valdosta State	L 62-113
Jan. 8	Paine	L 49-77
Jan. 9	at Valdosta State	L 42-103
Jan. 14	Edward Waters	W 62-51
Jan. 18	Flagler	W 74-68
Jan. 21	Georgia Southern	L 55-93
Jan. 23	Columbia	W 98-84
Jan. 27	West Georgia	L 24-79
Jan. 30	Georgia College	L 51-102
Feb. 4	Savannah State	L 48-81

Feb. 6	at Flagler	W 58-49
Feb. 11	N Savannah State	L 52-69
Feb. 13	at Columbia	W 79-67
Feb. 16	Fort Valley State	L 68-109
Feb. 18	at Paine	L 47-108
Feb. 20	at Georgia College	L 76-114
Feb. 22	N Savannah State	L 66-78
Feb. 25	at Georgia Southern	L 34-89

# 1988-89 (3-21)

North Georgia Invitational		
Nov. 18	at North Georgia	L 56-84
Nov. 19	vs. Cumberland (Ky.)	L 55-112
Nov. 21	Georgia College	L 65-97
Nov. 23	Florida Atlantic	L 43-106
Nov. 26	Valdosta State	L 48-98
Dec. 6	at Savannah State	L 42-60
Dec. 9	at West Georgia	L 68-96
Dec. 10	at Alabama-Huntsville	L 45-59
Jan. 7	Converse	L 44-88
Jan. 13	Edinboro (Pa.)	L 48-97
Jan. 17	at Eckerd	L 43-77
Jan. 18	at Tampa	L 69-81
Jan. 21	West Georgia	L 32-95
Jan. 24	Flagler	L 56-67
Jan. 25	at Savannah State	L 44-71
Jan. 28	Columbia	L 66-73
Feb. 4	Alabama-Huntsville	L 51-81
Feb. 6	Savannah State	W 67-60
Feb. 8	at Columbia	W 54-53
Feb. 11	at Valdosta State	L 28-92
Feb. 14	at Flagler	L 52-65
Feb. 16	Florida Memorial	W 84-81
Feb. 18	at Georgia College	L 36-79
Feb. 21	Savannah State	L 60-67

	/	١
1989-90	15_0	١
1707-70		•

Nov. 21	Florida Tech	W 83-78 ot
Nov. 25	Saint Leo	W 67-45
Nov. 30	at Coker	W 67-59
Dec. 3	at Tampa	W 56-52
Dec. 9	Florida Atlantic	L 35-73
Dec. 11	at Saint Leo	W 78-56
Dec. 13	at Florida Tech	L 46-69
Jan. 11	Savannah State	W 63-57
Jan. 13	at Rollins	L 63-87
Jan. 20	at Columbus	L 76-79
Jan. 22	Eckerd	W 75-65
Jan. 24	USC Spartanburg	L 57-70
Jan. 27	Alabama-Huntsville	W 64-45
Jan. 30	Coker	W 70-62
Feb. 3	at USC Spartanburg	L 38-63
Feb. 5	Georgia College	W 73-65
Feb. 7	at Flagler	W 76-44
Feb. 10	at Piedmont	W 64-46
Feb. 12	at USC Aiken	L 49-70
Feb. 15	at Savannah State	L 52-66
Feb. 17	Piedmont	W 72-40
Feb. 19	at Georgia College	L 54-71
Feb. 21	Flagler	W 69-51
Feb. 24	Columbus	W 75-57

# 1990-91 (10-14, 5-7 PBC)

Nov. 17 Nov. 20 Nov. 27 Dec. 1 Dec. 6 Dec. 8 Dec. 12 Dec. 14 Dec. 29	at Coker Florida Tech at Savannah State Coker at Alabama-Huntsville Saint Leo at Saint Leo at Florida Tech at Georgia College *	L 57-68 L 46-49 L 66-72 L 52-53 L 42-62 W 73-48 W 83-48 W 54-53 L 50-62

Jan. 12	USC Aiken *	L 43-61
Jan. 19	Columbus *	W 57-55
Jan. 23	Savannah State	L 37-52
Jan. 26	at Francis Marion *	L 81-85 2ot
Jan. 30	at USC Spartanburg *	L 37-52
Feb. 2	Lander *	W 51-49
Feb. 5	Flagler	W 69-40
Feb. 9	at USC Aiken *	L 38-49
Feb. 12	at Flagler	W 77-48
Feb. 16	Francis Marion *	W 56-54
Feb. 20	Georgia College *	L 52-54
Feb. 23	at Columbus *	L 52-64
* Peach Belt Atl	nletic Conference	

# 1991-92 (14-13, 5-9 PBC)

Nov. 24	Saint Leo	L 74-77
Nov. 27	at Spelman	W 70-51
Dec. 9	at Flagler	W 63-38
Dec. 11	at Saint Leo	W 76-60
Dec. 14	at Florida Tech	L 55-72
Jan. 4	Georgia College *	L 68-76
Jan. 6	at Brewton-Parker	W 70-69 ot
Jan. 8	Francis Marion *	L 64-66
Jan. 11	at Lander *	L 61-63 ot
Jan. 13	Savannah State	W 69-64
Jan. 15	at Augusta *	L 45-61
Jan. 18	USC Aiken *	L 69-75
Jan. 22	at Columbus *	L 59-81
Jan. 25	USC Spartanburg *	L 58-75
Jan. 27	Savannah State	L 62-63
Jan. 29	at Georgia College *	L 59-66
Feb. 1	at USC Spartanburg *	W 69-56
Feb. 5	Columbus *	W 60-52
Feb. 8	Lander *	W 81-44
Feb. 10	Flagler	W 66-38
Feb. 12	Augusta *	W 63-46
Feb. 15	at Francis Marion *	L 54-58
Feb. 17	Spelman	W 79-49
Feb. 19	Brewton-Parker	W 89-84
Feb. 22	at USC Aiken *	W 56-53
Peach Belt Athletic Conference Tmt (Augusta)		
Feb. 26	USC Spartanburg	W 72-53
Feb. 28	at Augusta	L 63-71

# 1992-93 (16-10, 10-6 PBC)

1992	93 (10-10, 10-0)	DC)
North Georgia	Invitational	
Nov. 20	North Georgia	W 68-53
Nov. 21	vs. Cumberland (Ky.)	L 67-68
Nov. 24	Brewton-Parker	W 62-55
Nov. 29	Presbyterian	L 70-74 ot
Dec. 3	at Brewton-Parker	L 58-80
Dec. 5	Saint Leo	W 75-53
Dec. 10	North Georgia	W 69-65
Dec. 12	at Voorhees	W 58-33
Dec. 17	at Saint Leo	W 67-49
Jan. 7	Georgia College *	W 68-51
Jan. 9	at USC Spartanburg *	L 57-83
Jan. 11	at Lander *	W 63-53
Jan. 16	at Columbus *	L 62-69
Jan. 18	Augusta *	L 49-62
Jan. 23	UNC Pembroke *	W 73-61
Jan. 25	at Francis Marion *	W 56-39
Jan. 30	at USC Aiken *	W 65-57
Feb. 1	at Augusta *	L 57-69
Feb. 6	USC Spartanburg *	L 68-79
Feb. 8	Columbus *	W 82-56
Feb. 11	Francis Marion *	W 52-42
Feb. 15	Lander *	W 75-44
Feb. 20	at UNC Pembroke *	W 74-42
Feb. 22	USC Aiken *	W 71-59
Feb. 27	at Georgia College *	L 63-69 ot
Peach Belt Athletic Conference Tmt (Augusta)		
Mar. 4	vs. Columbus	L 60-70







# 1993-94 (17-9, 11-5 PBC)

North Georgia Rotary Classic		
Nov. 19	vs. Claflin	L 71-92
Nov. 20	vs. Piedmont	W 78-60
Nov. 23	at Savannah State	L 68-75 ot
Dec. 2	Brewton-Parker	W 54-45
Dec. 6	at Brewton-Parker	W 53-44
Dec. 8	at Coker	W 48-37
Dec. 11	Florida Tech	W 69-60
Jan. 6	at Georgia College *	L 60-62
Jan. 8	USC Spartanburg *	L 56-70
Jan. 10	Lander *	W 83-35
Jan. 15	Columbus *	L 56-63
Jan. 17	Augusta *	W 67-56
Jan. 22	at UNC Pembroke *	W 64-55
Jan. 24	at Francis Marion *	L 43-45
Jan. 26	Savannah State	L 77-79 ot
Jan. 29	USC Aiken *	W 61-55
Jan. 31	at Augusta *	W 66-59
Feb. 5	at USC Spartanburg *	L 42-69
Feb. 10	Francis Marion *	W 72-56
Feb. 14	at Lander *	W 60-59
Feb. 16	at Columbus *	W 62-61
Feb. 19	UNC Pembroke *	W 74-44
Feb. 21	at USC Aiken *	W 59-48
Feb. 26	Georgia College *	W 66-64
Peach Belt Athletic Conference Tmt (Augusta)		
Mar. 3	vs. USC Aiken	W 72-60
Mar. 5	vs. Columbus	L 64-71
* Peach Belt Athletic Conference		

# 1994-95 (12-17, 8-10 PBC)

Savannah News Press Holiday Classic		
Nov. 23	vs. Savannah State	L 65-82
Nov. 26	at North Florida	L 59-76
Nov. 30	Coker	W 77-75
Dec. 3	at Valdosta State	L 62-80
Dec. 10	at Rollins	L 53-80
Dec. 13	Kennesaw State *	L 86-87
Lady Pirate In	vitational	
Dec. 17	North Florida	W 79-70
Dec. 18	Mars Hill	L 56-81
Dec. 30	at Georgia Southern	L 47-97
Jan. 4	at USC Aiken *	W 58-53
Jan. 11	Augusta *	L 77-74
Jan. 14	at Francis Marion *	L 58-76
Jan. 16	Georgia College *	W 75-45
Jan. 18	at Columbus *	L 53-70
Jan. 21	USC Spartanburg *	L 72-77
Jan. 25	at UNC Pembroke *	L 78-79
Jan. 28	Lander *	W 69-59
Feb. 1	USC Aiken *	W 67-55
Feb. 4	at Kennesaw State *	L 70-80
Feb. 8	at Augusta *	L 65-72
Feb. 11	Francis Marion *	W 59-54
Feb. 13	at Georgia College *	L 70-75
Feb. 15	Columbus *	L 70-75
Feb. 18	at USC Spartanburg *	L 46-68
Feb. 22	UNC Pembroke *	W 63-60
Feb. 25	at Lander *	W 64-61
Peach Belt Athletic Conference Tmt (Augusta)		
Mar. 1	vs. Kennesaw State	W 67-65
Mar. 3	at Augusta	W 82-65
Mar. 4	vs. USC Spartanburg	L 49-69

# 1995-96 (9-18, 7-11 PBC)

Bellarmine Invitational			
Nov. 18	vs. North Alabama	W 69-65	
Nov. 29	at Bellarmine	L 50-83	
Savannah 1	Savannah News Press Holiday Classic		
Nov. 22	vs. Savannah State	W 71-57	
Nov. 29	Lenoir-Rhyne	L 75-80	
Lady Pirate Invitational			
Dec. 2	Barton	L 70-73	
Dec. 3	Clayton State	L 55-70	

Dec. 16	at Saint Leo	L 71-78
Dec. 31	Michigan - Dearborn	L 63-67 ot
	~	
Jan. 3	USC Aiken *	W 85-50
Jan. 6	at Kennesaw State *	L 59-80
Jan. 10	at Augusta *	L 59-68
Jan. 13	Francis Marion *	L 54-69
Jan. 15	at Georgia College *	L 70-74
Jan. 17	Columbus *	L 53-59
Jan. 20	at USC Spartanburg *	L 61-95
Jan. 24	UNC Pembroke *	W 80-71
Jan. 27	at Lander *	W 57-55
Jan. 31	at USC Aiken *	W 69-59
Feb. 3	Kennesaw State *	W 74-63
Feb. 7	Augusta *	L 72-74
Feb. 10	at Francis Marion *	L 57-65
Feb. 12	Georgia College *	W 75-65
Feb. 14	at Columbus *	L 62-88
Feb. 17	USC Spartanburg *	L 70-73 ot
Feb. 21	at UNC Pembroke *	L 81-82
Feb. 24	Lander *	W 69-60
Peach Belt Athletic Conference Tmt (Milledgeville)		
Feb. 28	at Georgia College	L 60-76

# 1996-97 (14-13, 10-8 PBC)

Nov. 23	at Charleston Southern	L 44-67
Nov. 25	Saint Leo	W 65-62
Dec. 1	Barry	W 59-51
North Florida	Гournament	
Dec. 6	vs. Alabama-Huntsville	L 53-68
Dec. 7	vs. Brewton-Parker	W 75-57
Dec. 10	at Clayton State	L 67-76
Dec. 14	Presbyterian	W 58-54
Dec. 17	Clayton State	L 43-52
Jan. 2	at USC Aiken *	W 64-47
Jan. 4	Kennesaw State *	W 78-63
Jan. 8	Augusta State *	L 61-76
Jan. 11	at Francis Marion *	L 33-69
Jan. 13	Georgia C&SU *	L 54-72
Jan. 15	at Columbus State *	W 70-65
Jan. 18	USC Spartanburg *	L 63-72
Jan. 22	at UNC Pembroke *	W 80-72
Jan. 25	Lander *	W 54-46
Jan. 29	USC Aiken *	L 51-79
Feb. 1	at Kennesaw State *	L 58-76
Feb. 6	at Augusta State *	L 61-63
Feb. 8	Francis Marion *	W 61-58
Feb. 10	at Georgia C&SU *	L 60-79
Feb. 12	Columbus State *	W 58-56
Feb. 15	at USC Spartanburg *	W 84-78
Feb. 19	UNC Pembroke *	W 78-62
Feb. 22	at Lander *	W 68-52
Peach Belt Athletic Conference Tmt (Milledgeville)		
Feb. 26	vs. Georgia C&SU	L 54-68

# 1997-98 (12-16, 5-11 PBC)

at Presbyterian	L 55-69
at Savannah State	W 66-61
Barton	L 60-65
at Lynn	W 74-56
at Barry	L 40-82
hristmas Classic	
vs. Georgia Southwestern	W 66-59
vs. Piedmont	W 54-43
at Kennesaw State *	L 59-81
Clayton C&SU *	W 58-49
Florida Tech	W 59-47
Augusta State *	L 56-80
Davis & Elkins	W 69-55
Georgia C&SU *	L 55-74
at Francis Marion *	L 53-69
Lander *	W 72-55
at Columbus State *	L 52-90
North Florida *	L 38-52
at Georgia C&SU *	L 77-93
UNC Pembroke *	W 56-48
	at Savannah State Barton at Lynn at Barry **Irristmas Classic vs. Georgia Southwestern vs. Piedmont at Kennesaw State * Clayton C&SU * Florida Tech Augusta State * Davis & Elkins Georgia C&SU * at Francis Marion * Lander * at Columbus State * North Florida * at Georgia C&SU *

Jan. 31	at Augusta State *	L 79-83	
Feb. 2	USC Spartanburg *	W 75-64	
Feb. 4	at North Florida *	L 42-58	
Feb. 7	Columbus State *	L 82-84	
Feb. 11	Kennesaw State *	L 50-74	
Feb. 14	at USC Aiken *	W 58-50	
Feb. 17	at Clayton C&SU *	L 58-61	
Peach Belt Athletic Conference Tmt (Savannah)			
Feb. 20	Lander	W 71-65	
Feb. 22	Columbus State	L 71-81	

# 1998-99 (13-15, 6-10 PBC)

North Florida Tip-Off Classic		
Nov. 14	vs. Florida Tech	L 78-80
Nov. 15	vs. Florida Memorial	W 69-56
Nov. 18	at Augusta State *	W 58-54
Nov. 22	at Valdosta State	L 60-78
Nov. 24	Morris College	W 59-56
Nov. 28	at Belmont Abbey	L 58-79
Dec. 3	Florida Tech	W 78-72
Dec. 5	Savannah State	W 74-61
Dec. 9	Kennesaw State *	L 52-76
Dec. 12	at Clayton C&SU *	W 75-41
Dec. 18	Quincy	W 71-62
Dec. 19	Lenoir-Rhyne	L 57-60
Jan. 2	at Georgia C&SU *	L 73-85
Jan. 6	Francis Marion *	L 65-76
Jan. 9	at Lander *	L 56-69
Jan. 16	Columbus State *	L 78-85
Jan. 20	at North Florida *	L 61-64
Jan. 23	Georgia C&SU *	L 41-68
Jan. 27	at UNC Pembroke *	L 67-71
Jan. 30	Augusta State *	W 68-52
Feb. 1	at USC Spartanburg *	W 59-44
Feb. 3	North Florida *	W 51-50
Feb. 6	at Columbus State *	L 59-96
Feb. 10	at Kennesaw State *	L 39-60
Feb. 13	USC Aiken *	W 103-61
Feb. 17	Clayton C&SU *	W 84-62
Peach Belt Athletic Conference Tmt (Savannah)		
Feb. 19	UNC Pembroke	W 69-60
Feb. 21	Kennesaw State	L 75-78

# 1999-2000 (7-19, 4-12 PBC)

1///-	2000 (7-12, 3-12	(IDC)	
Lady Pirate/Chatham Orthopaedic TipOff Classic			
Nov. 19	Florida Memorial	W 86-53	
Nov. 20	Presbyterian	L 51-61	
Nov. 23	Valdosta State	W 58-56	
Mount Olive Th	anksgiving Classic (Mt. Olive,	N.C.)	
Nov. 26	vs. Fayetteville State	L 58-69	
Nov. 27	vs. Elizabeth City State	L 51-59	
Dec. 1	at Morris College	L 67-70	
Dec. 4	at Savannah State	L 58-64	
Dec. 11	at Kennesaw State *	L 57-70	
Eckerd College Holiday Sunspree Classic			
Dec. 17	at Eckerd	W 74-57	
Dec. 18	vs. Rollins	L 66-89	
Dec. 30	Catawba	L 44-57	
Jan. 2	Georgia College & State *	L 78-82	
Jan. 5	at Francis Marion *	L 56-76	
Jan. 8	Lander *	L 58-62	
Jan. 15	at Columbus State *	L 56-75	
Jan. 19	North Florida *	L 68-77	
Jan. 22	at Georgia College & State *	L 64-69	
Jan. 26	UNC Pembroke *	W 64-63	
Jan. 29	Kennesaw State *	L 59-68	
Feb. 2	at North Florida *	L 54-60	
Feb. 5	Columbus State *	W 77-75	
Feb. 12	at USC Aiken *	L 76-87	
Feb. 16	at Clayton College & State *	L 76-78	
Feb. 19	USC Spartanburg *	W 53-45	
Feb. 23	at Augusta State *	L 59-62	
Feb. 26	Clayton College & State *	W 74-65	





### 2000-01 (10-16, 5-11 PBC)

	,	/
Lady Pirate/Chatham Orthopaedic TipOff Classic		
Nov. 17	Mount Olive	W 81-68
Nov. 18	Northern Michigan	L 64-80
Catawba AllSpo	ort Classic	
Nov. 24	at Catawba	L 63-75
Nov. 25	vs. Livingstone	L 48-66
Nov. 29	at Spelman	W 79-61
Dec. 6	Spelman	W 90-56
Dec. 9	Kennesaw State *	L 54-78
Dec. 12	Savannah State	W 78-64
Dec. 15	Lenoir-Rhyne	L 56-69
Dec. 30	Gardner-Webb	L 81-88
Jan. 3	Francis Marion *	W 75-72 ot
Jan. 6	at Lander *	W 76-74
Jan. 8	Nova Southeastern	W 84-71
Jan. 13	Columbus State *	L 58-84
Jan. 17	at North Florida *	L 69-71
Jan. 20	at Georgia College & State *	L 64-75
Jan. 24	at UNC Pembroke *	L 72-77
Jan. 27	at Kennesaw State *	L 60-87
Jan. 31	North Florida *	W 57-54
Feb. 3	at Columbus State *	L 41-96
Feb. 5	Georgia College & State *	L 67-83
Feb. 10	USC Aiken *	L 60-61
Feb. 14	Clayton College & State *	L 51-76
Feb. 17	at USC Spartanburg *	W 73-58
Feb. 21	Augusta State *	W 66-61
Feb. 24	at Clayton College & State *	L 58-61

# 2001-02 (11-18, 7-12 PBC)

2001 Armstrong	g/Chatham Orthopaedics TipO	ff Classic
Nov. 16	Fayetteville State	L 76-91
Nov. 17	Ferris State	L 65-76
Nov. 21	at Fort Valley State	L 47-53
Nov. 24	at Nicholls State	L 51-62
Nov. 28	at Francis Marion *	L 56-80
Dec. 1	Lander *	W 57-52
Dec. 4	Savannah State	W 69-48
Dec. 10	at Savannah State	W 46-45
Dec. 19	at Lenoir-Rhyne	L 62-76
Jan. 5	USC Spartanburg *	W 66-52
Jan. 7	at UNC Pembroke *	L 75-77 ot
Jan. 9	USC Aiken *	L 61-74
Jan. 12	Columbus State *	W 61-45
Jan. 16	Francis Marion *	W 50-48
Jan. 19	at USC Spartanburg *	L 54-67
Jan. 23	GC&SU *	L 58-66
Jan. 26	UNC Pembroke *	L 53-56
Jan. 30	at Augusta State *	W 70-69
Feb. 2	at Kennesaw State *	L 69-72
Feb. 4	at Clayton State *	L 50-64
Feb. 6	North Florida *	L 64-71
Feb. 9	Clayton State *	W 65-53
Feb. 13	at North Florida *	L 59-67
Feb. 16	at Columbus State *	L 63-73
Feb. 20	at GC&SU *	L 65-68
Feb. 23	Kennesaw State *	W 75-68
Peach Belt Conference Tournament (Columbus, Ga.)		
Feb. 26	vs. UNC Pembroke	W 82-73
Feb. 28	vs. Kennesaw State	W 62-57
Mar. 2	vs. GC&SU	L 64-72

# 2002-03 (27-4, 17-2 PBC)

2002 FMU/Sleep Inn Classic (Florence, S.C.)		
Nov. 22	vs. Pfeiffer	W 54-49
Nov. 23	vs. Anderson	W 96-61
Dec. 4	at Rollins	W 65-54
Dec. 7	Clayton State *	W 72-53
Dec. 17	at Shaw	L 43-64
2002 Chath	am Orthopaedics Christmas	Classic
Dec. 20	Wingate	W 91-55
Dec. 21	Fort Valley State	W 89-73
Dec. 30	Valdosta State	W 69-45
Jan. 2	Francis Marion *	W 81-48

Jan. 4	at Lander *	W 82-72	
Jan. 8	Spelman	W 85-41	
Jan. 11	at USC Spartanburg *	W 84-49	
Jan. 13	UNC Pembroke *	W 84-61	
Jan. 15	at USC Aiken *	W 80-69	
Jan. 18	at Columbus State *	L 68-71	
Jan. 22	at Francis Marion *	L 61-62 ot	
Jan. 25	USC Spartanburg *	W 78-46	
Jan. 29	at GC&SU *	W 85-73	
Feb. 1	at UNC Pembroke *	W 88-63	
Feb. 5	Augusta State *	W 86-53	
Feb. 8	Kennesaw State *	W 77-61	
Feb. 12	at North Florida *	W 69-58	
Feb. 15	at Clayton State *	W 82-73	
Feb. 19	North Florida *	W 78-68	
Feb. 22	Columbus State *	W 75-55	
Feb. 26	GC&SU *	W 76-53	
Mar. 1	at Kennesaw State *	W 76-64	
Peach Belt Conference Tournament (Columbus, Ga.)			
Mar. 6	vs. Kennesaw State	W 65-60	
Mar. 8	vs. USC Aiken	W 69-63	
Mar. 9	at Columbus State	W 56-55	
NCAA South Atlantic Regional (Salisbury, N.C.)			
Mar. 14	vs. North Florida	L 64-65	

# 2003-04 (23-8, 12-4 PBC)

	30,12,	100)	
2003 Armstron	g/Chatham Orthopaedics TipO		
Nov. 21	Charleston (W. Va.)	L 77-62	
Nov. 22	Fayetteville State	W 78-70	
Nov. 25	Morris	W 75-59	
Nov. 29	at Valdosta State	L 74-58	
Dec. 3	Rollins	W 62-56	
Dec. 6	Presbyterian	W 74-51	
Dec. 16	at Tusculum	W 76-61	
Dec. 18	at Mars Hill	W 75-69	
2003 Barry Uni	iversity Holiday Invitational (M	Iiami, Fla.)	
Dec. 29	vs. Nova Southeastern	W 80-64	
Dec. 30	at Barry	W 63-56	
Jan. 2	Shaw	W 72-61	
Jan. 7	at GC&SU *	W 78-67	
Jan. 10	at Augusta State *	L 77-58	
Jan. 14	Clayton State *	W 75-63	
Jan. 17	Francis Marion *	W 74-46	
Jan. 21	at Kennesaw State *	W 70-69	
Jan. 24	Lander *	W 62-58	
Jan. 28	at Clayton State *	L 84-77	
Jan. 31	at UNC Pembroke *	W 51-48	
Feb. 4	Kennesaw State *	W 76-71	
Feb. 7	USC Aiken *	W 67-54	
Feb. 11	at North Florida *	L 62-61	
Feb. 14	at Columbus State *	W 57-54	
Feb. 18	GC&SU *	W 82-78	
Feb. 21	at USC Spartanburg *	W 78-76	
Feb. 25	North Florida *	L 73-68	
Feb. 28	Columbus State *	W 72-41	
Peach Belt Conference Tournament (Augusta, Ga.)			
Mar. 4	vs. Francis Marion	W 63-52	
Mar. 6	vs. Lander	L 67-64	
NCAA South Atlantic Regional (Raleigh, N.C.)			
Mar. 12	vs. North Florida	W 75-68	
Mar. 13	vs. Augusta State	L 79-74	

### 2004-05 (17-13, 7-9 PBC)

Disney's Division II TipOff Classic (Orlando, Fla.)		
Nov. 5	vs. Anderson	L 84-77
Nov. 6	vs. Mesa State	W 65-45
Nov. 7	vs. USC Aiken	L 67-60
Nov. 20	Northwood (Mich.)	W 71-59
Nov. 23	at Morris	W 71-59
Eckerd Coll	ege SunSpree Invitational (S.	t. Petersburg, Fla.,
Nov. 26	vs. Florida Southern	L 82-60
Nov. 27	at Eckerd	W 61-47
Nov. 30	Valdosta State	W 58-47
Dec. 4	at Presbyterian	W 75-68
Dec. 13	Fayetteville State	W 86-78

2004 Chatham Orthopedics Holiday Classic			
Dec. 17	Lenoir-Rhyne	W 67-62 ot	
Dec. 18	Mars Hill	W 60-46	
Dec. 21	at Florida Tech	L 68-64	
Dec. 30	at Fayetteville State	W 72-62	
Jan. 5	GC&SU *	W 72-69	
Jan. 8	Augusta State *	W 55-51	
Jan. 12	at Clayton State *	L 77-63	
Jan. 15	at Francis Marion *	L 77-72	
Jan. 19	Kennesaw State *	W 74-70	
Jan. 22	at Lander *	W 72-65	
Jan. 26	Clayton State *	L 69-67	
Jan. 29	UNC Pembroke *	W 72-52	
Feb. 2	at Kennesaw State *	L 76-71	
Feb. 5	at USC Aiken *	L 64-54	
Feb. 9	North Florida *	W 64-44	
Feb. 12	Columbus State *	W 76-73	
Feb. 16	at GC&SU *	L 92-81	
Feb. 19	USC Upstate *	L 61-56	
Feb. 23	at North Florida *	L 75-47	
Feb. 26	at Columbus State *	L 92-83	

# 2005-06 (15-13, 10-10 PBC)

	(5 5,		
C-N Lady Eagle Classic (Jefferson City, Tenn.)			
Nov. 18	vs. Mars Hill	W 80-69	
Nov. 19	at Carson-Newman	W 72-61	
Nov. 22	at Valdosta State	L 71-49	
Nov. 30	Clayton State *	L 78-60	
Dec. 3	at Columbus State *	L 76-54	
Dec. 13	Fayetteville State	L 84-66	
2005 Chatham	Orthopedics Holiday Classic		
Dec. 16	Tusculum	W 86-84 ot	
Dec. 17	Carson-Newman	W 58-53	
Dec. 20	Florida Tech	W 57-55	
Dec. 30	at USC Aiken *	W 75-70	
Jan. 4	Francis Marion *	W 64-47	
Jan. 7	at UNC Pembroke *	L 70-59	
Jan. 11	Lander *	W 68-40	
Jan. 18	USC Upstate *	L 60-56	
Jan. 21	at North Georgia *	L 93-85	
Jan. 23	Augusta State *	L 54-47	
Jan. 25	at Clayton State *	L 78-60	
Jan. 28	Columbus State *	W 47-43	
Feb. 1	at Augusta State *	W 65-54	
Feb. 4	USC Aiken *	W 67-62	
Feb. 6	at GCSU *	L 63-62	
Feb. 8	at Francis Marion *	L 58-56	
Feb. 11	UNC Pembroke *	W 58-48	
Feb. 15	at Lander *	W 78-64	
Feb. 20	GCSU *	W 75-61	
Feb. 22	at USC Upstate *	W 73-71	
Feb. 25	North Georgia *	L 74-61	
Peach Belt Conference Tournament (Greenwood, S.C.)			
Mar. 2	vs. GCSU	L 63-60	
	THE RESERVE OF THE PARTY OF THE	THE RESERVE AND ADDRESS.	





### 2006-2007 (15-14, 8-8 PBC)

Nov. 18	Eckerd	W 64-59
Nov. 21	at Lenoir-Rhyne	W 85-81
Nov. 25	Shaw	W 74-59
Nov. 28	at Florida Tech	L 72-63
2006 NC Centr	al Classic (Raleigh, N.C.)	
Dec. 1	vs. Elizabeth City State	L 70-53
Dec. 2	at NC Central	L 77-70

W 69-66

W 73-71

L 73-70

W 78-68

L 68-65

### Lenoir-Rhyne 2006 Chatham Orthopedics Holiday Classic Dec. 15

Fayetteville State	L 87-74
Florida Tech	W 72-56
at Fayetteville State	L 89-83
GCSU *	W 71-67
North Georgia *	W 71-65
at Clayton State *	L 80-58
at Francis Marion *	W 65-51
Augusta State *	W 73-71
at Lander *	L 85-80
Clayton State *	L 82-72
	Florida Tech at Fayetteville State GCSU * North Georgia * at Clayton State * at Francis Marion * Augusta State * at Lander *

### Jan. 27 UNC Pembroke * at Augusta State * L 67-64 ot Jan. 31 Feb. 3 at USC Aiken * L 78-58 Georgia Southwestern State * W 78-48 Feb. 7 Feb. 10 Columbus State * W 74-63 Feb. 14 at GCSU * L 79-71 Feb. 17 USC Upstate * W 81-74

### at Georgia Southwestern State * W 65-59 Feb. 24 at Columbus State * L 70-60 2007 Peach Belt Conference Championships (Greenwood, S.C.) Feb. 28 vs. USC Upstate W 76-63

Feb. 22

### 2007-2008 (20-11, 11-9 PBC)

2007 Manwell Produce Lady Blazer Classic (Valdosta)			
Nov. 16	vs. Alabama-Huntsville	W 74-57	
Nov. 17	at Valdosta State	L 66-54	
Nov. 20	at Cal Poly Pomona	W 66-59	
Nov. 21	at Cal State Los Angeles	W 66-60	
Nov. 28	North Georgia *	W 63-62	
Dec. 1	at USC Aiken *	L 74-68	
Dec. 5	North Carolina Central	W 54-44	
2007 Chatham	Orthopedics Holiday Classic		
Dec. 18	Queens (NC)	W 77-60	
Dec. 19	Mars Hill	W 66-64	
Jan. 5	UNC Pembroke *	W 61-58	
Jan. 9	at Georgia Southwestern St. *	W 72-54	
Jan. 12	Augusta State *	L 79-67	
Jan. 16	at GCSU *	L 71-67	
Jan. 21	at North Georgia *	L 78-66	
Jan. 23	at Columbus State *	L 80-49	
Jan. 26	Lander *	W 66-52	
Jan. 30	at Clayton State *	L 62-47	
Feb. 2	USC Aiken *	W 77-65	
Feb. 4	at Francis Marion *	L 73-69	
Feb. 6	Georgia Southwestern State *	W 59-43	
Feb. 9	at UNC Pembroke *	W 66-59 ot	
Feb. 13	GCSU *	W 67-61	
Feb. 16	at Augusta State *	L 65-42	
Feb. 18	Clayton State *	W 67-63	
Feb. 21	Columbus State *	W 73-54	
Feb. 27	Francis Marion *	W 78-65	
March 1	at Lander *	L 97-87	
2008 Peach Belt Conference Championships (Aiken, S.C.)			
March 5	vs. UNC Pembroke	W 74-68	
March 6	vs. Clayton State	W 68-66	
1.0	0 1 1 0	**** 50 60	

vs. Columbus State

vs. Lander

### 2008-2009 (17-11, 12-8 PBC)

	, ,	/	
2008 Concord Lady Lion Classic (Concord, W. Va.)			
Nov. 15	vs. Fairmont State	W 71-58	
Nov. 16	at Concord (W. Va.)	W 78-76	
Nov. 20	Pfeiffer	W 70-58	
Nov. 25	Newberry	L 63-57	
Nov. 29	Limestone	W 66-47	
Dec. 2	at UNC Pembroke *	W 72-67	
Dec. 4	USC Aiken *	W 63-55	
2008 Chatham	Orthopedics Holiday Classic		
Dec. 19	Wingate	L 73-61	
Dec. 20	Valdosta State	W 61-48	
Jan. 5	at North Georgia *	W 81-60	
Jan. 7	Georgia Southwestern State *	W 78-60	
Jan. 10	at Augusta State *	W 57-54	
Jan. 14	GCSU *	L 74-45	
Jan. 19	North Georgia *	L 62-46	
Jan. 22	at Columbus State *	W 56-53	
Jan. 24	at Lander *	L 85-71	
Jan. 28	Clayton State *	L 76-42	
Jan. 31	at USC Aiken *	L 60-56	
Feb. 2	Francis Marion *	L 75-61	
Feb. 4	at Georgia Southwestern St. *	L 76-71	
Feb. 7	UNC Pembroke *	W 58-56	
Feb. 11	at GCSU *	L 70-58	
Feb. 14	Augusta State *	W 64-41	
Feb. 16	at Clayton State *	L 90-41	
Feb. 19	Columbus State *	W 57-48	
Feb. 25	at Francis Marion *	W 92-91 ot	
Feb. 28	Lander *	W 71-64	
2009 Peach Belt Conference Championships (Aiken, S.C.)			

### March 5 vs. Lander L 83-63

### 2009-2010 (9-17, 6-12 PBC)

Nov. 15	at Limestone	L 82-75	
2009 Nova Southeastern / Mariott Tip-Off Classic			
Nov. 20	at Nova Southeastern	L 70-69	
Nov. 21	vs. Barry	L 69-60	
Nov. 25	at Newberry	L 64-61	
Nov. 29	Pfeiffer	W 88-81	
Dec. 5	at Augusta State *	W 76-63	
2009 Hampton	Inn & Suites Fall Finals Class	sic	
Dec. 18	Edward Waters	W 84-56	
Dec. 19	Татра	L 80-72	
Jan. 2	at Flagler *	W 72-53	
Jan. 6	Allen	W 90-45	
Jan. 9	USC Aiken *	L 64-60	
Jan. 13	Augusta State *	W 61-51	
Jan. 16	GCSU *	L 58-50	
Jan. 18	Montevallo *	L 62-54	
Jan. 20	at Lander *	L 89-60	
Jan. 23	at UNC Pembroke *	L 63-48	
Jan. 27	at Clayton State *	L 83-64	
Jan. 30	North Georgia *	L 68-60	
Feb. 3	Flagler *	W 64-43	
Feb. 6	at Francis Marion *	L 84-67	
Feb. 8	Lander *	L 101-55	
Feb. 11	at Georgia Southwestern *	W 55-53	
Feb. 13	at Columbus State *	L 64-51	
Feb. 20	at USC Aiken *	L 75-58	
Feb. 24	UNC Pembroke *	W 83-80 ot	
Feb. 27	Francis Marion *	L 104-81	
* Peach Belt Conference			

### 2010-2011 (8-18, 4-14 PBC)

	` `	
Nov. 12	at Converse	W 56-47
Nov. 15	Allen	W 72-47
2010 Saint Lea	Sleep Inn Classic	
Nov. 19	at Saint Leo	L 67-63
Nov. 20	vs. Florida Southern	L 82-65
Nov. 30	Edward Waters	W 70-58
Dec. 4	Augusta State *	W 77-73
Dec. 14	Columbia (S.C.)	W 95-59
2010 Hampton	Inn & Suites Fall Finals Clas	sic
Dec. 17	Mount Olive	L 86-66
Dec. 18	Anderson (S.C.)	L 70-61
Jan. 3	Flagler *	W 70-67
Jan. 8	at USC Aiken *	L 91-61
Jan. 12	at Augusta State *	W 74-52
Jan. 15	at Georgia College *	L 70-57
Jan. 17	at Montevallo *	L 78-63
Jan. 19	Lander *	L 88-71
Jan. 22	UNC Pembroke *	L 87-56
Jan. 26	Clayton State *	L 87-65
Jan. 29	at North Georgia *	W 55-48 ot
Feb. 2	at Flagler *	L 66-52
Feb. 5	Francis Marion *	L 75-70
Feb. 7	at Lander *	L 113-81
Feb. 10	Georgia Southwestern *	L 71-47
Feb. 12	Columbus State *	L 67-50
Feb. 19	USC Aiken *	L 73-65
Feb. 23	at UNC Pembroke *	L 82-53
Feb. 26	at Francis Marion *	L 98-56

### 2011-2012 (13-13, 7-11 PBC)

Nov. 11	Bluefield College	W 84-65
Nov. 14	Converse	W 67-43
2011 Wingate b	by Wyndham Pirate Classic	
Nov. 18	Young Harris	W 62-60
Nov. 19	Anderson (S.C.)	W 53-50
Nov. 22	Coastal Georgia	L 72-61
Nov. 29	Edward Waters	W 80-62
Dec. 3	Flagler *	W 88-64
Dec. 14	at USC Aiken *	L 73-54
Dec. 17	Francis Marion *	L 77-70 ot
Dec. 19	UNC Pembroke *	W 54-52
Dec. 30	Mars Hill	L 73-69
Jan. 4	at Augusta State *	W 73-64
Jan. 9	Georgia College *	L 57-45
Jan. 12	at Columbus State *	L 80-69
Jan. 14	at Georgia Southwestern *	W 80-73
Jan. 19	Montevallo *	W 58-56
Jan. 21	Clayton State *	L 93-48
Jan. 25	at North Georgia *	W 66-61
Jan. 28	Allen	W 74-47
Feb. 1	at Lander *	L 98-48
Feb. 4	USC Aiken *	L 65-55
Feb. 8	at Flagler *	W 64-52
Feb. 15	Lander *	L 85-52
Feb. 18	at UNC Pembroke *	L 74-48
Feb. 20	at Francis Marion *	L 66-63
Feb. 25	Augusta State *	L 55-53



March 8

March 9

* Peach Belt Conference

March 1 vs. Clayton State * Peach Belt Conference

^{*} Peach Belt Conference

# ALL-TIME RESULTS



# 2012-2013 (13-14, 8-11 PBC)

Nov. 1	at Savannah State (Exh.)	W 89-82 ot	
Nov. 9	Eckerd	W 68-57	
Nov. 12	Trinity Baptist	W 79-37	
2012 Fairfield I	Inn & Suites Pirate Classic		
Nov. 16	Lynn	L 76-54	
Nov. 17	Anderson (SC)	W 79-68	
Nov. 25	Palm Beach Atlantic	W 77-64	
Nov. 27	Allen	W 76-31	
Dec. 15	North Georgia *	L 74-63	
Dec. 17	Young Harris *	L 70-45	
Dec. 30	Saginaw Valley	L 82-64	
Jan. 3	at Clayton State *	L 71-54	
Jan. 5	Francis Marion *	W 94-72	
Jan. 10	Lander *	L 67-55	
Jan. 12	at Augusta State *	L 75-70	
Jan. 19	Columbus State *	L 72-68	
Jan. 21	Georgia Southwestern *	W 79-36	
Jan. 26	at Montevallo *	L 71-58	
Jan. 31	Augusta State *	L 66-42	
Feb. 2	at UNC Pembroke *	L 81-78 2ot	
Feb. 7	at Flagler *	L 73-63	
Feb. 9	USC Aiken *	W 69-67 ot	
Feb. 14	at Lander *	L 50-45	
Feb. 16	Flagler *	W 63-56	
Feb. 20	UNC Pembroke *	W 71-61	
Feb. 23	at USC Aiken *	W 53-49	
Feb. 25	at Francis Marion *	W 75-61	
March 2	at Georgia College *	W 71-69	
2013 Peach Belt Conference Championships (Columbus, Ga.)			
March 7	vs. Clayton State	L 76-44	
* Peach Belt Conference			







Historic Savannah, Georgia, is located on the Atlantic Coast, at the confluence of the Savannah River and the Atlantic Ocean. Throughout its history, there has been one adjective consistently used to describe Savannah: beautiful.

The reason? There's something about the unique beauty of Savannah that cannot be forgotten. Streets with canopies of moss-laden trees are honored venues for scores of historic homes. The town squares that Savannah's founding father, James Oglethorpe, laid out as public meeting places are now treasured "pocket parks" located throughout the downtown area.

A renovated waterfront area serves as the hub for shopping and entertainment. Nearby sandy beaches draw streams of visitors with persistent cool breezes and the endless lure of the rolling sea. Finally, there's an indescribable - but readily discernible - feeling in the air that pervades Savannah, a kind

of "laid back" approach to the world, a "rootedness" that makes living or working in Savannah an experience second to none.

By way of affirmation, *Le Monde*, the leading French newspaper, called Savannah "the most beautiful city in North America."

Savannah has recently captured the imagination of a nation through its history and its appearance in several feature films, including "Glory," "Forrest Gump," "Something to Talk About," "Midnight In The Garden of Good and Evil," "The Legend of Bagger Vance," and the 2009 hit "The Last Song," starring Miley



Cyrus. Savannah also hosted the yachting events of the 1996 Summer Olympics and most recently served as the media home for the G-8 Summit. As a result, tourism has become one of the leading industries in the area

Savannah hosts over six million tourists each year. Tourism impacts the Savannah area by more than \$634 million. The city boasts over 7,000 rooms and more than 100 restaurants as folks have learned that Savannah is more than just a convenient rest stop on the interstate to Florida.

The climate of Savannah features warm, and sometimes hot, weather for most of the year. There are seven months in which the average temperature is 70 degrees or higher. The lowest average high is in January at 60.3 degrees.

The population in Savannah is roughly 130,000 and Chatham County is the fifth most populous county in Georgia.

Savannah also sits centrally located to some of the Southeast's finest beaches. Tybee Island, located less than 30 minutes from Armstrong Atlantic State's campus, offers six miles of unspoiled sands, tempting seafood and gracious accommodations. Resort areas such as Hilton Head, South Carolina, are less than one hour away and provide even more relaxing getaway options.

Whether it's the lure of historic settings, the friendliness of a Southern community or the beautiful climate of southeast Georgia, Savannah is the place for you.

# THE ARMSTRONG ATHLETIC DEPARTMENT WISHES TO THANK THE FOLLOWING FOR THEIR SUPPORT OF PIRATE ATHLETICS!













# 2013-14 Armstrong Pirates Women's Basketball Schieduile

DATE	DAY	OPPONENT	TIME
Oct. 31	Thurs.	at Savannah State (Exhibition)	6:00 p.m.
Nov. 9	Sat.	at Benedict	6:00 p.m.
Nov. 13	Wed.	Columbia (S.C.)	6:00 p.m.
Nov. 16	Sat.	at Tampa	Noon
Nov. 23	Sat.	at Limestone	2:00 p.m.
Dec. 1	Sun.	Coker	2:00 p.m.
Dec. 14	Sat.	at North Georgia *	1:30 p.m.
Dec. 16	Mon.	at Young Harris *	11:00 a.m.
Dec. 21	Sat.	at Eckerd	3:00 p.m.
Jan. 2	Thurs.	Clayton State *	5:30 p.m.
Nov. 25	Sun.	Palm Beach Atlantic	1:30 p.m.
Jan. 4	Sat.	at Francis Marion *	1:30 p.m.
Jan. 8	Wed.	at Lander *	5:30 p.m.
<b>Jan. 11</b>	Sat.	GRU Augusta *	5:30 p.m.
<b>Jan. 16</b>	Thurs.	Francis Marion *	5:30 p.m.
Jan. 18	Sat.	at Columbus State *	1:30 p.m.
Jan. 20	Mon.	at Georgia Southwestern State *	5:30 p.m.
Jan. 23	Thurs.	UNC Pembroke *	5:30 p.m.
Jan. 25	Sat.	Montevallo *	1:30 p.m.
Jan. 30	Thurs.	at Augusta State *	5:30 p.m.
Feb. 1	Sat.	at UNC Pembroke *	1:30 p.m.
Feb. 6	Thurs.	Flagler *	5:30 p.m.
Feb. 8	Sat.	at USC Aiken *	5:30 p.m.
Feb. 12	Wed.	Lander *	5:30 p.m.
Feb. 15	Sat.	at Flagler *	1:30 p.m.
Feb. 22	Sat.	USC Aiken *	5:30 p.m.
March 1	Sat.	Georgia College *	1:30 p.m.
March 6-9	ThursSun.	PBC Championships (Columbus, Ga.)	
March 13-16	FriMon.	at NCAA DII Southeast Regional (Site TBA)	
March 25-28	WedSat.	at NCAA DII Elite Eight (Erie, Pa.)	

**Bold** denotes home game. * - Peach Belt Conference game
All home games webcast live on the internet at: http://ustream.tv/armstrongpirates