Georgia Southern University

Georgia Southern Commons

Armstrong Women's Basketball Team Archives

Armstrong Women's Basketball Archives

2012

2012 AASU Women's Basketball Guide

Armstrong State University

Follow this and additional works at: https://digitalcommons.georgiasouthern.edu/armstrong-basket-wmn-team

Recommended Citation

Armstrong State University, "2012 AASU Women's Basketball Guide" (2012). *Armstrong Women's Basketball Team Archives*. 37.

https://digitalcommons.georgiasouthern.edu/armstrong-basket-wmn-team/37

This media guide is brought to you for free and open access by the Armstrong Women's Basketball Archives at Georgia Southern Commons. It has been accepted for inclusion in Armstrong Women's Basketball Team Archives by an authorized administrator of Georgia Southern Commons. For more information, please contact digitalcommons@georgiasouthern.edu.



2011-12 ARMSTRONG PIRATES ROSTER



2011-12 Armstrong Women's Basketball Squad. Standing (l-r): Karolina Rykowska, Priscilla Westfield, Mauri Wells, Danielle Zuercher, Marissa Rimbert, D.D. Gipson, Morgan Mitchell, Demisha Mills. Sitting (l-r): Briana McFarland, Noelle Zletni, Angelia Hill, Sonny Canady, Jazmin Walker, Dee Hayward, Amber Ford.

2011-12 ARMSTRONG ATLANTIC STATE UNIVERSITY PIRATE WOMEN'S BASKETBALL ROSTER

No.	NAME	HT.	CL.	Pos.	HOMETOWN / PREVIOUS SCHOOL
0	Danielle Zuercher	6-0	Soph.	F	Sagamore, Ohio/Nordonia HS
2	Morgan Mitchell	5-9	Soph.	F	Lilburn, Ga./Parkview HS
10	Dee Hayward	5-7	Fr.	G	Glasgow, Scotland/Leeds Met University
12	Jazmin Walker	5-7	Jr.	G	Lawrenceville, Ga./Collins Hill HS
14	Angelia Hill	5-6	Jr.	G	Macon, Ga./Florida State College at Jacksonville
15	Karolina Rykowska	5-11	Jr.	G	Ostroleka, Poland/Iowa Western CC
21	Amber Ford	5-8	Jr.	G	Royal Palm Beach, Fla./Florida State College at Jacksonville
22	Sonny Canady	5-7	Fr.	G	Savannah, Ga./Calvary Day School
23	Mauri Wells	6-0	Soph.	F/C	Rome, Ga./Rome HS
24	Demisha Mills	5-9	Jr.	G/F	Gray Court, S.C./Santa Fe CC
25	Noelle Zletni	5-9	Soph.	G	Richmond Hill, Ontario/Niagara University
30	Briana McFarland	5-6	Jr.	G	Dallas, Ga./East Paulding HS
31	Priscilla Westfield	5-11	Fr.	F	Savannah, Ga./Petersburg HS (Va.)
42	D.D. Gipson	6-1	Jr.	F/C	Laveen, Ariz./South Mountain CC
51	Marissa Rimbert	6-0	Jr.	F/C	Suwanee, Ga./Collins Hill HS
HEAT	COACH, Matt Schmidt				

HEAD COACH: Matt Schmidt

ASSISTANT COACHES: Michelle Manfredi, Chris Gillett

TABLE OF CONTENTS



CONTENTS

2011-11 Roster/Team PhotoIFC
2011-11 Outlook2-3
Head Coach Matt Schmidt
Assistant Coaches Michelle Manfredi and Chris Gillett
2011-12 Player Profiles6-14
Armstrong Atlantic State University
Armstrong Administration
Athletic Department Staff
Alumni Arena 19
Armstrong Athletic Training
2011-12 Opponents
Armstrong Basketball Media Services
2010-11 Season Review
2010-11 Results/Statistics
2010-11 Armstrong Player/Team Highs
The Peach Belt Conference 28-35
Armstrong Records
Honors 40
All-Time Records 41
All-Time Results
This Is Savannah
2011-12 Schedule BC

QUICK FACTS

Location	Savann <mark>ah, Ga. 31419</mark>
Founded	1935
Enrollment	
Nickname	
Colors	Maroon and Gold
Athletics Webpage	www.armstrongpirates.com
Affiliation	NCAA Division II
Conference	Peach Belt
Home Gym	Alumni Arena
Capacity	4,000
President	Dr. Linda M. Bleicken
Athletic Director	Lisa Sweany
Women's Basketball Head Coach	Matt Schmidt
Record at Armstrong (Years)	34-46 (3)
Overall Coaching Record (Years)	
2010-11 Overall Record	
2010-11 PBC Record/Finish	4-14 / 5th East
Assistant Coaches	

CREDITS

The 2011-12 Armstrong Atlantic State University media guide was published by the Armstrong Office of Sports Communications, Chad Jackson, director. Armstrong head coach Matt Schmidt also contributed to this publication. For more information regarding the Armstrong women's basketball program, please contact:

Chad Jackson Director of Sports Communications Phone: 912-344-3114

Fax: 912-344-3422

Matt Schmidt Head Women's Basketball Coach

Phone: 912-344-3110 Fax: 912-344-3422 E-Mail: Chad.Jackson@armstrong.edu E-Mail: Matt.Schmidt@armstrong.edu



ARMSTRONG ATHLETIC DEPARTMENT **PHONE DIRECTORY**

Main Numbers	
Athletic Department	912-344-2813
Athletics FAX	912-344-3422

Administration Lisa Sweany, Athletic Director Jennifer Rushton, Assoc. AD / Compliance 912-344-2730 912-344-3368 Chad Jackson, Sports Communications Michael Smoose, Assistant AD / Business Alan Segal, Assistant AD / Facilities 912-344-3236 912-713-7397 Dr. Donald Anderson, Compliance 912-344-2866 Ken Tessier, Head Athletic Trainer Caroline Trier, Asst. Athletic Trainer Lindsay Stefanini, Grad. Asst. Compliance 912-344-2866

Coaching Staff	
Joe Roberts, Baseball	912-344-2694
Calvain Culberson, Asst. Baseball	912-344-3147
Jeremy Luther, Basketball (Men's)	912-344-2992
Evans Davis, Asst. Men's Basketball	912-344-2690
Patrick Slonaker, Asst. Men's Basketball	912-344-2598
Matt Schmidt, Basketball (Women's)	912-344-3110
Michelle Manfredi, Asst. Wm. Basketball	912-344-2674
Chris Gillett, Asst. Wm. Basketball	912-344-3117
Alan Segal, Men's Cross Country	912-713-7397
Michael Butler, Men's & Women's Golf	912-344-2752
Simon Earnshaw, Tennis	912-344-3195
David Secker, Asst. Tennis	912-344-3195
Eric Faulconer, Women's Soccer	912-344-3095
Ted Evans, Softball	912-344-2727
Ashley Bain, Asst. Softball	912-344-2727
Will Condon, Volleyball	912-344-3239
Alli Arbogast, Asst. Volleyball	912-344-3206

Other Numbers	
Press Table (Basketball)	912-344-3200
	912-344-2729
Armstrong Training Room	912-344-2866



912-344-2813



ARMSTRONG WOMEN'S BASKETBALL

After two below average seasons and a roster that lacks a single senior, head coach Matt Schmidt's prospects for the upcoming 2011-12 Armstrong Atlantic State University women's basketball season might be challenged at best.

But to talk to coach Schmidt and the members of the Pirate squad, the optimism for Armstrong women's basketball is profound.

Six players return from last season's squad that went 8-18 overall and 4-12 in the Peach Belt Conference, and coach Schmidt went near and far to find nine newcomers to join Armstrong for 2011-12 and form an intriguing team that looks to prove the doubters wrong in the ultra-competitive Peach Belt Conference.

After manning the starting point guard spot for her first two seasons at Armstrong, junior **Jazmin Walker** (5-7, Jr., Lawrenceville, Ga.) will have a little compe-

JUNIOR JAZMIN WALKER AGAIN RANKED AMONG THE LEAGUE'S LEADERS IN MINUTES PLAYED (35,3) WHILE AVERAGING 12,0 PPG AS A SOPHOMORE IN 2011-12

tition heading into the season. Walker has played the most minutes of any Peach Belt player over the last two seasons and during her sophomore season, ranked second on the Pirates in scoring, averaging 12.0 points per contest.

Walker's competition at the point will come mainly from freshman **Dee Hayward** (5-7, Fr., Glasgow, Scotland), who comes to Armstrong with considerable international experience after serving as the starting point guard for the Great Britain U-20 National Team in the FIBA Championships

in July, as well as earning Player of the Year honors for her club, Saint Mirren, in 2009. Sophomore Niagara University transfer Noelle Zletni (5-9, Soph., Richmond Hill, Ontario) joins the Pirates after playing her freshman season for the Purple Eagles, seeing action in 24 games.

The depth at point guard will also allow Walker to play shooting guard, where the Pirates have also



SOPHOMORE MAURI WELLS AVERAGED II.9 POINTS AND 9.7 REBOUNDS PER GAME AS A FRESHMAN WITH I2 DOU-BLE-DOUBLES

brought in a pair of players to compete for time with fellow returnee **Briana McFarland** (5-6, Jr., Dallas, Ga.). McFarland averaged 2.5 points per game last season as a sophomore. Florida State College at Jacksonville transfer **Angelia Hill** (5-6, Jr., Macon, Ga.) averaged 8.3 points in 24 games as a sophomore for the Stars last season, while Polish native and Iowa Western CC transfer **Karolina Rykowska** (5-11, Jr., Ostroleka, Poland) averaged 7.2 points per game in 31 games for the Reivers last season.

Other guards who will have the opportunity to see action this season include Hill's junior college teammate, **Amber Ford** (5-8, Jr., Royal Palm Beach, Fla.) and freshman local product **Sonny Canady** (5-7, Fr., Savannah, Ga.), who played at Calvary Day School.

Talented junior college transfer **Demisha Mills** (5-9, Jr., Gray Court, S.C.) will step in to the Pirates' lineup at small forward after back-to-back Mid-Florida All-Conference seasons at Santa Fe College. Both Ford and Rykowska are able to play the position as well as sophomore **Morgan Mitchell** (5-9, Soph., Lilburn, Ga.), who will join the team after her duties





LOOKS TO SURPRISE IN THE PEACH



SOPHOMORE MORGAN MITCH-ELL PULLED DOUBLE DUTY IN 2010-II, MAKING 18 STARTS FOR BASKETBALL WHILE ALSO EXCELLING FOR PIRATE SOCCER on the Armstrong women's soccer squad are complete. Mitchell joined the team last season in December and made 18 starts, averaging 2.2 points and 3.6 rebounds per game.

The frontcourt for the Pirates boasts a standout returnee in sophomore **Mauri Wells** (6-0, Soph., Rome, Ga.), who put up a All-PBC caliber season last year by scoring 11.9 points and averaging 9.7 rebounds per game, rank-

ing third in the league in rebounding. Fellow returnee **Marissa Rimbert** (6-0, Jr., Suwanee, Ga.) was making incredible strides in the offseason, but a preseason injury means she will have to redshirt this upcoming year.

Junior **D.D. Gipson** (6-1, Jr., Laveen, Ariz.) gives the Pirates outstanding size in the paint after averaging 10.2 points and 7.5 rebounds per game as a sophomore at South Mountain CC in Arizona, and sophomore returnee **Danielle Zuercher** (6-0, Soph., Sagamore, Ohio) looks to improve on her freshman season. Armstrong also adds a veteran presence - literally - in freshman **Priscilla Westfield** (5-11, Fr., Savannah, Ga.), who finished her U.S. Military commitment and will play for the Pirates while returning to school.

The schedule for coach Schmidt and the Lady Pirates begins with an exhibition contest at the College of Charleston on November 4th. Armstrong will host the 2011 Wingate by Wyndham Classic in November, featuring Anderson (SC) and Young Harris, and the

Pirates will play South Atlantic Conference foe Mars Hill; Conference Carolinas school Converse as well as new in-state rival Coastal Georgia. NAIA schools Bluefield College, Edward Waters and Allen wrap up the non-conference portion of the schedule.

Defending NCAA Division II National Champion Clayton State has been picked to finish first in the aforementioned preseason poll of the league's coaches. Lander has been picked to finish second, followed by USC Aiken. Columbus State has been picked to finish fourth, followed by Francis Marion and UNC Pembroke. Georgia College was picked to finish seventh, followed by North Georgia and Georgia Southwestern. Armstrong is picked to finish 10th, followed by Montevallo. Augusta State is picked to finish 12th and Flagler is picked to finish 13th round out the Peach Belt preseason coaches' poll.

The Pirates open the 2011-12 season on Friday, November 11, hosting Bluefield College at 5:30 p.m. Armstrong plays its first seven games at home in 2011-12 and 10 of its first 11, giving the Pirates a great chance to get off to a good start and show the Peach Belt that this season's team will be one to reckon with.



First-place votes in parenthesis.
As voted on by the PBC Women's Coaches; Coaches could not vote for own team.

2011-12 PEACH BELT PRESEASON WOMEN'S BASKETBALL POLL

	~	
RK	SCHOOL	VOTES
1.	Clayton State	143 (11)
2.	Lander	130 (2)
3.	USC Aiken	124
4.	Columbus State	112
5.	Francis Marion	86
6.	UNC Pembroke	76
7.	Georgia College	75
8.	North Georgia	73
9.	Georgia Southwestern	57
10.	Armstrong	48
11.	Montevallo	39
12.	Augusta State	37
13.	Flagler	14

2011-12 PBC PRESEASON ALL-CONFERENCE TEAM

Hannah DeGraffinreed, USC Aiken Dominique Gilbert, Columbus State Drameka Griggs, Clayton State Jasmine Judge, Lander Tanisha Woodard, Clayton State





MATT SCHMIDT HEAD WOMEN'S BASKETBALL COACH

Matt Schmidt begins his fourth season as the head women's basketball coach at Armstrong Atlantic State University.

In three seasons at the helm of the Lady Pirates, Schmidt has compiled a 34-46 overall record, including an 18-20 mark in the Peach Belt Conference.

Last season, the Pirates went 8-18 overall and 4-14 in the Peach Belt Conference, following a 9-7 overall mark and a 6-12 Peach Belt record in 2010-11.

Schmidt's first season with the Pirates in 2008-09 saw Armstrong go 17-11 overall and 12-8 in the Peach Belt Conference, winning six of its last eight games heading into the PBC Tournament. The team featured first-team All-PBC selection and All-Region performer Lacey Willis.

Schmidt joined Armstrong in 2008-09 from Northern Kentucky, where he served as an assistant coach from 2004-08. He was instrumental in help-

ing the Norse achieve its second NCAA Division II National Championship in 2007-08 as Northern Kentucky went 28-8 and defeated South Dakota 63-58, in the national champion-

ship game.



ARMSTRONG COACHING RECORDS

		_	
COACH	YRS	RECORD	PCT.
B.J. Ford	10	121-121	.500
Larry Tapp	2	8-39	.170
Lenny Passink	5	72-55	.567
Kim Bynum	2	21-35	.389
Lynn Jarrett	4	46-63	.422
Roger Hodge	7	138-97	.587
Matt Schmidt	3	34-46	.425
Total	33	440-456	.491

During his four seasons with the Norse, he assisted head coach Nancy Winstel in all aspects of the Northern Kentucky program, including recruiting, scouting, practice and game-day coaching, and helped the Norse to a 92-32 record during that span.

A native of Johnstown, Pa., Schmidt spent three seasons as an assistant coach at the University of Findlay prior to joining the Northern Kentucky coaching staff. He also previously served as an assistant coach

at both West Virginia University and the University of Maryland-Baltimore County.

Schmidt played basketball at West Liberty State College in West Virginia, where he graduated in 1996 with a bachelor's degree in health and physical education. He earned his master's degree in physical education from West Virginia University in 2000.

Schmidt and his wife, Brittany, were married in May of 2009 and reside in Savannah.





ASSISTANT COACHES MICHELLE MANFREDI AND CHRIS GILLETT



MICHELLE MANFREDI ASSISTANT COACH

Michelle Manfredi begins her first season as an assistant coach for the Armstrong Atlantic State University women's basketball program in 2011-12.

Manfredi joins the Lady Pirates from Niagara University, where she served as both the Director of Basketball Operations and an assistant coach for the 2010-11 season. A former four-year standout for Purple Eagles from 2004-08, Manfredi played one season for the QTSV Dragons in Germany, then served a season as an assistant coach at fellow NCAA Division II school Western New Mexico in 2009-10.

In her four-year career at Niagara, Manfredi was a three-time captain, setting the school record for games played (116) and ranking second on the career re-

bounds list (747). She was named the team's Most Valuable Player twice and Best Defensive Player three times.

Manfredi graduated from Niagara in 2008 with a bachelor of arts degree in education and a master's degree from Western New Mexico in 2011.



CHRIS GILLETT GRADUATE ASSISTANT COACH

Chris Gillett begins his first year as a graduate assistant coach for the Lady Pirates' staff for the 2011-12 season.

Gillett comes to Armstrong from Grand Valley State University in Allendale, Mich., where he graduated in 2011 with a bachelor's degree in sport leadership. Gillett served as a student assistant for the Lakers' women's basketball squad during his junior and senior seasons under head coach Janel Burgess.

A native of Pellston, Mich., and a graduate of Pellston High School, Gillett also interned with the Detroit Pistons Summer Camps & Clinics program in 2010, traveling throughout the state of Michigan to direct 4-day long basketball camps.

Gillett will be pursuing a master's degree in adult higher education while at Armstrong.







JAZMIN WALKER JUNIOR GUARD

5-7 • LAWRENCEVILLE, GA.

2010-11

Started all 26 games for the Pirates as a sophomore ... Averaged 12.0 points, 4.0 rebounds, 3.4 assists and 1.8 steals per game ... Ranked 14th in the Peach Belt Conference in scoring and 12th in assists ... Scored a career-high 21 points in the Pirates' 95-59 win over Columbia on Dec. 14 ... Scored 20 points against Anderson (SC) on Dec. 18 and against USC Aiken on Feb. 19 ... Reached double figures in scoring in 18 contests.

2009-10

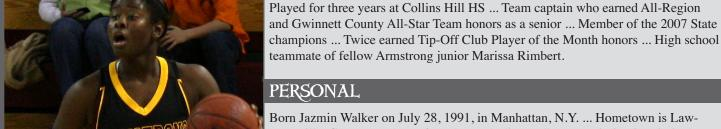
Started all 26 games for the Pirates as a freshman ... Averaged 8.2 points, 3.3 assists and 1.9 steals per game ... Ranked fifth in the Peach Belt Conference in minutes played (32.35 mpg), 11th in steals (1.88 spg) and 12th in assists (3.31 apg) ... Scored a season-high 18 points against North Georgia on Jan. 30 and matched that with 18 points against nationally-ranked Francis Marion on Feb. 27 ... Dished out a season-high nine assists in an 88-81 win over Pfeiffer on Nov. 29 ... Collected five steals twice, against Georgia College on Jan. 16 and at Columbus State on Feb. 13.



WALKER'S GAME HIGHS

POINTS: 21 vs. Columbia (SC), 12/14/10 ASSISTS: 9 vs. Pfeiffer, 11/29/09





Born Jazmin Walker on July 28, 1991, in Manhattan, N.Y. ... Hometown is Lawrenceville, Ga. ... Daughter of Henley and Elisa Walker ... Majoring in criminal justice ... Enjoys fashion, dancing and singing ... Lists Kobe Bryant, Steve Nash and Diana Taurasi as favorite sports personalities.

JAZMIN WALKER'S CAREER STATISTICS

Year	GP-GS	MIN	FG-FGA	PCT	3PM-3PA	PCT	FTM-FTA	PCT	OR-DR-TR	RPG	TP	PPG	AST	TO	BS	ST
2009-2010	26-26	841	72-194	.371	4-15	.267	66-118	.559	31-89-120	4.6	214	8.2	86	137	4	49
2010-11	26-26	918	110-294	.374	4-36	.111	89-173	.514	28-77-105	4.0	313	12.0	89	145	4	47
2 Years	52-52	1759	182-488	.373	8-51	.157	155-291	.533	59-166-225	4.3	527	10.1	175	282	8	96



JUNIOR MARISSA RIMBERT



MARISSA RIMBERT

JUNIOR FORWARD 6-0 • SUWANEE, GA.

2010-11

Played in all 26 games, making three starts, for the Pirates as a sophomore ... Averaged 5.0 points and 3.8 rebounds per game ... Tied a career high with 16 points against Columbia (SC) on Dec. 14 ... Also scored 11 points at Augusta State on Jan. 12.

2009-10

Played in 20 games, starting six, for the Pirates as a freshman ... Averaged 6.4 points and 5.4 rebounds per game ... Shot a team-best 45.4 percent from the floor (49-of-108) ... Also blocked a team-high 14 shots ... Collected a double-double with 16 points and 14 rebounds in Armstrong's 83-56 win over Edward Waters on 12/18 ... Also scored 16 points against Georgia College on 1/16.

HIGH SCHOOL

Played for three years at Collins Hill HS ... Earned All-Region and All-Gwinnett County honors as a senior ... Member of the 2007 State champions ... Also earned Scholar-Athlete

honors in 2009 ... High school teammate of fellow Armstrong junior Jazmin Walker.



RIMBERT'S GAME HIGHS

POINTS:

16 vs. Edward Waters, 12/18/09

vs. Georgia College, 1/16/10

vs. Columbia (SC), 12/14/10

REBOUNDS:

14 vs. Edward Waters, 12/18/09



PERSONAL

Born Marissa M. Rimbert on March 20, 1991, in Suwanee, Ga., her hometown ... Daughter of Peggy and Larry Rimbert ... Majoring in early childhood education ... Enjoys reading and spending time with friends and family ... Lists Maya Moore and Serena Williams as favorite sports personalities.

MARISSA RIMBERT'S CAREER STATISTICS

Year	GP-GS	MIN	FG-FGA	PCT	3PM-3PA	PCT	FTM-FTA	PCT	OR-DR-TR	RPG	TP	PPG	AST	то	BS	ST
2009-2010	20-6	396	49-108	.454	0-0	.000	29-50	.580	44-64-108	5.4	127	6.4	6	34	14	4
2010-2011	26-3	450	55-129	.426	0-0	.000	21-43	.488	40-59-99	3.8	131	5.0	12	33	14	8
2 Years	46-9	846	104-237	.439	0-0	.000	50-93	.538	84-123-207	4.5	258	5.6	18	67	28	12





BRIANA MCFARLAND JUNIOR GUARD 5-9 • DALLAS, GA.

30

2010-11

Played in 22 games, making two starts, for the Pirates as a sophomore ... Averaged 2.5 points and 1.1 rebounds per game ... Scored a season-high six points four times during the year, against Columbia on Dec. 14, against Flagler on Jan. 3, at UNC Pembroke on Feb. 23 and at Francis Marion on Feb. 26 ... Member of the PBC Presidential Honor Roll.

2009-10

Saw action in 13 games as a freshman for the Pirates ... Averaged 2.5 points and 0.9 rebounds per game ... Scored eight points vs. nationally-ranked Lander on Feb. 8.

HIGH SCHOOL

Played for four years at East Paulding HS ... Named team's MVP as a senior and also named the Raiders' best offensive player ... Set three scoring records while at East Paulding HS



MCFARLAND'S GAME HIGHS

POINTS:

8 vs. Lander, 2/8/10



PERSONAL

Born Briana Lavern McFarland on July 2, 1991, in Atlanta, Ga. ... Hometown is Dallas, Ga. ... Daughter of Bryan and Karen McFarland ... Majoring in radiologic sciences ... Enjoys singing and drawing ... Lists Allen Iverson as a favorite sports personality.

BRIANA MCFARLAND'S CAREER STATISTICS

Year	GP-GS	MIN	FG-FGA	PCT	3PM-3PA	PCT	FTM-FTA	PCT	OR-DR-TR	RPG	TP	PPG	AST	TO	BS	ST
2009-2010	13-0	78	13-36	.361	0-2	.000	7-11	.636	8-4-12	0.9	33	2.5	3	8	1	7
2010-2011	22-2	231	24-69	.348	0-4	.000	8-10	.800	10-15-25	1.1	56	2.5	16	22	1	12
2 Years	35-2	309	37-105	.352	0-6	.000	15-21	.714	18-19-37	1.1	89	2.5	19	30	2	19



JUNIORS ANGELIA HILL AND AMBER FORD



ANGELIA HILL

JUNIOR GUARD

<u>5-6</u> • MACON, GA.

14

JUNIOR COLLEGE

Played for two seasons at Florida State College in Jacksonville ... Averaged 8.3 points and 3.0 rebounds in 24 games as a sophomore ... Scored a season-high 19 points against Central Florida CC on Feb. 19 ... Averaged 7.0 points and 1.6 rebounds per game in 23 games as a freshman for the Stars.

HIGH SCHOOL

Played for four years at Southwest HS in Macon, Ga. ... Named the Region 4-AA Player of the Year as a senior for the Patriots ... GHSA All-Star and also a member of the 1,000 point club ... Also excelled in softball.



PERSONAL

Born Angela R. Hill on September 17, 1990, in Macon, Ga., her hometown ... Daughter of Angela R. Hill ... Mother, Angela, played basketball collegiately for Hiwassee and Missouri-Kansas City ... Majoring in rehabilitation sciences ... Enjoys shopping, talking on the phone and spending time with loved ones ... Lists Kevin Durant, Diana Taurasi and Tamika Catchings as favorite sports personalities.

AMBER FORD JUNIOR GUARD

5-8 • ROYAL PALM BEACH, FLA.

21

JUNIOR COLLEGE

Played for two seasons at Florida State College in Jacksonville ... Averaged 5.7 points and 2.8 rebounds per game in all 27 games for the Stars as a sophomore ... Averaged 6.6 points and 4.0 rebounds per game in 22 games for the Stars as a freshman.

HIGH SCHOOL

Played for Royal Palm Beach HS in Royal Palm Beach, Fla. ... Earned team MVP honors for the Wildcats.



PERSONAL

Born Amber Ford on November 20, 1990, in Pahokee, Fla. ... Hometown is Royal Palm Beach, Fla. ... Daughter of Theresa and Adam Ford ... Majoring in physical therapy ... Enjoys drawing, writing, dancing and cutting hair ... Lists Dwayne Wade and Derrick Rose as favorite sports personalities.





JUNIORS D.D. GIPSON AND DEMISHA MILLS

D.D. GIPSON
JUNIOR FORWARD/CENTER
6-1 • LAVEEN, ARIZ.

42

JUNIOR COLLEGE

Played for two seasons at South Mountain CC in Arizona ... Averaged 10.2 points and 7.5 rebounds per game in 31 games as a sophomore ... Scored in double figures 16 times and posted seven double-doubles ... Averaged 5.0 points and 4.6 rebounds per game in 26 games for the Cougars.

HIGH SCHOOL

Played for four seasons at South Mountain HS in Phoenix, Ariz. ... Third in 5A Metro II in both blocked shots and rebounds as a senior for the Jaguars.



PERSONAL

Born Detranaye Gipson on August 31, 1991, in Phoenix, Ariz., her hometown ... Daughter of Esther and David Glover ... Majoring in biology.

DEMISHA MILLS JUNIOR GUARD/FORWARD

5-9 • GRAY COURT, S.C.

24

JUNIOR COLLEGE

Played for two years at Santa Fe College in Florida ... Two-time All-Mid-Florida Conference honoree ... Averaged 8.0 points and 2.7 rebounds per game as a sophomore for the Saints ... Averaged 7.0 points and 4.0 rebounds per game in 26 games as a freshman.

HIGH SCHOOL

Played for four years at Hillcrest HS in Simpsonville, S.C. ... Two-time All-Region performer for the Rams.

PERSONAL

Born Demisha Mills on March 2, 1991, in Laurens, S.C. ... Hometown is Fountain Inn, S.C. ... Daughter of Mattie Connor and David Mills ... Brother, Derrell, played football at Newberry College ... Majoring in criminal justice ... Enjoys playing Call of Duty ... Lists Derrick Rose, Michael Jordan, Dwayne Wade and Michael Vick as favorite sports personalities.



JUNIOR KAROLINA RYKOWSKA AND SOPHOMORE MORGAN MITCHELL



KAROLINA RYKOWSKA JUNIOR GUARD

5-11 • OSTROLEKA, POLAND

JUNIOR COLLEGE

Played for two seasons at Iowa Western CC ... Averaged 7.2 points, 3.8 rebounds and 2.1 assists per game in 31 games for the Reivers as a sophomore in 2010-11 ... Did not play in 2009-10 ... Averaged 6.2 points and 6.2 rebounds per game as a freshman in 2008-09.

PERSONAL

Born Karolina Rykowska on June 30, 1988, in Ostroleka, Poland, her hometown ... Daughter of Wieslawa Rykowska ... Undecided in major ... Enjoys playing basketball, shopping and listening to music ... Lists Diana Taurasi, Dwayne Wade and Rajon Rondo as favorite sports personalities.



MORGAN MITCHELL SOPHOMORE FORWARD

SOPHOMORE FORWARD 5-9 • LILBURN, GA.

2010-11

Joined the Lady Pirates in December and played in 20 games, starting 18, for the Pirates ... Averaged 2.2 points, 3.6 rebounds and 2.6 assists per game ... Scored a season-high eight points with a season-high 10 rebounds at Georgia College on Jan. 15 ... Also grabbed 10 rebounds at Augusta State on Jan. 12 ... Dished out five assists twice, against Mount Olive on Dec. 17 and against Lander on Jan. 19 ... Member of the PBC Presidential Honor Roll.

HIGH SCHOOL

Played for three seasons at Parkview HS ... Also played women's soccer.

PERSONAL

Born Morgan Leigh Mitchell on March 17, 1991, in Lilburn, Ga., her hometown ... Daughter of Sheila and Charlie Mitchell ... Majoring in criminal justice ... Mother, Sheila, played basketball and father, Charlie, played football and ran track at Chadron State University ... Enjoys snowboarding, wakeboarding, skateboarding and working with animals ... Lists Michael Jordan as a favorite sports personality.



MITCHELL'S GAME HIGHS

POINTS:

8 at Georgia College, 1/15/11 **REBOUNDS**:

10 at Georgia College, 1/15/11 at Augusta State, 1/12/11





SOPHOMORES MAURI WELLS AND DANIELLE ZUERCHER

AURI WELLS

SOPHOMORE FORWARD/CENTER

6-O • ROME, GA.



2010-11

Played in all 26 games, starting 23, for the Lady Pirates as a freshman ... Averaged 11.9 points and 9.7 rebounds per game ... Ranked third in the Peach Belt Conference in rebounding, eighth in field goal percentage (.481), 11th in free throw percentage (.743) and 16th in scoring ... Notched a double-double in her Armstrong debut with 15 points and 10 rebounds at Converse on Nov. 12 ... Scored a season-high 21 points against Flagler on Jan. 3 ... Grabbed a season-high 15 rebounds three times, at Flagler on Feb. 2, against Georgia Southwestern on Feb. 10 and against Francis Marion on Feb. 5 ... Notched 12 double-doubles during the season ... Member of the PBC Presidential Honor Roll.

WELLS' GAME HIGHS

HIGH SCHOOL

Played for four years at Rome High School ... Earned second-team All-State honors as a senior, as well as Region and Area Player of the Year honors ... Georgia Player of the Game in the GA/TENN All-Star Game in

PERSONAL

2010 ... Region Tournament MVP ... Scored 1,000+ career points for the Wolves.

POINTS: 21 vs. Flagler, 1/3/11 REBOUNDS:

15, three times. Last vs. Ga. Southwestern, 2/10/11

Born Mauri Wells on November 15, 1991, in Rome, Ga., her hometown ... Daughter of Deidra and Jeff Wells ... Majoring in physical therapy ... Enjoys playing basketball and drawing ... Lists Candace Parker and LeBron James as favorite sports personalities.

DANIELLE ZUERCHER

FRESHMAN FORWARD 6-O • SAGAMORE OHIO

2010-11

Played in 16 games for the Pirates as a freshman ... Averaged 2.1 points and 1.4 rebounds per game ... Scored a season-high 12 points against Anderson (SC) on Dec. 18 ... Notched seven points at Francis Marion on Feb. 26 ... Member of the PBC Presidential Honor Roll.

HIGH SCHOOL

Played for four years at Nordonia High School ... Three-time Northeast Ohio Conference All-League selection ... 2010 Northeast Ohio Conference MVP... All-Greater Cleveland Area honors as well for the Knights...

PERSONAL

Born Danielle Zuercher on February 11, 1992, in Cleveland, Ohio ... Hometown is Sagamore Hills, Ohio ... Daughter of Bob and Diane Zuercher ... Majoring in computer science ... Lists LeBron James as a favorite sports personality.



ZUERCHER'S GAME HIGHS

POINTS:

12 vs. Anderson (SC), 12/18/10 REBOUNDS:

4 vs. Columbia (SC), 12/14/10



SOPHOMORE NOELLE ZLETNI AND FRESHMAN SONNY CANADY



NOELLE ZLETNI SOPHOMORE GUARD

5-9 • RICHMOND HILL, ONTARIO

25

2010-11

Played for one year at Niagara University ... Saw action in 24 games, averaging 14.0 minutes, 1.8 points and 1.8 rebounds per game as a freshman for the Purple Eagles.

HIGH SCHOOL

Played for four years at St. Theresa of Lisieux ... Four-time team MVP ... Three-time Athlete of the Year ... Part of the 2008 and 2009 Nike All Canada Prospect Camp Top 20 and was selected to the Team Ontario U-17 Development Team in 2008 ... Selected to play in the 2010 All Canada Classic at the Air Canada Centre in Toronto, an event equivalent to the McDonald's All-American Game.



PERSONAL

Born Noelle Zletni on December 18, 1992, in Richmond Hill, Ontario, her hometown ... Daughter of Genevieve and Moe Zletni ... Majoring in communications ... Enjoys playing all sports ... Lists Kobe Bryant as a favorite sports personality.

SONNY CANADY FRESHMAN GUARD

5-7 • SAVANNAH, GA.

22

HIGH SCHOOL

Played for four years at Calvary Day School in Savannah ... Member of the 2008 Class A State Champions ... Named Region 3A Player of the Year as a senior ... First-team All-State honoree by the Atlanta Journal-Constitution ... 2010 Hollis Stacy Award Winner as the most versatile high school student-athlete in Savannah ... Scored 1,198 career points with 467 career assists for the Cavaliers.

PERSONAL

Born Sonny Elizabeth Canady on July 26, 1992, in Savannah, Ga., her hometown ... Daughter of Ronald Canady ... Undecided in major ... Enjoys going to the beach ... Lists Rajon Rondo and Steve Nash as favorite sports personalities.





FRESHMEN DEE HAYWARD AND PRISCILLA WESTFIELD

DEE HAYWARD

FRESHMAN GUARD

5-7 • GLASGOW, SCOTLAND

10

IN SCOTLAND

Attended Leeds Metropolitan University in Scotland ... Member of the Great Britain U-20 National Team, playing in nine games at the 2011 U-20 European Championship Division A and averaging 24.7 minutes, 5.6 points and 2.6 rebounds per game ... Helped Great Britain to an 8th place finish out of the 16 teams competing in Division A.

HIGH SCHOOL

Attended Barrhead High in Glasgow, Scotland ... Played club for Saint Mirren, where she was the Player of the Year and team MVP in 2009, as well as the club's best defensive player in 2008.



Born Deanne Hayward on July 4, 1991, in Aberdeen, Scotland ... Hometown is Glasgow, Scotland ... Daughter of Marianne Hayward ... Majoring in physical therapy ... Enjoys playing basketball and horse riding ... Lists Usain Bolt as a favorite sports personality.

PRISCILLA WESTFIELD Freshman Forward 5-11 • Savannah, Ga.



HIGH SCHOOL

Served in the U.S. Military after graduating high school ... Played for two seasons at Petersburg HS in Virginia..

PERSONAL

Born Priscilla Beth Hill on November 16, 1983, in Weymouth, Mass. ... Hometown is Savannah, Ga. ... Daughter of Pamela Hill ... Married to David Westfield and has a son, David, and a daughter, Phoenix ... Majoring in psychology ... Enjoys swimming ... Would like to become a marriage and family counselor after graduation ... Lists Martin Luther King, Jr., as an influential personality.



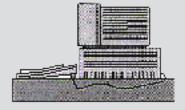






ARMSTRONG ATLANTIC STATE UNIVERSITY TO BRING YOU PIRATE BASKETBALL THROUGH WEBCASTING IN 2011-12!





The Armstrong Atlantic State athletic department will continue to bring home all of the exciting women's basketball action in 2011-12 right to your computer as the Pirates stream live audio and video of all 17 home games over the Internet.

Fans will be able to catch all of this season's action from the official Website of Armstrong Athletics, armstrongpirates.com, and ustream. tv/armstrongpirates, the Pirates' home of internet webcasting through UStream!

Armstrong debuted its Internet broadcasting system in 2001 with incredible success as every home men's and women's basketball game, volleyball match, the majority of the Pirates' baseball, softball and women's soccer games were available last season.

For more information about the Armstrong Web broadcast, visit the Armstrong Athletics Web Site or contact Director of Sports Communications Chad Jackson at Chad.Jackson@armstrong.edu





ARMSTRONG ATLANTIC STATE UNIVERSITY

ince its founding in 1935 - more than 75 years ago - Armstrong Atlantic State University has continued to develop to meet the Savannah community's educational needs. From its first location in Armstrong House in downtown Savannah to its current home on a scenic 268-acre lot off of Abercorn, the university has become one of the finest educational institutions in the Southeastern United States. Last year, Armstrong celebrated its 75th anniversary as a premier institution of higher education in the Coastal Empire.

Armstrong Junior College was established by the Mayor of Savannah and other public officials in 1935. Housed in the beautiful and historic Armstrong House, a gift to the city from the family of George F. Armstrong, Armstrong Junior College grew over the years to occupy eight additional buildings in the Forsyth Park and Monterey Square areas.

In 1959, as Armstrong College of Savannah, it became a twoyear unit of the University System. The Board of Regents conferred four-year status on Armstrong in 1964 and the college moved to a 250-acre location, a gift from Donald Livingston and the Mills B. Lane Foundation, in December of 1965. Additional buildings joined the eight original structures as Armstrong added professional and graduate programs and tripled in size.

In July of 1996, the Board of Regents voted to rename the college to Armstrong Atlantic State University to reflect its mission and identity. The university's reputation of excellence is still evident in its dedication to students, with a supportive environment.

Armstrong Atlantic State University was fully accredited as a senior institution by the Southern Association of Colleges and Schools in December, 1968, with accreditation retroactive to January 1, 1968, and was last reaccredited in December, 2002.

The university offers more than seventy-five academic programs and majors in the College of Arts and Sciences, College of Health Professions, College of Education and School of Comput-





ing. The academic community includes approximately 7,650 students and more than 400 faculty members. Enrollment has more than doubled in the last 20 years, from 3,700 students in 1990 to its current number.

Across campus, evidence of the university's growth can be found in its facilities. Recently completed projects include the \$31 million Windward Commons, a 567-bed, freshmandedicated residence hall completed over the summer, which brings the number of students living on campus to more than 1,400, and the new \$16 million, 60,180 square-foot Armstrong Student Union that was built entirely through student fees and opened in fall of 2010.

The athletic department of Armstrong Atlantic State University is housed in the Armstrong Sports Center, completed in 1995. The Sports Center includes offices for the physical education department, training room and weight room areas, basketball courts, indoor track and offices for coaches and athletic department personnel. The building played host to the Peach Belt Conference's basketball tournament in 1998 and 1999 and hosts several in-season tournaments each year. Construction of a women's fieldhouse for soccer and softball was completed in the spring of 2007.

Armstrong sponsors eleven intercollegiate sports and is a charter member of the Peach Belt Conference, formed in 1991. Women's soccer and women's golf debuted in 2005-06 and men's cross country was reinstated in 2009, joining men's and women's basketball, volleyball, baseball, men's and women's tennis, men's golf and softball as sports that Armstrong sponsors. In 2008-09, the Armstrong men's and women's tennis teams each captured NCAA Division II National Championships for a second straight year, with the women's tennis team earning the "three-peat" of three straight titles in 2010.

Continuing a mission begun in 1935, Armstrong Atlantic State University today serves a rich gamut of traditional and non-traditional students. Forty-three percent of Armstrong's student body are from the Savannah-Chatham area, while others come from around the state, nation and world. All have come to Savannah to experience and thrive on the campus of one of the fastest developing higher learning institutions in the nation - to be a part of Armstrong Atlantic State University.



DR LINDA M. BLEICKEN UNIVERSITY PRESIDENT

Dr. Linda M. Bleicken joined Armstrong in 2009 after serving at Georgia Southern for 19 years. She is the seventh Armstrong president and the first woman to lead the institution since the establishment of Armstrong Junior College in 1935.

A woman with deep roots in Iowa farm country, Bleicken began her career at Georgia Southern as an assistant professor of management in 1990. Over the following years she would serve as acting chair of the department of management, associate dean of the College of Business Administration, vice president for student affairs, acting provost and vice president for academic affairs and lastly provost, a position she held since 2005.

A marketing major from Georgia State University who graduated magna cum laude, Bleicken's experiences in the business arena include a foray into real estate in Atlanta as owner and manager of residential properties and serving as a sales representative for Innerface International. She also spent two years in marketing research for BellSouth and Brittain Associates, both in Atlanta.



It was her experiences in marketing research that led her back to higher education. In 1987, she chose to continue her education in a university campus, this time as a teaching instructor at her alma mater, Georgia State University. Three years later she earned her academic credentials, a master's and Ph.D. in management, once again from Georgia State.

A long-time resident of Savannah—she commuted to Georgia Southern all those years—Bleicken knows and cares deeply about Savannah and the Coastal Georgia region. She has served on the Ossabaw Island Foundation Board since 2007 and been involved with the Savannah Downtown Neighborhood Association.

LISA SWEANY ATHLETIC DIRECTOR

Lisa M. Sweany begins her first season as Director of Athletics at Armstrong Atlantic State University for the 2011-12 academic year.

Sweany brings to Armstrong extensive experience in NCAA Division II athletics, including more than 10 years with the premiere Division II program at GVSU. Since being named senior associate athletics director in 2007, she has been responsible for budget, personnel and facilities management. Her duties have included direct supervision of seven coaches, overseeing game and event operations, as well as management of all athletics personnel. In addition, she coordinated all aspects of compliance and eligibility for more than 500 student athletes.

She actively researched and implemented a plan to offer women's lacrosse as GVSU's 20th varsity sport. She has served on the Great Lakes Intercollegiate Athletics Conference Executive Council, the Irwin Club Advisory Board and the Intercollegiate Athletics Advisory Board.

Prior to joining GVSU, she served at Tri-State University in Angola, Indiana, starting in 1995 as athletics facilities director. During her five-year stint at Tri-State, she served in various capacities of increasing responsibility, including assistant basketball coach, head coach of softball and associate athletics director, a positioned she was named to in March 1995.

Sweany is a member of the National Association of Collegiate Women Athletics Administrators and the National Association of Collegiate Directors of Athletics, as well as the first vice president of the CEFMA (Collegiate Event and Facility Management Association) for 2011-12. From 2010, she served as chair of the NCAA Midwest Regional for Softball, helping to oversee rankings in the region. Since 2008, she has served as second vice president and convention planning chair for the Collegiate Event and Facility Management Association, where she was a founding board member.

She holds a master's degree in physical education with a concentration in sports management from Ball State University in Muncie, Indiana and a bachelor's degree with honors in business administration with a concentration in accounting from Tri-State University in Angola, Indiana.





ARMSTRONG ATHLETIC STAFF



JENNIFER
RUSHTON
ASSOCIATE AD FOR
COMPLIANCE & STUDENT SERVICE



CHAD
JACKSON
DIRECTOR OF SPORTS
COMMUNICATIONS



MICHAEL SMOOSE ASSISTANT AD FOR BUSINESS E MARKETING



ALAN
SEGAL
ASSISTANT AD FOR FACILITIES/
HEAD MEN'S CROSS COUNTRY COACH



DR DONALD
ANDERSON
COMPLIANCE F STUDENT
SERVICES CONSULTANT



DR WILL
LYNCH
FACULTY ATHLETIC
REPRESENTATIVE



JOE ROBERTS HEAD BASEBALL COACH



CALVAIN CULBERSON ASSISTANT BASEBALL COACH



JEREMY LUTHER HEAD MEN'S BASKETBALL COACH



EVANS
DAVIS
ASSISTANT MEN'S
BASKETBALL COACH



MATT
SCHMIDT
HEAD WOMEN'S
BASKETBALL COACH



MICHELLE MANFREDI ASSISTANT WOMEN'S BASKETBALL COACH



MICHAEL
BUTLER
HEAD MEN'S E WOMEN'S
GOLF COACH



TED EVANS HEAD SOFTBALL COACH



ERIC FAULCONER HEAD WOMEN'S SOCCER COACH



SIMON
EARNSHAW
HEAD MEN'S E WOMEN'S
TENNIS COACH



ALUMNI ARENA @ ARMSTRONG SPORTS CENTER

RENA



The Armstrong Atlantic State University's athletic department prides itself on having one of the finest athletic facilities not only in the conference, but in the region as well.

Armstrong's Sports Center, completed in July of 1995, immediately became a top basketball complex by hosting the 1998 and 1999 Peach Belt Conference basketball tournaments.

This 82,000 square foot multipurpose building provides expanded academic offerings in spacious, modern surroundings. Students have a three-station computer lab; a 1,965 square foot weight train-

ing/fitness center with more than 30 Cybex machine exercise stations, stair climbers, treadmills, upright and semi-recumbent bike, elliptical trainer and a free weight area; four new classrooms and two 3,535 square foot activity areas.

Armstrong's athletic teams play home events in a 4,000 seat arena that contains theatre-type seating for all spectators, and also plays host to a wide variety of social and sporting events.

ALUMNI ARENA WOMEN'S BASKETBALL HIGHS

Team

Most Points: 104

Francis Marion vs. Armstrong, 2/27/10

Most Points, Both Teams, Overtime: 200

Augusta St. (102) vs. Clayton St. (98), 2/19/99

Most Points, Both Teams, Regulation: 185 Francis Marion (104) vs. Armstrong (81), 2/27/10

Largest Victory Margin: 49

Francis Marion (92) vs. Clayton State (43), 2/24/98

Largest Victory Margin, Armstrong: 45 Armstrong (90) vs. Allen (45), 1/6/10

Individual

Most Points: 43

Demetria McClouden vs. Florida Tech, 12/3/98

Most Rebounds: 19

Kaneetha Gordon vs. Lander, 1/26/08

Most Points by Opposing Player: 41 JaToya Kemp (UNCP), 2/24/10

Most Rebounds by Opposing Player: 17

Tisha London (UNCP), 1/28/98

LADY PIRATES AT ALUMNI ARENA

	\sim
YEAR	RECORD
1995-96	5-8
1996-97	8-5
1997-98	6-6
1998-99	9-6
1999-2000	6-6
2000-01	7-8
2001-02	7-6
2002-03	13-0
2003-04	12-2
2004-05	11-2
2005-06	9-5
2006-07	11-3
2007-08	12-1
2008-09	9-6
2009-10	6-7
2010-11	5-9
13 YEARS	138-80



ARMSTRONG SPORTS CENTER EVENTS

- 1998 & 1999 PBC Basketball Championships
- Georgia Special Olympics
- Georgia HS Basketball Regional Tournament
- Atlanta Hawks training camp
- Chamber of Commerce South Side Socials
- 2001 5A Region Championships
 (Featuring No. 1 NBA pick Kwame Brown)
- 2011 Wingate by Wyndham Pirate Classic
- 2012 Georgia JUCO Women's Final Four





ARMSTRONG ATHLETIC TRAINING

Armstrong athletic teams benefit from the fine athletic training staff, headed by medical director Dr. John George and head athletic trainer Ken Tessier.

Armstrong's training room, part of the Armstrong Sports Center, sits adjacent to the fitness center and across the hall from the Pirate locker rooms. The room offers the most modern and advanced equipment to help players deal with injuries and rehabilitation.

ARMSTRONG ATHLETIC TRAINING CENTER ADMINISTRATION DR. JOHN GEORGE TEAM PHYSICIAN



Dr. John George begins his second year in the role of team physician for the Pirates. A 1983 graduate of the Medical College of Georgia, Dr. George is board certified by the America Board of Orthopedic Surgery and is a member of the AMA, the National Board of Medical Examiners, the Georgia Medical Society, the Medical Association of Georgia, the American Academy of Orthopedic Surgeons and the Georgia Orthopedic Society.



KEN TESSIER HEAD ATHLETIC TRAINER

Ken Tessier begins his first season as the head athletic trainer for the Armstrong Atlantic State University athletic department. Tessier joins the Pirates from Savannah State University, where he served as the Tigers' head athletic trainer for the last three years. Prior to SSU, Tessier was the athletic trainer at St. Andrew's in Savannah as well as an assistant athletic trainer at USC Aiken for two years.

Tessier is a native of North Smithfield, Rhode Island and earned a his bachelors of science degree in physical education with a concentration in sports medicine from Endicott College in 2002.



CAROLINE TRIER ASSISTANT ATHLETIC TRAINER



JUSTIN BULLARD GRADUATE ASSISTANT ATHLETIC TRAINER



TARIK CHURCH GRADUATE ASSISTANT ATHLETIC TRAINER



TOM COUPART GRADUATE ASSISTANT ATHLETIC TRAINER



2011-12 OPPONENTS - PEACH BELT CONFERENCE



AUGUSTA STATE

Wednesday, January 4, 2012 5:30 p.m. Christenberry Fieldhouse, Augusta, Ga.

Saturday, February 25, 2012 5:30 p.m. Alumni Arena @ Armstrong Sports Center

Location: Augusta, GA **Enrollment:** 6,919

Colors: Royal Blue and White **Conference:** Peach Belt

President: Dr. William A. Bloodworth Athletic Director: Clint Bryant Home Court (capacity):

George A. Christenberry Fieldhouse (2,216)

2010-11 Record: 8-18

2010-11 PBC Record: 2-18 (7th East) Letterwinners Returning/Lost: 4/5

Head Coach: Nate Teymer Career Record: 98-85 Record at ASU: 8-18, 1 year

Coach's Office Phone: (706) 731-7915

Assistant Coaches:

Neisha Smith, Donnie Woods

SID: Joey Warren

SID Phone: (706) 731-7925 **SID FAX:** (706) 737-1782

Web Address: www.jaguarsroar.com Series Record: Armstrong leads 29-26 Last Meeting: Armstrong 74-52 (1/12/11)

CLAYTON STATE

Saturday, January 21, 2012 1:30 p.m. Alumni Arena @ Armstrong Sports Center

Location: Morrow, GA
Enrollment: 6,900
Colors: Blue and Orange
Conference: Peach Belt
President: Dr. Thomas Hynes

Interim Athletic Director: Mike Mead

Home Court (capacity):

Clayton State Athletics Center (1,200)

2010-11 Record: 35-1

2010-11 PBC Record: 17-0 (1st West) **Letterwinners Returning/Lost:** 8/6

Head Coach: Dennis Cox Career Record: 184-45

Record at Clayton: 184-45, 7 years Coach's Office Phone: (678) 466-4674

Assistant Coaches: Kaleena Coleman SID: Lee Wright

SID Phone: (678) 466-4681 **SID FAX:** (678) 466-4699

Web Address: www.athletics.clayton.edu **Series Record:** Clayton leads 21-10 **Last Meeting:** Clayton 87-65 (1/26/11)

COLUMBUS STATE

Thursday, January 12, 2012 5:30 p.m. Frank G. Lumpkin Jr. Center, Columbus, Ga.

Location: Columbus, GA **Enrollment:** 8,200

Colors: Red, White and Blue Conference: Peach Belt President: Dr. Tim Mescon Athletic Director: Jay Sparks Home Court (capacity):

Frank G. Lumpkin Jr. Center (4,500)

2010-11 Record: 15-12

2010-11 PBC Record: 8-9 (3rd West) Letterwinners Returning/Lost: 6/6 Head Coach: Jonathan Norton Career Record: 162-10 Record at CSU: 32-23, 2 years

Coach's Office Phone: (706) 568-2010

Assistant Coaches:

Robert Moore, Erica Crumley, Brittni Young

SID: Manny Nieves

SID Phone: (706) 569-3032 SID FAX: (706) 569-2594 Web Address: csucougars.com Series Record: CSU leads 27-20 Last Meeting: CSU 67-50 (2/12/11)

FLAGLER

Saturday, December 3, 2011 1:30 p.m. Alumni Arena @ Armstrong Sports Center

Wednesday, February 8, 2012 5:30 p.m. Flagler Gym, St. Augustine, Fla.

Location: St. Augustine, FL

Enrollment: 2,678 Colors: Red and Yellow Conference: Peach Belt

President: Dr. William T. Abare, Jr. Athletic Director: Jud Damon Home Court (capacity): Flagler Gym (1,760) 2010-11 Record: 6-20

2010-11 PBC Record: 3-15 (6th East) **Letterwinners Returning/Lost:** 8/4

Letterwinners Returning/Lost: 8/4
Head Coach: Erika Lang-Montgomery
Career Record: 14-39

Record at Flagler: 14-39, 2 years Coach's Office Phone: (904) 819-6388

Assistant Coaches: Joe Harding

SID: John Jordan **SID Phone:** (904) 819-6252 **SID FAX:** (904) 810-2369

Web Address: flaglerathletics.com Series Record: Armstrong leads 18-3 Last Meeting: Flagler 66-52 (2/2/11)

FRANCIS MARION

Saturday, December 17, 2011 1:30 p.m. Alumni Arena @ Armstrong Sports Center

Monday, February 20, 2011 5:30 p.m. Smith University Center, Florence, S.C.

Location: Florence, SC **Enrollment:** 4,187

Colors: Red, White and Blue Conference: Peach Belt President: Dr. Fred Carter Athletic Director: Murray Hartzler

Home Court (capacity): Smith University Center (3,027)

2010-11 Record: 18-10

2010-11 PBC Record: 11-7 (3rd East) **Letterwinners Returning/Lost:** 8/5

Head Coach: Kate Glusko Career Record: 18-10 Record at FMU: 18-10, 1 year

Coach's Office Phone: (843) 661-1249 Assistant Coaches:

Tim Wilson, Lauren Casey SID: Michael G. Hawkins SID Phone: (843) 661-1222 SID FAX: (843) 661-4645

Web Address: www.fmupatriots.com Series Record: FMU leads 21-15 Last Meeting: FMU 98-56 (2/26/10)

GEORGIA COLLEGE

Monday, January 9, 2012 5:30 p.m. Alumni Arena @ Armstrong Sports Center

Location: Milledgeville, GA

Enrollment: 6,500

Colors: Hunter Green and Navy Blue

Conference: Peach Belt President: Dr. Stas Preczewski Athletic Director: Wendell Staton Home Court (capacity):

Centennial Center (4,071) 2010-11 Record: 22-7

2010-11 PBC Record: 12-6 (2nd West) Letterwinners Returning/Lost: 8/6 Head Coach: Maurice Smith Career Record: 22-7 Record at GC: 22-7, 1 year

Coach's Office Phone: (478) 445-1788

Assistant Coach:

Toby Wagoner, Angelica Turner

SID: Al Weston

SID Phone: (478) 445-1779 SID FAX: (478) 445-1790 Web Address: gcsubobcats.com Series Record: GC leads 45-24 Last Meeting: GC 70-57 (1/15/10)





2011-12 OPPONENTS - PEACH BELT CONFERENCE

GA. SOUTHWESTERN

Saturday, February 14, 2012 1:30 p.m. The Storm Dome, Americus, Ga.

Location: Americus, GA **Enrollment:** 3,180

Colors: Navy Blue and Old Gold

Conference: Peach Belt

President: Dr. Kendall A. Blanchard **Athletic Director:** Jaclyn Donovan

Home Court (capacity): The Storm Dome (2,200) **2010-11 Record:** 12-14

2010-11 PBC Record: 6-11 (t4th West) Letterwinners Returning/Lost: 8/5

Head Coach: Kelly Britsky Career Record: 117-201 Record at GSW: 33-75, 4 years Coach's Office Phone: (229) 931-2231

Assistant Coach: Kelly Turman SID: Keith Michlig

SID Phone: (229) 931-2217 **SID FAX:** (229) 931-2143

Web Address: www.gswcanes.com Series Record: Armstrong leads 14-11 Last Meeting: Armstrong 71-47 (2/10/11)

LANDER

Wednesday, February 1, 2012 5:30 p.m. Finis Horne Arena, Greenwood, S.C.

Wednesday, February 15, 2012 5:30 p.m. Alumni Arena @ Armstrong Sports Center

Location: Greenwood, SC **Enrollment:** 3,000

Colors: Royal Blue and Gold Conference: Peach Belt President: Dr. Daniel W. Ball Athletic Director: Dr. Jeff May Home Court (capacity): Finis Horne Arena (2,500) 2010-11 Record: 29-4

2010-11 PBC Record: 16-2 (t1st East) Letterwinners Returning/Lost: 8/6 Head Coach: Kevin Pederson Career Record: 217-97

Record at LU: 119-67, 6 years

Coach's Office Phone: (864) 388-8257

Assistant Coach: DeCole Shoemate **SID:** Bob Stoner

SID Phone: (864) 388-8962 **SID FAX:** (864) 388-8889

Web Address: www.landerbearcats.com **Series Record:** Armstrong leads 25-13 **Last Meeting:** Lander 113-81 (2/7/11)

MONTEYALLO

Thursday, January 19, 2012 5:30 p.m. Alumni Arena @ Armstrong Sports Center

Location: Montevallo, AL Enrollment: 3,200 Colors: Purple and Gold Conference: Peach Belt

President: Dr. Philip C. Williams Athletic Director: Jim Herlihy Home Court (capacity): BankTrust Arena (2,500) 2010-11 Record: 10-17 2010-11 PBC Record: 6-11 (t4th West)

Letterwinners Returning/Lost: 4/9
Head Coach: Cindy Hilbrich
Career Record: First Season

Record at Montevallo: First Season Coach's Office Phone: (205) 665-6599

Assistant Coaches: Brittany Godsey SID: Sean Forrester SID Phone: (205) 665-6606 SID FAX: (205) 665-6587

Web Address: www.montevallofalcons.com

Series Record: Montevallo 2-0

Last Meeting: Montevallo 78-63 (1/17/11)

UNC PEMBROKE

Monday, December 19, 2011 5:30 p.m. Alumni Arena @ Armstrong Sports Center

Saturday, February 18, 2012 5:30 p.m. Jones Athletic Complex, Pembroke, N.C.

Location: Pembroke, NC
Enrollment: 6,249
Colors: Black and Gold
Conference: Peach Belt
Chancellor: Dr. Kyle Carter
Athletic Director: Dr. Dan Kenney

Home Court (capacity): Jones Athletic Complex (3,000) 2010-11 Record: 12-15

2010-11 PBC Record: 8-10 (4th East) Letterwinners Returning/Lost: 8/7 Head Coach: John Haskins Career Record: 94-101

Record at UNCP: 94-101, 7 years **Coach's Office Phone:** (910) 521-6345

Kapica Davis SID: Todd Anderson SID Phone: (910) 521-6371 SID FAX: (910) 521-6551

Assistant Coaches:

Web Address: www.uncpbraves.com Series Record: Armstrong leads 23-11 Last Meeting: UNCP 82-53 (2/23/11)

NORTH GEORGIA

Wednesday, January 25, 2012 5:30 p.m. Memorial Hall Gymnasium, Dahlonega, Ga.

Location: Dahlonega, GA **Enrollment:** 5,853

Colors: Royal Blue and White Conference: Peach Belt President: Dr. David Potter Athletic Director: Lindsay Reeves

Home Court (capacity):

Memorial Hall Gymnasium (2,500)

2010-11 Record: 15-13

2010-11 PBC Record: 6-11 (t4th West) Letterwinners Returning/Lost: 6/6 Head Coach: Buffie Burson

Head Coach: Buffie Burson Career Record: 357-174

Record at NGA: 357-174, 18 Years **Coach's Office Phone:** (706) 867-2849

Assistant Coaches: Lindsey Huffman SID: David Beall

SID Phone: (706) 867-3250 **SID FAX:** (706) 867-2865

Web Address: www.saintssports.com Series Record: Armstrong leads 18-11 Last Meeting: Armstrong 55-48 ot (1/29/11)

USC AIKEN

Wednesday, December 14, 2011 5:30 p.m. Convocation Center, Aiken, S.C.

Saturday, February 4, 2012 5:30 p.m. Alumni Arena @ Armstrong Sports Center

Location: Aiken, SC Enrollment: 3,250

Colors: Cardinal, Navy and White

Conference: Peach Belt

Chancellor: Dr. Thomas Hallman **Athletic Director:** Randy Warrick **Home Court (capacity):**

Convocation Center (3,468) **2010-11 Record:** 27-6

2010-11 PBC Record: 16-2 (t1st East) Letterwinners Returning/Lost: 8/3

Head Coach: Mike Brandt Career Record: 420-234

Record at USCA: 167-105, 9 years **Coach's Office Phone:** (803) 641-3491

Assistant Coach: Jennifer Brock SID: Brian Hand

SID Phone: (803) 641-3252 **SID FAX:** (803) 641-3759

Web Address: www.pacersports.com **Series Record:** USCA leads 22-20 **Last Meeting:** USCA 73-65 (2/19/11)



2011-12 OPPONENTS - NON-CONFERENCE



CONVERSE

Monday, November 14, 2011 5:30 p.m. Alumni Arena @ Armstrong Sports Center

Location: Spartanburg, SC Enrollment: 1,000 Colors: Purple and Gold Conference: Conference Carolinas President: Dr. Betsy Fleming Athletic Director: Joy Couch

Home Court (capacity): Weisiger Center (500) 2010-11 Record: 4-23

2010-11 CC Record: 4-16 (10th)
Letterwinners Returning/Lost: 6/6
Head Coach: Joanna Tincher
Career Record: 15-67

Record at Converse: 15-67, 3 years **Coach's Office Phone:** (864) 488-4572

Assistant Coach: Ebonie Crawford SID: Andrew Burnette SID Phone: (864) 577-2055 SID FAX: (864) 577-2054

Web Address: www.converse.edu/athletics

Series Record: Converse 2-1

Last Meeting: Armstrong 56-47 (11/12/10)

MARS HILL

Friday, December 30, 2011 1:00 p.m. Alumni Arena @ Armstrong Sports Center

Location: Mars Hill, NC **Enrollment:** 1,100

Colors: Royal Blue and Gold Conference: South Atlantic President: Dr. Dan Lunsford Athletic Director: David Riggins

Home Court (capacity): Stanford Arena (2,300) **2010-11 Record:** 17-10

2010-11 SAC Record: 10-8 (5th) Letterwinners Returning/Lost: 7/6 Head Coach: Jennifer Williams

Career Record: 63-75

Record at Mars Hill: 63-75, 5 years Coach's Office Phone: (828) 689-1229

Assistant Coach: Jennifer Lodge SID: Rick Baker

SID Phone: (828) 689-1363 **SID FAX:** (828) 689-1501

Web Address: www.mhclions.com Series Record: Armstrong 4-1

Last Meeting: Armstrong 66-64 (12/19/07)

ALLEN

Saturday, January 28, 2012 1:30 p.m. Alumni Arena @ Armstrong Sports Center

Location: Columbia, SC Enrollment: 600 Colors: Blue and Gold

Conference: Assoc. of Independent Institutions

2010-11 Record: 3-24

Web Address: www.allenuniversity.edu

Series Record: Armstrong 2-0

Last Meeting: Armstrong 72-47 (11/15/10)

BLUEFIELD

Friday, November 11 5:30 p.m. Alumni Arena @ Armstrong Sports Center

Location: Bluefield, VA Enrollment: 1,200

Colors: Red, White and Blue Conference: Appalachian Athletic

2010-11 Record: 11-19

2010-11 AAC Record: 5-9 (t5th)

Web Address: www.bluefield.edu/athletics

Series Record: First Meeting

2011 WINGATE BY WYNDHAM PIRATE CLASSIC

November 18-29, 2011 Alumni Arena @ Armstrong Sports Center

ANDERSON (SC)

Location: Anderson, SC Enrollment: 2,300 Colors: Gold and Black Conference: South Atlantic 2010-11 Record: 11-16 2010-11 SAC Record: 7-11 (8th) Web Address: autrojans.com Series Record: Anderson leads 2-1 Last Meeting: Anderson 70-61 (12/18/10)

YOUNG HARRIS

Location: Young Harris, GA

Enrollment: 900

Colors: Purple and White Conference: Independent 2010-11 Record: 11-13 Web Address: yhcathletics.com

Web Address: yhcathletics.com Series Record: First Meeting

TOURNAMENT PAIRINGS

Friday, Nov. 18, 2011
Anderson vs. Flagler, 5:00 p.m.
Armstrong vs. Young Harris, 7:00 p.m.
Saturday, Nov. 19, 2011
Flagler vs. Young Harris, 1:30 p.m.
Armstrong vs. Anderson, 3:30 p.m.



COASTAL GEORGIA

Tuesday, November 22, 2011 5:30 p.m. Alumni Arena @ Armstrong Sports Center

Location: Brunswick, GA Enrollment: 3,500 Colors: Blue and Grey

Conference: Southern States Athletic 2010-11 Record: Did Not Compete Web Address: www.coastalgeorgiasports.com

Series Record: First Meeting

EDWARD WATERS

Tuesday, November 29, 2011 5:30 p.m. Alumni Arena @ Armstrong Sports Center

Location: Jacksonville, FL Enrollment: 839

Colors: Orange, Purple and White **Conference:** Gulf Coast Athletic

2010-11 Record: 13-19

Web Address: www.ewc.edu/athletics Series Record: Armstrong 8-1

Last Meeting: Armstrong 70-58 (11/30/10)





ARMSTRONG WOMEN'S BASKETBALL MEDIA SERVICES

The Office of Sports Communications at Armstrong Atlantic State University thank you for your interest in Armstrong women's basketball. Should you need any further assistance in covering the Pirates during the 2011-12 season, please do not hesitate to contact us:

Office of Sports Communications Armstrong Atlantic State University Chad Jackson, Director 11935 Abercorn Street Savannah, GA 31419 Phone: (912) 344-3114 Fax: (912) 344-3422

email: Chad.Jackson@armstrong.edu

Thanks again for your coverage of the Pirates throughout the season.

Ch

Chad Jackson
Director of Sports Communications

MEDIA CREDENTIALS

Media credentials for photo and press are not needed, however seating on press row is limited. Requests for press row seating must be made in advance to Director of Sports Communications Chad Jackson via fax, email or phone at least two (2) days prior to each contest.

RADIO BROADCASTS

Opposing teams wishing to broadcast from Alumni Arena at the Armstrong Sports Center are welcome, however lines are limited. If you are planning on broadcasting an upcoming game, please contact Chad Jackson at least two (2) days prior to your contest.

PRE-GAME INTERVIEWS

Requests for interviews with Armstrong Atlantic State University players and coaches should be directed to Director of Sports Communications Chad Jackson. Arrangements will be made for players to call media members if a phone interview is requested - it is Armstrong Athletic Department policy not to publicize student-athlete's home phone numbers.

GAME SERVICES

The Office of Sports Communications staff will furnish media representatives with game programs, pregame notes and statistics, in addition to halftime and final game statistics and play-by-play.



PRESS AREA

The designated press area for Alumni Arena at the Armstrong Sports Center are on either side of the court. Seats are marked prior to each game and we ask that members of the media adhere to seating arrangements during the contest. Photo areas are at the baseline of either basket, but not directly behind the basket. The balconies above each basket are also acces-

sible for photographers - an elevator is located at the southeast corner of the Arena.

Two press row phone lines are available for media members or visiting radio broadcasters. The numbers are (912) 927-1384 and (912) 927-1429. Wireless internet is also available with prior notice.

POST-GAME INTERVIEWS

The Armstrong Atlantic State University women's basketball locker rooms are closed to the media. Head coach Matt Schmidt and requested players will be brought out for postgame interviews following a 10-minute cooling off period.

ARMSTRONG LOCAL MEDIA COVERAGE

Print:

Savannah Morning News Beat Writer: Nathan Dominitz Phone: (912) 652-0350

Fax: (912) 525-0796

The Inkwell

Armstrong Campus Newspaper

Phone: (912) 344-3252 Fax: (912) 344-3475

Broadcast:

WSAV-TV 3 (NBC) Sports Director: Ken Slats Phone: (912) 644-6842 WTOC-TV 11 (CBS)

Sports Director: Rick Snow and Ken Griner

Phone: (912) 234-1111

WJCL-TV 22 (ABC) / WTGS-TV 28 (Fox)

Sports Director: Frank Sulkowski and Allen Kinzly

Phone: (912) 921-2222





2010-11 SEASON REVIEW



The Armstrong Atlantic State University women's basketball squad finished the 2010-11 season with an 8-18 overall record and a 4-14 record in Peach Belt Conference play.

The Lady Pirates opened the season with a 56-47 region win over Converse, and also knocked off Allen and Edward Waters before opening the Peach Belt Conference campaign with a 77-73 win over Augusta State, holding the Lady Jaguars scoreless over the last two minutes of the contest to secure the victory.

Armstrong picked up conference wins over Flagler and swept the season series from Augusta State, then came up with a thrilling 55-48 overtime win at North Georgia on Jan. 29 as a Mauri Wells open layup with 3.5 seconds left pushed the game into overtime, then the Pirates hit two three-pointers in overtime to pull away for the key road win.

Senior Arpine Amirkhanyan, Armstrong's lone senior for

2010-11, earned PBC Player of the Week honors on Dec. 6 for averaging 22 points and 12.5 rebounds in a pair of wins that week. She finished the season ranking 12th in the Peach Belt Conference in scoring, averaging 12.3 points



ARMSTRONG SENIOR FORWARD ARPINE AMIRKHANYAN AVERAGED 12,3 PPG AND 9.0 RPG IN 2011-12, EARNING PBC PLAYER OF THE WEEK HONORS ON DEC. 6.

per game, while ranking fourth in the Peach Belt Conference in rebounding, averaging 9.0 boards per game. She also ranked among the league's leaders in field goal percentage (.456), free throw percentage (.808) and also earned Peach Belt Conference All-Academic team honors.

In her two seasons with the Pirates, Amirkhanyan hit 78.9 percent of her free throws (164of-208), setting a new career free throw percentage record for Armstrong women's basketball.

Freshman Mauri Wells had an outstanding debut season, ranking third in the league in rebounding (9.7 rpg) while also averaging 11.9 points per game, ranking 16th, and shooting .481 from the floor, eighth-best in the league. She also notched 12 double-doubles during her first season as a Pirate.

Junior point guard Jazmin Walker ranked second in the Peach Belt Conference in minutes played per game and

averaged 12.0 points per game and 3.42 assists per game, ranking 12th and 14th in the league, respectively. Freshman Ashley Slade led the Peach Belt Conference in free throw percentage at .870, as well as ranking second in the league

in three-point percentage at .402.

As a team, the Pirates ranked second in the league in rebounding, averaging 41.7 boards per game, while also ranking second in rebounding margin at +4.2. Armstrong also ranked fifth in the league in scoring offensive, averaging 64.3 points per contest.



FRESHMAN MAURI WELLS (FAR LEFT) RANKED THIRD IN THE PBC IN REBOUNDING AS A TRUE FRESHMAN, AVERAGING 9.7 BOARDS PER GAME, FRESHMAN ASHLEY SLADE (LEFT) LED THE PBC IN FREE THROW PERCENTAGE AND RANKED SECOND IN THREE-POINT PERCENTAGE.



2010-11 RESULTS AND STATISTICS

2010-11 ARMSTRONG ATLANTIC STATE GAME RESULTS OVERALL: 8-18 • HOME: 5-9 • AWAY: 3-8 • NEUTRAL: O-1 • PBC: 4-14

DATE	OPPONENT	SCORE	HIGH SCORER	HIGH REBOUNDER
11/12/10	at Converse	W 56-47	Jazmin Walker (17)	Mauri Wells (10)
11/15/10	ALLEN	W 72-47	Amirkhanyan and Long (16)	Mauri Wells (8)
11/19/10	@ at Saint Leo	L 67-63	Arpine Amirkhanyan (20)	Arpine Amirkhanyan (10)
11/20/11	@ vs. Florida Southern	L 65-82	Jazmin Walker (14)	Arpine Amirkhanyan (10)
11/30/10	EDWARD WATERS	W 70-58	Mauri Wells (17)	Arpine Amirkhanyan (14)
12/4/10	* AUGUSTA STATE	W 77-73	Arpine Amirkhanyan (30)	Arpine Amirkhanyan (11)
12/14/10	COLUMBIA (SC)	W 95-59	Long and Walker (21)	Mauri Wells (14)
12/17/10	% MOUNT OLIVE	L 66-86	Brooke Long (24)	Wells and Amirkhanyan (13)
12/18/10	% ANDERSON (SC)	L 61-70	Jazmin Walker (20)	Arpine Amirkhanyan (17)
1/3/11	* FLAGLER	W 70-67	Amirkhanyan and Wells (21)	Mauri Wells (13)
1/8/11	* at USC Aiken	L 91-61	Arpine Amirkhanyan (20)	Arpine Amirkhanyan (11)
1/12/11	* at Augusta State	W 74-52	Ashley Slade (17)	Wells and Mitchell (10)
1/15/11	* at Georgia College	L 70-57	Arpine Amirkhanyan (17)	Morgan Mitchell (10)
1/17/11	* at Montevallo	L 78-63	Arpine Amirkhanyan (19)	Mauri Wells (9)
1/19/11	* LANDER	L 88-71	Walker and Wells (17)	Arpine Amirkhanyan (8)
1/22/11	* UNC PEMBROKE	L 87-56	Ashley Slade (13)	Mauri Wells (10)
1/26/11	* CLAYTON STATE	L 87-65	Jazmin Walker (18)	Arpine Amirkhanyan (12)
1/29/11	* at North Georgia	W 55-48 ot	Mauri Wells (15)	Mauri Wells (13)
2/2/11	* at Flagler	L 66-52	Mauri Wells (14)	Mauri Wells (15)
2/5/11	* FRANCIS MARION	L 75-70	Wells and Slade (18)	Mauri Wells (15)
2/7/11	* at Lander	L 113-81	Amirkhanyan and Wells (15)	Mauri Wells (11)
2/10/11	* GEORGIA SOUTHWESTERN	L71-47	Arpine Amirkhanyan (15)	Mauri Wells (15)
2/12/11	* COLUMBUS STATE	L 67-50	Jazmin Walker (17)	Arpine Amirkhanyan (13)
2/19/11	* USC AIKEN	L 73-65	Jazmin Walker (20)	Arpine Amirkhanyan (12)
2/23/11	* at UNC Pembroke	L 82-53	Ashley Slade (18)	Mauri Wells (11)
2/26/11	* at Francis Marion	L 56-98	Walker and Wells (15)	Walker and Wells (7)

^{* -} Peach Belt Conference Games

2010-II PIRATE CUMULATIVE STATISTICS

Player	GP/GS	MIN	FG-FGA	PCT	3PMG-3PA	PCT	FT-FTA	PCT	OR-DR-TR	RPG	TP	PPG	AST	то	BS	ST
Arpine Amirkhanya	n 26/26	796	110-241	.456	20-51	.392	80-99	.808	89-145-234	9.0	320	12.3	47	90	12	19
Jazmin Walker	26/26	918	110-294	.374	4-36	.111	89-173	.514	28-77-105	4.0	313	12.0	89	145	4	47
Mauri Wells	26/23	804	112-233	.481	10-28	.357	75-101	.473	94-159-253	9.7	309	11.9	24	72	19	25
Brooke Long	25/12	629	67-227	.295	38-140	.271	45-67	.672	10-36-46	1.8	217	8.7	40	90	4	18
Ashley Slade	20/18	505	49-133	.368	33-82	.402	40-46	.870	15-42-57	2.9	171	8.6	32	33	2	12
Stephanie Wheeler	6/0	75	9-20	.450	3-11	.273	11-13	.846	5-11-16	2.7	32	5.3	8	17	0	4
Marissa Rimbert	26/3	450	55-129	.426	0-0	.000	21-43	.488	40-59-99	3.8	131	5.0	12	33	14	8
Brittany Reddy	9/2	147	11-44	.250	1-10	.100	11-18	.611	8-17-25	2.8	34	3.8	11	19	0	2
Briana McFarland	22/2	231	24-69	.348	0-4	.000	8-10	.800	10-15-25	1.1	56	2.5	16	22	1	12
Morgan Mitchell	20/18	527	18-38	.474	7-18	.389	1-2	.500	17-54-71	3.6	44	2.2	46	59	3	23
Danielle Zuercher	16/0	114	12-40	.300	5-19	.263	5-11	.455	11-11-22	2.1	34	2.1	5	9	2	2
Skye Rogers	9/0	28	2-7	.286	0-1	.000	6-6	1.000	4-6-10	1.1	10	1.1	2	3	2	0
TOTALS	26	5224	579-1475	.393	121-400	.303	392-589	.666	384-700-1084	41.7	1671	64.3	332	598	63	172



^{@ - 2010} Saint Leo Sleep Inn Classic % - 2010 Hampton Inn & Suites Fall Finals Classic

2010-11 PLAYER AND TEAM HIGHS



2010-2011 PLAYER HIGHS

POINTS	30	Arpine Amirkhanyan vs. Augusta State (12-4-10)
FIELD GOALS MADE	10	Jazmin Walker vs. Columbia (SC) (12-14-10)
	10	Arpine Amirkhanyan vs. Augusta State (12-4-10)
FIELD GOALS ATTEMPTED	20	Jazmin Walker vs. Columbus State (2-12-11) & vs. Anderson (SC) (12-18-10)
3 PT FG MADE	7	Brooke Long vs. Mount Olive (12-17-10)
3 PT FG ATTEMPTS	15	Brooke Long vs. Mount Olive (12-17-10)
FREE THROWS MADE	9	Mauri Wells at Georgia College (1-15-11)
FREE THROW ATT	14	Jazmin Walker at Lander (2-7-11) & vs. Flagler (1-3-11)
REBOUNDS	17	Arpine Amirkhanyan vs. Anderson (SC) (12-18-10)
ASSISTS	6	Jazmin Walker vs. Mount Olive (12-17-10) & vs. Columbia (SC) (12-14-10)
STEALS	5	Jazmin Walker vs. Ga. Southwestern (2-10-11) & vs. Augusta State (12-4-10)
BLOCKED SHOTS	3	Marissa Rimbert & Lindsey Hill at Columbus State (2-13-10)
TURNOVERS	10	Three with 10

2010-2011 TEAM HIGHS

Armstrong Atlantic State				
POINTS	95	Columbia (SC)	12-14-10	Armstrong 95-59
FIELD GOALS MADE	38	Columbia (SC)	12-14-10	Armstrong 95-59
FIELD GOAL ATTEMPTS	72	Anderson (SC)	12-18-10	Anderson 70-61
FIELD GOAL PERCENTAGE	.543	Columbia (SC)	12-14-10	Armstrong 95-59
3 PT FIELD GOALS MADE	8	USC Aiken	2-19-11	USC Aiken 73-65
3 PT FG ATTEMPTS	28	at North Georgia	1-29-11	Armstrong 55-48 ot
3 PT FG PERCENTAGE	.533	USC Aiken	2-19-11	USC Aiken 73-65
FREE THROWS MADE	24	Allen	11-15-10	Armstrong 72-47
FREE THROW ATTEMPTS	34	Edward Waters	11-30-10	Armstrong 70-58
	34	at Lander	2-7-11	Lander 113-81
FREE THROW PERCENTAGE	.842	at Saint Leo	11-19-10	Saint Leo 67-63
REBOUNDS	54	Edward Waters	11-30-10	Armstrong 70-58
ASSISTS	20	Columbia (SC)	12-14-10	Armstrong 95-59
STEALS	15	Allen	11-15-10	Armstrong 72-47
BLOCKED SHOTS	6	Lander	1-19-11	Lander 88-71
TURNOVERS	34	Clayton State	1-26-11	Clayton State 87-65
FOULS	23	at Converse	11-12-10	Armstrong 56-47
OPPONENTS				
OPPONENTS POINTS	113	Lander	2-7-11	Lander 113-81
OPPONENTS POINTSFIELD GOALS MADE	113 40	Lander Lander	2-7-11 2-7-11	Lander 113-81 Lander 113-81
POINTS		Lander		Lander 113-81
POINTSFIELD GOALS MADEFIELD GOAL ATTEMPTS	40		2-7-11	
POINTS FIELD GOALS MADE	40 76	Lander Clayton State	2-7-11 1-26-11	Lander 113-81 Clayton State 87-65
POINTS FIELD GOALS MADE FIELD GOAL ATTEMPTS FIELD GOAL PERCENTAGE	40 76 .533	Lander Clayton State Lander	2-7-11 1-26-11 2-7-11	Lander 113-81 Clayton State 87-65 Lander 113-81
POINTS FIELD GOALS MADE FIELD GOAL ATTEMPTS FIELD GOAL PERCENTAGE 3 PT FIELD GOALS MADE	40 76 .533 15	Lander Clayton State Lander Mount Olive	2-7-11 1-26-11 2-7-11 12-17-10	Lander 113-81 Clayton State 87-65 Lander 113-81 Mount Olive 86-66
POINTS FIELD GOALS MADE FIELD GOAL ATTEMPTS FIELD GOAL PERCENTAGE 3 PT FIELD GOALS MADE 3 PT FG ATTEMPTS	40 76 .533 15 31	Lander Clayton State Lander Mount Olive Mount Olive	2-7-11 1-26-11 2-7-11 12-17-10 12-17-10	Lander 113-81 Clayton State 87-65 Lander 113-81 Mount Olive 86-66 Mount Olive 86-66
POINTS	40 76 .533 15 31 .545	Lander Clayton State Lander Mount Olive Mount Olive Saint Leo	2-7-11 1-26-11 2-7-11 12-17-10 12-17-10 11-19-10	Lander 113-81 Clayton State 87-65 Lander 113-81 Mount Olive 86-66 Mount Olive 86-66 Saint Leo 67-63
POINTS	40 76 .533 15 31 .545 21	Lander Clayton State Lander Mount Olive Mount Olive Saint Leo Anderson (SC)	2-7-11 1-26-11 2-7-11 12-17-10 12-17-10 11-19-10 12-18-10	Lander 113-81 Clayton State 87-65 Lander 113-81 Mount Olive 86-66 Mount Olive 86-66 Saint Leo 67-63 Anderson 70-61
POINTS	40 76 .533 15 31 .545 21 30	Lander Clayton State Lander Mount Olive Mount Olive Saint Leo Anderson (SC) Francis Marion	2-7-11 1-26-11 2-7-11 12-17-10 12-17-10 11-19-10 12-18-10 2-5-11	Lander 113-81 Clayton State 87-65 Lander 113-81 Mount Olive 86-66 Mount Olive 86-66 Saint Leo 67-63 Anderson 70-61 FMU 75-70
POINTS	40 76 .533 15 31 .545 21 30 .941	Lander Clayton State Lander Mount Olive Mount Olive Saint Leo Anderson (SC) Francis Marion at USC Aiken	2-7-11 1-26-11 2-7-11 12-17-10 12-17-10 11-19-10 12-18-10 2-5-11 1-8-11	Lander 113-81 Clayton State 87-65 Lander 113-81 Mount Olive 86-66 Mount Olive 86-66 Saint Leo 67-63 Anderson 70-61 FMU 75-70 USCA 91-61
POINTS	40 76 .533 15 31 .545 21 30 .941 49	Lander Clayton State Lander Mount Olive Mount Olive Saint Leo Anderson (SC) Francis Marion at USC Aiken Columbus State	2-7-11 1-26-11 2-7-11 12-17-10 12-17-10 11-19-10 12-18-10 2-5-11 1-8-11 2-12-11	Lander 113-81 Clayton State 87-65 Lander 113-81 Mount Olive 86-66 Mount Olive 86-66 Saint Leo 67-63 Anderson 70-61 FMU 75-70 USCA 91-61 CSU 67-50
POINTS	40 76 .533 15 31 .545 21 30 .941 49 28	Lander Clayton State Lander Mount Olive Mount Olive Saint Leo Anderson (SC) Francis Marion at USC Aiken Columbus State Lander	2-7-11 1-26-11 2-7-11 12-17-10 12-17-10 11-19-10 12-18-10 2-5-11 1-8-11 2-12-11 2-7-11	Lander 113-81 Clayton State 87-65 Lander 113-81 Mount Olive 86-66 Mount Olive 86-66 Saint Leo 67-63 Anderson 70-61 FMU 75-70 USCA 91-61 CSU 67-50 Lander 113-81
POINTS	40 76 .533 15 31 .545 21 30 .941 49 28 24 7	Lander Clayton State Lander Mount Olive Mount Olive Saint Leo Anderson (SC) Francis Marion at USC Aiken Columbus State Lander Clayton State	2-7-11 1-26-11 2-7-11 12-17-10 12-17-10 11-19-10 12-18-10 2-5-11 1-8-11 2-12-11 2-7-11 1-26-11	Lander 113-81 Clayton State 87-65 Lander 113-81 Mount Olive 86-66 Mount Olive 86-66 Saint Leo 67-63 Anderson 70-61 FMU 75-70 USCA 91-61 CSU 67-50 Lander 113-81 Clayton State 87-65
POINTS	40 76 .533 15 31 .545 21 30 .941 49 28 24 7 7	Lander Clayton State Lander Mount Olive Mount Olive Saint Leo Anderson (SC) Francis Marion at USC Aiken Columbus State Lander Clayton State vs. Florida Southern	2-7-11 1-26-11 2-7-11 12-17-10 12-17-10 11-19-10 12-18-10 2-5-11 1-8-11 2-12-11 2-7-11 1-26-11 11-20-11	Lander 113-81 Clayton State 87-65 Lander 113-81 Mount Olive 86-66 Mount Olive 86-66 Saint Leo 67-63 Anderson 70-61 FMU 75-70 USCA 91-61 CSU 67-50 Lander 113-81 Clayton State 87-65 FSC 82-65
POINTS	40 76 .533 15 31 .545 21 30 .941 49 28 24 7	Lander Clayton State Lander Mount Olive Mount Olive Saint Leo Anderson (SC) Francis Marion at USC Aiken Columbus State Lander Clayton State vs. Florida Southern Clayton State	2-7-11 1-26-11 2-7-11 12-17-10 12-17-10 11-19-10 12-18-10 2-5-11 1-8-11 2-12-11 2-7-11 1-26-11 11-20-11	Lander 113-81 Clayton State 87-65 Lander 113-81 Mount Olive 86-66 Mount Olive 86-66 Saint Leo 67-63 Anderson 70-61 FMU 75-70 USCA 91-61 CSU 67-50 Lander 113-81 Clayton State 87-65 FSC 82-65 Clayton State 87-65

THE PEACH BELT CONFERENCE

Entering its 22nd year of existence in 2011-12, the Peach Belt Conference has become one of the elite Division II conferences in the nation. Since its inception in 1990-91, the Peach Belt has developed a consistent history of excellence which continues to this day with 30 national championships and 27 national finalists.

Starting with only two championships in 1991, in men's and women's basketball, the conference has expanded to 13 championship sports with the addition of women's golf in the fall of 2009.

The conference traces its roots back to November of 1988 when 11 schools first met in Greenville, S.C. to form a Division II conference. Following a second meeting on Dec. 3, 1989, five of those 11 schools, plus two others, formed the Peach Belt and begin play in fall 1990.

The Peach Belt was less than a year old before capturing a national championship. The Columbus State golf team took the honor by winning the 1992 national crown, the first of three golf championships the Cougars own. One year later, the Lander men's tennis team began their record-breaking run of eight straight national titles, the first PBC dynasty. Since then, USCA men's golf has won three straight national titles from 2004-06 while Armstrong women's tennis has captured four titles overall.

The 2010-11 season was one of the most memorable the league has ever had. Clayton State became the first PBC women's basketball team to capture a national championship. The Columbus State men's tennis team reached the national semifinals while the Clayton State and Armstrong Atlantic State women's tennis teams also played in the national semifinals. The North Georgia softball team made an unprecedented third straight appearance in the NCAA Women's College World Series, while Columbus State's Meshack Koyiaki registered a runner-up finish at the Men's Cross Country National Championships. In all, 46 Peach Belt teams made appearances in the NCAA postseason, including seven men's tennis teams and six each in the sports of men's golf and women's tennis.

The seven charter members of the conference were Armstrong Atlantic State University, Columbus State University, Francis Marion University, Georgia College & State University, Lander University, USC Aiken and USC Upstate. The



name Peach Belt Athletic Conference was adopted in January of 1990 and modified to Peach Belt Conference in May of 2000.

Augusta State joined the conference in 1991 and UNC Pembroke became the ninth member on July 1, 1992. They were followed by Kennesaw State University on July 1, 1994, Clayton State University on July 1, 1995 and the University of North Florida on July 1, 1997. Kennesaw State and North Florida departed for the Division I ranks in 2005, USC Upstate did the same in 2007, and the conference welcomed in North Georgia College & State University in 2005 and Georgia Southwestern State University in 2006. In 2009-10, the Peach Belt expanded to 13 members, the most the league has ever had, with the additions of Montevallo and Flagler. The two schools also returned a league presence to Florida and broke new ground in Alabama.

David Brunk was named the second PBC commissioner in May of 2007. Brunk replaced Marvin Vanover, who was the first PBC commissioner from 1991 to 2007. Brunk is charged with continuing the strong growth of the conference as its second era begins.

Dr. Kendall Blanchard, president of Georgia Southwestern State University, began the second of his two-year term as the league president in July of 2011.

The conference currently holds championships in 13 sports, six for men and seven for women. They are men's and women's cross country, men's and women's soccer, volleyball, men's and women's basketball, men's and women's tennis, baseball, softball and men's and women's golf.

PEACH BELT CONFERENCE 30 NATIONAL CHAMPIONSHIPS

BASEBALL

Kennesaw State (1994, 1996) Columbus State (2002)

MEN'S BASKETBALL

Kennesaw State (2003-04)

MEN'S GOLF

Columbus State (1992, 1994, 1997) Francis Marion (2003) USC Aiken (2004, 2005, 2006)

MEN'S TENNIS

Lander (1991-2000) Armstrong (2008-09)

WOMEN'S BASKETBALL

Clayton State (2010-11)

WOMEN'S SOCCER

Kennesaw State (2003)

WOMEN'S TENNIS

Armstrong (1995-96, 2005, 2008-10)

SOFTBALL

Kennesaw State (1995, 1996)

PBC QUICK FACTS

ADDRESS: 503 Blackburn Drive Martinez, GA 30907 FOUNDED: December 3, 1989 PHONE NUMBER: (706) 860-8499 FAX NUMBER: (706) 650-8113 WEBSITE: www.peachbelt.com

COMMISSIONER: David Brunk
MEDIA RELATIONS: Ken Gerlinger
COMPLIANCE: Diana Kling
OPERATIONS: Carl Segura





2010-11 PEACH BELT CONFERENCE FINAL STANDINGS



EAST DIVISION			
SCHOOL	PBC GAMES	DIVISION GAMES	ALL GAMES
Lander	16-2 .889	11-1 .917	29-4 .879
USC Aiken	16-2 .889	11-1 .917	27-6 .818
Francis Marion	11-7 .611	7-5 .583	18-10 .643
UNC Pembroke	8-10 .444	6-6 .500	12-15 .444
Armstrong	4-14 .222	3-9 .250	8-18 .308
Flagler	3-15 .167	3-9 .250	6-20 .231
Augusta State	2-16 .111	1-8 .111	8-18 .308
WEST DIVISION			
SCHOOL	PBC GAMES	DIVISION GAMES	ALL GAMES
Clayton State	17-0 1.000	10-0 1.000	35-1 .972
Georgia College	11-6 .547	7-3 .700	22-7 .759
Columbus State	8-9 .471	4-6 .400	15-12 .556
Montevallo	6-11 .353	4-6 .400	15-13 .536
North Georgia	6-11 .353	3-7 .300	12-14 .462
Georgia Southwestern	4-11 .267	1-8 .111	10-17 .370

2010-11 PBC STATISTICAL LEADERS

SCORING						
PLAYER (TEAM)	G	FG	3FG	FT	PTS	PPG
1. Chimere Jordan (GC)	29	229	51	122	631	21.8
2. Shannon Singleton-Bates (FMU)	27	197	32	102	528	19.6
3. Shannon McKever (Lander)	31	225	0	83	533	17.2
4. Janyce Ealey (NGA)	24	131	8	105	375	15.6
5. Teshymia Tillman (Clayton)	36	226	29	66	547	15.2
6. Courtney Mealing (FMU)	28	157	58	45	417	14.9
7. JaToya Kemp (UNCP)	24	113	0	112	338	14.1
8. Lindsey Moss (NGA)	28	115	48	112	390	13.9
9. Dominique Gilbert (CSU)	27	152	0	68	372	13.8
10. Dominique Huffin (GC)	29	124	65	45	358	12.3

REBOUNDING	
PLAYER (TEAM)	RPC
1. Gilbert (CSU)	10.0
2. McKever (Lander)	9.8
3. Wells (Armstrong)	9.7
4. Amirkhanyan (Armstrong)	9.0
5. Duhart (GSW)	8.7
6. Jordan (GC)	8.3
7. Ealey (NGA)	0.8
8. Moss (NGA)	7.9
9. Butler (Lander)	7.6
10. Colbert (FMU)	7.2

3-POINT PERCENTAGE	
PLAYER (TEAM)	3PT%
1. Hall (Clayton)	.432
2. Slade (Armstrong)	.402
3. Bivins (GSW)	.400
4. Judge (Lander)	.399
5. Pinkney (USCA)	.398
6. Mealing (FMU)	.382

ASSISTS

PLAYER (TEAM)	APC
1. Boykin (GC)	4.79
2. Holt (CSU)	4.48
3. Colbert (FMU)	4.37
4. Woodard (Clayton)	4.22
5. Robbins (Lander)	4.20
6. Mann (FMU)	4.19

FREE THROW PERCEN	TAGE
PLAYER (TEAM)	FT%
1. Slade (Armstrong)	.870
2. Moss (NGA)	.848
3. Amirkhanyan (Armstrong	3).808
4. Jordan (GC)	.792
5. Ealey (NGA)	.766
6. Lyons (Lander)	.754

2010-11 ALL-PEACH BELT TEAM

FIRST TEAM

Chimere Jordan, Georgia College Tenisha Woodard, Clayton State Teshymia Tillman, Clayton State Shannon Singleton-Bates, Francis Marion Shannon McKever, Lander

SECOND TEAM

Hannah DeGraffinreed, USC Aiken Dominique Gilbert, Columbus State Dominique Huffin, Georgia College JaToya Kemp, UNC Pembroke Lindsey Moss, North Georgia

THIRD TEAM

Janyce Ealey, North Georgia Robin Colbert, Francis Marion Kayla Harris, USC Aiken Jasmine Judge, Lander Courtney Mealing, Francis Marion

PLAYER OF THE YEAR, Shannon McKever, Lander DEFENSIVE PLAYER OF THE YEAR, Tanisha Woodard, Clayton FRESHMAN OF THE YEAR, Kayla Harris, USC Aiken COACH OF THE YEAR, Dennis Cox, Clayton

2010-11 PLAYERS OF THE WEEK

Nov. 22	Shannon McKever	Lander
Nov. 29	Janyce Ealey	North Georgia
Dec. 6	Arpine Amirkhanyan	Armstrong
	Blaire Egardo	Augusta State
Dec. 20	Dominique Gilbert	Columbus State
Jan. 3	JaToya Kemp	UNC Pembroke
Jan. 10	Robin Colbert	Francis Marion
Jan. 17	Shannon McKever	Lander
Jan. 24	Chimere Jordan	Georgia College
Jan. 31	Dominique Gilbert	Columbus State
Feb. 7	Chimere Jordan	Georgia College
Feb. 14	Teshymia Tillman	Clayton State
Feb. 21	Shannon McKever	Lander
Feb 28	Chimere Iordan	Georgia College





PEACH BELT CONFERENCE YEAR-BY-YEAR

1000 1001	1001 1005	1007 1007
1990-1991	1991-1992	1992-1993
TEAM PBC YEAR 1. USCA 9-3 24-6 2. USCS 7-5 18-10 GC 7-5 18-11 4. ASC 5-7 10-14 Lander 5-7 20-8 FMU 5-7 17-12 7. Columbus 3-9 8-17 PLAYER OF THE YEAR Tisha England, USCA Tisha England, USCA USCS COACH OF THE YEAR Tammy Holder, USCS SECOND TEAM ALL-PBC Angelina Tate, USCA Bernadette Hill, GC Toni Bell-Yon, ASC Melissa Lewis, Lander Mary Jackson, FMU	TEAM PBC YEAR 1. Augusta 12-2 23-6 GC 12-2 22-7 3. USCA 9-5 18-11 4. FMU 6-8 18-12 5. ASC 5-9 14-13 USCS 5-9 12-16 7. Columbus 4-10 10-16 8. Lander 3-11 13-15 ROOKJE OF THE YEAR Yolanda Oliver, ASC PLAYER OF THE YEAR Renee Rice, ASC COACH OF THE YEAR Lowell Barnhart, AC SECOND TEAM ALL-PBC Allison Barry, GC Tracey Strange, AC Kay Sanders, AC Angie Davis, CC Robin Edwards, AC Fenissa Rice, FMU	TEAM PBC YEAR 1. USCS * 16-0 28-3 2. Augusta 14-2 24-5 3. ASC 10-6 16-10 4. GC 8-8 17-11 5. Lander 7-9 11-16 6. Columbus 6-10 12-15 7. Pembroke 5-11 10-17 8. FMU 3-13 11-17 9. USCA 3-13 8-18 Kennesaw 0-0 19-11 * NCAA participant ROOKIE OF THE YEAR April Haskins, CC PLAYER OF THE YEAR Deedra Howard, USCS COACH OF THE YEAR Peggy Sells, USCS COACH OF THE YEAR Peggy Sells, USCS
1993-1994	1994-1995	1995-1996
TEAM PBC YEAR 1. USCS * 15-1 27-4 2. Columbus 12-4 20-9 3. ASC 11-5 17-9 4. Augusta 9-7 16-11 5. GC 8-8 16-12 USCA 8-8 15-12 7. Pembroke 4-12 6-19 8. Lander 3-13 9-18 9. FMU 2-14 6-21 Kennesaw 0-0 18-11 * NCAA participant ROOKJE OF THE YEAR Meredith Sisson, USCS PLAYER OF THE YEAR Valerie Scott, USCS COACH OF THE YEAR Jay Sparks, CC Paula Blackwell, USCS Paula Blackwell, USCS	TEAM PBC YEAR 1. USCS* 14-4 25-6 Augusta 14-4 19-9 Columbus 14-4 21-7 4. Kennesaw 12-6 15-12 5. FMU 8-10 11-15 6. ASC 8-10 12-17 7. USCA 7-11 12-15 GC 7-11 11-17 9. Pembroke 5-13 8-18 10. Lander 1-17 4-22 * NCAA participant ROOKJE OF THE YEAR Lawanna Monday, AC PLAYER OF THE YEAR Dwanna Gardner, AC COACH OF THE YEAR Lowell Barnhart, AC COACH OF THE YEAR Lowell Barnhart, AC COACH OF THE YEAR Lowell Barnhart, AC Faye Wright, LU	TEAM PBC YEAR 1. GC* 14-4 21-9 2. FMU 13-5 18-9 3. KSC 12-6 17-12 4. Augusta 11-7 19-9 5. USCS 10-8 14-13 6. Pembroke 9-9 15-12 Columbus 9-9 13-15 8. ASC 7-11 9-18 9. Lander 3-15 9-15 10. USCA 2-16 3-23 Clayton 0-0 13-15 * NCAA participant ROOKJE OF THE YEAR Carrie Long, CC PLAYER OF THE YEAR Sarah McAllister, KSC COACH OF THE YEAR Wes Moore, FMU TEAM 21-9 FIRST TEAM ALL-PBC Hayley Lystlund, AC Kisha Conway, FMU Andrea Cox, PSC Alicia Wilson, GC Sarah McAllister, KSC Lawanna Monday, AC Christy Walker, GC Rachel Garner, PSC Heather Abrams, USCS Jennifer Puckett, FMU Christa Vaughan, ASC Faye Wright, LU
1996-1997	<u> </u>	1998-1999
TEAM PBC YEAR 1. KSU* 17-1 30-2 2. FMU* 14-4 21-8 3. GCSU* 13-5 23-8 4. CSU 11-7 17-11 5. ASU 10-8 18-9	NORTH TEAM PBC YEAR 1. FMU* 15-1 30-3 2. ASU 9-7 18-10 3. USCS 7-9 14-13 Lander 7-9 12-14 5. USCA 6-10 10-17 6. UNCP 0-16 5-22 SOUTH 1. CSU* 16-0 25-6 2. GCSU 11-5 19-8 3. KSU 10-6 18-10 4. UNF 6-10 11-17 5. Armstrong 5-11 12-16 6. Clayton 4-12 14-15 * NCAA participant FRESHMAN OF THE YEAR Jennifer Brabson, FMU PLAYER OF THE YEAR Jennifer Brabson, FMU COACH OF THE YEAR COACH OF THE YEAR 1. FMU* FIRST TEAM ALL-PBC Dion Thornton, KSU Tocshia Campfield, CSU Chiffonia Adderson, FMU Tamarra Brown, GC&SU Jennifer Brabson, FMU SECOND TEAM ALL-PBC Lawanna Monday, ASU Tracy Davis, GC&SU Janet Chadwick, KSU Christale Spain, USCA Tammy Smith, USCS Cindy Koone, LU	NORTH TEAM PBC YEAR 1. FMU* 16-0 27-3 2. Lander * 11-5 20-10 3. ASU 7-9 13-15 USCA 7-9 16-11 5. USCS 3-13 6-21 6. UNCP 0-16 5-22 SOUTH 1. KSU* 14-2 28-4 2. CSU 12-4 25-7 3. GCSU 9-7 17-11 4. UNF 7-9 18-10 5. Armstrong 6-10 13-15 6. Clayton 4-12 9-18 * NCAA participant FRESHMAN OF THE YEAR Ginnell Curtis, UNCP PLAYER OF THE YEAR Jennifer Brabson, FMU COACH OF THE YEAR COACH OF THE YEAR 1. FMU YEAR FIRST TEAM ALL-PBC FIRST TEAM ALL-PBC FIRST TEAM ALL-PBC Chriftonia Adderson, FMU Justyna Stanioch, KSU Dion Thornton, KSU Christy Wright, FMU SECOND TEAM ALL-PBC Quintina Harris, GC&SU Reagan Housch, CSU Cindy Koone, LU Demetria McClouden, Armstrong



Jay Sparks, CSU

Armstrong

Sheila Rhodes, LU

PEACH BELT CONFERENCE YEAR-BY-YEAR



1999-2000

YEAR

1. FMU* 13-3 25-8 2. Lander * 12-4 22-8 7-9 15-12 3. USCA 5-11 4. ASU 10-15 3-13 5. UNCP 11-15 6. USCS 2-14 5-21

SOUTH

1. KSU* 14-2 25-5 2. CSU* 12-4 28-8 3. UNF 10-6 16-11 4. GCSU 10-6 17-10 5. Clayton 4-12 8-18 6. Armstrong 4-12 * NCAA participant PLAYER OF THE YEAR

Rima Brazenas, KSU COACH OF THE YEAR Phil Stern, USCA

First Team All-PBC

Chiffonia Adderson, FMU

Jennifer Brabson, FMU

Rima Brazenas, KSU

Jackie Entzminger, LU

Amie Kane, KSU

Kinesha Harden, CSU

SECOND TEAM ALL-PBC

Joya Collier, Clayton

Jami Cornwell, USCA

Ginnell Curtis, UNCP

Janell Gerk, USCA

Rosslon Horton, GC&SU

Kamilah Moss, GC&SU

Christy Wright, FMU

FRESHMAN OF THE YEAR

Jami Cornwell, USCA

TEAM PBC 1. USCA 14-2 22-7

2. FMU * 13-3 24-7 3. UNCP 6-10 4. ASU 5-11 5. Lander 2-14 6-17 6. USCS

SOUTH

1. CSU * 32-1 16-0 2. GCSU 11-5 21-7 3. KSU 10-6 19-8 8-8 4. UNF 14-13 5. Armstrong 5-11 10-16 6. Clayton 4-12 6-20 * NCAA participant

CO-PLAYERS OF THE YEAR Kinesha Harden, CSU Amie Kane, KSU

COACH OF THE YEAR Jay Sparks, CSU

2000-2001

YEAR

FIRST TEAM ALL-PBC 14-13 Zandrique Cason, Armstrong 12-15 Jami Cornwell, USCA Kinesha Harden, CSU 2-14 7-19 Amie Kane, KSU

> Shemika Turner, GC&SU Christy Wright, FMU

SECOND TEAM ALL-PBC

Abby Boone, CSU Ginnell Curtis, UNCP Monica Dajksler, KSU Beth Heyer, GC&SU Lashawn Mincey, CSU Julie Szabo, USCA

FRESHMAN OF THE YEAR Kia Manuel, USCS

2001-2002

NORTH TEAM PBC YEAR

1. USCA * 16-3 22-6 2. FMU 12-7 16-11 18-9 3. UNCP 12 - 74. ASU 5-14 10-17 5. USCS 4-15 6-21 6. Lander 1-18 2-25

SOUTH

1. KSU 13-6 17-10 2. UNF 13-6 20-9 3. CSU 12-7 21-11 4. GCSU * 11-8 19-12 5. Clayton 8-11 13-15 6. Armstrong 7-12 11-18 * NCAA participant

PLAYER OF THE YEAR Skye Barber, UNF

FIRST TEAM ALL-PBC Skye Barber, UNF Denisha Ferguson, KSU Ginnell Curtis, UNCP Jami Cornwell, USCA Julie Szabo, USCA

Betsy Foy, GC&SU SECOND TEAM ALL-PBC

Zandrique Cason, Armstrong Jennifer Lance, UNCP Christy Thomas, FMU Mikel Taylor, UNF Catreia Shaw, CC&SU Candace Turner, CSU

FRESHMAN OF THE YEAR

COACH OF THE YEAR Apryl Brown, CC&SU Phil Stern, USC Aiken

2002-2003

NORTH TEAM PBC YEAR

1. ASU * 13-6 19-10 2. USCA 9-10 19-13 3. USCS 7-12 13-15 6-12 12-15 4. Lander 5. FMU 5-14 12-18 6. UNCP 3-16 8-19

SOUTH

1. Armstrong * 17-2 27-4 2. CSU * 17-2 28-4 3. UNF * 20-12 12-7 4. Clayton 10-9 16-11 5. KSU 9-10 16-13 6. GCSU 6-13 13-16 * NCAA participant PLAYER OF THE YEAR

Tishay Lewis, Armstrong

COACH OF THE YEAR Roger Hodge, Armstrong

FIRST TEAM ALL-PBC

Skye Barber, UNF Denisha Ferguson, KSU Sabrina Jones, ASU Tishay Lewis, Armstrong Catreia Shaw, CC&SU Candace Turner, CSU

SECOND TEAM ALL-PBC Jami Cornwell, USCA

Jontell Johnson, FMU Andrea Lee, GC&SU Ebony Orr, UNCP Julie Szabo, USCA Tasha Washington, Armstrong

FRESHMAN OF THE YEAR Yakeeshia Ross, USCS

2003-2004

NORTH TEAM PBC YEAR

1. Lander * 14-2 24-6 2. ASU * 11-5 24-8 3. FMU 7-9 14-13 14-14 4. USCA 6-10 5. USCS 4-12 9-18

6. UNCP 2-14

SOUTH

8-20

1. Armstrong * 12-4 23-8 2. UNF * 12-4 24-6 3. GCSU * 28-6 11-5 4. KSU 10-6 19-10 5. CSU 5-11 11-17 6. Clayton 2-14 10-18 * NCAA participant PLAYER OF THE YEAR Denisha Ferguson, KSU

COACH OF THE YEAR Jonathan Norton, Lander

FIRST TEAM ALL-PBC Skye Barber, UNF Denisha Ferguson, KSU Tracy Jacobs, Lander Antionette Long, GC&SU Latia Love, GC&SU

Tasha Washington, Armstrong

SECOND TEAM ALL-PBC Natasha Hemphill, Lander Alshaa' Hodges, ASU Vandy Noldon, Armstrong Latisha Perry, UNF Natasha Stotler, UNCP Ernesia Wideman, ASU

FRESHMAN OF THE YEAR Kaneetha Gordon, Armstrong

2004-2005

NORTH TEAM PBC YEAR

1. UNCP 10-6 18-10 2. USCA * 9-7 19-3 3. ASU 8-8 14-14 7-9 4. FMU 11-17 Upstate 7-9 14-14 Lander 7-9 14-15

SOUTH 1. Clayton *13-3 25-7 2. CSU * 12-4 21-10 3. GCSU 9-7 18-10 4. KSU 8-8 18-12 5. UNF 6-10 13-16 6. Armstrong 7-9 17-13 * NCAA participant PLAYER OF THE YEAR

Danielle Richardson, UNCP COACH OF THE YEAR

John Haskins, UNCP

FIRST TEAM ALL-PBC Lindsay Bartholf, UNCP Shavonder Clarke, KSU Lucia Heston, CSU Jamika Hindsman, CSU Kasey Mills, USCA Danielle Richardson, UNCP

SECOND TEAM ALL-PBC Shelcey Harp, Clayton Kirsti Jones, GCSU Jasmine Patterson, Clayton Yakeeshia Ross, Upstate Creshenda Singletary, FMU Jacquay White, Lander

FRESHMAN OF THE YEAR Creshenda Singletary, FMU

2005-2006

TEAM PBC YEAR **NGCSU** 19-1 23-4

25-6 Clayton* 17 - 3Upstate* 12-8 16-14 Armstrong 10-10 15-13 4. UNCP 10-10 15-13 **CSU** 9-11 17-15 **FMU** 9-11 13-16 9-11 GCSU* 17-14 ASU 7-13 13-18 **USCA** 7 - 1311-17 1-19 Lander NCAA participant

PLAYER OF THE YEAR Yakeeshia Ross, USC Upstate

COACH OF THE YEAR Buffie Burson, NGCSU

ALL-PBC HONORS

Shelcey Harp, Clayton Audosha Kelley, Armstrong LaWanna Leon, GCSU Syretha Marble, NGCSU Danielle Moore, FMU Jasmine Patterson, Clayton Yakeeshia Ross, Upstate Natasha Stotler, UNCP Cherwonna Walker, CSU Sharon Wiles, Clayton Katie Williamson, NGCSU

FRESHMAN OF THE YEAR Syretha Marble, NGCSU

2006-2007

NORTH TEAM PBC YEAR 1. USCA 11-5 20-9 2. UNCP 10-6 13-15

3. Lander 9-7 15-13 7-9 4. NGA 12 - 145. Upstate 6-10 11-17 6. FMU 3-15 6-22

SOUTH

1. Clayton *12-4 29-6 2. CSU * 10-6 21-11 3. GCSU * 10-6 22-10 4. ASU 9-7 18-10 5. Armstrong 8-8 15-14 6. GSW 1-15 4-21 * NCAA participant

FRESHMAN OF THE YEAR Syretha Marble, NGCSU

ALL-PBC HONORS Mindy Allee, USCA Marquita Driskell, GCSU Tiara Good, Lander Kaneetha Gordon, Armstrong Megan Huffman, NGA Syretha Marble, NGA Deo Ngulela, ASU Stephanie Ponds, Lander Shantel Ragin, Clayton Natasha Stotler, UNCP Cherwonna Walker, CSU Sharon Wiles, Clayton

PLAYER OF THE YEAR Yakeeshia Ross, USC Upstate

COACH OF THE YEAR Buffie Burson, NGCSU





PEACH BELT CONFERENCE YEAR-BY-YEAR

2007-08	2008-09	2009-10
TEAM PBC YEAR 1. ASU* 13-7 20-10 Clayton*13-7 20-11 FMU* 13-7 21-9 Lander* 13-7 23-12 USCA 13-7 20-8 6. CSU 12-8 17-12 7. Armstrong 11-9 20-11 8. NGA 9-11 17-12 9. GCSU 8-12 13-15 10. UNCP 5-15 10-18 11. GSW 0-20 1-26 * NCAA participant FRESHMAN OF THE YEAR Dominique Huffin, GCSU PLAYER OF THE YEAR Tiara Good, Lander Tiara Good, Lander COACH OF THE YEAR Heather Macy, FMU ALL-PBC LaShonda Chiles, Lander Tiara Good, Lander Tiara Good, Lander Kaneetha Gordon, Armstrong Maria Grimes, CSU Megan Huffman, NGA Meredith Legg, USCA Syretha Marble, NGA Deo Ngulela, ASU Shantel Ragin, Clayton Kourtney Singleton, NGA Brittany Young, FMU	TEAM PBC YEAR 1. FMU* 17-3 27-5 2. Clayton*16-4 26-7 3. Armstrong 12-8 17-11 Lander* 12-8 20-11 USCA* 12-8 22-12 6. GCSU 11-8 16-11 7. CSU 10-10 18-14 8. UNCP 8-12 12-16 9. NGA 5-15 9-20 10. ASU 3-17 5-23 GSW 3-17 8-19 *NCAA participant FRESHMAN OF THE YEAR Ciara Lyons, Lander PLAYER OF THE YEAR Phebe Smith, CSU COACH OF THE YEAR Heather Macy, FMU THIRD TEAM ALL-PBC TaSheba Butler, Lander Jasmine Godwin, ASU JaToya Kemp, UNCP Ciara Lyons, Lander Whitney Randolph, NGA	TEAM PBC YEAR 1. Lander * 17-1 27-4 2. FMU * 16-2 27-5 3. USCA 10-8 15-13 4. UNCP 8-10 14-14 5. Armstrong 6-12 9-17 6. Flagler 3-15 8-19 7. ASU 0-18 1-26 WEST Whitney Randolph, NGA Shannon McKever, Lander Whitney Randolph, NGA Shannon Singleton-Bates, FMU Phebe Smith, CSU 3. CSU 11-6 17-11 Teshymia Tillman, Clayton GSW 7-10 12-16 6. NGA 4-13 9-17 * NCAA participant FRESHMAN OF THE YEAR Janyce Ealey, NGA DEF. PLAYER OF THE YEAR Phebe Smith, CSU COACH OF THE YEAR Kevin Pederson, Lander COACH OF THE YEAR Kevin Pederson, Lander
2010-11	YEAR-BY-YEAR PEACH BELT	CONFERENCE CHAMPIONS

EAST		<u> </u>			
TEAM PBC YEAR 1. Lander * 16-2 29-4	REGULAR SEASON		To	TOURNAMENT	
USC A* 16-2 27-6					
3. FMU 11-7 18-10 4. UNCP 8-10 12-15	1990-91	USC Aiken	1992	Augusta State	
5. Armstrong 4-14 8-18 6. Flagler 3-15 6-20	1991-92	Augusta State	1993	Augusta State	
7. ASU 2-16 8-18		Georgia College	1994	USC Spartanburg	
WEST 1. Clayton *17-0 35-1	1992-93	USC Spartanburg	1995	USC Spartanburg	
2. GC 11-6 22-7	1993-94	USC Spartanburg	1996	Georgia College	
3. CSU 8-9 15-12 4. NGA 6-11 15-13	1994-95	USC Spartanburg	1997	Kennesaw State	
GSW 6-11 12-14		Augusta State	1998	Francis Marion	
Mvallo 6-11 10-17 * NCAA participant		Columbus State	1999	Lander	
FRESHMAN OF THE YEAR	1995-96	Georgia College	2000	Columbus State	
Kayla Harris, USCA	1996-97	Kennesaw State	2001	Columbus State	
DEF. PLAYER OF THE YEAR	1997-98	Columbus State	2002	Georgia College	
Tanisha Woodard, Clayton	1998-99	Francis Marion	2003	Armstrong	
PLAYER OF THE YEAR FIRST TEAM ALL-PBC Chimere Jordan, GC	1999-2000	Kennesaw State	2004	Georgia College	
Shannon McKever, Lander Shannon McKever, Lander	2000-01	Columbus State	2005	Clayton State	
COACH OF THE YEAR Shannon Singleton-Bates, FMU Dennis Cox, Clayton Teshymia Tillman, Clayton	2001-02	USC Aiken	2006	Georgia College	
Tanisha Woodard, Clayton	2002-03	Armstrong	2007	Clayton State	
SECOND TEAM ALL-PBC		Columbus State	2008	Lander	
Hannah DeGraffinreed, USCA Dominique Gilbert, CSU	2003-04	Lander	2009	Lander	
Dominique Huffin, GC	2004-05	Clayton State	2010	Clayton State	
JaToya Kemp, UNCP Lindsey Moss, NGA	2005-06	North Georgia	2011	Georgia College	
THIRD TEAM ALL-PBC Robin Colbert, FMU	2006-07	Clayton State			
	2007-08	Five Teams			
Janyce Ealey, NGA Kayla Harris, USCA	2008-09	Francis Marion			
Jasmine Judge, Lander	2009-10	Lander			
Courtney Mealing, FMU	2010-11	Clayton State			



ARCHITECTS, ENGINEERS & BUSINESS FRIENDS WORKING FOR THE FUTURE OF ARMSTRONG ATLANTIC

COGDELL & MENDRALA ARCHITECTSPC

517 East Congress Street P: 912.234.6318 Savannah, Georgia 31401 F: 912.236.8414



P.O. Box 1119 Lugoff, S.C. 29078-1119

Phone (803) 438-1382 Fax (803) 438-6858

Special Coatings

Wallpaper and Vinyl Wall Covering

Airless Spraying

Sandblasting

Power Washing



Savannah, Georgia 31405 (912) 236-4461 Fax (912) 236-8675 kevin@mccarthyinc.com

Morgan and Yarbrough Company LLC

Protective Relay Testing • Thermographic Heat Scan • Hipot Testing • Breaker & Switchgear Testing



Rudy **LOMONACO**

Director of New Business Development Vice President - IT Professional Assoc. FBI/Infragard Board Member

CISCO SYSTEMS

51 west fairmont avenue savannah georgia 31406 USA t. 912.352.1600x103 f. 912.352.2046 rlomonaco@entresolutions.com

Fiber Optic Installation • Power System Load Study • Power Quality • Metering • High Voltage Termination & Repair • Arc Flash Studies • Relay Coordination Studies • Short Circuit Studies • Auto CAD **GARY YARBROUGH** | Owner Email: gary.yarbrough@comcast.net

P.O. Box 339 Eden, Georgia 31307



Cell: (912) 656-4702 Office: (912) 748-0695 Fax: (912) 748-8277



433 Rabon Road P.O. Box 25037 Columbia, SC 29224

803.865.1404 phone 803.865.1415 fax





Commercial - Golf - Sports - Residential Irrigation, Construction, Renovation, Maintenance

David Schambach

(912) 210-2099 cell (912) 897-2061 office (912) 897-0601 fax

AR/AP P.O. Box 1927 Richmond Hill, GA 31324

Mailing: 16 Clarendon Rd.

schambachd@aol.com • www.turfservicesunltd.com



SAVANNAH FEDERAL CREDIT UNION

PIRATES!

admin@savannahfederal.org

Bill Payment Services • Internet Banking 24 Hour Audio Response Line On Line Loan Applications VISA Check Cards/ATM Cards

(912) 234-1329 FAX (912) 234-1042



HUTSON PLUMBING CO., INC.

329 Bonaventure Road Savannah, Georgia 31404

JOHN R. HUTSON ROBERT L. HUTSON LYNN MOODY Estimator



PEACH BELT CONFERENCE TOURNAMENT HISTORY

1992 (AUGUSTA, GA.)

OUARTERFINALS USCA 79, Columbus 56

SEMIFINALS Augusta 71, ASC 63 GC 72, USCA 68

CHAMPIONSHIP Augusta 74, GC 46

ALL-TOURNAMENT TEAM

Tisha England, USCA Kay Sanders, Augusta Allison Barry, GC Angie Long, Augusta

TOURNAMENT MYP Tracey Strange, Augusta

1993 (AUGUSTA, GA.)

FIRST ROUND FMU 93, USCA 89 (2ot)

QUARTERFINALS USCS 73, FMU 60 GC 64, Lander 54 Columbus 70, ASC 60 Augusta 66, Pembroke 60

SEMIFINALS USCS 80, GC 63 Augusta 73, Columbus 60 Deedra Howard, USCS

CHAMPIONSHIP Augusta 69, USCS 60 ALL-TOURNAMENT TEAM

Valerie Scott, USCS Tracey Strange, Augusta Dwanna Gardner, Augusta April Haskins, Columbus

TOURNAMENT MYP Jeanette Polk, Augusta

1994 (AUGUSTA, GA.)

FIRST ROUND Lander 58, FMU (ot)

QUARTERFINALS Columbus 87, Pembroke 54 ASC 72, USCA 60 USCS 77, Lander 57 GC 72, Augusta 63

SEMIFINALS

USCS 63, GC 58 Columbus 71, ASC 64

CHAMPIONSHIP USCS 61, Columbus 60

ALL-TOURNAMENT TEAM Meredith Sisson, USCS Faye Wright, Lander Jennifer Teeple, ASC Kim Moody, GC

TOURNAMENT MVP Katie Otis, Columbus

Kathleen Shriver, Columbus

1995 (AUGUSTA, GA.)

FIRST ROUND GC 75, Lander 59 Pembroke 73, USCA 54

OUARTERFINALS USCS 70, GC 63 Columbus 71, FMU 57 ASC 67, KSC 65 Augusta 84, Pembroke 71

SEMIFINALS USCS 70, Columbus 63 ASC 82, Augusta 65

CHAMPIONSHIP USCS 69, ASC 49 ALL-TOURNAMENT TEAM

Heather Abrams, USCS Dwanna Gardner, Augusta Yolanda Oliver, ASC Sharon Lee, Columbus Mary Ann Merritt, ASC

TOURNAMENT MVP Sherry Clark, USCS

1996 (MILLEDGEVILLE, GA.)

QUARTERFINALS Columbus 82, FMU 78 KSC 86, Pembroke 71 Augusta 58, USCS 54 GC 76, ASC 60

SEMIFINALS KSC 70, Columbus 57 GC 69, Augusta 66

CHAMPIONSHIP GC 55, KSC 52

ALL-TOURNAMENT TEAM

April Haskins, Columbus Claire Servy, Augusta Christy Walker, GC Kim Watts, KSC Alicia Wilson, GC

TOURNAMENT MYP Sarah McAllister, KSC

1997 (MILLEDGEVILLE, GA.)

FIRST ROUND USCA 58, Lander 47 USCS 73, UNCP 66

OUARTERFINALS KSU 88, USCA 63 CSU 78, ASU 75 (ot) FMU 66, USCS 63 GC&SU 68, Armstrong 54

SEMIFINALS KSU 62, CSU 61 GC&SU 70, FMU 48

CHAMPIONSHIP KSU 78, GC&SU 77 ALL-TOURNAMENT TEAM Que Gilliam, CSU Tamarra Brown, GC&SU Chiffonia Adderson, FMU Sarah McAllister, KSU

TOURNAMENT MYP Joanna Cuprys, KSU

Christy Walker, GC&SU

1998 (SAVANNAH, GA.)

FIRST ROUND UNF 71, USCA 57 Clayton 75, USCS 64 KSÚ 56, UNCP 40 Armstrong 71, Lander 65

QUARTERFINALS FMU 63, UNF 60 Clayton 78, GC&SU 67 ASU 77, KSU 71 CSU 81, Armstrong 71

SEMIFINALS FMU 92, Clayton 43 CSU 97, ASU 96 (ot)

CHAMPIONSHIP FMU 71, CSU 67 Reagan Househ, CSU

ALL-TOURNAMENT TEAM Lawanna Monday, ASU Joya Collier, Clayton Damita Bullock, FMU Chiffonia Adderson, FMU

TOURNAMENT MVP Que Gilliam, CSU

1999 (SAVANNAH, GA.)

FIRST ROUND UNF 71, USCS 58 ASU 102, Clayton 98 (ot) GC&SU 90, USCA 73 Armstrong 69, UNCP 60

QUARTERFINALS FMU 57, UNF 43 CSU 87, ASU 69 Lander 90, GC&SU 72 (ot) KSU 78, Armstrong 75

SEMIFINALS CSU 67, FMU 65 Lander 80, KSU 66

CHAMPIONSHIP Lander 73, CSU 69 ALL-TOURNAMENT TEAM

Jennifer Brabson, FMU Justyna Stanioch, KSU Reagan Househ, CSU Jackie Entzminger, Lander Robyn Davis, CSU

TOURNAMENT MVP Cindy Koone, Lander

2000 (GREENWOOD, S.C.)

OUARTERFINALS FMU 72, GCSU 66 CSU 87, USCA 48 KSU 98, ASU 65 Lander 79, UNF 68

SEMIFINALS CSU 99, FMU 91 Lander 69, KSU 65

CHAMPIONSHIP CSU 83, Lander 68

ALL-TOURNAMENT TEAM

Jennifer Brabson, FMU Amie Kane, KSU Jackie Entzminger, Lander Haley Cook, CSU Christy Burrows, Lander

> TOURNAMENT MVP Kinesha Harden, CSU



PEACH BELT CONFERENCE TOURNAMENT HISTORY



2001 (GREENWOOD, S.C.)

QUARTERFINALS USCA 63, UNF 42 GCSU 75, UNCP 69 CSU 79, ASU 63 FMU 69, KSU 57

SEMIFINALS USCA 63, GCSU 59 CSU 101, FMU 57

CHAMPIONSHIP CSU 56, USCA 38

ALL-TOURNAMENT TEAM Christy Wright, FMU

Shenika Turner, GCSU Jami Cornwell, USCA Julie Szabo, USCA Kinesha Harden, CSU

TOURNAMENT MVP LaShawn Mincey, CSU

2002 (COLUMBUS, GA.)

FIRST ROUND GC&SU 72, USCS 50 Armstrong 83, UNCP 73 Clayton 68, ASU 65 CSU 83, Lander 76

QUARTERFINALS GC&SU 69, USCA 60 Armstrong 62, KSU 57 UNF 64, Clayton 62 CSU 82, FMU 80 (ot)

SEMIFINALS GC&SU 72, Armstrong 64 UNF 76, CSU 61

CHAMPIONSHIP GC&SU 68, UNF 66 **ALL-TOURNAMENT TEAM**

Betsy Foy, GC&SU Skye Barber, UNF Mikel Taylor, UNF

Zandrique Cason, Armstrong Ginnell Curtis, UNCP

TOURNAMENT MVP Andrea Lee, GC&SU

2003 (COLUMBUS, GA.)

FIRST ROUND KSU 78, Lander 60 UNCP 95, UNF 88 (2ot) FMU 59, CCSU 47 GCSU 76, USCS 69 (ot)

QUARTERFINALS Armstrong 65, KSU 60 USCA 67, UNCP 51 FMU 61, ASU 55 (ot) CSU 74, GCSU 63

ALL-TOURNAMENT TEAM SEMIFINALS Candace Turner, CSU Armstrong 69, USCA 63 Courtney Favors, CSU CSU 58, FMU 46 CHAMPIONSHIP

Denisha Ferguson, KSU Jontell Johnson, FMU Armstrong 56, CSU 55 Tasha Washington, Armstrong

> TOURNAMENT MYP Tishay Lewis, Armstrong

2004 (Augusta, Ga.)

FIRST ROUND KSU 84, USCS 76 FMU 65, CCSU 63 CSU 59, USCA 53 GCSU 76, UNCP 62

QUARTERFINALS Lander 66, KSU 61 Armstrong 63, FMU 52 UNF 63, CSU 45 GCSU 68, ASU 47

SEMIFINALS Lander 67, Armstrong 64LL-TOURNAMENT TEAM GCSU 61, UNF 59

CHAMPIONSHIP

Jennifer Beamon, LU Antionette Long, GCSU Latisha Perry, GCSU GCSU 79, Lander 67 Tasha Washington, Armstrong Jacquay White, Lander

> TOURNAMENT MYP Latia Love, GCSU

2005 (Augusta, Ga.)

FIRST ROUND Lander 72, GCSU 59 UNF 59, Upstate 57 KSU 70, FMU 69

QUARTERFINALS Lander 71, USCA 62 Clayton 89, UNF 72 KSU 78. UNCP 66 CSU 65, Armstrong 61

SEMIFINALS

CHAMPIONSHIP Clayton 83, CSU 76 ot

Clayton 74, Lander 68 CSU 79, KSU 51 ALL-TOURNAMENT TEAM Jacquay White, Lander

Shavonder Clarke, KSU Lucia Heston, CSU Cherwonna Walker, CSU Jamika Hindsman, Clayton

TOURNAMENT MYP Jasmine Patterson, Clayton

2006 (GREENWOOD, S.C.)

FIRST ROUND ASU 53, USCA 52 CSU 71, Lander 37

OUARTERFINALS Clayton 57, ASU 46 GCSU 63, Armstrong 60 FMU 65, UNCP 58 Upstate 69, CSU 62

SEMIFINALS GCSU 67, Armstrong 61 FMU 63, Upstate 58

CHAMPIONSHIP GCSU 89, FMU 83 2ot

ALL-TOURNAMENT TEAM Cassie Miliner, GCSU Danielle Moore, FMU Brittany Young, FMU Shelcey Harp, Clayton Yakeeshia Ross, Upstate

TOURNAMENT MYP LaWanna Leon, GCSU

2007 (GREENWOOD, S.C.)

FIRST ROUND Armstrong 76, Upstate 63 ASU 56, FMU 46

QUARTERFINALS GCSU 56, UNCP 47 Clayton 73, Armstrong 70 USCA 59, ASU 49 CSU 72, Lander 60

SEMIFINALS Clayton 70, GCSU 60 CSU 70, USCA 64 ot

CHAMPIONSHIP Clayton 50, CSU 43 **ALL-TOURNAMENT TEAM**

Roberta Phillips, Clayton Cherwonna Walker, CSU Shanrika Hardeman, CSU Kaneetha Gordon Armstrong Marquita Driskell, GCSU

TOURNAMENT MYP Shantel Ragin, Clayton

2008 (GREENWOOD, S.C.)

FIRST ROUND Armstrong 74, UNCP 68 North Ga. 74, GCSU 64

OUARTERFINALS Armstrong 68, Clayton State 66 CSU 68, ASU 57

FMU 84, North Ga. 75 Lander 68, USCA 67

SEMIFINALS Armstrong 78, CSU 68 Lander 93, FMU 73

CHAMPIONSHIP

ALL-TOURNAMENT TEAM Syretha Marble, North Ga.

Lander 68, Armstrong 65 Kevina Ransom, FMU Kaneetha Gordon Armstrong Lacey Willis, Armstrong Shannon McKever, Lander

> TOURNAMENT MYP Tiara Good, Lander

2009 (GREENWOOD, S.C.)

FIRST ROUND North Ga. 55, UNCP 50 CSU 82, ASU 79

QUARTERFINALS FMU 80, North Ga. 61 Lander 83, Armstrong 63 Clayton State 55, CSU 52 USCA 62, GCSU 48

SEMIFINALS Lander 70, FMU 63 USCA 73, Clayton St. 57

CHAMPIONSHIP Lander 64, USCA 53

ALL-TOURNAMENT TEAM Jasmine Judge, Lander Kendra Chandler, USCA Morgan Johnson, USCA Shanrika Hardeman, Clayton St. Phebe Smith, CSU

TOURNAMENT MYP Shannon McKever, Lander





INDIVIDUAL AND SCORING RECORDS

INDIVIDUAL RECORDS

MOST POINTS

First Half: 30, Renee Rice vs. Brewton-Parker, 2-19-92 Second Half: 23, Renee Rice vs. Brewton-Parker, 2-19-92 Game: 53, Renee Rice vs. Brewton-Parker, 2-19-92 Season: 653, Terralyn Edwards, 1981-82 Career: 1.401, Kaneetha Gordon, 2003-08

BEST SCORING AVERAGE

Season: 24.4, Terralyn Edwards, 1979-80 Career: 24.0, Renee Rice, 1991-92

MOST FIELD GOALS MADE

Game: 24, Renee Rice vs. Brewton-Parker, 2-19-92 Season: 276, Renee Rice, 1991-92

Career: 566, Gigi Gibson, 1980-84

MOST CONSECUTIVE FIELD GOALS

Game: 13, Renee Rice at USC Spartanburg, 2-1-92 Season: 17, Renee Rice vs. GC&SU, 1-29-92 (4) and at USC Spartanburg, 2-1-92 (13)

MOST FIELD GOALS ATTEMPTED

Game: 34, Renee Rice vs. Brewton-Parker, 2-19-92 Season: 667, Terralyn Edwards, 1981-82 Career: 1,376, Gigi Gibson, 1980-84


BEST FIELD GOAL PERCENTAGE

Game (min. 8 attempts):

1.000 (8-8), Kim Pitts vs. ASU, 1-20-86 Kim Pitts vs. GC&SU, 2-21-86 (min. 10 attempts):

.933 (14-15), Demetria McClouden vs. Fla. Tech, 12-3-98

Season: .643 (137-213), Christa Vaughan, 1995-96 Career: .601 (302-502), Christa Vaughan, 1995-98



THE PBC, FRESHMAN OF THE YEAR IN 1991-92, YOLANDA OLIVER MADE A SCHOOL RECORD 99 CAREER STARTS.

MOST 3-POINTERS MADE

Game: 9, Debra Morrell vs. Lander, 1-28-95 Season: 90, Lindsey Holmes, 2007-08 Career: 183, Michelle Hubbard, 1995-98, 00-01

MOST 3-POINTERS ATTEMPTED

Game: 18, Debra Morrell vs. Lander, 1-28-95 Season: 256, Lindsey Holmes, 2007-08 Career: 543, Michelle Hubbard, 1995-98, 00-01

BEST 3-POINT PERCENTAGE

Game (min. 6 att.):

.857 (6-7), Sheri Hanners vs. USC Aiken, 2-13-99 Season: .436 (41-94), Jamie Townsend, 1996-97 Career: .384 (56-146), Duanda Ball, 1999-2000

MOST FREE THROWS

Game: 17, Terralyn Edwards vs. Savannah State, 2-18-80 Season: 199, Terralyn Edwards, 1981-82 Career: 361, Terralyn Edwards, 1978-82

MOST FREE THROWS ATTEMPTED

Game: 20, Terralyn Edwards vs. Savannah State, 2-18-80 Season: 263, Terralyn Edwards, 1981-82 Career: 484, Terralyn Edwards, 1979-83

BEST FREE THROW PERCENTAGE

Game (min. 10 attempts):

1.000 (12-12), Debra Danielson vs. Edward Waters, 11-21-83 (11-11), Tasha Washington vs. Fayetteville St., 11-22-03 Season: .825 (94-114), Dartayvia Thomas, 2008-09 Career: .768 (228-297), Lexie Martin, 1998-02

MOST REBOUNDS

Offensive: 14, Renee Rice at Lander, 1-11-92 Defensive: 18, Zandrique Cason vs. Lenoir-Rhyne, 12-15-00 Game: 27, Cindy Pound at Tift, 1-12-79

Season: 373, Gigi Gibson, 1981-82 Career: 1,158, Kaneetha Gordon, 2003-08

BEST REBOUND AVERAGE

Season: 17.0, Cindy Pound, 1978-79 Career: 14.1, Cindy Pound, 1978-80

MOST ASSISTS

Game: 15, Yolanda Oliver vs. Kennesaw State, 12-13-94

Season: 174, Yolanda Oliver, 1994-95 Career: 448, Yolanda Oliver, 1991-95

MOST STEALS

Game: 10, Norma Faison at Tift, 11-17-84 Season: 106, Tasha Washington, 2003-04 Career: 302, Yolanda Oliver, 1991-95

MOST BLOCKED SHOTS

Game: 8, Kelly Versluis at Columbus State, 1-22-09 Season: 59, Michelle Phillips, 1987-88 Kelly Versluis, 2008-09 Career: 101, Kelly Versluis, 2007-09

MOST GAMES

Season: 32, Beth Benefield, Gigi Gibson, Lee Harmer, 1981-82 Career: 119, Alicia Durham, 2002-06

MOST MINUTES PLAYED

Game: 49, Toni Bell-Yon at Francis Marion, 1-26-91 (20t) Season: 1,000 (29 games), Debra Morrell, 1994-95 Career: 3,511 (108 games), Yolanda Oliver, 1991-95

MOST CONSECUTIVE STARTS

Career: 99, Yolanda Oliver, 1991-95

SCORING RECORDS

MOST GAMES W/20 OR MORE POINTS

Season: 22, Terralyn Edwards, 1981-1982 Career: 38, Terralyn Edwards, 1979-1983

MOST GAMES IN DOUBLE FIGURES

Season: 30 (30 games), Tasha Washington, 2003-04 Career: 73 (109 games), Gigi Gibson, 1980-1984

CONSECUTIVE GAMES W/DOUBLE FIGURES

31, Tasha Washington, 2002-03 (last game) & 2003-04 (all 30)

30-POINT GAMES

Date	Player	Pts.	Against	Score
1/27/78	Carmen Escartin	38	at Piedmont	W 85-75
1/12/79	Cindy Pound	34	Tift	W 79-69
2/20/79	Cindy Pound	38	at Charleston So.	W 76-63
11/19/79	Cindy Pound	38	at Savannah St.	W 80-71
11/26/79	Cindy Pound	41	at Central Fla.	W 98-77
1/5/80	Terralyn Edwards	31	Ga. Southwestrn	W 71-59
1/14/80	Terralyn Edwards	32	at GC&SU	L 68-59
2/8/80	Terralyn Edwards	31	Fort Valley State	L 84-77
2/9/80	Terralyn Edwards	37	at Charleston So.	W 82-55
2/18/80	Terralyn Edwards	39	Savannah State	W 98-75
12/19/80	Debra David	35	at North Georgia	W 81-74
1/8/82	Terralyn Edwards	36	Shorter	W 70-62
1/23/82	Gigi Gibson	30	at Shorter	W 74-70
3/11/82	Terralyn Edwards	31	Fla. International	L 81-77
2/2/85	Cynthia Hargrove	38	Tift	W 105-66
11/23/85	Norma Faison	33	Rollins	W 72-51
11/26/85	Norma Faison	32	Flagler	W 105-68
12/8/85	Norma Faison	30	North Georgia	W 83-78
12/8/87	Heather Poppell	38	at West Georgia	L 95-69
1/18/88	Heather Poppell	31	Flagler	W 74-68
2/13/88	Heather Poppell	35	at Columbia	W 79-67
2/16/88	Heather Poppell	30	Fort Valley State	L 109-68
2/22/88	Heather Poppell	36	Savannah State	L 78-66
12/9/88	Melissa Pettway	31	at West Georgia	L 96-68
1/8/92	Renee Rice	31	Francis Marion	L 66-64
2/1/92	Renee Rice	42	at USC Upstate	W 69-56
2/5/92	Renee Rice	37	Columbus State	W 60-52
2/17/92	Renee Rice	31	Spelman	W 79-49
2/19/92	Renee Rice	53	Brewton-Parker	W 89-84
	Jennifer Teeple	34	Florida Tech	W 69-60
1/31/94	Jennifer Teeple	30	at Augusta State	W 66-59
	Nicole Smith	34	Kennesaw State	L 87-86
1/31/98	Demetria McClouder	31	at Augusta State	L 83-79
12/3/98	Demetria McClouder	143	Florida Tech	W 78-72
1/2/99	Demetria McClouder	30	at GC&SU	L 85-73
2/19/99	Demetria McClouder	133	UNC Pembroke	W 69-60
11/29/00	Zandrique Cason	31	at Spelman	W 79-61
1/4/03	Tishay Lewis	30	at Lander	W 82-72
1/15/03	Tishay Lewis	34	at USC Aiken	W 80-69
2/5/03	Tishay Lewis	30	Augusta State	W 86-53
2/12/03	Tishay Lewis	32	at North Florida	W 69-58
2/11/04	Tasha Washington	34	at North Florida	L 62-61
2/21/04	Tasha Washington	32	at USC Spartnbg	W 78-76
12/4/05	Audosha Kelley	37	at Presbyterian	W 75-68
3/1/08	Lacey Willis	35	at Lander	L 97-87
	Lacey Willis	32	Limestone	W 66-47
12/6/10	Arpine Amirkhanyan	30	Augusta State	W 77-73
12,0,10			TO CANE	,,,,,,,,,,,,,,,,,,,,,,,,,,,,,,,,,,,,

20-Rebound Games

Date	Player	Reb.	Against	Score
1/31/78	Carmen Escartin	20	at Augusta State	L 87-67
2/17/78	Patty Rountree	23	Georgia Baptist	W 74-59
11/18/78	Cindy Pound	20	Spartanburg Meth	.W 79-64
12/4/78	Cindy Pound	24	at GC&SU	W 77-44
1/12/79	Cindy Pound	27	Tift	W 79-69
1/27/79	Cindy Pound	23	at Georgia Tech	W 61-51
2/11/79	Cindy Pound	23	Ga. Southwestrn	W 70-54
2/14/79	Cindy Pound	23	at Augusta State	L 79-76
2/20/79	Cindy Pound	23	at Baptist	W 76-63
11/26/79	Cindy Pound	25	at Central Fla.	W 98-77
11/17/80	Debra David	20	Savannah State	L 74-54
1/13/84	Debra Danielson	20	Shorter	L 86-71
1/28/84	Debra Danielson	22	North Georgia	W 76-69
2/4/84	Debra Danielson	20	at Tift	W 82-76
	Gigi Gibson	20	at Tift	W 82-76
1/29/92	Renee Rice	23	at GC&SU	L 66-59
12/15/00	Zandrique Cason	20	Lenoir-Rhyne	L 69-56
11/21/01	Zandrique Cason	24	at Fort Valley St.	L 53-47
2/13/02	Zandrique Cason	23	at North Florida	L 67-59
2/28/07	Kaneetha Gordon	23	vs. USC Upstate	W 76-63



SEASON TOP IOS



ı			
ı	DOUBLE-DOUBLE SEASONS	FIELD GOALS MADE	FREE THROW % (MIN. 2 FTM/GM)
	Carmen Escartin, 77-7817.2 ppg 10.6 rpg Cindy Pound, 78-7919.7 ppg 17.0 rpg Terralyn Edwards, 79-8024.4 ppg 11.8 rpg Cindy Pound, 79-8020.6 ppg 11.7 rpg Gigi Gibson, 81-8213.8 ppg 11.6 rpg Gigi Gibson, 82-8317.4 ppg 10.4 rpg Debra Danielson, 83-8415.6 ppg 11.4 rpg Dee Burns, 85-8615.3 ppg 10.5 rpg Renee Rice, 91-9224.0 ppg 13.1 rpg Zandrique Cason, 00-0116.7 ppg 10.3 rpg Zandrique Cason, 01-0215.4 ppg 10.6 rpg	1. Renee Rice, 91-92 276 2. Terralyn Edwards, 81-82 227 3. Terralyn Edwards, 79-80 215 4. Tasha Washington, 03-04 205 5. Demetria McClouden, 98-99 201 6. Cindy Pound, 79-80 196 7. Gigi Gibson, 82-83 193 8. Norma Faison, 84-85 189 9. Tishay Lewis, 02-03 183 Lacey Willis, 08-09 183	1. Dartayvia Thomas, 08-09. .825 (94-114) 2. Norma Faison, 84-85 .810 (85-105) 3. Arpine Amirkhanyan, 10-11. .808 (80-99) 4. Lexie Martin, 00-01
ı	Kaneetha Gordon, 06-0715.6 ppg 11.6 rpg Kaneetha Gordon, 07-0814.2 ppg 10.2 rpg	FIELD GOAL % (MIN. ISO ATT.)	ASSISTS
	POINTS 1. Terralyn Edwards, 81-82	1. Christa Vaughan, 95-96643 (137-213) 2. Demetria McClouden, 98-99 .604 (201-333) 3. Dee Burns, 85-86601 (152-253) 4. Christa Vaughan, 96-97588 (137-233) 5. Renee Rice, 91-92584 (276-473) 6. Sonia Oliver, 97-98577 (138-239) 7. Angela Foote, 93-94571 (88-154) 8. Sonia Oliver, 96-97550 (93-169) 9. Debra Danielson, 83-84543 (164-302) 10. Sonya Mintz, 99-00532 (84-158)	1. Yolanda Oliver, 94-95 174 2. Catherine Shields, 95-96 130 3. Jasmine Herron, 07-08 128 4. Michelle Hubbard, 95-96 120 5. Michelle Hubbard, 97-98 118 6. Michelle Hubbard, 96-97 117 7. Renee Johnson, 83-84 115 8. Jasmine Herron, 06-07 108 9. Cheryl Pierce, 90-91 105 Andrea Popwell, 91-92 105 Tasha Washington, 03-04 105
ı	9. Gigi Gibson, 82-83	3-POINT FIELD GOALS MADE	STEALS
	POINTS PER GAME 1. Terralyn Edwards, 79-80	1. Lindsey Holmes, 07-08	1. Tasha Washington, 03-04 106 2. Marva Lindsay, 92-93 97 3. Yolanda Oliver, 94-95 93 4. Tishay Lewis, 02-03 91 5. Yolanda Oliver, 92-93 89 6. Norma Faison, 83-84 87 7. Renee Rice, 91-92 80 8. Tasha Washington, 02-03 79 Alicia Durham, 05-06 79 10. Marva Lindsay, 93-94 78 BLOCKED SHOTS 1. Michelle Phillips, 87-88 59
	1. Gigi Gibson, 81-82	3. Vandy Noldon, 02-03	Kelly Versluis, 08-09 59 3. Dina Mulholland, 90-91 45 4. Kelly Versluis, 07-08 42 5. Aurora Campbell, 81-82 33 6. Zandrique Cason, 01-02 31 Kaneetha Gordon, 06-07 31 8. Terralyn Edwards, 81-82 30 9. Tishay Lewis, 02-03 29 10. Lavonne Thomas, 04-05 28 RENEE RICE, THE 1991-92 PBC
	REBOUNDS PER GAME 1. Cindy Pound, 78-79 17.0 2. Patty Rountree, 77-78 13.8 3. Renee Rice, 91-92 13.1 4. Terralyn Edwards, 79-80 11.8 5. Cindy Pound, 79-80 11.7 6. Gigi Gibson, 81-82 11.6 Kaneetha Gordon, 06-07 11.6 8. Debra Danielson, 83-84 11.4 9. Carmen Escartin, 77-78 10.6 Zandrique Cason, 01-02 10.6	1. Terralyn Edwards, 81-82 199 2. Tasha Washington, 03-04 190 3. Terralyn Edwards, 79-80 155 Heather Poppell, 87-88 155 5. Tishay Lewis, 02-03 149 6. Zandrique Cason, 00-01 139 7. Zandrique Cason, 01-02 132 Audosha Kelley, 04-05 132 9. Kaneetha Gordon, 07-08 120 10. Cindy Pound, 79-80 103	PLAYER OF THE YEAR, AVERAGED 24/O POINTS PER GAME THAT SEASON, THE SECOND-BEST SINGLE-SEASON SCORING AVER- AGE IN PEACH BELT CONFERENCE WOMEN'S BASKET- BALL HISTORY, SHE ALSO OWN'S THE PROCESSED FOR PERCORD FOR







	Free Court Hint	Ford Typoxy of Jamy 100 and
GAMES PLAYED	FIELD GOALS MADE	FREE THROW % (MIN. IOO ATT.)
1. Alicia Durham, 02-06119	1. Gigi Gibson, 80-84566	1. Arpine Amirkhanyan, 09-11789 (164-208)
Kaneetha Gordon, 03-08	2. Kaneetha Gordon, 03-08 525 3. Yolanda Oliver, 91-95 520	2. Tishay Lewis, 02-03
4. Lacey Willis, 05-09114	4. Lacey Willis, 05-09485	4. Lexie Martin, 98-02
Dartayvia Thomas, 06-10114	5. Terralyn Edwards, 79-83457	5. Audosha Kelley, 04-06753 (192-255)
6. Marloes Renskers, 00-04	6. Norma Faison, 83-86443 7. Zandrique Cason, 00-03416	6. Tasha Washington, 02-04749 (190-387) 7. Terralyn Edwards, 79-83746 (361-484)
8. Yolanda Oliver, 91-95108	8. Michelle Hubbard, 95-98, 00-01374	8. Michelle Hubbard, 95-01732 (183-250)
Kristi Steele, 92-96108	9. Lexie Martin, 98-02356	9. Kristin Brewer, 99-02731 (95-130)
10. Michelle Hubbard, 95-98, 00-01106	10. Lee Harmer, 78-82355	10. Norma Faison, 83-86
POINTS	FIELD GOAL % (MIN. 250 ATT.)	Assists
1. Kaneetha Gordon, 03-081401	1. Christa Vaughan, 95-98601 (302-502)	1. Yolanda Oliver, 91-95 448
2. Gigi Gibson, 80-84	2. Renee Rice, 91-92	2. Michelle Hubbard, 95-98, 00-01
Yolanda Oliver, 91-951275	4. Demetria McClouden, 97-99566 (341-602)	4. Lexie Martin, 98-02
5. Lacey Willis, 05-091240	5. Sonia Oliver, 95-99559 (313-559)	5. Alicia Durham, 02-06
6. Zandrique Cason, 00-031212 7. Lexie Martin, 98-021119	6. Debra Danielson, 83-85528 (333-631) 7. Shaletra Hodge, 01-03487 (130-267)	6. Marloes Renskers, 00-04
8. Michelle Hubbard, 95-98, 00-011114	8. Lacey Willis, 05-09	8. Jazmin Walker, 09 175
9. Norma Faison, 83-861091	9. Marva Lindsay, 92-94475 (215-453)	9. Katy Ballance, 83-88 174
10. Tasha Washington, 02-041064	10. Cindy Pound, 78-80463 (347-750)	10. Tasha Washington, 02-04
POINTS PER GAME	3-POINT FIELD GOALS MADE	STEALS
1. Renee Rice, 91-9224.0	1. Michelle Hubbard, 95-98, 00-01183	1. Yolanda Oliver, 91-95302
2. Heather Poppell, 87-88 22.2 3. Terralyn Edwards, 79-83 22.0	2. Lexie Martin, 98-02179 3. Lindsey Holmes, 04-05, 07-09159	2. Alicia Durham, 02-06 268 3. Lexie Martin, 98-02 213
4. Cindy Pound, 78-8022.0	4 Tana Griffiths, 05-07122	4. Norma Faison, 83-86
5. Tishay Lewis, 02-0318.0	5. Debra Morrell, 90-95123	5. Jasmine Herron, 04-08196
6. Audosha Kelley, 04-06	6. Jennifer Teeple, 92-94121 7. Portia Jones, 07-1098	6. Tasha Washington, 02-04
7. Tasha Washington, 02-04	8. Toni Bell-Yon, 89-9194	8. Marva Lindsay, 92-94175
9. Debra David, 78-8016.3	Alicia Durham, 02-0694	9. Lee Harmer, 78-82162
	Alicia Durham, 02-0694 10. Tasha Washington, 02-0490	9. Lee Harmer, 78-82
9. Debra David, 78-80	Alicia Durham, 02-06	9. Lee Harmer, 78-82
9. Debra David, 78-80	Alicia Durham, 02-06	9. Lee Harmer, 78-82
9. Debra David, 78-80	Alicia Durham, 02-06	9. Lee Harmer, 78-82
9. Debra David, 78-80	Alicia Durham, 02-06	9. Lee Harmer, 78-82
9. Debra David, 78-80	Alicia Durham, 02-06	9. Lee Harmer, 78-82
9. Debra David, 78-80	Alicia Durham, 02-06	9. Lee Harmer, 78-82
9. Debra David, 78-80	Alicia Durham, 02-06	9. Lee Harmer, 78-82
9. Debra David, 78-80	Alicia Durham, 02-06	9. Lee Harmer, 78-82
9. Debra David, 78-80	Alicia Durham, 02-06	9. Lee Harmer, 78-82
9. Debra David, 78-80	Alicia Durham, 02-06	9. Lee Harmer, 78-82
9. Debra David, 78-80	Alicia Durham, 02-06	9. Lee Harmer, 78-82
9. Debra David, 78-80	Alicia Durham, 02-06	9. Lee Harmer, 78-82
9. Debra David, 78-80	Alicia Durham, 02-06	9. Lee Harmer, 78-82
9. Debra David, 78-80	Alicia Durham, 02-06	9. Lee Harmer, 78-82
9. Debra David, 78-80	Alicia Durham, 02-06	9. Lee Harmer, 78-82
9. Debra David, 78-80	Alicia Durham, 02-06	9. Lee Harmer, 78-82
9. Debra David, 78-80	Alicia Durham, 02-06	9. Lee Harmer, 78-82
9. Debra David, 78-80	Alicia Durham, 02-06	9. Lee Harmer, 78-82
9. Debra David, 78-80	Alicia Durham, 02-06	9. Lee Harmer, 78-82
9. Debra David, 78-80	Alicia Durham, 02-06	9. Lee Harmer, 78-82
9. Debra David, 78-80	Alicia Durham, 02-06	9. Lee Harmer, 78-82
9. Debra David, 78-80	Alicia Durham, 02-06	9. Lee Harmer, 78-82



SCORING

MOST POINTS

First Half: 58, vs. USC Aiken, 2-13-99 Second Half: 58, vs Columbia, 1-23-88 Overtime: 19, vs Augusta, 1-12-85 Game: 105, vs Tift, 2-2-85 and vs Flagler, 11-26-85 Season: 2,328 (31 games), 2002-2003

FEWEST POINTS

First Half: 7, at Valdosta State (52), 2-11-89 Second Half: 4, vs West Georgia (40), 1-27-88 Overtime: 2, at Savannah State, 12-5-87 Game: 24, vs West Georgia, 1-27-88 Season: 757 (15 games), 1976-1977

MOST POINTS ALLOWED

First Half: 63, at Georgia College, 2-20-88 Second Half: 67, vs Fort Valley State, 2-16-88 Overtime: 16 (1ot), at Georgia College, 2-27-93 19 (2ot) at Francis Marion, 1-26-91 Game: 114, at Georgia College, 2-20-88 Season: 2,176, 1981-1982

FEWEST POINTS ALLOWED

First Half: 9, vs. Allen, 11-15-10 Second Half: 15, at Voorhees, 12-12-92 Overtime: 4, vs. Augusta, 1-12-85 and at Brewton-Parker, 1-6-92 Game: 26, at Rollins, 11-14-80 Season: 1.046, 1976-1977

POINTS

Most Points Game, Both Teams: 201, Armstrong (102), at Tift (99) ot, 2-17-79 Fewest Points Game, Both Teams: 85, Armstrong (48) at Coker (37), 12-8-93

Largest margin of victory: 57, Armstrong (83) at Rollins (26), 11-14-80

Largest margin of defeat: 64, Armstrong (28) at Valdosta State (92), 2-11-89

Most Points in a win:

105, vs Tift, 2-2-85 and vs Flagler, 11-26-85 Most Points in a road win: 102 at Tift (99) ot, 2-17-79 Fewest Points in a win:

46, Armstrong (46) at Savannah State (45), 12-10-01 Fewest Points in a home win:

47, Armstrong (47) vs. Columbus State (43), 1-28-06 Most Points in a loss:

87, Armstrong (87) at Lander (97), 3-1-08 Most Points in a home loss:

86, Armstrong (86) vs Kennesaw State (87), 12-13-94 Most Points in a road loss:

87, Armstrong (87) at Lander (97), 3-1-08 Fewest Points in a loss:

24, Armstrong (24) vs West Georgia (79), 1-27-88 Fewest Points in a road loss:

28, Armstrong (28) at Valdosta State (92), 2-11-89

Wins and Losses

Most Wins: 27, 2002-2003 Best Winning Percentage: .870 (27-4), 2002-2003 Most Consecutive Wins: 14, 1-25-03 - 3-9-03 Most Consecutive Season Opening Wins: 5, 1978 to 1982 Most Consecutive Wins to start a season: 8, 1984-1985 Most Consecutive Home Wins: 15, 2-9-02 to 2-26-03 Most Consecutive Road Wins: 6 (three times)

2-17-79 to 12-8-79; 1-25-80 to 11-15-80; 1-29-03 to 3-1-03 Most Losses: 21, 1988-1989

Worst Winning Percentage: .125 (3-21), 1988-89 Most Consecutive Losses: 22, 1987-88 & 1988-89 Most Consecutive Losses in Season Openers: 2,

1976 to 1977, 1993 to 1994, 2003 to 2004 Most Consecutive Losses to start a season: 17, 1988-1989

Most Consecutive Home Losses: 13, 1-27-88 to 2-4-89 Most Consecutive Road Losses: 12, 1-27-86 to 1-9-88

FIELD GOALS

MOST FIELD GOALS

Game: 45, vs Tift, 2-2-85 Season: 930, (28 games), 1984-1985

MOST FIELD GOALS ATTEMPTED

Game: 108, vs Tift, 2-2-85 Season: 2,304 (32 games), 1981-1982

BEST FIELD GOAL PERCENTAGE

Half: .810 (17-21), 1st Half vs Augusta, 1-20-86 Game: .636 (28-44) at Lynn University, 11-29-97 (28-44) at GC&SU, 1-24-98 Season: .4464 (708-1,586), 1985-1986

FEWEST FIELD GOALS

Game: 6, at Valdosta State, 2-11-89 Season: 275 (15 games), 1976-1977

FEWEST FIELD GOALS ATTEMPTED

Game: 30, at Florida Atlantic, 12-9-89 Season: 937 (15 games), 1976-1977

LOWEST FIELD GOAL PERCENTAGE

First Half: .056 (1-18), at Valdosta State, 2-11-89 Second Half: .087 (2-23), vs West Georgia, 1-27-88 Game: .154 (6-39), at Valdosta State, 2-11-89 Season: .293 (275-937), 1976-1977

3-POINT FIELD GOALS

MOST 3-POINTERS MADE

Game: 13 vs. UNC Pembroke, 2-24-10 Season: 203 (29 games) 2006-2007

MOST 3-POINTERS ATTEMPTED

Game: 37, at GCSU, 2-6-06 Season: 648 (29 games), 2006-2007

BEST 3-POINT PERCENTAGE

Game: .750 (6-8), vs. Mount Olive, 11-17-00 Season: .369 (69-187), 1989-1990

FREE THROWS

MOST FREE THROWS MADE

Game: 44, vs South Florida, 1-30-82 Season: 531 (31 games), 2002-2003

MOST FREE THROWS ATTEMPTED

Game: 57, vs South Florida, 1-30-82 Season: 836 (32 games), 1981-1982

BEST FREE THROW PERCENTAGE

Game: .923 (12-13) vs. Clayton State, 3-6-08 Season: .729, 2008-09

FEWEST FREE THROWS MADE

Game: 1, at Berry, 2-18-84 Season: 201 (27 games), 1995-96

FEWEST FREE THROWS ATTEMPTED

Game: 3, at Berry, 2-18-84 and vs Ala.-Huntsville, 12-6-96 Season: 343 (27 games), 1995-96

LOWEST FREE THROW PERCENTAGE

Game: .222 (4-18), at Rollins, 12-10-94 Season: .516 (330-640), 1982-1983

REBOUNDS

MOST OFFENSIVE REBOUNDS

Game: 45, vs Tift, 2-4-84 Season: 571 (28 games), 1984-1985

MOST DEFENSIVE REBOUNDS

Game: 45, vs Tift, 2-4-84 Season: 876 (28 games), 1984-1985

MOST REBOUNDS

Game: 90, vs Tift, 2-4-84 Season: 1,447 (28 games), 1984-1985

FEWEST OFFENSIVE REBOUNDS

Game: 0, vs Valdosta State, 12-14-87 Season: 196 (15 games), 1976-1977

FEWEST DEFENSIVE REBOUNDS

Game: 11, at Georgia College, 2-20-88 Season: 291 (15 games), 1976-1977

FEWEST TOTAL REBOUNDS

Game: 14, vs Valdosta State, 12-14-87 Season: 487 (15 games), 1976-1977

REBOUND MARGIN

Game: 50, Armstrong (62), Atlanta Christian (12), 2-12-77 Season: 5.2, Armstrong (43.4), Opp (38.2), 2007-08

OTHER RECORDS

MOST PERSONAL FOULS

Game: 32, vs Gardner-Webb, 12-30-00 Season: 620 (31 games), 2002-2003

FEWEST PERSONAL FOULS

Game: 8, six times. Last: vs. Lander, 3-9-08 Season: 337 (15 games), 1976-1977

MOST ASSISTS

Game: 30, vs USC Aiken, 1-3-96 Season: 438 (31 games), 2002-2003; (29 games), 2006-07

MOST STEALS

Game: 29, at Tift, 11-17-84 Season: 421 (31 games), 2002-2003

MOST BLOCKED SHOTS

Game: 9, vs Clayton State, 12-7-03 Season: 117 (32 games), 1981-1982

MOST TURNOVERS

Game: 45 vs. Fayetteville State, 11-26-99 Season: 669 (31 games), 2003-04

FEWEST TURNOVERS

Game: 6, at USC Spartanburg, 2-1-92 Season: 354 (24 games), 1985-1986

SEASON AVERAGES

Highest Offensive Average: 80.7, 1984-1985 Lowest Offensive Average: 50.5, 1976-1977 Best Defensive Average: 56.5, 1990-1991 Worst Defensive Average: 84.8, 1987-1988

Victory Margin: 15.8 (Armstrong: 75.1 Opp: 59.3), 2002-200 Losing Margin: 28.5 (Armstrong: 52.3 Opp: 80.8), 1988-198

Best Rebound Average: 51.7, 1984-1985 Best Assist Average: 15.5, 1991-1992 Best Steals Average: 15.9, 1980-1981



KODAK/WBCA DII

ALL-AMERICA



PEACH BELT CONFERENCE HONORS

FIRST TEAM Renee Rice (1991-92)

Rênee Rice (1991-92)
Nicole Smith (1994-95)
Zandrique Cason (2000-01)
Tishay Lewis (2002-03)
Tasha Washington (2003-04)
Audosha Kelley (2005-06)
Kaneetha Gordon (2006-07, 2007-08)
Lacey Willis (2008-09)

SECOND TEAM

Toni Bell-Yon (1990-91)
Yolanda Oliver (1992-93, 1993-94)
Jennifer Teeple (1993-94)
Christa Vaughan (1995-96)
Demetria McClouden (1998-99)
Zandrique Cason (2001-02)
Tasha Washington (2002-03)
Vandy Noldon (2003-04)

PLAYER OF THE YEAR

Renee Rice (1991-92) Tishay Lewis (2002-03)

PBC TOURNEY HONORS

ALL-TOURNAMENT TEAM

Jennifer Teeple (1993-94)
Mary Ann Merritt (1994-95)
Yolanda Oliver (1994-95)
Zandrique Cason (2001-02)
Tishay Lewis (2002-03)
Tasha Washington (2002-03, 2003-04)
Kaneetha Gordon (2006-07, 2007-08)
Lacey Willis (2007-08)

PBC TOURNAMENT MYP

Tishay Lewis (2002-03)

COACH OF THE YEAR

Roger Hodge (2002-03)

FRESHMAN OF THE YEAR

Yolanda Oliver (1991-92) Kaneetha Gordon (2003-04)

PBC PLAYER OF THE WEEK

Renee Rice

Nicole Smith

Demetria McClouden
Zandrique Cason

Tishay Lewis

Tasha Washington

Audosha Kelley

Alicia Durham Tana Griffiths Kaneetha Gordon

Lacey Willis

Lauren Hall Arpine Amirkhanyan

HE WEEK Dec. 15, 1991 Jan. 6, 1992 Jan. 13, 1992 Jan. 20, 1992 Feb. 3, 1992 Feb. 17, 1992 Feb. 24, 1992 Dec. 5, 1994 Dec. 19, 1994

FIRST TEAM Tishay Lewis (2002-03)

HONORABLE MENTION Audosha Kelley (2005-06)



HONORABLE MENTION Kaneetha Gordon (2006-07)

ALL-REGION HONORS GIA

WBCA ALL-REGION 3

Tishay Lewis (2002-03) Roger Hodge (2002-03) Region Coach of the Year Tasha Washington (2003-04) Audosha Kelley (2005-06) Kaneetha Gordon (2006-07)

DAKTRONICS SOUTH ATLANTIC

Tishay Lewis (2002-03)
Tasha Washington (2003-04)
Kaneetha Gordon (2006-07, 2007-08)
Lacey Willis (2008-09)

A.I.A.W. ALL-REGION III

Terralyn Edwards (1981-82) Aurora Campbell (1981-82)

NAIA ALL-DISTRICT 25

Gigi Gibson (1982-83) Debra Danielson (1983-84, 1984-85) Norma Faison (1984-85)

GIAC HONORS

Jan. 4, 1999
Dec. 4, 2000
Dec. 18, 2000
Jan. 14, 2002
Jan. 6, 2003
Feb. 3, 2003
Feb. 10, 2003
Dec. 8, 2003
Feb. 23, 2004
Feb. 23, 2004
Feb. 23, 2004
Feb. 29, 2004
Jan. 10, 2005
Feb. 13, 2006
Nov. 21, 2005
Nov. 27, 2006
Dec. 11, 2006
Feb. 26, 2007
Dec. 3, 2007
Dec. 3, 2007
Mar. 2, 2008
Nov. 24, 2008
Nov. 24, 2008
Dec. 1, 2008
Dec. 1, 2008
Dec. 1, 2008
Dec. 8, 2008
Nov. 30, 2009
Nov. 30, 2009

Dec. 6, 2010

ALL-CONFERENCE

Debra Danielson (1983-84, 1984-85) Norma Faison (1984-85)

DII BULLETIN

ALL-AMERICA

Tishay Lewis (2002-03) - Third Team Tasha Washington (2003-04) - Fourth Team

DAKTRONICS

ALL-AMERICA

Tishay Lewis (2002-03) - Third Team Tasha Washington (2003-04) - Honorable Mention

NCAA TMT HONORS

ALL-TOURNAMENT TEAM

Tasha Washington (2003-04)

GAIAW HONORS

ALL-CONFERENCE

Cindy Pound (1978-79, 1979-80) Terralyn Edwards (1979-80, 1981-82) Sharleen Hamilton (1980-81) Lee Harmer (1981-82)

ALL-TOURNAMENT TEAM

Terralyn Edwards (1981-82) Aurora Campbell (1981-82)

PLAYER OF THE YEAR

Cindy Pound (1979-80) Terralyn Edwards (1981-82)

COACH OF THE YEAR

B.J. Ford (1978-79, 1981-82)





SEASON-BY-SEASON RECORDS

HOME-AWAY-NEUTRAL

VEAD	RECORD	PCT.	CONFERENCE	COACH		YEAR	НОМЕ	AWAY	NEUTRAL
76-77	2-13	.133	GIAIW	B.J. Ford		76-77	1-3	1-7	0-3
77-78	2-13 4-16	.202	2-6	B.J. Ford		77-78	2-6	2-10	0-0
78-79	12-8	.600	7-3	B.J. Ford		78-79	7-3	5-2	0-3
79-80	17-7	.708	11-4	B.J. Ford		79-80	9-2	7-2	1-3
80-81	10-16	.385	3-9	B.J. Ford		80-81	6-6	3-8	1-2
81-82	20-12	.625	5-3	B.J. Ford		81-82	11-3	9-4	1-0
82-83	11-16	.407	GIAC	B.J. Ford		82-83	6-7	5-8	0-1
83-84	15-11	.577	5-7	B.J. Ford		83-84	7-4	8-6	0-1
84-85	21-7	.750	3-1	B.J. Ford		84-85	11-3	9-4	1-0
85-86	9-15	.375		B.J. Ford		85-86	6-6	3-9	0-0
86-87	9-13	NO TE	ΛM	D.J. Polu		86-87		NO TEAD	M
87-88	5-18	.217	AIVI	Larry Tapp		87-88	3-8	2-8	0-2
88-89	3-16	.125		Larry Tapp		88-89	2-10	1-10	0-1
89-90	15-9	.625	PBC	Lenny Passink		89-90	10-2	5-7	0-0
90-91	10-14	.417	5-7 (T4th)	Lenny Passink		90-91	5-6	5-8	0-0
91-92	14-13	.519	5-9 (T5th)	Lenny Passink		91-92	8-5	6-8	0-0
92-93	16-10	.615	10-6 (3rd)	Lenny Passink		92-93	9-3	7-5	0-2
93-94	17-9	.654	11-5 (3rd)	Lenny Passink		93-94	8-3	7-4	2-2
94-95	12-17	.414	8-10 (T5th)	Kim Bynum		94-95	8-4	3-11	1-2
95-96	9-18	.333	7-11 (T8th)	Kim Bynum		95-96	5-8	2-10	2-0
96-97	14-13	.519	10-9 (T5th)	Lynn Jarrett		96-97	8-5	5-7	1-1
97-98	12-16	.429	6-12 (T5th)	Lynn Jarrett		97-98	6-6	3-9	3-1
98-99	13-15	.464	6-10 (T4th-S)	Lynn Jarrett		98-99	9-6	3-8	1-1
99-00	7-19	.269	4-12 (T5th-S)	Lynn Jarrett		99-00	6-6	1-10	0-3
2000-01	10-16	.385	5-11 (5th-S)	Roger Hodge		2000-01 2001-02	7-8 7-6	3-7 2-11	0-1 2-1
2001-02	11-18	.379	7-12 (6th-S)	Roger Hodge		2001-02	13-0	10-3	2-1 4-1
2002-03	27-4	.871	17-2 (T1st-S)	Roger Hodge		2002-03	12-2	8-4	3-2
2003-04	23-8	.742	12-4 (T1st-S)	Roger Hodge		2003-04	11-2	5-8	1-3
2004-05	17-13	.567	7-9 (T4th-S)	Roger Hodge		2005-06	9-5	5-7	1-1
2005-06	15-13	.536	10-10 (T4th)	Roger Hodge		2006-07	11-3	3-9	1-2
2006-07	15-14	.517	8-8 (5th-S)	Roger Hodge		2007-08	12-1	4-9	4-1
2007-08	20-11	.645	11-9 (7th)	Roger Hodge		2008-09	9-6	7-4	1-1
2008-09	17-11	.607	12-8 (t3rd)	Matt Schmidt		2009-10	6-7	3-9	0-1
2009-10	9-17	.346	6-12 (t5th-E)	Matt Schmidt		2010-11	5-9	3-8	0-1
2010-11	8-18	.308	4-14 (5th-E)	Matt Schmidt			265-163	153-268	
	440-456	.491	181-180				.619	.363	.416
X DI	UCTD	ONIC TA	TONATENTO	DIGET	O T T 1	. Х тт	TIME	MG	ODDONIENT

ARMSTRONG WOMEN'S BASKETBALL ALL-TIME VS. OPPONENTS

Alabama-Huntsville2-4
Allen2-0
Anderson1-2
Atlanta Christian1-0
Augusta State28-27
Barry University2-2
Barton0-2
Bellarmine0-1
Belmont Abbey0-1
Berry College3-10 Bluefield College0-0
Bluefield College0-0
Brewton-Parker8-1
Brunswick CC2-0
Cal Poly Pomona1-0
Cal State Los Angeles1-0
Carson-Newman2-1
Catawba0-2 Central Florida2-1
Charleston (W. Va.)0-1
Charleston (w. va.)
Claffin0-3
Clayton State10-22
Coastal Georgia0-0
Coker
Columbia4-1
Columbus State20-27
Concord (W. Va.)1-0
Converse1-2
Converse
Davis & Elkins1-0
Eckerd5-1
Edinboro (Pa.)0-1
Edward Waters8-1
Elizabeth City State0-2
Fairmont State1-0

Fayetteville State	3-5
Ferris State	0-1
Fort Vallev State	1-10
Flagler	18-3
Florida	0-1
Florida Atlantic	0-2
Florida Memorial	3-1
Florida Southern	0-2
Florida Tech	7-9
Francis Marion	15-21
Gardner-Webb	0-1
Georgia BaptistGeorgia College & State	1-1
Georgia College & State	23-45
Georgia SouthernGeorgia Southwestern	0-8
Georgia Southwestern	14-11
Georgia Tech	1-4
Kennesaw State	16-17
Knoxville	0-2
Lander	25-13
Lenoir-Rhyne	2-4
Limestone	1-1
Livingstone	0-1
Lynn	1-0
Mars Hill	4-1
Mesa State	1-0
Miami Dade North	0-1
Michigan-Dearborn	0-1
Montevallo	0-2
Morris College	3-1
Mount Olive	1-1
Newberry	0-2
Nicholls State	0-1
North Alabama	1-1
North Carolina Central North Florida	I-I
North Fiorida	/-13

ME YE. OH OH	M1 1 1 1
North Georgia	18-11
Northern Michigan	0-1
Northwood (Mich.)	1-0
Nova Southeastern	2-1
Paine	2-5
Pfeiffer	3-0
Piedmont	13-4
Presbyterian (S.C.)	3-3
Queens (N.C.)	1-0
Ouincy]-()
Rollins	5-4
Savannah State	14-20
Shaw	2-1
Shorter	3-6
South Florida	1-1
Spartanburg Methodist	1-1
Spelman	5-2
Stetson	2-0
Saint Leo	9-3
Tampa Tennessee Wesleyan	1-3 0 1
Tift	0-1 1 <i>1</i> _1
Troy State	1 4-4
Tusculum	2-0
UNC Asheville	1-2
UNC Pembroke	23-11
USC Aiken	20-20
USC Upstate	15-17
Valdosta State	4-9
Voorhees	1-0
West Georgia	1-11
Wingate	1-1
Winthrop	3-4
Young Harris	0-0
Overall	440-456
Bold indicates 2011-12 opponent.	
	100 900



	1976-77	(2-13)
<u> </u>		

Nov. 16	Paine	L 48-59
Dec. 1	at Paine	L 53-80
Jan. 8	Tift	W 62-61
Jan. 14	at Claflin	L 50-103
Jan. 17	at Georgia Southern	L 48-74
Jan. 27	at Georgia Tech	L 54-57
Jan. 28	at Piedmont	L 57-70
Flagler Invitati	onal	
Feb. 4	vs. Miami Dade North	L 59-73
Feb. 5	vs. Central Florida	L 48-62
Feb. 5	vs. Florida	L 47-82
Feb. 11	at Spelman	L 44-48 ot
Feb. 12	at Atlanta Christian	W 76-38
Feb. 15	Georgia Southern	L 40-58
Feb. 19	at Tift	L 39-98
Feb. 22	Claflin	L 32-83

1977-78 (4-16, 2-6 GAIAW)

Nov. 12	at Tift *	L 68-83
Nov. 18	Piedmont	L 39-62
Nov. 19	Georgia Baptist	L 52-57
Dec. 2	Georgia College *	W 71-69
Dec. 3	at Georgia Tech *	L 36-90
Dec. 9	at Charleston Baptist	L 42-61
Jan. 7	North Georgia	L 46-82
Jan. 13	Georgia Tech *	L 73-90
Jan. 17	Augusta *	L 64-75
Jan. 20	at Spartanburg Methodist	L 60-77
Jan. 21	at Converse	L 58-63
Jan. 27	at Piedmont	W 85-75
Jan. 28	at North Georgia	L 52-60
Jan. 31	at Augusta *	L 67-87
Feb. 3	Tift *	W 71-55
Feb. 4	at Georgia College *	L 57-71
Feb. 9	at USC Aiken	L 47-75
Feb. 10	Charleston Baptist	L 39-49
Feb. 17	at Georgia Baptist	W 70-59
Feb. 18	at Spelman	L 66-76
* GAIAW Conf	erence	

1978-79 (12-8, 7-3 GAIAW)

Nov. 18	Spartanburg Methodist	W 79-64			
Dec. 2	at Georgia Southwestern *	W 83-59			
Dec. 4	at Georgia College *	W 77-44			
Dec. 9	USC Aiken	L 63-66			
North Georgia	Christmas Invitational				
Dec. 11	vs. Berry	L 67-79			
Dec. 12	vs. Troy State	L 55-81			
Jan. 5	Berry	W 79-73			
Jan. 6	Georgia Tech *	L 71-80			
Jan. 10	Augusta *	L 57-60			
Jan. 12	Tift *	W 79-69			
Jan. 13	North Georgia	W 62-59			
Jan. 25	Georgia College *	W 78-66			
Jan. 27	at Georgia Tech *	W 61-51			
Jan. 29	Charleston Baptist	W 71-55			
Feb. 2	at USC Aiken	L 79-88			
Feb. 11	Georgia Southwestern *	W 70-54			
Feb. 14	at Augusta *	L 76-79			
Feb. 17	at Tift *	W 102-99 o			
Feb. 20	at Charleston Baptist	W 76-63			
GAIAW State T	GAIAW State Tournament				
Feb. 22	vs. North Georgia	L 60-85			

1979-80 (17-7 , 11-4 GAIAW)

Nov. 19	at Savannah State	W 80-71
Nov. 26	at Central Florida	W 98-77
Nov. 28	Georgia College *	L 65-73
Dec. 1	at Georgia Southwestern *	W 84-64
Dec. 8	Winthrop	W 78-70
North Georgia Christmas Invitational		
Dec. 13	vs. Georgia Southern	L 78-87
Dec. 14	vs. Tennessee Wesleyan	L 75-90

Jan. 5	Georgia Southwestern *	W 71-59
Jan. 8	Augusta **	W 80-72
Jan. 12	West Georgia **	W 73-62
Jan. 14	at Georgia College *	L 59-68
Jan. 16	at Fort Valley State *	L 71-82
Jan. 22	Central Florida	W 87-74
Jan. 25	at Tift *	W 81-62
Jan. 26	at Berry **	W 76-73
Feb. 1	Tift *	W 78-67
Feb. 2	North Georgia **	W 65-52
Feb. 8	Fort Valley State *	L 77-84
Feb. 9	at Charleston Baptist	W 86-56
Feb. 13	at Augusta **	W 77-76
Feb. 16	Charleston Baptist	W 86-56
Feb. 18	Savannah State *	W 98-75
GAIAW State Tournament (Rome)		
Feb. 20	vs. Piedmont	W 78-77
Feb. 21	vs. West Georgia	L 64-67
* GAIAW South Conference		
** GAIAW No	rth Conference	

1980-81 (10-16 . 3-9 GAIAW)

Nov. 14	at Rollins	W 83-26
Nov. 14	vs. Tampa	L 45-50
Nov. 15	at Stetson	W 78-68
Nov. 17	Savannah State	L 54-74
Dec. 5	Berry *	L 72-84
Dec. 11	Fort Valley State *	L 71-75
Dec. 13	at Winthrop	L 51-81
North Georgia	Christmas Invitational	
Dec. 18	vs. North Alabama	L 60-70
Dec. 19	at North Georgia	W 81-74 ot
Jan. 5	Augusta *	W 66-61
Jan. 9	Shorter *	L 61-66
Jan. 10	Winthrop	W 70-52
Jan. 12	at Savannah State	L 61-77
Jan. 16	Georgia Southwestern *	W 77-74 ot
Jan. 17	Flagler	W 82-67
Jan. 23	Georgia College *	L 78-79
Jan. 30	Tift *	W 79-76
Feb. 6	at Fort Valley State *	L 62-63
Feb. 7	West Georgia *	L 54-71
Feb. 9	Charleston Baptist	W 55-48
Feb. 13	at Tift *	L 67-80
Feb. 14	at Georgia College *	L 60-62
Feb. 16	at Charleston Baptist	L 57-69
Feb. 20	at Georgia Southwestern *	L 58-63
GAIAW State T	Tournament (Carrollton)	
Feb. 25	vs. North Georgia	W 63-56
Feb. 26	vs. Fort Valley State	L 56-82
* GAIAW Con:	ference	

1981-82 (20-12, 5-3 GAIAW)

Nov. 17	at Savannah State	W 90-86
	hern Tipoff Tournament	>0 00
Nov. 20	vs. North Georgia	W 65-63
Nov. 21	at Georgia Southern	L 49-74
Nov. 23	at Georgia Southwestern	L 65-84
Nov. 30	at Winthrop	L 74-88
Dec. 3	at Georgia Southern	L 58-73
Dec. 5	West Georgia *	L 70-89
Dec. 10	at Stetson	W 85-80
Dec. 11	at South Florida	L 58-65
Dec. 16	at Augusta *	W 60-57
Dec. 17	Winthrop	L 59-69
Dec. 19	North Georgia	W 72-59
Jan. 8	Shorter *	W 70-62
Jan. 11	Augusta *	W 77-70
Jan. 13	Brewton-Parker	W 71-52
Jan. 16	Piedmont	W 74-58
Jan. 20	Savannah State	W 65-60
Jan. 22	at Berry	L 54-77
Jan. 23	at Shorter *	W 74-70
Jan. 25	at Brewton-Parker	W 67-56
Jan. 29	Tift *	W 60-45

Y 20	0 1 77 11	XX 50 54
Jan. 30	South Florida	W 78-74
Feb. 1	Georgia Southwestern	W 79-71
Feb. 5	Georgia College	W 69-60
Feb. 8	at Charleston Baptist	W 65-53
Feb. 12	at Georgia College	W 75-61
Feb. 13	at Tift *	L 68-72
Feb. 19	at West Georgia *	L 69-77
Feb. 22	Charleston Baptist	W 68-61
GAIAW State Tournament (Savannah)		
Feb. 26	Augusta	W 64-59
Feb. 27	West Georgia	L 57-70
AIAW Region III Tournament (Orlando)		
Mar. 12	vs. Florida International	L 77-81
* GAIAW Confe	erence	

1982-83 (II-16)

Nov. 20	at Brunswick JC	W 53-52
Nov. 22	Edward Waters	W 70-63
Nov. 27	at Florida International	L 59-83
Nov. 29	at Flagler	W 80-58
Dec. 1	Piedmont	L 51-70
Dec. 4	Georgia Southwestern	L 52-65
Dec. 6	Savannah State	L 44-63
Dec. 8	at Augusta	W 70-68
Dec. 13	Kennesaw State	W 66-53
Dec. 14	North Georgia	W 62-58
Jan. 7	at North Georgia	L 65-79
Jan. 8	at Kennesaw State	L 50-65
Jan. 11	at Edward Waters	W 66-58
Jan. 14	UNC Asheville	L 58-67
Jan. 17	Augusta	L 63-77
Jan. 24	Brunswick JC	W 62-43
Jan. 28	Tift	W 78-51
Jan. 29	West Georgia	L 56-67
Feb. 1	at Savannah State	L 41-71
Feb. 4	Georgia College	W 68-56
Feb. 5	Knoxville	L 65-85
Feb. 12	at Knoxville	L 78-96
Feb. 18	at Tift	W 87-64
Feb. 19	at Piedmont	L 69-82
Feb. 25	at West Georgia	L 66-89
Feb. 26	at Georgia Southwestern	L 51-71
NAIA District 2.	5 Playoffs	
Feb. 28	at Berry	L 59-82

1983-84 (15-11, 5-7 GIAC)

Nov. 16	Georgia Southwestern	L 64-72
Nov. 21	Edward Waters	W 83-72
Nov. 29	Berry *	L 64-79
Dec. 1	Georgia College *	L 79-88
Dec. 9	at Central Florida	L 60-85
Dec. 10	at Flagler	W 77-72 2ot
Dec. 14	at Augusta	L 68-80
Dec. 15	Kennesaw State	W 71-62
Jan. 6	at Piedmont *	W 88-63
Jan. 7	at North Georgia *	W 71-59
Jan. 11	Augusta	W 87-85
Jan. 13	Shorter *	L 71-86
Jan. 14	Tift	W 85-72
Jan. 16	at Edward Waters	W 87-72
Jan. 18	Savannah State	W 83-80
Jan. 21	at Eckerd	W 79-47
Jan. 22	at Saint Leo	W 70-68
Jan. 28	North Georgia *	W 76-69
Jan. 30	at Georgia Southwestern *	L 55-86
Feb. 3	at Georgia College *	W 91-76
Feb. 4	at Tift	W 82-76
Feb. 6	at Savannah State	L 62-79
Feb. 17	at Shorter *	L 63-78
Feb. 18	at Berry *	L 51-81
Feb. 25	Piedmont *	W 76-59
NAIA District 2	5 Playoffs	
Feb. 28	at Paine	L 66-72
* GIAC Conference	ence	





	1984-85 (21-7)	
Nov. 16	at Georgia College	W 85-76
Nov. 17	at Tift	W 78-59
Nov. 27	Berry	W 66-65
Dec. 7	at Rollins	W 86-61
Dec. 8	at Flagler	W 96-46
Dec. 10	North Georgia	W 92-52
Dec. 12	Kennesaw State	W 93-55
Jan. 4	at Kennesaw State	W 80-68
Jan. 5	at Georgia Southwestern	L 62-75
Jan. 7	Carson Newman	L 63-73
Jan. 11	Winthrop	W 78-67
Jan. 12	Paine	W 82-65
Jan. 15	Augusta	W 92-77 ot
Jan. 18	at North Georgia	W 74-59
Jan. 19	at Piedmont	W 90-72
Jan. 22	Edward Waters	W 86-75
Jan. 25	Piedmont	W 98-70
Jan. 26	Flagler	W 83-47
Feb. 1	Shorter	L 68-87
Feb. 2	Tift	W 105-66
Feb. 6	Georgia Southwestern	L 66-69
Feb. 8	at Paine	W 79-70
Feb. 13	Georgia College	W 95-86
Feb. 15	at Shorter	W 69-68
Feb. 16	at Berry	L 67-98
Feb. 22	at Augusta	L 86-96
NAIA Distric	t 25 Playoffs	
Feb. 25	Georgia College	W 79-77
Feb 27	at Rerry	L.61-72

	1985-86 (9-15)	
Nov. 23	Rollins	W 72-51
Nov. 26	Flagler	W 105-68
Nov. 30	Piedmont	W 62-59
Dec. 2	Georgia Southwestern	L 66-83
Dec. 8	North Georgia	W 83-78
Dec. 10	Berry	L 69-92
Dec. 13	at UNC Asheville	L 72-77
Jan. 4	Shorter	L 72-84
Jan. 8	Fort Valley State	L 65-89
Jan. 10	at Piedmont	W 86-78
Jan. 11	at North Georgia	L 53-61
Jan. 13	at Kennesaw State	W 94-86
Jan. 18	at Flagler	W 88-54
Jan. 20	Augusta	W 88-82
Jan. 24	Kennesaw State	L 77-78
Jan. 25	UNC Asheville	W 85-71
Jan. 27	at Fort Valley State	L 79-80
Jan. 30	at Berry	L 71-83
Feb. 1	at Shorter	L 61-62
Feb. 5	at Georgia Southwestern	L 68-88
Feb. 15	at Georgia College	L 77-84
Feb. 17	at Winthrop	L 52-72
Feb. 21	Georgia College	L 78-87
Feb. 22	at Augusta	L 57-63
	-	

1900-01	NO	ICAI
1027	99 /E	10\

Jan. 9 at Valdosta State L 42-103 Jan. 14 Edward Waters W 62-51		/	
Jan. 18 Flagler W 74-68 Jan. 21 Georgia Southern L 55-93 Jan. 23 Columbia W 98-84 Jan. 27 West Georgia L 24-79 Jan. 30 Georgia College L 51-102 Feb. 4 Savannah State L 48-81	Jan. 21	Georgia Southern	L 55-93
	Jan. 23	Columbia	W 98-84
	Jan. 27	West Georgia	L 24-79
	Jan. 30	Georgia College	L 51-102

Feb. 6	at Flagler	W 58-49
Feb. 11	N Savannah State	L 52-69
Feb. 13	at Columbia	W 79-67
Feb. 16	Fort Valley State	L 68-109
Feb. 18	at Paine	L 47-108
Feb. 20	at Georgia College	L 76-114
Feb. 22	N Savannah State	L 66-78
Feb. 25	at Georgia Southern	L 34-89

1988-89 (3-21)

North Georgia Invitational		
Nov. 18	at North Georgia	L 56-84
Nov. 19	vs. Cumberland (Ky.)	L 55-112
Nov. 21	Georgia College	L 65-97
Nov. 23	Florida Atlantic	L 43-106
Nov. 26	Valdosta State	L 48-98
Dec. 6	at Savannah State	L 42-60
Dec. 9	at West Georgia	L 68-96
Dec. 10	at Alabama-Huntsville	L 45-59
Jan. 7	Converse	L 44-88
Jan. 13	Edinboro (Pa.)	L 48-97
Jan. 17	at Eckerd	L 43-77
Jan. 18	at Tampa	L 69-81
Jan. 21	West Georgia	L 32-95
Jan. 24	Flagler	L 56-67
Jan. 25	at Savannah State	L 44-71
Jan. 28	Columbia	L 66-73
Feb. 4	Alabama-Huntsville	L 51-81
Feb. 6	Savannah State	W 67-60
Feb. 8	at Columbia	W 54-53
Feb. 11	at Valdosta State	L 28-92
Feb. 14	at Flagler	L 52-65
Feb. 16	Florida Memorial	W 84-81
Feb. 18	at Georgia College	L 36-79
Feb. 21	Savannah State	L 60-67

	01
1989-90 (IS-	10.1

Nov. 21	Florida Tech	W 83-78 ot
Nov. 25	Saint Leo	W 67-45
Nov. 30	at Coker	W 67-59
Dec. 3	at Tampa	W 56-52
Dec. 9	Florida Atlantic	L 35-73
Dec. 11	at Saint Leo	W 78-56
Dec. 13	at Florida Tech	L 46-69
Jan. 11	Savannah State	W 63-57
Jan. 13	at Rollins	L 63-87
Jan. 20	at Columbus	L 76-79
Jan. 22	Eckerd	W 75-65
Jan. 24	USC Spartanburg	L 57-70
Jan. 27	Alabama-Huntsville	W 64-45
Jan. 30	Coker	W 70-62
Feb. 3	at USC Spartanburg	L 38-63
Feb. 5	Georgia College	W 73-65
Feb. 7	at Flagler	W 76-44
Feb. 10	at Piedmont	W 64-46
Feb. 12	at USC Aiken	L 49-70
Feb. 15	at Savannah State	L 52-66
Feb. 17	Piedmont	W 72-40
Feb. 19	at Georgia College	L 54-71
Feb. 21	Flagler	W 69-51
Feb. 24	Columbus	W 75-57

1990-91 (10-14, 5-7 PBC)

Jan. 12	USC Aiken *	L 43-61
Jan. 19	Columbus *	W 57-55
Jan. 23	Savannah State	L 37-52
Jan. 26	at Francis Marion *	L 81-85 2ot
Jan. 30	at USC Spartanburg *	L 37-52
Feb. 2	Lander *	W 51-49
Feb. 5	Flagler	W 69-40
Feb. 9	at USC Aiken *	L 38-49
Feb. 12	at Flagler	W 77-48
Feb. 16	Francis Marion *	W 56-54
Feb. 20	Georgia College *	L 52-54
Feb. 23	at Columbus *	L 52-64
* Peach Belt At	hletic Conference	

1991-92 (14-13, 5-9 PBC)

Nov. 24	Saint Leo	L 74-77
Nov. 27	at Spelman	W 70-51
Dec. 9	at Flagler	W 63-38
Dec. 11	at Saint Leo	W 76-60
Dec. 14	at Florida Tech	L 55-72
Jan. 4	Georgia College *	L 68-76
Jan. 6	at Brewton-Parker	W 70-69 ot
Jan. 8	Francis Marion *	L 64-66
Jan. 11	at Lander *	L 61-63 ot
Jan. 13	Savannah State	W 69-64
Jan. 15	at Augusta *	L 45-61
Jan. 18	USC Aiken *	L 69-75
Jan. 22	at Columbus *	L 59-81
Jan. 25	USC Spartanburg *	L 58-75
Jan. 27	Savannah State	L 62-63
Jan. 29	at Georgia College *	L 59-66
Feb. 1	at USC Spartanburg *	W 69-56
Feb. 5	Columbus *	W 60-52
Feb. 8	Lander *	W 81-44
Feb. 10	Flagler	W 66-38
Feb. 12	Augusta *	W 63-46
Feb. 15	at Francis Marion *	L 54-58
Feb. 17	Spelman	W 79-49
Feb. 19	Brewton-Parker	W 89-84
Feb. 22	at USC Aiken *	W 56-53
Peach Belt Athl	etic Conference Tmt (Augusta,)
Feb. 26	USC Spartanburg	W 72-53
Feb. 28	at Augusta	L 63-71

1992-93 (16-10, 10-6 PBC)

	7 2 3 2 2 2 7 2 2 2 2 .	
North Georgia l	Invitational	
Nov. 20	North Georgia	W 68-53
Nov. 21	vs. Cumberland (Ky.)	L 67-68
Nov. 24	Brewton-Parker	W 62-55
Nov. 29	Presbyterian	L 70-74 ot
Dec. 3	at Brewton-Parker	L 58-80
Dec. 5	Saint Leo	W 75-53
Dec. 10	North Georgia	W 69-65
Dec. 12	at Voorhees	W 58-33
Dec. 17	at Saint Leo	W 67-49
Jan. 7	Georgia College *	W 68-51
Jan. 9	at USC Spartanburg *	L 57-83
Jan. 11	at Lander *	W 63-53
Jan. 16	at Columbus *	L 62-69
Jan. 18	Augusta *	L 49-62
Jan. 23	UNC Pembroke *	W 73-61
Jan. 25	at Francis Marion *	W 56-39
Jan. 30	at USC Aiken *	W 65-57
Feb. 1	at Augusta *	L 57-69
Feb. 6	USC Spartanburg *	L 68-79
Feb. 8	Columbus *	W 82-56
Feb. 11	Francis Marion *	W 52-42
Feb. 15	Lander *	W 75-44
Feb. 20	at UNC Pembroke *	W 74-42
Feb. 22	USC Aiken *	W 71-59
Feb. 27	at Georgia College *	L 63-69 ot
Peach Belt Athl	etic Conference Tmt (Augusta))
Mar. 4	vs. Columbus	L 60-70





1993-94 (17-9, 11-5 PBC)

N. J. C. J.	D . CI .	
North Georgia Rotary Classic		
Nov. 19	vs. Claflin	L 71-92
Nov. 20	vs. Piedmont	W 78-60
Nov. 23	at Savannah State	L 68-75 ot
Dec. 2	Brewton-Parker	W 54-45
Dec. 6	at Brewton-Parker	W 53-44
Dec. 8	at Coker	W 48-37
Dec. 11	Florida Tech	W 69-60
Jan. 6	at Georgia College *	L 60-62
Jan. 8	USC Spartanburg *	L 56-70
Jan. 10	Lander *	W 83-35
Jan. 15	Columbus *	L 56-63
Jan. 17	Augusta *	W 67-56
Jan. 22	at UNC Pembroke *	W 64-55
Jan. 24	at Francis Marion *	L 43-45
Jan. 26	Savannah State	L 77-79 ot
Jan. 29	USC Aiken *	W 61-55
Jan. 31	at Augusta *	W 66-59
Feb. 5	at USC Spartanburg *	L 42-69
Feb. 10	Francis Marion *	W 72-56
Feb. 14	at Lander *	W 60-59
Feb. 16	at Columbus *	W 62-61
Feb. 19	UNC Pembroke *	W 74-44
Feb. 21	at USC Aiken *	W 59-48
Feb. 26	Georgia College *	W 66-64
Peach Belt Ath	letic Conference Tmt (Augusta	1)
Mar. 3	vs. USC Aiken	W 72-60
Mar. 5	vs. Columbus	L 64-71
* Peach Belt Athletic Conference		

1994-95 (12-17, 8-10 PBC)

Savannah News Press Holiday Classic		
Nov. 23	vs. Savannah State	L 65-82
Nov. 26	at North Florida	L 59-76
Nov. 30	Coker	W 77-75
Dec. 3	at Valdosta State	L 62-80
Dec. 10	at Rollins	L 53-80
Dec. 13	Kennesaw State *	L 86-87
Lady Pirate In	vitational	
Dec. 17	North Florida	W 79-70
Dec. 18	Mars Hill	L 56-81
Dec. 30	at Georgia Southern	L 47-97
Jan. 4	at USC Aiken *	W 58-53
Jan. 11	Augusta *	L 77-74
Jan. 14	at Francis Marion *	L 58-76
Jan. 16	Georgia College *	W 75-45
Jan. 18	at Columbus *	L 53-70
Jan. 21	USC Spartanburg *	L 72-77
Jan. 25	at UNC Pembroke *	L 78-79
Jan. 28	Lander *	W 69-59
Feb. 1	USC Aiken *	W 67-55
Feb. 4	at Kennesaw State *	L 70-80
Feb. 8	at Augusta *	L 65-72
Feb. 11	Francis Marion *	W 59-54
Feb. 13	at Georgia College *	L 70-75
Feb. 15	Columbus *	L 70-75
Feb. 18	at USC Spartanburg *	L 46-68
Feb. 22	UNC Pembroke *	W 63-60
Feb. 25	at Lander *	W 64-61
Peach Belt Athletic Conference Tmt (Augusta)		
Mar. 1	vs. Kennesaw State	W 67-65
Mar. 3	at Augusta	W 82-65
Mar. 4	vs. USC Spartanburg	L 49-69

1995-96 (9-18, 7-11 PBC)

Bellarmine Invitational				
Nov. 18	vs. North Alabama	W 69-65		
Nov. 29	at Bellarmine	L 50-83		
Savannah N	ews Press Holiday Classic			
Nov. 22	vs. Savannah State	W 71-57		
Nov. 29	Lenoir-Rhyne	L 75-80		
Lady Pirate Invitational				
Dec. 2	Barton	L 70-73		
Dec. 3	Clayton State	L 55-70		

Dec. 16	at Saint Leo	L 71-78
Dec. 31	Michigan - Dearborn	L 63-67 ot
Jan. 3	USC Aiken *	W 85-50
Jan. 6	at Kennesaw State *	L 59-80
Jan. 10	at Augusta *	L 59-68
Jan. 13	Francis Marion *	L 54-69
Jan. 15	at Georgia College *	L 70-74
Jan. 17	Columbus *	L 53-59
Jan. 20	at USC Spartanburg *	L 61-95
Jan. 24	UNC Pembroke *	W 80-71
Jan. 27	at Lander *	W 57-55
Jan. 31	at USC Aiken *	W 69-59
Feb. 3	Kennesaw State *	W 74-63
Feb. 7	Augusta *	L 72-74
Feb. 10	at Francis Marion *	L 57-65
Feb. 12	Georgia College *	W 75-65
Feb. 14	at Columbus *	L 62-88
Feb. 17	USC Spartanburg *	L 70-73 ot
Feb. 21	at UNC Pembroke *	L 81-82
Feb. 24	Lander *	W 69-60
Peach Belt Ath	letic Conference Tmt (Milledge	eville)
Feb. 28	at Georgia College	L 60-76

1996-97 (14-13, 10-8 PBC)

Nov. 23	at Charleston Southern	L 44-67
Nov. 25	Saint Leo	W 65-62
Dec. 1	Barry	W 59-51
North Florida T	Tournament	
Dec. 6	vs. Alabama-Huntsville	L 53-68
Dec. 7	vs. Brewton-Parker	W 75-57
Dec. 10	at Clayton State	L 67-76
Dec. 14	Presbyterian	W 58-54
Dec. 17	Clayton State	L 43-52
Jan. 2	at USC Aiken *	W 64-47
Jan. 4	Kennesaw State *	W 78-63
Jan. 8	Augusta State *	L 61-76
Jan. 11	at Francis Marion *	L 33-69
Jan. 13	Georgia C&SU *	L 54-72
Jan. 15	at Columbus State *	W 70-65
Jan. 18	USC Spartanburg *	L 63-72
Jan. 22	at UNC Pembroke *	W 80-72
Jan. 25	Lander *	W 54-46
Jan. 29	USC Aiken *	L 51-79
Feb. 1	at Kennesaw State *	L 58-76
Feb. 6	at Augusta State *	L 61-63
Feb. 8	Francis Marion *	W 61-58
Feb. 10	at Georgia C&SU *	L 60-79
Feb. 12	Columbus State *	W 58-56
Feb. 15	at USC Spartanburg *	W 84-78
Feb. 19	UNC Pembroke *	W 78-62
Feb. 22	at Lander *	W 68-52
Peach Belt Athletic Conference Tmt (Milledgeville)		
Feb. 26	vs. Georgia C&SU	L 54-68

1997-98 (12-16, 5-11 PBC)

Nov. 19	at Presbyterian	L 55-69
Nov. 22	at Savannah State	W 66-61
Nov. 24	Barton	L 60-65
Nov. 29	at Lynn	W 74-56
Nov. 30	at Barry	L 40-82
Horton Home (Christmas Classic	
Dec. 5	vs. Georgia Southwestern	W 66-59
Dec. 6	vs. Piedmont	W 54-43
Dec. 10	at Kennesaw State *	L 59-81
Dec. 13	Clayton C&SU *	W 58-49
Dec. 15	Florida Tech	W 59-47
Dec. 17	Augusta State *	L 56-80
Dec. 30	Davis & Elkins	W 69-55
Jan. 3	Georgia C&SU *	L 55-74
Jan. 8	at Francis Marion *	L 53-69
Jan. 10	Lander *	W 72-55
Jan. 17	at Columbus State *	L 52-90
Jan. 21	North Florida *	L 38-52
Jan. 24	at Georgia C&SU *	L 77-93
Jan. 28	UNC Pembroke *	W 56-48

Jan. 31	at Augusta State *	L 79-83	
Feb. 2	USC Spartanburg *	W 75-64	
Feb. 4	at North Florida *	L 42-58	
Feb. 7	Columbus State *	L 82-84	
Feb. 11	Kennesaw State *	L 50-74	
Feb. 14	at USC Aiken *	W 58-50	
Feb. 17	at Clayton C&SU *	L 58-61	
Peach Belt Athletic Conference Tmt (Savannah)			
Feb. 20	Lander	W 71-65	
Feb. 22	Columbus State	L 71-81	

1998-99 (13-15, 6-10 PBC)

North Florida Tip-Off Classic		
Nov. 14	vs. Florida Tech	L 78-80
Nov. 15	vs. Florida Memorial	W 69-56
Nov. 18	at Augusta State *	W 58-54
Nov. 22	at Valdosta State	L 60-78
Nov. 24	Morris College	W 59-56
Nov. 28	at Belmont Abbey	L 58-79
Dec. 3	Florida Tech	W 78-72
Dec. 5	Savannah State	W 74-61
Dec. 9	Kennesaw State *	L 52-76
Dec. 12	at Clayton C&SU *	W 75-41
Dec. 18	Quincy	W 71-62
Dec. 19	Lenoir-Rhyne	L 57-60
Jan. 2	at Georgia C&SU *	L 73-85
Jan. 6	Francis Marion *	L 65-76
Jan. 9	at Lander *	L 56-69
Jan. 16	Columbus State *	L 78-85
Jan. 20	at North Florida *	L 61-64
Jan. 23	Georgia C&SU *	L 41-68
Jan. 27	at UNC Pembroke *	L 67-71
Jan. 30	Augusta State *	W 68-52
Feb. 1	at USC Spartanburg *	W 59-44
Feb. 3	North Florida *	W 51-50
Feb. 6	at Columbus State *	L 59-96
Feb. 10	at Kennesaw State *	L 39-60
Feb. 13	USC Aiken *	W 103-61
Feb. 17	Clayton C&SU *	W 84-62
Peach Belt Athletic Conference Tmt (Savannah)		
Feb. 19	UNC Pembroke	W 69-60
Feb. 21	Kennesaw State	L 75-78

1999-2000 (7-19, 4-12 PBC)

Lady Pirate/Chatham Orthopaedic TipOff Classic		
Nov. 19	Florida Memorial	W 86-53
Nov. 20	Presbyterian	L 51-61
Nov. 23	Valdosta State	W 58-56
Mount Olive Th	anksgiving Classic (Mt. Olive,	N.C.)
Nov. 26	vs. Fayetteville State	L 58-69
Nov. 27	vs. Elizabeth City State	L 51-59
Dec. 1	at Morris College	L 67-70
Dec. 4	at Savannah State	L 58-64
Dec. 11	at Kennesaw State *	L 57-70
Eckerd College	Holiday Sunspree Classic	
Dec. 17	at Eckerd	W 74-57
Dec. 18	vs. Rollins	L 66-89
Dec. 30	Catawba	L 44-57
Jan. 2	Georgia College & State *	L 78-82
Jan. 5	at Francis Marion *	L 56-76
Jan. 8	Lander *	L 58-62
Jan. 15	at Columbus State *	L 56-75
Jan. 19	North Florida *	L 68-77
Jan. 22	at Georgia College & State *	L 64-69
Jan. 26	UNC Pembroke *	W 64-63
Jan. 29	Kennesaw State *	L 59-68
Feb. 2	at North Florida *	L 54-60
Feb. 5	Columbus State *	W 77-75
Feb. 12	at USC Aiken *	L 76-87
Feb. 16	at Clayton College & State *	L 76-78
Feb. 19	USC Spartanburg *	W 53-45
Feb. 23	at Augusta State *	L 59-62
Feb. 26	Clayton College & State *	W 74-65





2000-01 (10-16, 5-11 PBC)

Lady Pirate/Chatham Orthopaedic TipOff Classic		
Nov. 17	Mount Olive	W 81-68
Nov. 18	Northern Michigan	L 64-80
Catawba AllSpo	ort Classic	
Nov. 24	at Catawba	L 63-75
Nov. 25	vs. Livingstone	L 48-66
Nov. 29	at Spelman	W 79-61
Dec. 6	Spelman	W 90-56
Dec. 9	Kennesaw State *	L 54-78
Dec. 12	Savannah State	W 78-64
Dec. 15	Lenoir-Rhyne	L 56-69
Dec. 30	Gardner-Webb	L 81-88
Jan. 3	Francis Marion *	W 75-72 ot
Jan. 6	at Lander *	W 76-74
Jan. 8	Nova Southeastern	W 84-71
Jan. 13	Columbus State *	L 58-84
Jan. 17	at North Florida *	L 69-71
Jan. 20	at Georgia College & State *	L 64-75
Jan. 24	at UNC Pembroke *	L 72-77
Jan. 27	at Kennesaw State *	L 60-87
Jan. 31	North Florida *	W 57-54
Feb. 3	at Columbus State *	L 41-96
Feb. 5	Georgia College & State *	L 67-83
Feb. 10	USC Aiken *	L 60-61
Feb. 14	Clayton College & State *	L 51-76
Feb. 17	at USC Spartanburg *	W 73-58
Feb. 21	Augusta State *	W 66-61
Feb. 24	at Clayton College & State *	L 58-61

2001-02 (11-18, 7-12 PBC)

2001 Armstrong/Chatham Orthopaedics TipOff Classic		
Nov. 16	Fayetteville State	L 76-91
Nov. 17	Ferris State	L 65-76
Nov. 21	at Fort Valley State	L 47-53
Nov. 24	at Nicholls State	L 51-62
Nov. 28	at Francis Marion *	L 56-80
Dec. 1	Lander *	W 57-52
Dec. 4	Savannah State	W 69-48
Dec. 10	at Savannah State	W 46-45
Dec. 19	at Lenoir-Rhyne	L 62-76
Jan. 5	USC Spartanburg *	W 66-52
Jan. 7	at UNC Pembroke *	L 75-77 ot
Jan. 9	USC Aiken *	L 61-74
Jan. 12	Columbus State *	W 61-45
Jan. 16	Francis Marion *	W 50-48
Jan. 19	at USC Spartanburg *	L 54-67
Jan. 23	GC&SU *	L 58-66
Jan. 26	UNC Pembroke *	L 53-56
Jan. 30	at Augusta State *	W 70-69
Feb. 2	at Kennesaw State *	L 69-72
Feb. 4	at Clayton State *	L 50-64
Feb. 6	North Florida *	L 64-71
Feb. 9	Clayton State *	W 65-53
Feb. 13	at North Florida *	L 59-67
Feb. 16	at Columbus State *	L 63-73
Feb. 20	at GC&SU *	L 65-68
Feb. 23	Kennesaw State *	W 75-68
Peach Belt Conference Tournament (Columbus, Ga.)		
Feb. 26	vs. UNC Pembroke	W 82-73
Feb. 28	vs. Kennesaw State	W 62-57
Mar. 2	vs. GC&SU	L 64-72

2002-03 (27-4, 17-2 PBC)

2002 FMU/Sleep Inn Classic (Florence, S.C.)		
Nov. 22	vs. Pfeiffer	W 54-49
Nov. 23	vs. Anderson	W 96-61
Dec. 4	at Rollins	W 65-54
Dec. 7	Clayton State *	W 72-53
Dec. 17	at Shaw	L 43-64
2002 Chatham Orthopaedics Christmas Classic		
Dec. 20	Wingate	W 91-55
Dec. 21	Fort Valley State	W 89-73
Dec. 30	Valdosta State	W 69-45
Jan. 2	Francis Marion *	W 81-48

Jan. 4	at Lander *	W 82-72
Jan. 8	Spelman	W 85-41
Jan. 11	at USC Spartanburg *	W 84-49
Jan. 13	UNC Pembroke *	W 84-61
Jan. 15	at USC Aiken *	W 80-69
Jan. 18	at Columbus State *	L 68-71
Jan. 22	at Francis Marion *	L 61-62 ot
Jan. 25	USC Spartanburg *	W 78-46
Jan. 29	at GC&SU *	W 85-73
Feb. 1	at UNC Pembroke *	W 88-63
Feb. 5	Augusta State *	W 86-53
Feb. 8	Kennesaw State *	W 77-61
Feb. 12	at North Florida *	W 69-58
Feb. 15	at Clayton State *	W 82-73
Feb. 19	North Florida *	W 78-68
Feb. 22	Columbus State *	W 75-55
Feb. 26	GC&SU *	W 76-53
Mar. 1	at Kennesaw State *	W 76-64
Peach Belt Conference Tournament (Columbus, Ga.)		
Mar. 6	vs. Kennesaw State	W 65-60
Mar. 8	vs. USC Aiken	W 69-63
Mar. 9	at Columbus State	W 56-55
NCAA South A	tlantic Regional (Salisbury, N.	C.)
Mar. 14	vs. North Florida	L 64-65

2003-04 (23-8 12-4 PBC)

200	35-C-1 \Z\5-0, 1Z1	I DC/
2003 Armstrong/Chatham Orthopaedics TipOff Classic		
Nov. 21	Charleston (W. Va.)	L 77-62
Nov. 22	Fayetteville State	W 78-70
Nov. 25	Morris	W 75-59
Nov. 29	at Valdosta State	L 74-58
Dec. 3	Rollins	W 62-56
Dec. 6	Presbyterian	W 74-51
Dec. 16	at Tusculum	W 76-61
Dec. 18	at Mars Hill	W 75-69
2003 Barry Un	iversity Holiday Invitational (N	Iiami, Fla.)
Dec. 29	vs. Nova Southeastern	W 80-64
Dec. 30	at Barry	W 63-56
Jan. 2	Shaw	W 72-61
Jan. 7	at GC&SU *	W 78-67
Jan. 10	at Augusta State *	L 77-58
Jan. 14	Clayton State *	W 75-63
Jan. 17	Francis Marion *	W 74-46
Jan. 21	at Kennesaw State *	W 70-69
Jan. 24	Lander *	W 62-58
Jan. 28	at Clayton State *	L 84-77
Jan. 31	at UNC Pembroke *	W 51-48
Feb. 4	Kennesaw State *	W 76-71
Feb. 7	USC Aiken *	W 67-54
Feb. 11	at North Florida *	L 62-61
Feb. 14	at Columbus State *	W 57-54
Feb. 18	GC&SU *	W 82-78
Feb. 21	at USC Spartanburg *	W 78-76
Feb. 25	North Florida *	L 73-68
Feb. 28	Columbus State *	W 72-41
Peach Belt Conference Tournament (Augusta, Ga.)		
Mar. 4	vs. Francis Marion	W 63-52
Mar. 6	vs. Lander	L 67-64
NCAA South Atlantic Regional (Raleigh, N.C.)		
Mar. 12	vs. North Florida	W 75-68
Mar. 13	vs. Augusta State	L 79-74

2004-05 (17-13, 7-9 PBC)

Disney's Division II TipOff Classic (Orlando, Fla.)		
Nov. 5	vs. Anderson	L 84-77
Nov. 6	vs. Mesa State	W 65-45
Nov. 7	vs. USC Aiken	L 67-60
Nov. 20	Northwood (Mich.)	W 71-59
Nov. 23	at Morris	W 71-59
Eckerd Coll	ege SunSpree Invitational (S	t. Petersburg, Fla.
Nov. 26	vs. Florida Southern	L 82-60
Nov. 27	at Eckerd	W 61-47
Nov. 30	Valdosta State	W 58-47
Dec. 4	at Presbyterian	W 75-68
Dec. 13	Fayetteville State	W 86-78

2004 Chatham	Orthopedics Holiday Classic	
Dec. 17	Lenoir-Rhyne	W 67-62 ot
Dec. 18	Mars Hill	W 60-46
Dec. 21	at Florida Tech	L 68-64
Dec. 30	at Fayetteville State	W 72-62
Jan. 5	GC&SU *	W 72-69
Jan. 8	Augusta State *	W 55-51
Jan. 12	at Clayton State *	L 77-63
Jan. 15	at Francis Marion *	L 77-72
Jan. 19	Kennesaw State *	W 74-70
Jan. 22	at Lander *	W 72-65
Jan. 26	Clayton State *	L 69-67
Jan. 29	UNC Pembroke *	W 72-52
Feb. 2	at Kennesaw State *	L 76-71
Feb. 5	at USC Aiken *	L 64-54
Feb. 9	North Florida *	W 64-44
Feb. 12	Columbus State *	W 76-73
Feb. 16	at GC&SU *	L 92-81
Feb. 19	USC Upstate *	L 61-56
Feb. 23	at North Florida *	L 75-47
Feb. 26	at Columbus State *	L 92-83

2005-06 (IS-I3, IO-IO PBC)

40		O I DC
C-N Lady Eag	gle Classic (Jefferson City, To	enn.)
Nov. 18	vs. Mars Hill	W 80-69
Nov. 19	at Carson-Newman	W 72-61
Nov. 22	at Valdosta State	L 71-49
Nov. 30	Clayton State *	L 78-60
Dec. 3	at Columbus State *	L 76-54
Dec. 13	Fayetteville State	L 84-66
2005 Chathan	n Orthopedics Holiday Class	ic
Dec. 16	Tusculum	W 86-84 ot
Dec. 17	Carson-Newman	W 58-53
Dec. 20	Florida Tech	W 57-55
Dec. 30	at USC Aiken *	W 75-70
Jan. 4	Francis Marion *	W 64-47
Jan. 7	at UNC Pembroke *	L 70-59
Jan. 11	Lander *	W 68-40
Jan. 18	USC Upstate *	L 60-56
Jan. 21	at North Georgia *	L 93-85
Jan. 23	Augusta State *	L 54-47
Jan. 25	at Clayton State *	L 78-60
Jan. 28	Columbus State *	W 47-43
Feb. 1	at Augusta State *	W 65-54
Feb. 4	USC Aiken *	W 67-62
Feb. 6	at GCSU *	L 63-62
Feb. 8	at Francis Marion *	L 58-56
Feb. 11	UNC Pembroke *	W 58-48
Feb. 15	at Lander *	W 78-64
Feb. 20	GCSU *	W 75-61
Feb. 22	at USC Upstate *	W 73-71
Feb. 25	North Georgia *	L 74-61
Peach Belt Conference Tournament (Greenwood, S.C.)		
Mar. 2	vs. GCSU	L 63-60







2006-2007 (IS-I4, 8-8 PBC)

2008-2009 (17-11, 12-8 PBC)

2010-2011 (8-18. 4-14 PBC)

Nov. 18	Eckerd	W 64-59	
Nov. 21	at Lenoir-Rhyne	W 85-81	
Nov. 25	Shaw W 74-		
Nov. 28			
	al Classic (Raleigh, N.C.)	2,200	
Dec. 1	vs. Elizabeth City State	L 70-53	
Dec. 2	at NC Central	L 77-70	
Dec. 5	Lenoir-Rhyne	W 69-66	
2006 Chatham	Orthopedics Holiday Classic		
Dec. 15	Lander	W 73-71	
Dec. 16	Fayetteville State	L 87-74	
Dec. 19	Florida Tech	W 72-56	
Dec. 30	at Fayetteville State	L 89-83	
Jan. 3	GCSU *	W 71-67	
Jan. 6	North Georgia *	W 71-65	
Jan. 10	at Clayton State *	L 80-58	
Jan. 13	at Francis Marion *	W 65-51	
Jan. 17	Augusta State *	W 73-71	
Jan. 20	at Lander *	L 85-80	
Jan. 24	Clayton State *	L 82-72	
Jan. 27	UNC Pembroke *	L 81-66	
Jan. 31	at Augusta State *	L 67-64 ot	
Feb. 3	at USC Aiken *	L 78-58	
Feb. 7	Georgia Southwestern State *	W 78-48	
Feb. 10	Columbus State *	W 74-63	
Feb. 14	at GCSU *	L 79-71	
Feb. 17	USC Upstate *	W 81-74	
Feb. 22	at Georgia Southwestern State *	W 65-59	
Feb. 24	at Columbus State *	L 70-60	
2007 Peach Belt Conference Championships (Greenwood, S.C.)			
Feb. 28	vs. USC Upstate	W 76-63	
March 1	vs. Clayton State	L 73-70	
* Peach Belt Conference			

4000			
2008 Concord Lady Lion Classic (Concord, W. Va.)			
Nov. 15	vs. Fairmont State	W 71-58	
Nov. 16	at Concord (W. Va.)	W 78-76	
Nov. 20	Pfeiffer	W 70-58	
Nov. 25	Newberry	L 63-57	
Nov. 29	Limestone	W 66-47	
Dec. 2	at UNC Pembroke *	W 72-67	
Dec. 4	USC Aiken *	W 63-55	
2008 Chatham	Orthopedics Holiday Classic		
Dec. 19	Wingate	L 73-61	
Dec. 20	Valdosta State	W 61-48	
Jan. 5	at North Georgia *	W 81-60	
Jan. 7	Georgia Southwestern State *	W 78-60	
Jan. 10	at Augusta State *	W 57-54	
Jan. 14	GCSU *	L 74-45	
Jan. 19	North Georgia *	L 62-46	
Jan. 22	at Columbus State *	W 56-53	
Jan. 24	at Lander *	L 85-71	
Jan. 28	Clayton State *	L 76-42	
Jan. 31	at USC Aiken *	L 60-56	
Feb. 2	Francis Marion *	L 75-61	
Feb. 4	at Georgia Southwestern St. *	L 76-71	
Feb. 7	UNC Pembroke *	W 58-56	
Feb. 11	at GCSU *	L 70-58	
Feb. 14	Augusta State *	W 64-41	
Feb. 16	at Clayton State *	L 90-41	
Feb. 19	Columbus State *	W 57-48	
Feb. 25	at Francis Marion *	W 92-91 ot	
Feb. 28	Lander *	W 71-64	
2009 Peach Belt Conference Championships (Aiken, S.C.)			
March 5	vs. Lander	L 83-63	

	0 4011 (0 10, 1111	200
Nov. 12	at Converse	W 56-47
Nov. 15	Nov. 15 Allen	
2010 Saint Leo	Sleep Inn Classic	
Nov. 19	at Saint Leo	L 67-63
Nov. 20	vs. Florida Southern	L 82-65
Nov. 30	Edward Waters	W 70-58
Dec. 4	Augusta State *	W 77-73
Dec. 14	Columbia (S.C.)	W 95-59
2010 Hampton	Inn & Suites Fall Finals Class	sic
Dec. 17	Mount Olive	L 86-66
Dec. 18	Anderson (S.C.)	L 70-61
Jan. 3	Flagler *	W 70-67
Jan. 8	at USC Aiken *	L 91-61
Jan. 12	at Augusta State *	W 74-52
Jan. 15	at Georgia College *	L 70-57
Jan. 17	at Montevallo *	L 78-63
Jan. 19	Lander *	L 88-71
Jan. 22	UNC Pembroke *	L 87-56
Jan. 26	Clayton State *	L 87-65
Jan. 29	at North Georgia *	W 55-48 ot
Feb. 2	at Flagler *	L 66-52
Feb. 5	Francis Marion *	L 75-70
Feb. 7	at Lander *	L 113-81
Feb. 10	Georgia Southwestern *	L 71-47
Feb. 12	Columbus State *	L 67-50
Feb. 19	USC Aiken *	L 73-65
Feb. 23	at UNC Pembroke *	L 82-53
Feb. 26	at Francis Marion *	L 98-56

2007-2008 (20-II, II-9 PBC)

2009-2010 (9-17, 6-12 PBC)

* Peach Belt Conference

2007 Manwell Produce Lady Blazer Classic (Valdosta)			
Nov. 16	vs. Alabama-Huntsville	W 74-57	
Nov. 17	at Valdosta State	L 66-54	
Nov. 20	at Cal Poly Pomona	W 66-59	
Nov. 21	at Cal State Los Angeles	W 66-60	
Nov. 28	North Georgia *	W 63-62	
Dec. 1	at USC Aiken *	L 74-68	
Dec. 5	North Carolina Central	W 54-44	
2007 Chatham	Orthopedics Holiday Classic		
Dec. 18	Queens (NC)	W 77-60	
Dec. 19	Mars Hill	W 66-64	
Jan. 5	UNC Pembroke *	W 61-58	
Jan. 9	at Georgia Southwestern St. *	W 72-54	
Jan. 12	Augusta State *	L 79-67	
Jan. 16	at GCSU *	L 71-67	
Jan. 21	at North Georgia *	L 78-66	
Jan. 23	at Columbus State *	L 80-49	
Jan. 26	Lander *	W 66-52	
Jan. 30	at Clayton State *	L 62-47	
Feb. 2	USC Aiken *	W 77-65	
Feb. 4	at Francis Marion *	L 73-69	
Feb. 6	Georgia Southwestern State *	W 59-43	
Feb. 9	at UNC Pembroke *	W 66-59 ot	
Feb. 13	GCSU *	W 67-61	
Feb. 16	at Augusta State *	L 65-42	
Feb. 18	Clayton State *	W 67-63	
Feb. 21	Columbus State *	W 73-54	
Feb. 27	Francis Marion *	W 78-65	
March 1	at Lander *	L 97-87	
2008 Peach Bei	lt Conference Championships (Aiken, S.C.)	
March 5	vs. UNC Pembroke	W 74-68	
March 6	vs. Clayton State	W 68-66	
March 8	vs. Columbus State	W 78-68	
March 9	vs. Lander	L 68-65	
* Peach Belt Conference			


at Limestone	L 82-75	
009 Nova Southeastern / Mariott Tip-Off Classic		
at Nova Southeastern	L 70-69	
vs. Barry	L 69-60	
at Newberry	L 64-61	
Pfeiffer	W 88-81	
at Augusta State *	W 76-63	
Inn & Suites Fall Finals Clas	sic	
Edward Waters	W 84-56	
Татра	L 80-72	
at Flagler *	W 72-53	
Allen	W 90-45	
USC Aiken *	L 64-60	
Augusta State *	W 61-51	
GCSU *	L 58-50	
Montevallo *	L 62-54	
at Lander *	L 89-60	
at UNC Pembroke *	L 63-48	
at Clayton State *	L 83-64	
North Georgia *	L 68-60	
Flagler *	W 64-43	
at Francis Marion *	L 84-67	
Lander *	L 101-55	
at Georgia Southwestern *	W 55-53	
at Columbus State *	L 64-51	
at USC Aiken *	L 75-58	
UNC Pembroke *	W 83-80 ot	
Francis Marion *	L 104-81	
* Peach Belt Conference		
	at Augusta State * Inn & Suites Fall Finals Class Edward Waters Tampa at Flagler * Allen USC Aiken * Augusta State * GCSU * Montevallo * at Lander * at UNC Pembroke * at Clayton State * North Georgia * Flagler * at Francis Marion * Lander * at Georgia Southwestern * at Columbus State * at USC Aiken * UNC Pembroke * function of the state of t	







ARMSTRONG ATLANTIC STATE UNIVERSITY



WOMEN'S BASKETBALL CAMPS 2012

ARMSTRONG HIGH SCHOOL TEAM CAMP AND ARMSTRONG INDIVIDUAL CAMP BOTH WILL BE OFFERED

FOR DATES AND TIMES CALL 344-2674

THIS IS SAVANNAH

Historic Savannah, Georgia, is located on the Atlantic Coast, at the confluence of the Savannah River and the Atlantic Ocean. Throughout its history, there has been one adjective consistently used to describe Savannah: beautiful.


The reason? There's something about the unique beauty of Savannah that cannot be forgotten. Streets with canopies of mossladen trees are honored venues for scores of historic homes. The town squares that Savannah's founding father, James Oglethorpe, laid out as public meeting places are now treasured "pocket parks" located throughout the downtown area.

A renovated waterfront area serves as the hub for shopping and entertainment. Nearby sandy beaches draw streams of visitors with persistent cool breezes and the endless lure of the rolling sea. Finally, there's an indescribable - but readily discernible - feeling in the air that pervades Savannah, a kind

of "laid back" approach to the world, a "rootedness" that makes living or working in Savannah an experience second to none.

By way of affirmation, *Le Monde*, the leading French newspaper, called Savannah "the most beautiful city in North America."

Savannah has recently captured the imagination of a nation through its history and its appearance in several feature films, including "Glory," "Forrest Gump," "Something to Talk About," "Midnight In The Garden of Good and Evil," "The Legend of Bagger Vance," and the 2009 hit "The Last Song," starring Miley



Cyrus. Savannah also hosted the yachting events of the 1996 Summer Olympics and most recently served as the media home for the G-8 Summit. As a result, tourism has become one of the leading industries in the area.

Savannah hosts over six million tourists each year. Tourism impacts the Savannah area by more than \$634 million. The city boasts over 7,000 rooms and more than 100 restaurants as folks have learned that Savannah is more than just a convenient rest stop on the interstate to Florida.

The climate of Savannah features warm, and sometimes hot, weather for most of the year. There are seven months in which the average temperature is 70 degrees or higher. The lowest average high is in January at 60.3 degrees.

The population in Savannah is roughly 130,000 and Chatham County is the fifth most populous county in Georgia.

Savannah also sits centrally located to some of the Southeast's finest beaches. Tybee Island, located less than 30 minutes from Armstrong Atlantic State's campus, offers six miles of unspoiled sands, tempting seafood and gracious accommodations. Resort areas such as Hilton Head, South Carolina, are less than one hour away and provide even more relaxing getaway options.

Whether it's the lure of historic settings, the friendliness of a Southern community or the beautiful climate of southeast Georgia, Savannah is the place for you.

THE ARMSTRONG ATHLETIC DEPARTMENT WISHES TO THANK THE FOLLOWING FOR THEIR SUPPORT OF PIRATE ATHLETICS!

















2011-12 ARMSTRONG PIRATES WOMEN'S BASKETBALL SCHEDULE

DATE	DAY	OPPONENT	TIME
Nov. 11	Fri.	Bluefield College	5:30 p.m.
Nov. 14	Mon.	Converse	5:30 p.m.
Nov. 18-19	FriSat.	2011 Wingate by Wyndham Pirate Classic	3.30 p.m.
Nov. 18-19 Nov. 18	Fri.	Young Harris	7.00 n m
Nov. 19	Sat.		7:00 p.m.
Nov. 19 Nov. 22	Tues.	Anderson (S.C.)	3:30 p.m.
	Tues.	Coastal Georgia	5:30 p.m.
Nov. 29		Edward Waters	5:30 p.m.
Dec. 3	Sat.	Flagler *	1:30 p.m.
Dec. 14	Wed.	at USC Aiken *	5:30 p.m.
Dec. 17	Sat.	Francis Marion *	1:30 p.m.
Dec. 19	Mon.	UNC Pembroke *	5:30 p.m.
Dec. 30	Fri.	Mars Hill	1:00 p.m.
Jan. 4	Wed.	at Augusta State *	5:30 p.m.
Jan. 9	Mon.	Georgia College *	5:30 p.m.
Jan. 12	Thurs.	at Columbus State *	5:30 p.m.
Jan. 14	Sat.	at Georgia Southwestern *	1:30 p.m.
Jan. 19	Thurs.	Montevallo *	5:30 p.m.
Jan. 21	Sat.	Clayton State *	1:30 p.m.
Jan. 25	Wed.	at North Georgia *	5:30 p.m.
Jan. 28	Sat.	Allen	1:30 p.m.
Feb. 1	Wed.	at Lander *	5:30 p.m.
Feb. 4	Sat.	USC Aiken *	5:30 p.m.
Feb. 8	Wed.	at Flagler *	5:30 p.m.
Feb. 15	Wed.	Lander *	5:30 p.m.
Feb. 18	Sat.	at UNC Pembroke *	1:30 p.m.
Feb. 20	Mon.	at Francis Marion *	5:30 p.m.
Feb. 25	Sat.	Augusta State *	5:30 p.m.
March 1-4	ThursSun.		
March 9-12	FriMon.	at NCAA DII Southeast Regional (Site TBA)	
March 20-23	TuesFri.	at NCAA DII Elite Eight (San Antonio, Texas	
	_ =====================================	and the state of t	

Bold denotes home game. *-Peach Belt Conference game
All home games webcast live on the internet at: http://ustream.tv/armstrongpirates