### Georgia Southern University Georgia Southern Commons

Armstrong Women's Volleyball Team Archives

Armstrong Women's Volleyball Archives

2006

### 2006 AASU Volleyball Guide


Armstrong State University

Follow this and additional works at: https://digitalcommons.georgiasouthern.edu/armstrong-volley-wmn-team

#### **Recommended Citation**

Armstrong State University, "2006 AASU Volleyball Guide" (2006). *Armstrong Women's Volleyball Team Archives*. 32. https://digitalcommons.georgiasouthern.edu/armstrong-volley-wmn-team/32

This media guide is brought to you for free and open access by the Armstrong Women's Volleyball Archives at Georgia Southern Commons. It has been accepted for inclusion in Armstrong Women's Volleyball Team Archives by an authorized administrator of Georgia Southern Commons. For more information, please contact digitalcommons@georgiasouthern.edu.



## 2006 AASU Roster



2006 AASU Volleyball Squad: Standing (l-r): Adriana Miller, Christina Flores, Gwendolyn Clarke, Lauren Good, Rachel Falco, Leah Schmiedge, Rindy Vidovich, Nikki Ciapponi. Kneeling (l-r): Kassi Kixmiller, Stacia McCoy, Traci Knuth, Nicole Yates, Stacy Yates, Margaret Thornton.

## 2006 Armstrong Atlantic State University Pirate Volleyball Roster

#	Name	Yr.	Pos.	Ht.	Hometown/School
1	Lauren Good	6-0	Sr.	MH/OP	Richmond, Va. / Mills E. Godwin HS
2	Stacy Yates	5-7	Sr.	S	Shorewood, Ill. / Joliet (Ill.) JC
3	Leah Schmiedge	5-11	Sr.	MH	Regina, Saskatchewan / Pasco Hernando (Fla.) CC
5	Nicole Yates	5-8	Fr.	OH/DS	Shorewood, Ill. / Minooka Community HS
6	Kassi Kixmiller	5-10	Jr.	MH	Bloomington, Ind. / Bloomington North HS
9	Stacia McCoy	5-10	Jr.	OH	Eagan, Minn. / Eastview HS
10	Gwendolyn Clarke	5-11	Fr.	OH	Superior, Colo. / Monarch HS
11	Traci Knuth	5-11	Sr.	MH	Columbus, Neb. / Columbus HS
12	Rindy Vidovich	5-11	Jr.	OH/OP	San Pedro, Calif. / Mary Star of the Sea HS
13	Christina Flores	5-10	Sr.	OH	Addison, Ill. / Addison HS
15	Adriana Miller	5-11	Sr.	OH	Rocklin, Calif. / American River (Calif.) CC
16	Margaret Thornton	5-8	Jr.	S	Hesperia, Calif. / Sultana HS
18	Nikki Ciapponi	5-11	Sr.	OH	Fresno, Calif. / Fresno (Calif. ) City College
19	Rachel Falco	6-3	Sr.	MH/OP	Long Beach, Calif. / Golden West (Calif.) CC

*Head Coach:* Alan Segal (Cal State Sacramento, '82) *Assistant Coach:* Jenni Holste (Florida Southern, '04)

#### **Pronunciation Guide**

#3 - Leah schmih-GEE#9 - STAY-shuh McCoy

#11 - Traci kuh-NOOTH #12 - Rindy VIHD-oh-vich

#18 - Nikki chuh-POH-NEE

## **Table of Contents**

#### **Contents**

Armstrong Atlantic State University AASU Administration	
AASU Athletic Staff	
Facilities / Athletic Training	
Head Coach Alan Segal	
Assistant Coach Jenni Holste	7
2006 Season Preview	
2006 Player Profiles	
2005 Season Review	
2005 Season Results / Statistics	
2005 Peach Belt Conference In Review	
2006 PBC Composite Schedule	
2006 Opponents	
AASU in the NCAA Tournament	
AASU Records	
AASU Honors	
All-Time Results	
This Is Savannah	
2006 Schedule	
	IDC

#### **Quick Facts**

Location	
Founded	
Enrollment	
Nickname	
Colors	
Athletics Webpage	www.athletics.armstrong.edu
Affiliation	NCAA Division II
Conference	Peach Belt
Home Gym	Aquatics & Recreation Center
Capacity	
President	Dr. Thomas Z. Jones
Athletic Director	
Volleyball Head Coach	Alan Segal
Record at AASU (Years)	
Overall Coaching Record (Years)	
2005 Overall Volleyball Record	
2005 PBC Record (Finish)	
Assistant Coach	

#### On the Cover

The 2006 AASU volleyball squad poses at the Garden of the Gods in Colorado Springs, Colo., during its season-opening west coast swing.

#### **Credits**

The 2006 Armstrong Atlantic State University media guide was published by the AASU Office of Sports Communications, Chad Jackson, director. AASU head coach Alan Segal, assistant coach Jenni Holste and sports information student assistant Jay Carmichael also contributed to this publication. For more information regarding the AASU volleyball program, please contact:

Chad Jackson **Director of Sports Communications** Phone: 912-961-3255 Fax: 912-921-5571 E-Mail: jacksoch@mail.armstrong.edu E-Mail: segalala@mail.armstrong.edu Sports Center Weight Room

Alan Segal **Head Volleyball Coach** Phone: 912-921-3785 Fax: 912-921-5571

#### AASU Athletic Department **Phone Directory**

Main Numbers	
Athletic Department Athletics FAX	912-927-5336 912-921-5571 912-921-5852
Administration	
Dr. Eddie Aenchbacher, A.D.	912-921-5854
Dr. Donald Anderson, Asst. A.D.	912-921-5863
Chad Jackson, Sports Communications	912-961-3255
Daniel Hinely, Athletic Trainer	912-927-5200
Dianne Lane, Athletic Secretary	912-921-5849
Coaching Staff	
Joe Roberts, Baseball	912-921-5686
Calvain Culberson, Asst. Baseball	912-921-5687
Jeff Burkhamer, Basketball (Men's)	912-921-5683
Steve Franklin, Asst. Men's Basketball	912-921-5684
Joel Lecoeuvre, Asst. Men's Basketball	912-921-7311
Roger Hodge, Basketball (Women's)	912-921-5861
Elizabeth Lyons, Asst. Wm. Basketball	912-921-5862
Veronica Campbell, Grad Asst. WBKB	912-921-7310
Michael Butler, Men's Golf	912-921-5841
Simon Earnshaw, Tennis	912-921-5842
David Secker, Asst. Tennis	912-921-5842
Eric Faulconer, Women's Soccer	912-921-2081
Ted Evans, Softball	912-921-2391
Jodie Swavely, Asst. Softball	912-921-2391
Alan Segal, Volleyball	912-921-3785
Jenni Holste, Asst. Volleyball	912-921-3786
Other Numbers	
Press Table (Basketball)	912-921-5473
	912-921-5572
AASU Training Room	912-921-5860
Sports Center Weight Room	912-921-5858

The Pirates captured their first regular season PBC title in 2005



### Armstrong Atlantic State University

Since its founding in 1935, Armstrong Atlantic State University has continued to develop to meet the Savannah community's educational needs. From its first location in Armstrong House in downtown Savannah to its current home on a scenic 250-acre lot off of Abercorn, the university has become one of the finest educational institutions in the Southeastern United States.

Armstrong Junior College was established by the Mayor of Savannah and other public officials in 1935. Housed in the beautiful and historic Armstrong House, a gift to the city from the family of George F. Armstrong, Armstrong Junior College grew over the years to occupy eight additional buildings in the Forsyth Park and Monterey Square areas.

In 1959, as Armstrong College of Savannah, it became a twoyear unit of the University System.

The Board of Regents conferred four-year status on Armstrong in 1964 and the college moved to its present 250-acre location, a gift from Donald Livingston and the Mills B. Lane Foundation, in December of 1965. Additional buildings joined the eight original structures as Armstrong added professional and graduate programs and tripled in size.

In July of 1996, the Board of Regents voted to rename the college to Armstrong Atlantic State University to reflect its mission and identity. The university's reputation of excellence is still evident in its dedication to students, with a supportive environment.

Armstrong Atlantic State University was fully accredited as a senior institution by the Southern Association of Colleges and Schools in December, 1968, with accreditation retroactive to January 1, 1968, and was last reaccredited in December, 2001.

The university offers more than seventy-five academic programs and majors in its School of Arts and Sciences, School of Health Professions and School of Education.





The academic community includes approximately 7,000 students and more than 250 faculty members. Enrollment has nearly doubled in the last 15 years, from 3,700 students in 1990 to its current number.

Across campus, evidence of the university's growth can be found in its facilities. Recently completed buildings include a 115,000 square foot, \$28 million dollar science building opened in 2002; a brand new Student Recreation Facility which opened this fall as well as a \$5 million renovation of the Lane Library; and phases one and two of Compass Point, the school's first dormitory buildings which opened in 2003. Phase two provides an additional 300 beds to the already existing 275 beds from phase one and campus leaders are in talks for a planned phase three addition to Compass Point.

The athletic department of Armstrong Atlantic State University is housed in the Armstrong Sports Center, completed in 1995. The Sports Center includes offices for the physical education department, training room and weight room areas, basketball courts, indoor track and offices for coaches and athletic department personnel. The building played host to the Peach Belt Conference's basketball tournament in 1998 and 1999. In 2004-05, Armstrong Atlantic State hosted 2005 NCAA Division II Men's Golf National Championships, the first NCAA championship to be staged in Savannah. Construction began in August on a new AASU women's field house that will contain locker rooms and facilities for softball and women's soccer.

AASU sponsors ten intercollegiate sports and is a charter member of the Peach Belt Conference, formed in 1991. Women's soccer and women's golf debuted in 2005-06, joining men's and women's basketball, volleyball, baseball, men's and women's tennis, men's golf and softball as sports that AASU sponsors.

Continuing a mission begun in 1935, Armstrong Atlantic State University today serves a rich gamut of traditional and non-traditional students. Sixty percent of AASU's student body are from the Savannah-Chatham area, while others come from around the state, nation and world. All have come to Savannah to experience and thrive on the campus of one of the fastest developing higher learning institutions in the nation to be a part of Armstrong Atlantic State University.

(2)

Volleyball began as an intercollegiate sport at AASU in 1986

## AASU Administration

## Dr. Thomas Z. Jones University President

Thomas Z. Jones, the sixth president to serve at Armstrong Atlantic State University, begins his seventh year at AASU. Hired on August 1, 2000, Jones was selected by the Board of Regents and University System of Georgia Chancellor Stephen R. Portch after an exhaustive national search.

Dr. Jones served on the faculty and administration at Columbus State University, as its vice president for academic affairs from 1988-2000, prior to coming to Armstrong Atlantic State. A 30-year veteran of university teaching and administration, Dr. Jones has taught at Indiana State University, Emory and Henry College and the West Virginia Institute of Technology. While at West Virginia Tech, Dr. Jones served as the Westmoreland Professor of Mining, an endowed professorship, and vice president of academic affairs.

Dr. Jones received his bachelor's degree in physics from Fairmont State College, his master of arts degree in geology from West Virginia University and his Ph.D in Geology from Miami (Ohio) University.

From 1980-1988, he owned and served as president of Technical Evaluation Consultants, Inc., a privately owned business specializing in providing science, technical and engineering services for business, industry, government agencies and the legal community.

Dr. Jones and his wife, Joyce, have two sons, Matthew and Michael.

## **Dr. Eddie Aenchbacher** *Athletic Director*



Dr. Eddie Aenchbacher begins his eleventh full year as the athletic director for Armstrong Atlantic State University.

Dr. Aenchbacher's responsibilities include overseeing the entire athletic department and promoting Armstrong Atlantic State athletics in the community of Savannah.

Dr. Aenchbacher received his bachelor's degree in physical education from Armstrong Atlantic State in 1979, where he was a standout student-athlete for the baseball team as a pitcher. He received his Master's degree and Doctorate of Education from the University of Georgia.

Along with his student-athlete experience at AASU, Dr. Aenchbacher also coached the Pirate cross country teams for five years and started the first AASU men's soccer team, which he coached for seven years.

During Dr. Aenchbacher's tenure as athletic director, AASU's athletic programs have had tremendous success in the classroom and on the playing field. Student-athletes

at AASU have excelled in academics with 49% percent earning a 3.0 grade point average or better. The overall grade point average of AASU student-athletes is 2.84, higher than the overall institutional GPA, and in 2005-06 the Armstrong Atlantic State athletic department captured the inaugural Peach Belt Conference Presidential Academic Award, given to the league athletic department whose student athletes record the highest overall GPA compared to the student body. AASU also sent six of 10 intercollegiate teams to NCAA Championship play and six of 10 teams also finished the 2005-06 season ranked nationally.

Dr. Aenchbacher has been married for 14 years to Michele and together they are the proud parents of two children, Jesse and Lainey.







## AASU Athletic Staff



#### **Dr. Donald** Anderson Asst. Athletic **Director / Services**

Dr. Anderson's association with AASU since 1966 includes stints as an Associate Professor, Acting Head of the

Department of Education, Dean for Community Services and Registrar/Director of Admissions. Dr. Anderson joined the Athletic Department in 1992 and currently assists the AD with athletic eligibility and serves as academic advisor to AASU studentathletes. He was inducted to the AASU Athletic Hall of Fame as a Citation Award winner in 1996.

#### Chad Jackson **Director of Sports Communications**

Chad Jackson begins his eighth year at AASU as Director of Sports Communications. A Jacksonville, Fla.,



native, Jackson joined the Pirates from UNC Wilmington, where he served as assistant SID for the 1998-99 year. He graduated from the University of North Florida in 1995 with a Bachelor's Degree in history. His wife of five years, Melissa, also works at AASU at the Lane Library and the couple reside in Pooler.

#### Dianne Lane Athletic Secretary

A native Savannahian, Dianne Lane has been at AASU for the past nineteen years. Lane attended the University of

Georgia and has been married to Ken Lane for 43 years. She has three children and six grandchildren; two sets of twins - Tyler and Evan (11), and Parker and Dylan (8) - Bridgette (7) and Carson (3).

#### Jeff Burkhamer Head Men's **Basketball Coach**

Jeff Burkhamer begins his fifth season as head coach of the AASU men's basketball

squad and has compiled a 73-46 record in his four seasons, including leading the Pirates to a No. 20 national ranking and an NCAA appearance in 2005-06. Burkhamer joined the Pirates from Marshall University, where he served as associate head coach for three seasons, and is a former junior college Coach of the Year while at Santa Fe CC in Florida.

#### Dr. Will Lynch Faculty Athletic Representative

Dr. Will Lynch begins his ninth full year as AASU's Faculty Athletic Representative. A native

of northern Michigan, Dr. Lynch came to AASU in 1993 and serves as an assistant professor in the Department of Chemistry and Physics. A three-year men's basketball starter and all-conference performer at Kalamazoo College, he earned undergraduate degrees in mathematics and chemistry in 1986, then received his Doctorate from Wayne State in 1991.

#### Lynn **Roberts** Senior Women's Administrator

Lynn Roberts begins her seventh year as the Senior Women's Administrator for the AASU athletic department. A former

women's tennis coach from 1988-1991 for the Pirates, she currently serves as an assistant professor in the Department of Health and Physical Education and also serves as the chair of AASU's Student Athlete Advisory Committee. She is married to current AASU baseball coach Joe Roberts and together the couple have two sons, Brian and Eric.

#### Joe Roberts Head Baseball Coach

Joe Roberts begins his 28th season as head baseball coach. Compiling an overall record of 1,084-504 (.683) in 27 seasons,

Roberts ranks as one of the all-time winningest collegiate baseball coaches in NCAA history. A graduate of St. Andrews College, Roberts has led the Pirates to NCAA Division II regional play 11 times, three trips to the DII College World Series and 27 consecutive winning seasons.

Roger Hodge Head Women's Basketball Coach

Roger Hodge begins his seventh season at the helm of the AASU women's basketball program after leading the Lady Pirates to

two NCAA Championship berths, a Peach Belt Conference championship and the program's first national ranking in his first six years. The 2002-03 PBC Coach of the Year, Hodge and his wife, Kristen, have two daughters; Madison (6) and Emmaline (3), and the family resides in Savannah.



#### Ted Evans Head Softball Coach



Ted Evans begins his third season as the head softball coach for the Pirates. Evans directed the Pirates to an NCAA

Championships appearance and a No. 23 national ranking in 2006. The Andrews College graduate has nearly 30 years of coaching experience and joined the Pirates from Chattanooga State CC, where he served as the hitting and defensive instructor for the Lady Tigers. Evans also played and coached men's fastpitch softball for 17 years.

#### Simon Earnshaw Head Tennis Coach

Simon Earnshaw begins his eighth season as the head coach of the highly successful men's and women's tennis programs



and has compiled a 174-26 overall record with the women and a 115-66 record with the men, leading the Lady Pirates to a 2005 NCAA DII National Championship and both teams to the NCAAs in each season. A graduate of Georgia College & State, Earnshaw and his wife, Nicki, have two daughters -Abigail and Ella - and a son, Luke.

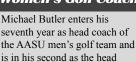
#### Eric Faulconer Head Women's Soccer Coach



Eric Faulconer begins his second season as head coach of the AASU women's soccer team after leading the Pirates to

an 11-8 mark in their inaugural season and a PBC Tournament semifinals berth. Faulconer joined the Pirates from Thomas University, where he directed the Nighthawks to a 68-44-6 record in six seasons. Faulconer graduated from Florida State in 1992 and he and his wife, Ginger, have one son, Zachary.

#### Michael **Butler** Head Men's and Women's Golf Coach





coach of the fledgling women's squad. Butler has led the men's team to the NCAAs each of the last four seasons and directed the Pirates to a runner-up finish at the 2005 DII Men's Golf Championships, held in Savannah. A Savannah native, Butler is married to the former Whitney Greg of Monroe, Ga.







AASU finished second in the PBC Commissioner's Cup in 2003-04



## Facilities / Athletic Training

The Armstrong Atlantic State University's athletic department prides itself on having one of the finest athletic facilities not only in the conference, but in the region.

AASU's Sports Center, completed in July of 1995, immediately became a top basketball complex by hosting the 1998 and 1999 Peach Belt Athletic Conference basketball tournaments.

This 82,000-square-foot multipurpose building provides expanded academic offerings in spacious, modern surroundings. Students have a threestation computer lab, a 1,965-squarefoot weight training/fitness center with 21 Cybex machine exercise stations and a free weight area; four new classrooms, and two 3,535-square-foot activity areas.

AASU's athletic teams play home events in a 4,000-seat arena that contains theater-type seating for all spectators, and also plays host to a wide variety of social and sporting events.

Directly behind the Armstrong Sports Center sits the home fields for the baseball and softball teams.

Pirate Field seats 750 fans for the Armstrong Atlantic State University's highly successful baseball program. Generally regarded as one of the best playing surfaces in the conference, Pirate Field has seen the baseball squad advance to 10 NCAA regionals over the past 15 seasons.



To the west of Pirate Field sits the AASU Softball Complex, home to the Pirate softball squad, while Cingular Field, the home of AASU soccer, lies to the north. The AASU Women's Fieldhouse for Soccer and Softball began construction in August and will be completed by January of 2007.

The **Aquatics and Recreation Center** serves as the host of the AASU volleyball squad. The 1,000 seat arena has been upgraded with new lighting and air conditioning fixtures and is the sole volleyball-only facility in the Peach Belt Conference.

## AASU Athletic Training





Dr. Spencer Wheeler

Daniel Hinely, ATC

AASU athletic teams benefit from the fine athletic training staff, headed by medical director Dr. Spencer Wheeler and head athletic trainer Daniel Hinely.

AASU's training room, part of the Armstrong Sports Center, sits adjacent to the fitness center and across the hall from the Pirate locker rooms. The room offers the most modern and advanced equipment to help players deal with injuries and rehabilitation.

Dr. Wheeler and Hinely are aided by assistant trainer Jessica Miller and a graduate assistant trainer, Amber Mack.

## Strength & Conditioning



The AASU volleyball team also benefits from a fine strength and conditioning program, headed by Olympic Weightlifting champion Team Savannah's head coach, Henry Meyers. As the strength and conditioning coach of the volleyball squad, Meyers has been integral to the team's fitness and strength for the past two seasons.

Henry Meyers

Meyers, a native of Savannah and a graduate of Jenkins HS in 1989, was named the 2000 USOC Coach of the Year for Weightlifting as five of Team Savannah's lifters represented the United States in the 2000 Olympic Games in Sydney. Three more represented the United States in the 2004 Olympic Games in Athens.

Myers, 35, is married to Michelle Powell-Meyers.



## Head Coach Alan Segal



## Alan Segal Head Volleyball Coach

Alan Segal begins his eighth season as head coach of the Armstrong Atlantic State University volleyball squad after leading the Pirates to their first regular season Peach Belt Conference title in 2005.

The 1999 and 2000 Peach Belt Conference Coach of the Year, Segal and the Pirates compiled a 22-12 overall record in 2005 and an 11-1 record in the Peach Belt, earning the league title by one game over Francis Marion.

In seven seasons, Segal has compiled a 197-69 overall record at AASU and has a 237-101 overall head coaching record in nine seasons.

In his first season as the Pirates' head coach, Segal directed the Pirates to 29 consecutive victories to start the season and finished the year with a school-record 36 wins. Segal also directed a 23 and a half-game turnaround from a team that finished 8-24 the year before, the best single-season turnaround in the NCAA that season.

Segal's second season at AASU saw the Pirates achieve their first AVCA Division II

national ranking (No. 24) and advance to their first NCAA Division II National Championship appearance. AASU won its first postseason match, 3-1 over USC Spartanburg, and also had one of its players earn AVCA All-Region honors for the first time in school history in middle hitter Sarah Haynes.

The Pirates matched their 29-10 record in Segal's third season and made their second-straight trip to the NCAAs, while the 2002 season saw AASU capture its first Peach Belt Conference tournament championship and automatic berth to the NCAAs. In 2003, AASU overcame a 1-5 start to finish the 2003 season with a 22-14 record, the fifth straight year of 20 or more wins for AASU - with a team that included no seniors. The Pirates made their fifth straight NCAA Championships appearance in 2004, the longest postseason streak for AASU athletics outside of the Pirate tennis teams.

Prior to joining the AASU coaching ranks, Segal coached for two years at Michigan Tech, where he led the Huskies to a 40-32 record over two seasons and a No. 23 national ranking at the end of the 1997 season. Before his inaugural collegiate head coaching position, Segal was an assistant coach at Florida Southern College from 1994-96, where the Mocs advanced to NCAA Tournament play two of three seasons.

Segal has also accumulated coaching experience as head girls' volleyball coach at Agoura High School (1989-92), where he led the team to the Division 3A finals in the California Interscholastic Federation in 1989; assistant men's coach for Pierce Junior College in Woodland Hills, Calif. (1989-91); assistant women's coach at Western Illinois University in Macomb, Ill. (1988-89); assistant women's coach at Delta Junior College in Stockton, Calif. (1983-84); assistant women's coach at Cosummes River College in Sacramento, Calif. (1982); and assistant girls' coach at Cordova High School in Rancho Cordova, Calif. (1980).

Segal is a 1982 graduate of California State University at Sacramento, where he earned a bachelor of science degree in recreation administration. An active member of the American Volleyball Coaches Association, Segal is on the 40-member coaches panel that determines the AVCA Division II Top 25 each week.

Segal is also a veteran volleyball official. He officiated the National Junior College Championships in both 1994 and 1995 and the NCAA Women's Indoor Championships from 1984-1988. For the past 20 years has also been one of the top-rated officials on the AVP Professional Beach Tour. Segal is single and resides in Savannah.

## The Alan Segal Ledger

<b>Year</b>	Team	Overall	<b>Conference</b>	Highlights
1997	Michigan Tech	23-13	14-4 / 2nd GLIAC North	NCAA Great Lakes Region participant
1998	Michigan Tech	17-19	11-8 / 4th GLIAC North	• • •
1999	Armstrong Atlantic State	36-5	11-3 / 2nd PBC	Began season 29-0, school record in wins
2000	Armstrong Atlantic State	29-10	12-2 / 2nd PBC	No. 24 AVCA DII Ranking / NCAA South Region
2001	Armstrong Atlantic State	29-10	11-3 / 2nd PBC	NCAA South Region semifinals
2002	Armstrong Atlantic State	30-10	12-2 / 2nd PBC	PBC Tournament Champions / NCAA South Region
2003	Armstrong Atlantic State	22-14	11-3 / 2nd PBC	NCAA South Region participants
2004	Armstrong Atlantic State	29-8	12-2 / 2nd PBC	NCAA South Region participants
2005	Armstrong Atlantic State	22-12	11-1 / 1st PBC	PBC Regular Season Champions
Total	8 Years	237-101		



Alan Segal was the PBC Coach of the Year in 1999 and 2000



## Assistant Coach Jenni Holste

## Jenni Holste Assistant Volleyball Coach

Jenni Holste begins her third season as Armstrong Atlantic State's assistant volleyball coach in 2006.

For the past two seasons, she has helped the Pirates to a 51-20 record, an appearance in the 2004 NCAA South Regional and the 2005 Peach Belt Conference regular season title.

A two-time AVCA All-South Region honoree, Holste is Florida Southern College's career record holder in blocks with 493. A three-time All-Sunshine State Conference honoree, Holste also ranks third all-time in Moccasin history in kills with 1,496. She was an honorable mention AVCA All-America honoree in 2003 and was named the FSC team MVP as a senior.

Holste graduated from Florida Southern in 2004 with a bachelor's of science degree in sociology and criminology, and received her master's degree in criminal justice from Armstrong Atlantic State in 2006. The Orange Park, Fla., native graduated from Middleburg HS and was a two-time All-Conference player for the Broncos.



## AASU Volleyball Live On The Web !



The Armstrong Atlantic State athletic department will continue to bring home all of the exciting volleyball action in 2006 right to your computer as the Pirates stream live audio and video of all 11 home matches over the Internet.

Fans will be able to catch all of the action from the official Website of AASU Athletics, www.athletics.armstrong.edu, using the power of Windows Media Player.

AASU debuted its Internet broadcasting system in 2001 with incredible success as every home men's and women's basketball game, volleyball match, the majority of the Pirates' baseball, softball and women's soccer games as well as the NCAA Mid-Atlantic Men's and Women's Tennis Regional were available last season.

For more information about the AASU Web broadcast, visit the AASU Athletics Web Site or contact Director of Sports Communications Chad Jackson at jacksoch@mail.armstrong.edu





## Pirates Look To Build On First Peach Belt Title Return All Starters From 2005 Squad

Seven years ago, head coach Alan Segal took over an Armstrong Atlantic State volleyball squad that had averaged 11 wins a season and had recorded just two 20-win campaigns since the sport began in 1986.


The results have been outstanding. 197 wins, five NCAA appearances and, last season, the school's first Peach Belt Conference regular season title prove that Pirate volleyball has arrived on the regional and national stage.

For a second straight season, the Pirates are picked to finish atop the Peach Belt Conference standings, and AASU is in good shape to defend their league title with all seven starters and 12 players overall returning from last season's squad that went 22-12 overall and 11-1 in the Peach Belt.

AASU was one of the top blocking teams in the nation last season, and there's no reason why the Pirates won't be there again this year. Peach Belt Conference Player of the Year Traci Knuth anchors the middle hitters, returning for her senior year with an eye on AASU's all-time kills record. Fellow senior Leah Schmiedge, who along with Knuth ranked among the top five in the PBC in blocks, also returns, as does junior Kassi Kixmiller.

The Pirates also return three experienced players on the right side as All-PBC selection Lauren Good, fellow senior Rachel Falco and junior Rindy Vidovich all contributed last season - and all three can see action in the middle if needed, giving coach Segal outstanding versatility in his lineup.

Competition among the outside hitters will again be fierce as no one player separated themselves from the field last season. Senior Christina Flores will be gunning to become just one of three players in AASU history to record 1,000 career kills and digs, while seniors Adriana Miller and Nikki Ciapponi will also figure into the mix. A pair of newcom-



PBC Player of the Year Traci Knuth (I) and Rindy Vidovich (r) are two of AASU's 10 returning players for the 2006 season.

ers to the Pirates will also compete for time on the outside as Gwendolyn Clarke (5-11, Fr., Superior, Colo.) and Nicole Yates (5-8, Fr., Shorewood, III.) join AASU this season.

Yates' older sister, senior Stacy Yates, returns with junior Margaret Thornton to handle the setting duties for the Pirates in 2006. The duo teamed to run coach Segal's 6-2 offense successfully, helping the Pirates average 13.47 assists per game, a number that ranked second in the Peach Belt.

The 2006 schedule features five matches against teams that appear in the CSTV/ AVCA Division II preseason rankings, including No. 2-ranked University of Tampa. The Pirates will again host the Chatham Orthopaedics Volleyball Classic on Sept. 8-9, featuring 32 matches over two days and including top teams such as Florida Southern, Florida Gulf Coast, Puerto Rico-Rio Pedras and Rollins. AASU will open the season on a 11-match, 12-day west coast swing with matches in Colorado, California and Arizona and also take on non-conference foes Flagler, Florida Tech and Barry.

### 2006 CSTV/AVCA Division II Preseason Coaches Poll

School	Points
1. Grand Valley State (21)	667
2. Tampa (4)	628
3. Truman (1)	595
4. Concordia - St. Paul	583
5. Minnesota Duluth	536
6. Cal State Los Angeles	520
7. Washburn	456
8. Nebraska - Kearney	450
9. North Alabama	436
10. Central Missouri State	400
11. Florida Southern	359
12. Cal State San Bernandin	o 338
13. Hawaii Pacific N VOU	277
14. Cal Poly Pomona SSOC	1/270DN
15. Lock Haven	267
16. Florida Gulf Coast	265
17. Central Washington	212
18. Seattle Pacific	209
19. UC San Diego	188
20. Abilene Christian	187
21. BYU - Hawaii	150
22. Cal State Bakersfield	127
23. Rockhurst	119
24. Nebraska - Omaha	91
25. Dowling	61

Also receiving votes: Metro State 52, *Barry 45*, Northern Kentucky 39, SW Minnesota State 37, Hillsdale (1) 34, Findlay 31, **AASU 26**, Augustana (SD) 23, Western New Mexico 16, SIU Edwardsville 15, Mesa State 14, Harding 12, Bryant 7, Ferris State 3, Wingate 3, Minnesota State -Moorhead 2, West Texas A&M 2. *Italics* represent 2006 opponents

#### 2006 Peach Belt Preseason Poll

(Coaches could not vote for own team)

School	Total
1. Armstrong Atlantic	34 (4)
2. USC Upstate	30 (1)
3. USC Aiken	26 (2)
4. Francis Marion	21
5. Lander	15
6. UNC Pembroke	11
7. Augusta State	10



## Senior Christina Flores

# **Christina Flores**

Senior Outside Hitter 5-10 • Addison, III.

#### 2005

Played in 34 matches and 120 games as a junior for the Pirates ... Hit .161 with 286 kills, second-most on the squad ... Led the Pirates in digs for the third straight year with 380 ... Collected her 1,000th career dig on 9/18 against West Georgia, the fourth player in AASU history to reach that plateau ... Needs just 191 digs to become AASU's all-time leader and enters 2006 needing just 223 kills for 1,000 ... Earned All-Tournament honors at the Lewis Flyer Festival on 9/1-3 ... Registered double-digit kills in 14 matches and double-figure digs in 19 matches ... Tied a career high with 17 kills against USC Upstate on 11/4 ... Blocked a career-high seven balls against Puerto Rico-Rio Piedras on 9/10.

#### 2004

Played in 36 matches and 122 games as a sophomore for the Pirates ... Hit .170 with 294



kills ... Set a new AASU single-season record with 440 digs ... Was the Peach Belt Conference's firstever Specialist of the Week on 9/7 ... Collected 32 kills and 28 digs en route to earning Peach Belt Conference All-Tournament honors ... Recorded a career-high 30 in AASU's 3-2 win at Francis Marion on 11/2 ... Notched a career-high 17 kills in AASU's 3-1 win over Florida Gulf Coast on 9/11.

#### 2003

Played in all 36 matches and 113 games as a

freshman ... Hit .159 with 197 kills ... Led the team [0 vs. Lander, 11/5/05] in digs with 350 and ranked 11th in the PBC, averaging 3.10 per game ... Named the PBC Player of the Week on 11/11.

#### HIGH SCHOOL

Played for three seasons at Addison Trail HS ... Two-time All-Conference honoree for the Blazers ... Earned All-Area and All-Academic honors as a senior, as well as Senior Athlete of the Year honors at Addison Trail in 2003 ... Team captain in junior and senior years.

#### PERSONAL

Born Christina Marie Flores on August 7, 1985, in Arlington Heights, Ill. ... Hometown is Addison ... Daughter of Bari and Ernie Flores ... Bari was a gymnast at the University of Kentucky, while Ernie played intercollegiate basketball at North Park University ... Majoring in physical education ... Enjoys beach volleyball, shopping and hanging out with friends.

#### **Christina Flores' Career Statistics**

Year	MP/GP	Kills	Errors	Attacks	Pct.	Assists	SA	SE	Digs	BS	BA	BE	BHE
2003	36/113	197	93	655	.159	12	30	21	350	6	23	7	0
2004	36/122	294	139	913	.170	9	28	42	440	8	43	9	2
2005	34/120	286	142	895	.161	12	37	30	380	11	48	11	2
3 Years	106/355	777	374	2463	.164	33	95	93	1170	25	114	27	4

Flores needs just 191 digs to become AASU's all-time dig leader



#### Flores' Match Highs

#### Kills:

17 vs. Florida Gulf Coast, 9/11/04 vs. USC Upstate, 11/4/05

*Hitting Percentage:* .600 (6-0-10) vs. Tusculum, 9/13/02 .455 (12-2-22) at Fla. Southern, 10/15/01 *Blocks:* 

7 vs. Puerto Rico-Rio Piedras, 9/10/05 *Digs:* 

30 at Francis Marion, 11/2/04 *Service Aces:* 6 vs. Lander, 11/5/05

## Senior Traci Knuth



## **Traci Knuth**

Senior Middle Hitter

5-11 • Columbus, Neb.

#### 2005

Played in all 34 matches and all 135 games as a junior for the Pirates ... Became just the third player in school history to earn Peach Belt Conference Player of the Year honors ... Led the Pirates in kills (382), hitting percentage (.303) and blocks (145) ... Earned AVCA All-South Region honorable mention honors ... Named Peach Belt Conference Player of the Week on three occasions (9/9, 10/31 and 11/7) for the second straight season ... Named to the All-PBC Tournament team ... Also earned CoSIDA Academic All-District III honors ... Reached double figures in kills 21 times ... Tied a career-high with 12 blocks in AASU's 3-2 win over Puerto Rico-Rio Piedras on 9/10 ... Member of PBC Presidential Honor Roll.

#### 2004

Played in all 37 matches and all 131 games as a sophomore for the Pirates ... Followed up on an outstanding debut season with a strong sophomore campaign, leading the team in kills (368) and blocks (139) while ranking second in hitting percentage (.303) ... Earned All-PBC honors for the second straight season ... Named Peach Belt Conference Player of the Week on three occasions (9/20, 10/4 and 11/8), the first AASU player ever to earn the honor three times in one season ... Reached double figures in kills 19 times ... Recorded career-high 21 kills in AASU's 3-2 win at USC Upstate on 11/6 ... Collected career-high 12 blocks in AASU's 3-0 win at Eckerd on 10/18 ... Earned All-Tournament honors at the Quincy Invitational in August ... Hit .316 in Peach Belt contests.

#### 2003

Played in all 36 matches and 121 games as a freshman for the Pirates ... Named the AVCA's South Region Freshman of the Year, the first player in AASU history to earn that honor ... Also earned All-PBC honors ... Recorded 304 kills, 300 digs and 127 total blocks

... Had 13 matches with 10+ kills, as well as 13 matches with 10+ digs ... Hit .298 in PBC-only matches, tops on the squad ... Ranked 11th in the PBC in hitting percentage, and 5th in blocks.

#### HIGH SCHOOL

Four-year starter for Columbus HS in Columbus, Neb. ... Two-time Class A second-team All-State honoree for the Discoverers, as well as a two-time All-Conference honoree ... Named team MVP in 2001 and 2002 and was selected to the Columbus Area and Nebraska All-Star teams as a senior ... Also a standout hoops player for Columbus HS.

#### PERSONAL

Born Traci Ann Knuth on June 27, 1985, in Lexington, Neb. ... Hometown is Columbus, Neb. ... Daughter of Lyle and Jane Knuth ... Lyle played intercollegiate football for Nebraska-Kearney ... Majoring in health science ... Enjoys snow and water skiing and playing all sports.

	Traci Knuth's Career Statistics													
Year	MP/GP	Kills	Errors	Attacks	Pct.	Assists	SA	SE	Digs	BS	BA	BE	BHE	
2003	36/121	304	111	763	.253	15	29	45	300	27	100	25	5	
2004	37/131	368	102	878	.303	14	35	37	281	15	124	17	5	
2005	34/125	382	109	902	.303	11	39	28	293	16	129	12	3	
3 Years	107/377	1054	322	2543	.288	40	103	110	874	58	353	54	13	



Knuth is the third AASU player to earn PBC Player of the Year honors



#### Knuth's Match Highs

#### Kills:


21 at USC Upstate, 11/6/04 *Hitting Percentage:* .632 (13-1-19) at Converse, 9/18/04 .600 (14-2-20) vs. CBU, 9/5/03

Blocks: 12 at Eckerd, 10/18/04 vs. Puerto Rico-Rio Piedras, 9/10/05 Digs:

19 vs. Francis Marion, 10/23/04 *Service Aces:* 5 vs. Saginaw Valley State, 9/2/05

## Senior Traci Knuth

# The Knuth File . .



## Knuth Of The Week

Traci Knuth has earned Peach Belt Player of the Week honors three times in each of the last two seasons - prior to 2004, no Armstrong Atlantic player had been named Player of the Week more than twice in one season. A look at Knuth and the other AASU players to earn multiple PBC Player of the Week honors:

Years

2004-05

1991-92

1992-93

2000, 2002

1994

1996

No. Name

- Traci Knuth
- Koreena Kaminski
- Sherrene Benedict
- Nicole Smith
- 2 2 Andrea Jany

6 3

3

2

Sarah Haynes

## **On The Books**

Knuth is the only Pirate student-athlete currently attending Armstrong Atlantic on one of the school's prestigious Presidential scholarships. Entering her senior year, Knuth carries a 3.86 GPA in health science and is on track to graduate in 2007.





## Knuth's 1,000th Kill

With her first kill of the match on October 29, 2005 at USC Aiken, Traci Knuth became the fifth player in AASU history to

record 1,000 career kills. Knuth enters the season needing just 330 kills to set a new Pirates career mark, and in her three season at AASU, she has averaged 351 kills per season.

## **Knuth Honor Roll**

2003 - AVCA South Region Freshman of the Year, All-PBC 2004 - All-PBC, Three-time PBC Player of the Week 2005 - PBC Player of the Year, AVCA All-South Region (honorable mention), Three-time PBC Player of the Week

## Knuth On The AASU Charts

• 1,054 kills ranks 5th on the all-time list and is the second-most for an AASU player after three seasons

- 411 total blocks ranks 3rd on the all-time list. Knuth will become the all-time blocks leader with her 15th block of 2006
- 377 games played ranks 8th on the all-time list. Knuth has started every game since joining the Pirates in 2003 and is 119 games shy of becoming the all-time leader in that category.
- 874 digs ranks seventh all-time. Knuth can become just the second player in AASU history with 1,000 career kills and 1,000 career digs with 136 in 2006
- .288 hitting percentage ranks as the fourth-best all-time. Only one player has recorded a higher career hitting percentage in more than two seasons - Sarah Haynes (.300)
- Other ranks: Kills per game (5th, 2.80), Blocks per game (T3rd, 1.09), Service aces (10th, 103), Consecutive matches started (2nd, 107), Consecutive games played (2nd, 299)

Knuth is on pace to be AASU's all-time leader in kills and blocks





## Lauren Good

## Senior Middle/Opposite Hitter 6-0 • Richmond, Va.

#### 2005

Played in 34 matches and 116 games as a junior for the Pirates ... Hit .171 with 210 kills and 140 blocks, both new career highs ... Hit .250 in Peach Belt play, earning All-PBC honors ... Recorded career-high 18 kills in AASU's 3-2 win over Francis Marion on 9/23 ... Collected double-digit kills in seven matches ... Recorded five or more blocks in eight matches ... Member of PBC Presidential Honor Roll.

#### 2004

Played in 34 matches and 109 games as a sophomore for the Pirates ... Hit .123 with 134 kills and 70 blocks, both new career highs ... Hit .421 with season-high 10 kills in AASU's





3-0 win over Converse on 9/18 ... Ended the season strongly, recording 22 blocks in her last five games, or 1.28 blocks per game ... Recorded eight kills and six blocks in AASU's 3-0 win over Francis Marion in the PBC Semifinals on 11/12.

#### *2003*

Played in 20 matches and 24 games as a freshman for the Pirates ... Registered season-high eight blocks against Hillsdale on 9/30 ... Collected 10 kills, 12 digs and 11 blocks on the season.

#### HIGH SCHOOL

Played for four seasons at Mills E. Godwin HS in Richmond, Va. ... Earned All-District honors for the Eagles ... Mills E. Godwin advanced to the Virginia State Semifinals in both 2001 and 2002.

#### PERSONAL

Born Lauren Ashley Good on April 7, 1985, in Richmond, Va., her hometown ... Daughter of Rick and Ginny Good ... Majoring in health science ... Enjoys swimming.


#### Lauren Good's Career Statistics

Year	MP/GP	Kills	Errors	Attacks	Pct.	Assists	SA	SE	Digs	BS	BA	BE	BHE	
2003	20/24	10	16	61	098	6	2	1	12	2	9	10	1	
2004	34/109	134	78	454	.123	39	1	2	29	8	62	29	9	
2005	34/116	210	107	603	.171	42	0	2	57	16	81	25	10	
3 Years	88/249	354	201	1118	.137	87	3	5	98	20	152	64	20	



Good earned All-PBC honors for the Pirates in 2005

## Senior Lauren Good



### Good's Match Highs

#### Kills:

18 vs. Francis Marion, 9/23/05 *Hitting Percentage:* .615 (8-0-13) vs. Harding, 8/26/05 .526 (11-1-19) at UNCP, 10/22/05 *Blocks:* 

8 vs. Hillsdale, 9/30/03

Senior Nikki Ciapponi

# Nikki Ciapponi

Senior Outside Hitter

5-11 • Fresno, Calif.

#### 2005

Played in 18 matches and 28 games as a junior for the Pirates ... Hit .129 with 25 kills and 39 digs ... Played best match of the season in AASU's key five-game come-from-behind win at USC Upstate, hitting .429 with eight kills and nine digs on 10/8 ... Hit .500 in AASU's 3-0 win over UNC Pembroke on 9/24 ... Member of PBC Presidential Honor Roll.

### PREVIOUS SCHOOL

Played for two seasons at Fresno City College in her hometown of Fresno, Calif. ... Earned first-team All-Conference honors for the Rams after hitting .211 with 258 kills ...



Ranked third in the Central Valley Conference in kills and 14th in the state, averaging 4.10 per game, and ranked 13th in the league in digs with 208 (3.30 per game) ... Named the team's MVP as well.

### HIGH SCHOOL

Played for two years at Bullard High School in Fresno, Calif. ... Named team MVP and earned firstteam All-Conference honors as a senior for the Knights.

#### PERSONAL

Born Nicole Diane Ciapponi on February 3, 1985, in Fresno, Calif., her hometown ... Daughter of Dave Ciapponi and Karen Kirk ... Majoring in history ... Would like to enter law school after graduating ... Enjoys watching baseball, working out and hanging out with friends ... Oakland A's pitcher Huston Street is a favorite sports personality.

#### Nikki Ciapponi' Career Statistics

Year	MP/GP	Kills	Errors	Attacks	Pct.	Assists	SA	SE	Digs	BS	BA	BE	BHE	
2005	18/28	25	13	93	.129	0	5	14	39	0	3	1	1	
1 Year	18/28	25	13	93	.129	0	5	14	39	0	3	1	1	

*Ciapponi hit .429 in AASU's come-from-behind win at USC Upstate on 10/8* 



#### Ciapponi's Match Highs

#### Kills:

8 at USC Upstate, 10/8/05 *Hitting Percentage:*.429 (8-2-14) at USC Upstate, 10/8/05 *Digs:*9 at USC Upstate, 10/8/05



## Senior Rachel Falco



## **Rachel Falco**

Senior Middle/Opposite Hitter 6-3 • Long Beach, Calif.

#### 2005

Played in 27 matches and 70 games as a junior for the Pirates ... Hit .297, second-best on the squad, with 98 kills and 58 blocks ...Recorded 1.09 blocks per game during her last 10 matches ... Hit .500 with a season-high 10 kills, no errors in 20 attempts in AASU's 3-1 win over Saginaw Valley State on 9/2 ... Hit .467 with seven kills at USC Upstate on 10/8 ... Hit .538 with seven kills at nationally-ranked Tampa on 10/17 ... Collected double-digit

kills in seven matches ... Recorded five or more blocks in eight matches.

#### **PREVIOUS SCHOOL**

Played two years at Golden West College and helped the Rustlers to a 25-1 record and a 12th straight California State Championship in 2004 ... Collected 238 kills and led the Rustlers with a .368 hitting percentage as a sophomore ... Head coach Albert Gasparian said Falco was "our most improved player in 19 years."

#### HIGH SCHOOL

Played for two years at Millikan High School in Long Beach, Calif.

#### PERSONAL

Born Rachel Suzanne Falco on July 19, 1985, in Long Beach, Calif., her hometown ... Daughter of Del Black ... Majoring in psychology ... Enjoys swimming and playing beach volleyball ... Andy Roddick is a favorite sports personality.

#### **Rachel Falco's Career Statistics**

Year	MP/GP	Kills	Errors	Attacks	Pct.	Assists	SA	SE	Digs	BS	BA	BE	BHE	
2005	27/70	98	18	269	.297	29	2	0	30	10	48	58	2	
1 Year	27/70	<b>98</b>	18	269	.297	29	2	0	30	10	<b>48</b>	58	2	



Falco hit .450 or better in five matches in 2005



#### Falco's Match Highs

#### Kills:

10 vs. Saginaw Valley State, 9/2/05 *Hitting Percentage:* .500 (10-0-20) vs. SVSU, 9/2/05 .538 (7-0-13) at Tampa, 10/17/05 *Blocks:* 9 at Francis Marion, 10/21/05

## Senior Adriana Miller

# Adriana Miller

Senior Outside Hitter 5-11 • Rocklin, Calif.

#### 2005

Played in 30 matches and 93 games as a junior for the Pirates ... Hit .071 with 136 kills and 281 digs, third-most on the squad ... Registered a season-high 14 kills to go with 18 digs and five blocks in AASU's 3-2 win over Francis Marion on 9/23 ... Notched 10 or more digs in 13 matches, including a season-high 21 digs against Winona State on 9/1 ... Recorded 10 kills and 19 digs at Lander on 10/7.

#### **PREVIOUS SCHOOL**

Played two years at American River College ... Earned All-Conference honors as a sophomore in 2004, ranking eighth in the state of California in kills (303, 4.46 per game) and registering 352 digs (3.72 per game) ... Recorded 216 kills (2.96 per game) as a freshman in 2003 for the Beavers.

#### HIGH SCHOOL

Played for four years at Rocklin HS in Rocklin, Calif. ... Member of the Rocklin HS Hall



of Fame who holds school records for most kills (324) and digs (151) in a season ... Two-time All-League honoree who also played three years of basketball for the Thunder ... Led Rocklin HS to a conference championship in 2002.

#### PERSONAL


Born Adriana Lynette Miller on May 24, 1984, in

Roseville, Calif. ... Hometown is Rocklin, Calif. ... Daughter of Ken and Lynette Miller ... Majoring in nursing ... Enjoys watching movies, listening to music and hanging out with friends ... Kerri Walsh is a favorite sports personality.

#### Adriana Miller's Career Statistics

Year	MP/GP	Kills	Errors	Attacks	Pct.	Assists	SA	SE	Digs	BS	BA	BE	BHE	
2005	30/93	136	101	494	.071	4	23	29	281	6	18	7	4	
1 Year	30/93	136	101	494	.071	4	23	29	281	6	18	7	4	
														$\sim$

Miller had 14 kills, 18 digs and five blocks in AASU's 3-2 win over FMU on 9/23



### Miller's Match Highs

#### Kills:

14 vs. Francis Marion, 9/23/05 *Hitting Percentage:* 

.300 (8-2-20) vs. Flagler, 8/30/05 **Blocks:** 

5 vs. Wisconsin-Parkside, 9/2/05 vs. Francis Marion, 9/23/05

**Digs:** 21 vs. Winona State, 9/1/05 **Service Aces:** 4 vs. USC Aiken, 9/30/05

## Senior Leah Schmiedge



# Leah Schmiedge

## Senior Middle Hitter

5-11 • Regina, Saskatchewan

#### 2005

Played in 34 matches and 118 games as a junior for the Pirates ... Hit .235 with 189 kills and 140 blocks ... Ranked second in the PBC in blocks, averaging 1.19 per game ... Earned All-Tournament honors at the 2005 Lewis University Flyer Festival ... Recorded season-high 13 kills, hitting .357 in AASU's 3-2 win over Puerto Rico-Rio Piedras on 9/10 ... Notched double-digit kills in five other matches ... Blocked a season-high 11 balls at USC Aiken on 9/29 ... Recorded five or more blocks in 12 matches ... Hit .833 in the Pirates' 3-1 win over USC Upstate on 11/4 ... Member of PBC Presidential Honor Roll.

#### **PREVIOUS SCHOOL**

Played two years at Pasco Hernando CC in New Port Richey, Fla. ... Two-time All-Conference honoree who also earned All-Tournament honors at the FCCAA Championships as a sophomore ... Also honored on the FCCAA All-Academic squad as a sophomore.



#### HIGH SCHOOL

Played for four years at Riffel HS in Regina, Saskatchewan ... Named MVP of her squad as a senior and Riffel captured the Regina city championship that year ... Participated

for the RVC volleyball club and was a part of the Saskatchewan Winter Games team in 2002.

#### PERSONAL

Born Leah Schmiedge on September 10, 1985, in Regina, Saskatchewan, her hometown ... Daughter of Margot and Dean Schmiedge ... Enjoys camping, traveling, swimming and learning new sports.

Leah Schmiedge's Career Statistics

Year	MP/GP	Kills	Errors	Attacks	Pct.	Assists	SA	SE	Digs	BS	BA	BE	BHE	
2005	34/118	189	79	469	.235	4	5	1	26	12	128	25	5	
1 Year	34/118	189	79	469	.235	4	5	1	26	12	128	25	5	



Schmiedge notched 1.19 blocks per game in 2006, ranking second in the PBC



#### Schmiedge's Match Highs

#### Kills:

13 vs. Puerto Rico-Rio Piedras, 9/10/05 *Hitting Percentage:* .833 (10-0-12) vs. USC Upstate, 11/4/05 .364 (10-2-22) vs. Catawba, 9/9/05

Blocks:

11 at USC Aiken, 10/29/05

## Senior Stacy Yates

## **Stacy Yates**


### Senior Setter 5-7 • Shorewood, III.

#### 2005

Played in 33 matches and 120 games as a junior for the Pirates ... Recorded 685 assists, averaging 5.71 per game, as one of the Pirates' setters in their 6-2 offense ... Notched 30 or more assists in four matches, including a season-high 35 assists in AASU's come-frombehind 3-2 win at USC Upstate on 10/8 ... Collected 32 assists at Lander on 10/7 and 30 assists against Puerto Rico-Rio Piedras and Catawba in the 2005 AASU/Chatham Orthopedics Volleyball Classic ... Served a season-high seven aces in AASU's season-opening match against Western State on 8/26 ... Registered double-digit kills in six matches, including season-high 15 dig totals against Catawba on 9/9 and at USC Upstate on 10/8 ... Member of PBC Presidential Honor Roll.

#### **PREVIOUS SCHOOL**

Played two years at Joliet JC ... NJCAA Division III honorable mention All-America



Division III honorable mention All-America selection in 2004 ... Recorded 846 assists as a sophomore in 2004, ranking 12th in NJCAA Division III in assists per game (7.83) ... Twotime All-Conference and All-Region IV Tournament honoree ... All-Region IV honors in 2004 as well.

#### HIGH SCHOOL

Played for four years at Minooka Community HS in Minooka, Ill. ... All-Conference honoree as a junior and senior for the Indians, as well as a two-time All-Area honoree ... Team captain as a senior who also played club volleyball for UNO and Unlimited volleyball club.

#### PERSONAL

Born Stacy Ann Yates on February 21, 1985, in Joliet, Ill. ... Hometown is Shorewood, Ill. ... Daughter of Jean and Steven Yates ... Younger sister, Nicole, is in her first season as a freshman outside hitter for the Pirates ... Majoring in elementary education ... Enjoys both jet skiing and water skiing ... Keri Walsh is a favorite sports personality.

#### Stacy Yates' Career Statistics

Year	MP/GP	Kills	Errors	Attacks	Pct.	Assists	SA	SE	Digs	BS	BA	BE	BHE	
2005	33/120	19	15	65	.062	685	39	22	237	0	1	2	36	
1 Year	33/120	19	15	65	.062	685	39	22	237	0	1	2	36	

Yates recorded seven aces in AASU's 2005 season-opening match



#### Yates' Match Highs

Assists:

35 at USC Upstate, 10/8/05 *Digs:*15 vs. Catawba, 9/9/05 at USC Upstate, 10/8/05 *Service Aces:*7 vs. Western State, 8/26/05



## Junior Kassi Kixmiller



# Kassi Kixmiller

**Junior Middle Hitter** 

5-10 • Bloomington, Ind.

#### 2005

Played in 19 matches and 29 games as a sophomore for the Pirates ... Hit .171 with 12 kills ... Collected four kills in five attacks without an error in AASU's 3-0 win over UNC Pembroke on 9/24 ... Registered just one hitting error in eight PBC matches ... Member of PBC Presidential Honor Roll.

#### 2004

Played in 21 matches and 36 games as a freshman for the Pirates in 2004 ... Registered 13 kills and 17 blocks on the season ... Notched a season-high seven blocks in AASU's 3-1

win at Augusta State on 10/1 ... Also notched a career-high five kills in that match.

#### HIGH SCHOOL

Played for four years at Bloomington North HS in Bloomington, Ind. ... Graduated with honors from Bloomington North HS and also competed in basketball, track and cheerleading for the Cougars.



#### Kixmiller's Match Highs

*Kills:* 5 at Augusta State, 10/1/04 *Hitting Percentage:* .231 (5-2-13) at Augusta State, 10/1/04 *Blocks:* 7 at Augusta State, 10/1/04

#### PERSONAL

Born Kassandra Lauren Kixmiller on May 16, 1986, in Bloomington, Ind., her hometown ... Daughter of Kim and Kim Kixmiller ... Brother, Kyle, plays basketball for Bethel College ... Majoring in economics ... Enjoys shopping, hanging out with friends and boating.

#### Kassi Kixmiller's Career Statistics

Year	MP/GP	Kills	Errors	Attacks	Pct.	Assists	SA	SE	Digs	BS	BA	BE	BHE	
2004	21/36	13	15	44	045	2	1	2	4	1	16	2	2	
2005	19/29	12	6	35	.171	0	0	3	1	0	5	1	0	
2 Years	40/65	25	21	<b>79</b>	.051	2	1	5	5	1	21	3	2	



Kixmiller was one of nine PBC Presidential Honor Roll VB honorees in '05

## Junior Stacia McCoy

# **Stacia McCoy**


Junior Outside Hitter 5-10 • Eagan, Minn.

#### 2005

Played in 31 matches and 99 games as a sophomore for the Pirates ... Collected 209 digs, averaging 2.11 per game, serving as the Pirate's primary libero during the season ... Notched double-digit digs in nine matches, including a career-high 15 digs twice during the season ... Recorded 15 digs vs. Winona State on 9/1 ... Also collected 15 digs against Wisconsin-Parkside on 9/2 ... Tied career-high with five kills in eight attempts with no errors in AASU's 3-0 win over UNC Pembroke on 9/24 ... Tied career high with three service aces vs. Tampa on 9/17 ... Member of PBC Presidential Honor Roll.

#### 2004

Played in 32 matches and 84 games as a freshman for the Pirates in 2004 ... Registered 28 kills and 142 digs on the season ... Notched a season-high five kills and 14 digs in AASU's 3-2 win over New York Tech on 9/4 ... Also collected 10 digs at Augusta State (10/1) and USC Aiken (10/2).



#### HIGH SCHOOL

Played for four seasons at Eastview HS in Apple Valley, Minn. ... Academic All-America nominee who also earned the Lake Conference academic achievement award ... Played club volleyball for M1 of Minnesota.

#### McCoy's Match Highs

#### Kills:

5 vs. New York Tech, 9/4/04 vs. UNC Pembroke, 9/24/05 Service Aces:

3, three times. Last vs. Tampa, 9/17 **Digs** 

15 vs. Winona State, 9/1/05 vs. Wisconsin-Parkside, 9/2/05

#### PERSONAL

Born Stacia McCoy on June 19, 1986, in Beaumont, Texas ... Hometown is Eagan, Minn. ... Daughter of Kim and Robb McCoy ... Majoring in nursing ... Enjoys singing and shopping ... Her brother Adam is an influential personality.

#### Stacia McCoy's Career Statistics

Year	MP/GP	Kills	Errors	Attacks	Pct.	Assists	SA	SE	Digs	BS	BA	BE	BHE	
2004	32/84	28	21	113	.062	3	20	20	142	1	6	0	5	
2005	31/99	6	10	33	121	3	24	24	209	0	2	1	5	
2 Years	63/183	34	31	146	.021	6	44	44	351	1	8	1	10	

McCoy set a new career high with 209 digs in 2005



## **Junior Margaret Thornton**



# Margaret Thornton

## **Junior Setter**


5-8 • Hesperia, Calif.

#### 2005

Played in all 34 matches and all 125 games as a sophomore for the Pirates ... Recorded 717 assists, averaging 5.74 per game, leading the team for the second straight season ... Notched a career-high 41 assists at Florida Southern on 10/25 ... Tallied 35 assists in AASU's 3-2 win over Francis Marion on 9/23 ... Recorded double-digit digs in seven matches, including a career-high 19 at USC Upstate on 10/8 ... Led the team in service aces for the second straight season with 41.

#### 2004

Played in all 37 matches and all 131 games as a freshman for the Pirates in 2004 ... Led the team in assists with 850 and ranked eighth in the Peach Belt with 6.49 assists per game ... Tied Koreena Kaminski's school record with nine service aces in AASU's 3-0 win over Converse on 9/18 ... Registered double-figure assists in every match but one ... Notched 30+ assists in six matches.



#### HIGH SCHOOL

Played for four seasons at Sultana HS in Hesperia, Calif. ... Three-time team MVP for the Sultans and two-time school Athlete of the Year.

#### PERSONAL

Born Margaret Mae Thornton on August 17, 1986, in Fontana, Calif. ... Hometown is Hesperia, Calif. ... Daughter of Jimmy and Renee Thornton ... Majoring in Education ... Sisters, Mary and Marla, played volleyball for CS San Bernandino. Mary recorded the thirdmost career kills in CSUSB history (1,211) from 1996-99 ... Enjoys playing beach volleyball.

#### Margaret Thornton's Career Statistics

Year	MP/GP	Kills	Errors	Attacks	Pct.	Assists	SA	SE	Digs	BS	BA	BE	BHE
2004	37/131	7	3	18	.222	850	45	41	251	0	1	0	22
2005	34/125	6	6	30	.000	717	41	47	248	0	3	7	23
2 Years	71/256	13	9	48	.083	1567	86	88	499	0	4	7	45



Thornton ranks fifth all-time in AASU history in assists with 1,567



### Thornton's Match Highs

Assists:

41 at Florida Southern, 10/25/05
Service Aces:
9 vs. Converse, 9/18/04
Digs:
19 at USC Upstate, 10/8/05

**Junior Rindy Vidovich** 

# **Rindy Vidovich**

Junior Outside/Opposite Hitter 5-11 • San Pedro, Calif.

#### 2005

Played in 33 matches and 116 games as a sophomore for the Pirates ... Hit .201 with 265 kills, third-most on the squad ... Notched double-digit kills in 10 matches, including tying a career high with 16 kills at USC Upstate on 10/8 ... Hit .400 with 12 kills and 22 digs against USC Upstate on 11/4 ... Tallied a career-high 23 digs at Florida Southern on 10/25 and had four matches of 20+ digs ... Had a stretch of five straight games with 10+ kills from Sept. 10-23 ... Hit a career-high .550 with 11 kills and no errors in 20 attempts against Flagler on 8/30.

#### 2004

Played in 34 matches and 80 games as a freshman for the Pirates in 2004 ... Hit .225 with 131 kills, 133 digs and 46 blocks ... Notched season-high 16 kills and 14 digs in AASU's 3-1 loss to Florida Southern on 9/10 ... Recorded 12 kills and 10 digs at No. 8 North Florida on 10/27 ... Blocked a season-high six balls at Eckerd on 10/18 ... Notched 10 or more digs in six matches and 10 or more kills in three matches.



#### HIGH SCHOOL

Played for four years at Mary Star of the Sea HS in San Pedro, Calif. ... Earned league MVP and team MVP honors as a

senior, leading the Stars to the CIF Finals ... Two-time first-team All-CIF honoree ... Also a four-year honor roll honoree.


#### PERSONAL

Born Rindy Lyn Vidovich on July 9, 1986, in San Pedro, Calif., her hometown ... Daughter of Andrew and Lori Vidovich ... Majoring in health science ... Enjoys shopping and going to the beach.

#### **Rindy Vidovich's Career Statistics**

Year	MP/GP	Kills	Errors	Attacks	Pct.	Assists	SA	SE	Digs	BS	BA	BE	BHE
2004	34/80	131	49	364	.225	13	17	18	133	8	38	3	1
2005	33/116	265	107	787	.201	25	22	25	249	6	63	3	5
2 Years	67/196	396	156	1151	.209	38	39	43	382	14	101	6	6

Vidovich had four games with 20+ digs in 2005



### Vidovich's Match Highs

#### Kills:

16 vs. Florida Southern, 9/10/04 at USC Upstate, 10/8/05

*Hitting Percentage:* .550 (11-0-20) vs. Flagler, 8/30/05 *Digs:* 

23 at Florida Southern, 10/25/05

B



## Freshmen Gwendolyn Clarke and Nicole Yates

# Gwendolyn Clarke

Freshman Outside Hitter

5-11 • Superior, Colo.

#### HIGH SCHOOL

Played for three years at Monarch HS in Louisville, Colo. ... Named Region Player of the Year as a senior and earned first-team All-Conference honors ... Also an All-Region honoree as a sophomore.

#### PERSONAL

Born Gwendolyn M. Clarke on August 17, 1988, in Boulder, Colo. ... Hometown is Superior, Colo. ... Daughter of Gayle Gruenisen and James Clarke ... Majoring in biology ... Enjoys cooking, camping, hiking and all sports.



## **Nicole Yates** *Freshman Outside Hitter*

5-8 • Shorewood, III.

#### HIGH SCHOOL

Played for three years at Minooka Community HS in Minooka, Ill. ... Three-time All-Conference honoree for the Indians ... Two-time All-Area honoree as well as selected by the *Morris Daily Herald*.

#### PERSONAL

Born Nicole Ann Yates on January 22, 1988, in Joliet, Ill. ... Hometown is Shorewood, Ill. ... Daughter of Jean and Steven Yates ... Older sister, Stacy, is in her second year with the Pirate volleyball squad as a senior setter ... Majoring in nursing ... Enjoys boating and jet-skiing ... Lists Misty May as a favorite sports personality.





Nicole Yates is the younger sister of AASU senior setters Stacy Yates

## 2005 Review



## Pirates Capture First-Ever Peach Belt Conference Regular Season Title In 2005

The Armstrong Atlantic State volleyball squad captured its first-ever regular season Peach Belt Conference volleyball title in 2005, concluding another outstanding season for the Pirates.

For the seventh straight season, the Pirates won 20 or more matches, going 22-12 and dropping just one match in Peach Belt play. AASU finished with an 11-1 league record, winning the league crown by one match over Francis Marion. Three of those 11 league wins were in five-game matches, including a thrilling five-game win at USC Upstate on Oct. 8 in which the Pirates erased a 2-0 deficit to come back and knock off the Spartans, 26-30, 28-30, 30-26, 30-20, 15-9.

AASU also made trips to San Antonio and Romeoville, Ill., for early-season tournaments and went 5-3 against teams from across the country, including wins over Lewis University, Harding and Western State.

The Pirates were led individually in 2005 by Peach Belt Conference Player of the Year Traci Knuth, who continues to dominate on the court in her third season for AASU. Knuth was a three-time PBC Player of the Week honoree for the second straight season and ranked second in the league in hitting percentage (.303) and third in blocks per game (1.16). A three-time All-PBC honoree, Knuth also collected her 1,000th career kill in 2005, just the fifth player in AASU history to reach that plateau and only the second to do it in only three seasons.

Junior rightside hitter Lauren Good also earned All-PBC honors for the first time in her career and junior middle hitter Leah Schmiedge ranked among the league leaders in blocks as the Pirates led the Peach Belt and ranked 10th in NCAA Division II in blocks per game. AASU averaged 2.83 blocks per game, its best team average in more than a decade. The Pirates have led the league in blocking each of the last three seasons.

Junior Christina Flores, a year removed from setting the single-season AASU dig record, again had an outstanding year defensively, notching 380 digs. She is on pace to become the Pirates' all-time leader in digs during her senior season.

The Pirates successfully ran a 6-2 offense in 2005, relying on sophomore Margaret Thornton and junior Stacy Yates to both act as setters on the court - the duo combined to average 11.45 assists per game on the year and as a team, the Pirates ranked second in the Peach Belt in assists per game with a 13.47 average.

AASU lost just one player from its squad - senior rightside hitter Ranay Dato - and returned 12 players for the upcoming 2006 season.





Sophomore Margaret Thornton sets junior Leah Schmiedge in a contest last year. Thornton and the Pirates ranked second in the PBC in assists per game, averaging 13.47 per contest.



Junior Christina Flores tallied her 1,000th career dig in just her third season and stands 191 digs away from the all-time AASU record.

AASU has compiled an 80-16 PBC record in the last seven seasons





### **2005 Armstrong Atlantic State Volleyball Results** Overall: 22-12 • Home: 10-3 • Away: 7-5 • Neutral: 5-4

Date	Opponent	Result	Kills	Assists	Digs	Blocks
8/26	vs. Western State @	W 3-0 (30-23, 30-17, 30-24)	Vidovich (9)	Yates (16)	Vidovich (8)	Two with 4
	vs. Harding @	W 3-0 (30-27, 30-28, 30-26)	Knuth (16)	Thornton (28)	Yates (13)	Schmiedge (9)
8/27	vs. Ashland @	L 3-1 (26-30, 14-30, 30-28, 18-30)	Knuth (11)	Thornton (19)	Four with 9	Knuth (6)
	at St. Mary's @	L 3-2 (30-32, 30-28, 30-15, 23-30, 12-15)	Knuth (18)	Two with 26	Flores (16)	Knuth (4)
8/30	Flagler	W 3-0 (30-21, 30-21, 30-25)	Vidovich (11)	Thornton (21)	Flores (17)	Two with 5
9/1	vs. Winona State #	L 3-2 (30-15, 16-30, 30-26, 24-30, 9-15)	Flores (14)	Yates (30)	Flores (28)	Knuth (8)
9/2	vs. Saginaw Valley St. #	W 3-1 (30-21, 30-28, 15-30, 35-33)	Knuth (15)	Yates (27)	Flores (20)	Good (6)
	vs. WiscParkside #	W 3-0 (30-25, 30-21, 30-24)	Two with 9	Yates (14)	McCoy (15)	Miller (5)
9/3	at Lewis #	W 3-0 (30-27, 30-28, 30-28)	Flores (12)	Yates (22)	Flores (16)	Knuth (7)
9/9	Catawba %	L 3-2 (30-27, 27-30, 30-23, 14-30, 14-16)	Flores (15)	Yates (29)	Flores (20)	Knuth (6)
	Florida Southern %	L 3-0 (26-30, 20-30, 19-30)	Flores (10)	Thornton (20)	Flores (11)	Good (3)
9/10	Lenoir-Rhyne %	W 3-0 (30-18, 30-20, 30-20)	Knuth (11)	Thornton (18)	Flores (13)	Knuth (8)
	P.RRio Piedras %	W 3-2 (30-28, 23-30, 29-31, 30-22, 15-11)	Knuth (19)	Two with 30	Miller (17)	Knuth (12)
9/13	at Valdosta State	L 3-0 (31-33, 25-30, 28-30)	Flores (13)	Yates (16)	Vidovich (9)	Two with 3
9/17	Tampa	L 3-0 (21-30, 25-30, 26-30)	Vidovich (14)	Yates (21)	Flores (12)	Flores (3)
9/18	West Georgia	W 3-0 (30-26, 30-20, 30-28)	Knuth (17)	Two with 24	Miller (15)	Two with 3
9/23	Francis Marion	W 3-2 (30-21, 30-25, 34-36, 24-30, 15-10)	Good (18)	Thornton (35)	Two with 18	Schmiedge (10)
9/24	UNC Pembroke	W 3-0 (30-14, 30-18, 30-24)	Knuth (10)	Yates (22)	Miller (9)	Two with 2
9/30	USC Aiken	W 3-1 (30-23, 30-19, 28-30, 30-20)	Good (11)	Thornton (24)	McCoy (14)	Two with 4
10/1	Augusta State	W 3-0 (30-17, 30-24, 30-17)	Knuth (12)	Yates (17)	Thornton (10)	Two with 3
10/7	at Lander	W 3-1 (28-30, 30-16, 30-14, 30-20)	Knuth (17)	Yates (32)	Miller (19)	Two with 4
10/8	at USC Upstate	W 3-2 (26-30, 28-30, 30-26, 30-20, 15-9)	Vidovich (16)	Yates (35)	Thornton (19)	Good (6)
10/14	at Barry	L 3-0 (24-30, 15-30, 14-30)	Knuth (7)	Thornton (13)	Knuth (9)	Schmiedge (3)
10/15	at Florida Tech	W 3-0 (30-21, 30-20, 30-17)	Knuth (13)	Yates (20)	Vidovich (12)	Two with 6
10/15	at Tampa	L 3-1 (23-30, 30-32, 30-27, 13-30)	Knuth (14)	Yates (24)	Flores (18)	Schmiedge (6)
10/21	at Francis Marion	L 3-2 (18-30, 32-30, 30-25, 28-30, 10-15)	Knuth (19)	Thornton (24)	Vidovich (22)	Two with 9
10/22	at UNC Pembroke	W 3-0 (30-20, 30-15, 30-19)	Good (11)	Yates (27)	Yates (4)	Good (7)
10/25	at Florida Southern	L 1-3 (20-30, 30-27, 26-30, 23-30)	Knuth (16)	Thornton (41)	Vidovich (23)	Knuth (4)
10/28	at Augusta State	W 3-0 (30-16, 30-23, 30-17)	Two with 10	Thornton (28)	Vidovich (9)	Two with 5
10/29	at USC Aiken	W 3-2 (30-28, 30-27, 20-30, 28-30, 15-7)	Two with 14	Thornton (24)	Flores (13)	Schmiedge (11)
11/4	USC Upstate	W 3-1 (30-20, 27-30, 30-24, 30-17)	Flores (17)	Thornton (28)	Vidovich (22)	Knuth (10)
11/5	Lander	W 3-0 (32-30, 30-13, 30-25)	Knuth (11)	Thornton (20)	Miller (11)	Knuth (3)
11/11	vs. USC Aiken ^	W 3-0 (30-18, 30-13, 30-22)	Flores (10)	Thornton (19)	Thornton (11)	Three with 4
11/12	vs. Francis Marion ^	L 3-0 (23-30, 20-30, 27-30)	Schmiedge (10)	Thornton (21)	Vidovich (21)	Falco (4)

@ St. Mary's Invitational (San Antonio, Texas) # Lewis University Flyer Festival (Romeoville, Ill.)
 % Chatham Orthopaedics Pirate Volleyball Classic ^ PBC Tournament

## 2005 Pirate Season Statistics

Player	MP/GP	Kills	<b>Errors</b>	<b>Attacks</b>	Pct.	Assists	SA	SE	Digs	BS	BA	BE	BHE
Traci Knuth	34/125	382	109	902	.303	11	39	28	293	16	129	12	3
Rachel Falco	27/70	98	18	269	.297	29	2	0	30	10	48	4	2
Leah Schmiedge	34/118	189	79	469	.235	4	5	1	26	12	128	25	5
Rindy Vidovich	33/116	265	107	787	.201	25	22	25	249	6	63	3	5
Kassi Kixmiller	19/29	12	6	35	.171	0	0	3	1	0	5	1	0
Lauren Good	34/116	210	107	603	.171	42	0	2	57	15	81	25	10
Shari Hicks	21/31	41	21	124	.161	4	2	1	27	1	9	2	1
Christina Flores	34/120	286	142	895	.161	12	37	30	380	11	48	11	2
Ranay Dato	15/30	30	19	109	.101	7	0	0	3	0	14	3	1
Adriana Miller	30/93	136	101	494	.071	4	23	29	281	6	18	7	4
Stacy Yates	33/120	19	15	65	.062	685	39	22	237	0	1	2	36
Margaret Thornton	34/125	6	6	30	.000	717	41	47	248	0	3	7	23
Stacia McCoy	31/99	6	10	33	121	3	24	24	30	0	2	1	5
TOTALS	34/125	1705	753	4908	.194	1543	239	226	2080	78	552	104	98
Opponents	34/125	1652	893	4978	.152	1475	236	278	2140	64	373	91	132



Since 1999, the Pirates have compiled a 82-22 home record

## 2005 Season Results & Statistics



## 2005 Peach Belt Conference Standings

School	PBC G	ames	Home	Away	All Games	Home	Away	Neut
Armstrong Atl.	State 11-1	.916	6-0	5-1	22-12 .647	10-3	7-5	5-4
Francis Marion	10-2	.833	5-1	5-1	29-11 .725	9-4	7-4	13-3
USC Upstate	8-4	.667	4-2	4-2	21-13 .618	7-3	9-5	5-5
USC Aiken	7-5	.583	4-2	3-3	16-14 .533	4-5	5-2	7-7
UNC Pembroke	4-8	.333	2-4	2-4	11-21 .344	4-4	3-8	3-8
Augusta State	2-10	.167	1-5	1-5	6-27 .182	3-9	2-7	1-12
Lander	0-12	.000	0-6	0-6	10-23 .303	7-12	3-7	0-4

### 2005 PBC Statistical Leaders

Hitting Percentage											
Player/School	GP	K-E-Att.	Pct.								
Mandy Gerolstein, USCA	115	400-124/895	.308								
Traci Knuth, AASU	125	382-109/902	.303								
<b>Rachel Falco, AASU</b>	70	98-18/269	.297								
Jessica Bartlett, FMU	146	411-104/106	3 .289								
Sarah Harrison, UNCP	103	223-71/576	.264								
	(ille D	er Game									
_											
Player/School	GP	' <b>K</b>	K/Game								
Mandy Rupert, SCUP	118	528	4.47 (30th NCAA)								
Sarah Lobstein, ASU	120	459	3.83								
Lezlie Logan, FMU	137	493	3.60								

As	sists Pe	er Gam	e	
Lindsey Graue, SCUP	101	336	3.33	
Mandy Gerolstein, USCA	115	400	3.48	
Lezlie Logan, FMU	137	493	3.60	

Player/School	GP	AST	AST/Game
Shannon Pallardy, SCUP	120	1237	10.31
Jenna Kaiser, FMU	94	962	10.23
Rachel Dalitz, USCA	116	1035	8.92
Claire Damon, LU	112	932	8.32
Jessica Lowes, ASU	119	948	7.97

#### **Blocks Per Game**

Player/School	GP	BS-BA-TB	Blk/Gm
Christy Plecha, LU	121	60-100-160	1.32 (20th NCAA)
Leah Schmiedge, AASU	118	12-128-140	1.19
Traci Knuth, AASU	125	16-129-145	1.16
Mandy Gerolstein, USCA	115	40-81-121	1.05
Laura Williams, USCA	117	34-84-118	1.01

Digs Per Game				
Player/School	GP	DIG	DIG/Game	
Jessica Strader, FMU	141	709	5.03	
Erin Hagemann, SCUP	123	585	4.76	
Sara Senn, LU	130	583	4.48	
Melissa Trippany, LU	129	577	4.47	
Alex Cogdill, UNCP	110	487	4.43	

S N

#### Service Aces Per Game

Player/School	GP	<b>Aces</b>	Aces/Game
Mandy Rupert, SCUP	118	71	0.60
Rachel Dalitz, USCA	116	68	0.59
Jessica Strader, FMU	141	80	0.57
Lexie Wood, UNCP	104	59	0.57
Sara Senn, LU	130	61	0.47

### 2005 All-Peach Belt Team

Player/School	Ht.	Yr.	Pos.	Hometown
Jessica Bartlett, FMU	6-0	Sr.	RS	Richmond, Va.
Rachel Dalitz, USCA	5-9	Sr.	S	Orange, Calif.
Mandy Gerolstein, USCA	6-1	Soph.	MH	Millersville, Md.
Lauren Good, AASU	6-0	Jr.	RS	Richmond, Va.
Traci Knuth, AASU	5-11	Jr.	MH	Columbus, Neb.
Lezlie Logan, FMU	5-10	Jr.	MH	Cleburne, Texas
Shannon Pallardy, SCUP		C.,	C	LaCrosse, Wisc.
Shannon Panardy, SCOP	5-6	Sr.	S	Laciosse, wisc.
Mandy Rupert, SCUP	5-6 5-10	Sr. Jr.	OH OH	League City, Texas

**Freshman of the Year:** Jenna Kaiser, Francis Marion **Player of the Year:** Traci Knuth, Armstrong Atlantic State **Coach of the Year:** Alan Segal, Armstrong Atlantic State

#### 2005 PBC Tournament Team

Jessica Bartlett, Francis Marion Jenna Kaiser, Francis Marion **Traci Knuth, Armstrong Atlantic State** Mandy Gerolstein, USC Aiken Mandy Rupert, USC Upstate

Most Valuable Player: Jessica Strader, Francis Marion

### 2005 PBC Weekly Honors

Date	Player of the Week	Specialist of the Week
9/6	Mandy Rupert, SCUP	Jessica Strader, FMU
9/12	Traci Knuth, AASU	Shannon Pallardy, SCUP
9/19	Laura Williams, USCA	Jessica Strader, FMU
9/26	Mandy Gerolstein, USCA	Shannon Pallardy, SCUP
10/3	Lezlie Logan, FMU	Erin Hagemann, SCUP
10/10	Mandy Gerolstein, USCA	Rachel Dalitz, USCA
10/17	Mandy Gerolstein, USCA	Rachel Dalitz, USCA
10/24	Sarah Lobstein, ASU	Jessica Lowes, ASU
10/31	Traci Knuth, AASU	Jenna Kaiser, FMU
11/7	Traci Knuth, AASU	Rachel Dalitz, USCA

### AASU In PBC/NCAA Statistics

Hitting Percentage: .194, 3rd Assists per Game: 13.47, 2nd Opponents Hitting %: .152, 1st Digs per Game: 16.40, 5th Blocks per Game: 2.83, 1st (10th NCAA) Kills per Game: 13.64, 4th Service Aces per Game: 1.98, 4th

In 2005, AASU led the PBC in blocking for a third straight year





## 2006 PBC Composite Schedule

#### August

24		6.00
24	{}AASU vs. Fort Lewis	6:00
25	<ul> <li>{}AASU vs. Georgian Court</li> <li></li> <li><!--</td--><td>9:00 am 10:00 am 11:00 am 2:00 4:00 5:00 7:30 8:00 8:15 TBA TBA</td></li></ul>	9:00 am 10:00 am 11:00 am 2:00 4:00 5:00 7:30 8:00 8:15 TBA TBA
26	Limestone at USC Aiken {}AASU vs. Montana StBillings @Augusta State vs. Southern Wesleyan #UNC Pembroke vs. St. Augustine <francis marion="" rock<br="" slippery="" vs.="">#UNC Pembroke vs. Coker {}AASU vs. Southeastern Oklahoma Newberry at USC Aiken @Augusta State vs. Mars Hill Lander at Trojan Invitational USC Upstate at Converse Tournament</francis>	10:00 am 10:45 am 12:00 12:00 3:00 4:00 5:30 5:30 6:00 TBA TBA
28	AASU at Cal State Monterey Bay	7:00
29	USC Aiken at Claflin UNC Pembroke at Limestone USC Upstate at Southern Wesleyan Francis Marion at St. Andrews AASU at Cal State Dominguez Hills	6:00 6:30 6:30 7:00 7:30
30	Augusta State at Presbyterian Lander at Limestone	7:00 7:00
	September	
1	+Augusta State vs. Coker &Lander vs. Mt. Olive +Augusta State vs. St. Leo >AASU vs. Western Washington &Lander at Carson-Newman ~UNC Pembroke vs. Queens >AASU at Grand Canyon USC Upstate at Clark-Atlanta Tournament	8:00 am 12:30 2:00 4:00 5:00 5:00 7:00 TBA
2	+Augusta State vs. Florida Tech !Francis Marion vs. Limestone &Lander vs. Kentucky Wesleyan ◇AASU vs. Colorado Springs ~UNC Pembroke at Wingate !USC Aiken at Lees-McRae +Augusta State at Valdosta State &Lander vs. Charleston (W.V.) ~UNC Pembroke vs. West Georgia ◇AASU vs. Northwest Nazarene !USC Aiken vs. Limestone !Francis Marion at Lees-McRae USC Upstate at Clark-Atlanta Tournament	8:00 am 9:00 am 9:30 10:00 am 10:00 am 11:00 am 12:00 2:00 2:00 4:00 4:30 7:00 TBA
3	!USC Aiken vs. Fairmont State !Francis Marion vs. St. Andrews !USC Aiken vs. St. Andrews !Francis Marion vs. Newberry	9:00 am 11:00 am 1:00 1:00
4	Lander at North Greenville	7:00
5	Charleston Southern at Francis Marion	7:00
6	Augusta State at West Georgia St. Andrews at UNC Pembroke	6:00 7:00
8	*UNC Pembroke vs. Eckerd *Presbyterian at AASU *USC Aiken vs. Florida Southern *UNC Pembroke vs. Rollins *Francis Marion vs. Lenoir-Rhyne *USC Upstate vs. Florida Tech	10:00 am 1:00 1:00 1:00 3:00 3:00

		*USC Aiken vs. Catawba *Florida Southern at AASU *USC Upstate vs. Tampa ^Lander at Tusculum *Francis Marion vs. Florida Tech	5:00 7:00 7:00 7:00 7:00
	9	<ul> <li>^Lander vs. St. Andrews</li> <li>*UNC Pembroke vs. Catawba</li> <li>*USC Aiken vs. Presbyterian</li> <li>*Francis Marion vs. Eckerd</li> <li>^Lander vs. N.C. Central</li> <li>*USC Upstate vs. Rollins</li> <li>*Lenoir-Rhyne at AASU</li> <li>*USC Aiken vs. Florida Tech</li> <li>*Francis Marion vs. Rollins</li> <li>^Lander vs. Florida Southern</li> <li>*USC Upstate vs. Puerto Rico-Rio Piedras</li> <li>*UNC Pembroke vs. Florida Tech</li> <li>*Tampa at AASU</li> </ul>	9:00 am 9:00 am 9:00 10:00 am 11:00 am 11:00 am 1:00 1:00 3:00 4:00 4:00 5:00 7:00
	12	USC Aiken at Lenoir-Rhyne Newberry at USC Upstate	6:30 6:30
	13	Columbia College at Augusta State Lander at Brevard	6:00 7:00
	15	AASU at Augusta State Francis Marion at Lander UNC Pembroke at USC Upstate	7:00 7:00 7:00
	16	Francis Marion at USC Upstate UNC Pembroke at Lander AASU at USC Aiken	12:00 3:00 3:00
	19	Catawba at USC Upstate	6:30
	20	USC Aiken at Augusta State Francis Marion at UNC Pembroke Lander at USC Upstate	7:00 7:00 7:00
1	22	USC Upstate at AASU Augusta State at Francis Marion USC Aiken at UNC Pembroke	7:00 7:00 7:00
	23	Augusta State at UNC Pembroke USC Aiken at Francis Marion Lander at AASU	3:00 3:00 4:00
	24	AASU at Florida Southern	2:00
	26	Presbyterian at Francis Marion USC Aiken at Newberry	7:00 7:00
	27	USC Upstate at Augusta State Lander at Converse	<b>6:00</b> 7:00
	28	USC Upstate at USC Aiken	7:00
	29	AASU at UNC Pembroke Lander at Augusta State	7:00 7:00
	30	Augusta State at Limestone Augusta State vs. St. Andrews (Gaffney, S.C.) AASU at Francis Marion Lander at USC Aiken	1:00 3:00 <b>3:00</b> <b>3:00</b>
		<b>October</b>	
	3	Lander at Lincoln Memorial Presbyterian at USC Upstate Newberry at Francis Marion USC Aiken at North Greenville	6:00 6:30 7:00 7:00
	4	Paine at Augusta State	7:00
	6	AASU at Lander UNC Pembroke at Augusta State Francis Marion at USC Aiken	7:00 7:00 7:00
	7	AASU at USC Upstate Francis Marion at Augusta State UNC Pembroke at USC Aiken Lincoln Memorial at Lander Eckerd at Lander	<b>3:00</b> <b>3:00</b> <b>3:00</b> <b>3:00</b> 7:00

	_		
	10	Brevard at USC Upstate Fayetteville State at Francis Marion	6:30 7:00
	11	Fort Valley State at Augusta State Newberry at Lander	6:00 6:00
	12	Florida Gulf Coast at USC Aiken	7:00
1	13	=Augusta State at Montevallo %Francis Marion vs. Catawba =Augusta State vs. Lincoln Memorial %Francis Marion vs. N.C. Central UNC Pembroke at St. Augustine USC Upstate at Wingate \$USC Aiken vs. Palm Beach Atlantic	3:00 3:00 5:00 5:00 6:30 6:30 6:30
	14	AASU at Flagler =Augusta State vs. West Georgia %Francis Marion vs. Florida Gulf Coast =Augusta State vs. Valdosta State \$USC Aiken vs. Rollins Anderson at USC Upstate \$USC Aiken vs. Lenoir-Rhyne AASU at Florida Tech	9:00 10:00 12:00 12:30 2:00 3:00 4:00
	15	AASU at Tampa	2:00
	18	Augusta State at USC Aiken UNC Pembroke at Francis Marion USC Upstate at Lander	7:00 7:00 7:00
	20	USC Aiken at AASU USC Upstate at Francis Marion Lander at UNC Pembroke	7:00 7:00 7:00
	21	Lander at Francis Marion USC Upstate at UNC Pembroke Augusta State at AASU	3:00 3:00 4:00
	24	Clark Atlanta at Augusta State USC Upstate at Lenoir-Rhyne Lander at Mars Hill Presbyterian at UNC Pembroke	5:30 6:30 7:00 7:00
	27	Francis Marion at AASU Augusta State at USC Upstate USC Aiken at Lander	7:00 7:00 7:00
	28	Augusta State at Lander USC Aiken at USC Upstate UNC Pembroke at AASU	3:00 3:00 4:00
	29	Barry at AASU	3:00
	31	Augusta State at Newberry UNC Pembroke at Catawba	7:00 6:30
		November	
	3 4	<u>Peach Belt Tournament</u> Quarterfinals and Semifinals Championship Match	TBA 2:00
		<u>NCAA South Regionals</u> 1 First and Second Rounds 18 Championships (Pensacola, Fla.)	TBA TBA
	# - 0 < - 1 {} + - 1 ~ - 1 ~ - 2 & - * - 2	Trojan Invitational (Anderson, S.C.) Catawba Classic (Hickory, N.C.) Glenville State Invitational (Glenville, W.V.) • Mountain Lion Invitational (Colorado Springs Azalea Classic (Valdosta, Ga.) • Grand Canyon Cactus Classic (Phoenix, Ariz. .ees-McRae College Inv'l (Banner Elk, N.C.) Wingate Tournament (Wingate, N.C.) Carson-Newman Tournament (Jefferson City, ' AASU/Chatham Orthopaedic Classic Pioneer Classic (Greenville, Tenn.)	)

<sup>^</sup> - Pioneer Classic (Greenville, Tenn.)
 <sup>%</sup> - Presbyterian Invitational (Clinton, S.C.)
 = - UM Coca-Cola Classic (Montevallo, Ala.)

\$ - Carson-Newman Classic (Jefferson City, Tenn.)

3:00 Linc. 3:00 Ecke

The Pirates are the only PBC team to take a west-coast trip in 2006

## 2006 PBC Opponents



Augusta State	Francis Marion	Lander	UNC Pembroke
@Fri., Sept. 15 7:00 p.m.	@Sat., Sept. 30 4:00 p.m.	Sat., Sept. 23 4:00 p.m.	@Fri., Sept. 29 7:00 p.m.
Sat., Oct. 21 4:00 p.m.	Fri., Oct. 27 7:00 p.m.	@Fri., Oct. 6 7:00 p.m.	Sat., Oct. 28 4:00 p.m.
Location: Augusta, GA	Location: Florence, SC	Location: Greenwood, SC	Location: Pembroke, NC
Enrollment: 5,500	Enrollment: 3,684	Enrollment: 2,900	Enrollment: 5,000
Nickname: Jaguars	Nickname: Patriots	Nickname: Bearcats	Nickname: Braves
Colors: Royal Blue, White	Colors: Red, White & Blue	Colors: Royal Blue & Gold	Colors: Black and Gold
2005 Record: 6-27	2005 Record: 29-11	2005 Record: 10-23	2005 Record: 11-21
Peach Belt: 2-10 / 6th	Peach Belt: 10-2 / 2nd	Peach Belt: 0-12 / 7th	Peach Belt: 4-8 / 5th
Series: AASU leads 32-13	Series: FMU leads 19-17	Series: AASU leads 17-0	Series: AASU leads 23-8
Head Coach: Amber Glass	Head Coach: Paul MacDonald	Head Coach: Carla Decker	Head Coach: Jeff Billington
Phone: (706) 667-4766	Phone: (843) 661-1246	Phone: (864) 388-8963	Phone: (910) 775-4117
SID: Joey Warren	SID: Michael Hawkins	SID: Bob Stoner	SID: Todd Anderson
Phone: (706) 731-7925	Phone: (843) 661-1222	Phone: (864) 388-8962	Phone: (910) 521-6371
Fax: (706) 737-1782	Fax: (843) 661-1219	Fax: (864) 388-8889	Fax: (910) 521-6540
Web: www.aug.edu	Web: www.fmarion.edu	Web: www.lander.edu	Web: www.uncp.edu
USC Aiken	USC Upstate		Flagler
@Sat., Sept. 16 4:00 p.m. Fri., Oct. 20 7:00 p.m.	Fri., Sept. 22 7:00 p.m. @Sat., Oct. 7 3:00 p.m.	PEACHBR	@Fri, Oct. 13 7:00 p.m.
Location: Aiken, SC	Location: Spartanburg, SC	Composite           Deach Belt           W-L Records           USC Upstate         108-58         .651           AASU         104-62         .627           USC Aiken         98-68         .590           Francis Marion         90-76         .542           UNC Pembroke         40-122         .247           Augusta State         40-126         .241           Lander         18-92         .164	Location: St. Augustine, FL
Enrollment: 3,390	Enrollment: 3,700		Enrollment: 2,100
Nickname: Pacers	Nickname: Spartans		Nickname: Saints
Colors: Cardinal, Navy & White	Colors: Green, Black, White		Colors: Red and Gold
2005 Record: 16-14	2005 Record: 21-13		2005 Record: 20-15
Peach Belt: 7-5 / 4th	Peach Belt: 8-4 / 3rd		Florida Sun: 12-2 / t1st
Series: AASU leads 21-17	Series: UPSTATE leads 20-19		Series: AASU leads 9-1
Head Coach: Will Condon	Head Coach: Jennifer Calloway		Head Coach: Taylor Mott
Phone: (803) 641-3373	Phone: (864) 503-5161		Phone: (904) 819-6376
SID: Brad Fields	SID: Bill English		SID: John Jordan
Phone: (803) 641-3252	Phone: (864) 503-5129		Phone: (904) 819-6252
Fax: (803) 641-3759	Fax: (864) 503-5127		Fax: (904) 810-2369
Web: www.pacersports.com	Web: www.uscupstate.edu		Web: www.flagler.edu
Татра	Barry	Florida Southern	Florida Tech
Sat., Sept. 10 7:00 p.m. @Sun, Oct. 15 2:00 p.m.	Sun., Oct. 29 3:00 p.m.	Fri, Sept. 8 7:00 p.m. @Sun., Sept. 24 2:00 p.m.	Sat., Oct. 14 4:00 p.m.
Location: Tampa, FL	Location: Miami Shores, FL	Location: Lakeland, FL	Location: Melbourne, FL
Enrollment: 5125	Enrollment: 8,469	Enrollment: 1,800	Enrollment: 4,200
Nickname: Spartans	Nickname: Buccaneers	Nickname: Moccasins	Nickname: Panthers
Colors: Red, Gold & Black	Colors: Red, Black & Silver	Colors: Scarlet and White	Colors: Crimson and Gray
2005 Record: 29-4	2005 Record: 18-10	2005 Record: 33-4	2005 Record: 9-24
Sunshine State: 13-1 / 1st	Sunshine State: 10-3 / 3rd	Sunshine State: 14-2 / 2nd	Sunshine State: 4-12 / 7th
Series: Tampa leads 10-1	Series: Barry leads 9-1	Series: Fla. Southern leads 11-4	Series: Series Tied 4-4
Head Coach: Chris Catanach	Head Coach: Dave Nichols	Head Coach: Jill Stephens	Head Coach: Pat Barrett
Phone: (813) 253-6240	Phone: (305) 899-3563	Phone: (863) 680-4474	Phone: (321) 674-7333
SID: Thomas Kolbe	SID Contact: Keith Smith	SID: Bill Turnage	SID: Christa Parulis-Kaye
Phone: (813) 253-6241	Phone: (305) 899-3897	Phone: (863) 680-4256	Phone: (321) 674-7484
Fax: (813) 253-6288	Fax: (305) 899-3556	Fax: (863) 680-3953	Fax: (321) 674-7502
Web: www.ut.edu	Web: www.gobarrybucs.com	Web: www.flsouthern.edu	Web: www.fit.edu

The Pirates are picked to finish first in the Peach Belt in 2006



#### Location: Lakewood, NJ Location: Durant, OK

Nickname: Lions Affiliation: NCAA II 2005 Record: 14-15 CACC: 11-11 / 7th

#### Colorado-Colorado Springs

Location: Colorado Springs, CO Nickname: Mountain Lions Affiliation: NCAA II 2005 Record: 16-13 RMAC: 12-7 / t3rd West

Western Washington

Location: Bellingham, WA

#### Fax: (310) 217-6975

2006 Grand Canyon Cactus Classic

Friday, September 1 - Saturday, September 2 • Phoenix, Ariz.

#### **Grand Canyon**

Location: Phoenix, AZ Nickname: Antelopes Affiliation: NCAA II **2005 Record:** 14-18 Pacific West: First Season

Location: Nampa, ID Nickname: Crusaders 2005 Record: 9-17 Great Northwest: 7-11 / 7th

Affiliation: NCAA II

Nickname: Vikings Affiliation: NCAA II 2005 Record: 18-9 Great Northwest: 13-5 / 4th

2006 AASU/Chatham Orthopaedics Volleyball Classic

Saturday, September 9

Friday, September 8 - Saturday, September 9 • Savannah, Ga.

#### Friday, September 8

	Lenoir-Rhyne vs. Florida Gulf Coast (Court 2)	9 a.m.	Presbyterian vs. USC Aiken (Court 1)	Court 1:
10 a.m.	UNC Pembroke vs. Eckerd (Court 3)		UNC Fembroke vs. Calawba (Court 2)	
11 a.m.	Wingate vs. Tampa (Court 1)			Aquatics &
	Catawba vs. Puerto Rico-Rio Piedras (Court 2)	11 a.m.	ese opsidie vs. Romins (court 1)	Recreation
1 p.m.	AASU vs. Presbyterian (Court 1)			Center.
	Rollins vs. UNC Pembroke (Court 2)	Noon	Florida Gulf Coast vs. PR-Rio Pedras (Court 3)	Courts 2 8 2.
	Florida Southern vs. USC Aiken (Court 3)	1 p.m.	AASO vs. Lenon-Miyne (Court 1)	Courts 2 & 3:
3 p.m.	Francis Marion vs. Lenoir-Rhyne (Court 1)		(Court 2)	Alumni Arena
-	USC Upstate vs. Florida Tech (Court 2)	2 p.m.		@ Armstrong
	Florida Gulf Coast vs. Eckerd (Court 3)	3 p.m.	Rollins vs. Francis Marion (Court 1)	Sports Center
5 p.m.	Rollins vs. Presbyterian (Court 1)		Presbyterian vs. Eckerd (Court 2)	
-	Wingate vs. Puerto Rico-Rio Piedras (Court 2)	4 p.m.	Puerto Rico-Rio Piedras vs. USC Upstate (Court	3)
	USC Aiken vs. Catawba (Court 3)	5 p.m.	UNC Pembroke vs. Florida Tech (Court 1)	
7 p.m.	AASU vs. Fla. Southern (Court 1)		Wingate vs. Florida Gulf Coast (Court 2)	
	Francis Marion vs. Florida Tech (Court 2)	6 p.m.	Florida Southern vs. Lenoir-Rhyne (Court 3)	
	Tampa vs. USC Upstate (Court 3)	7 p.m.	AASU vs. Tampa (Court 1)	

#### Season-Opening West Coast Swing

The Armstrong Atlantic State volleyball squad will open the 2006 season with a 10-day trip to Colorado, California and Arizona to face some of the top DII teams in the nation. AASU will open the season at the Mountain Lion Invitational in Colorado Springs, Colo., then visit Cal State Monterey Bay and Cal State Dominguez Hills before finishing the trip at the Grand Canyon Classic in Phoenix, Ariz.

#### CS Monterev Bav CS Dominguez Hills

#### @Mon., Aug. 28 7:00 p.m.

Location: Seaside, CA Enrollment: 3,600 Nickname: Otters Colors: Red. Gold & Black **2005 Record:** 13-16 CCAA: 5-13 / t9th Series: First Meeting

Head Coach: Jerry Gregg Phone: (831) 582-4509 SID: Mike Bond Phone: (831) 582-4783 Fax: (831) 582-4023 Web: sports.csumb.edu

CCAA: 2-16 / 11th Series: First Meeting Head Coach: Randy Cline Phone: (310) 243-2222 Volleyball SID: Brendan Dally Phone: (310) 243-3764

@Tues., Aug. 29 7:30 p.m.

Location: Carson, CA

**Colors:** Cardinal & Gold

Enrollment: 12,000

Nickname: Toros

2005 Record: 6-20

Web: www.csudh.edu

#### 2006 Mountain Lion Invitational

Thursday, August 24 - Saturday, August 26 **Colorado Springs, Colo.** 

#### Fort Lewis

Location: Durango, CO Nickname: Skyhawks Affiliation: NCAA II 2005 Record: 13-16 RMAC: 12-7 / t3rd West

#### Georgian Court Southeastern Okla.

Nickname: Lady Savages Affiliation: NCAA II 2005 Record: 19-16 Lone Star: 6-6 / 4th North

> AASU faces Colorado -

Springs in both

Colorado and

tournaments.

Colorado

Arizona

Location: Billings, MT

GLIAC: 0-18 / 7th South

Nickname: Cardinals

Affiliation: NCAA II

2005 Record: 2-29

## 2006 Opponents

Montana St.-Billings



AASU hosts the Chatham Orthopaedics Classic for the eighth straight year





## Northwest Nazarene



#### 2000 (NCAA South Regional - Tampa, Fla.)

In head coach Alan Segal's second season with the Pirates, and on the heels of a school-record 36-5 debut campaign, AASU finished the regular season with a 28-9 record and a second-place finish in the PBC and the PBC Championships.

AASU earned its first-ever bid to the NCAA Championships, capping off a season of firsts that included the program's first national ranking and first wins over nationally-ranked squads and advanced to the 2000 South Regional as the No. 3 seed, where it met up with fellow PBC foe and No. 6 seed USC Spartanburg. The Pirates knocked off the Rifles in four games, 15-10, 15-5, 8-15, 15-10, behind PBC Player of the Year and sophomore Sarah Haynes' career-high 23 kills and sophomore Erin Melius' career high-tying 67 assists to earn the school's first-ever NCAA postseason win.

In the semifinals of the South Region, AASU fell to No. 2seed North Florida in three games.



The 2000 AASU Volleyball Squad

#### 2001 (NCAA South Regional - Tampa, Fla.)

A second-straight 28-9 regular season record for the Pirates earned the program's second-straight NCAA Championships berth, again sending the Pirates to the University of Tampa for the 2001 NCAA South Region.

The No. 4-seeded Pirates matched up with a familiar foe in the postseason, No. 5-seeded USC Spartanburg, and again the Pirates were victorious, knocking off the Rifles in three games, 30-28, 33-31, 30-27, behind 15 kills from junior Sofie Hakansson, 14 kills from AVCA South Region middle hitter and junior Sarah Haynes and 44 assists from junior Erin Melius.

In the semifinals of the South Region, AASU fell to top-seeded and host Tampa in three games.



#### 2002 (NCAA South Regional - Tampa, Fla.)

AASU's two previous NCAA Championships bids in 2000 and 2001 were of the at-large variety. In 2002, however, the Pirates took matters into their own hands, earning the program's first automatic bid by capturing the 2002 Peach Belt Conference tournament title.

After facing USC Spartanburg in each of its two previous first-round matchups, the No. 4-seeded Pirates battled No. 5-seeded Florida Southern in the first round of the 2002 South Regional. The two teams had split their two meetings during the regular season with each team winning on its home court, but Florida Southern won the battle in the regional, defeating the Pirates in three games, 30-22, 30-27, 30-15.

#### 2003 (NCAA South Regional - Miami Shores, Fla.)

With the loss of five seniors from the 2002 squad and an imposing eight newcomers, early prospects for the NCAA Championships in 2003 seemed bleak, especially after a rough 1-7 start to the season.

The Pirates rebounded, however, to fashion a 22-13 overall record and again earn an at-large berth in the NCAA Championships. Barry University served as the host for the 2003 South Regional, ending Tampa's three straight years of hosting, and the Pirates entered the regional as the No. 5 seed.

A second-straight matchup with Florida Southern, seeded No. 4, loomed for the Pirates and the result was a closer match than the previous season, but the Mocs came out on top, winning in four games by scores of 31-33, 30-25, 30-16, 30-26. AVCA Region Freshman of the Year Traci Knuth collected 13 kills and 16 digs in the match to lead AASU.



#### 2004 (NCAA South Regional - Miami Shores, Fla.)

Three seniors became the first AASU volleyball players to advance to the NCAA postseason in all four years as Ashley Lavender, Darcey Krug and Candice Modlinski helped the Pirates to the 2004 South Regional, compiling a 29-7 record during the regular season.

AASU regained a national ranking in 2004 and found themselves as the No. 5 seed in the expanded NCAA field of 64. Florida Southern again presented itself as the Pirates' firstround opponent as the No. 4 seed and the Mocs prevailed in a three-game match, 30-24, 30-24, 30-24. Modlinski, playing in her final game, hit .542 with 14 kills and six blocks to lead the Pirates.

The loss was AASU's eighth against nationally-ranked competition in 2004 - the Pirates finished the season 0-8 against teams ranked in the AVCA's Top 25, but 29-0 against unranked competition.





AASU Individual Rec	ords - Peach Belt Conference	
Peach Belt Con	ference Single Season Highs <sub>Kills</sub>	
CONFERENCE Career Highs	I. Nicole Smith (AASU), 1994         620           2. Kristi Jardine (UNCP), 1994         610           3. Jenny Lloyd (USCA), 2004         597           4. Jenny Lloyd (USCA), 2003         583           5. Lezlie Logan (FMU), 2004         546	
Kills Ass		
1. Jackie Struck (UNF), 2001-04	SCA), 1994-97 6845         NF), 2001-04 6230         J), 1999-2002 5582         , 2000-04 5162         1. Kim Merrill (USCA), 1997 486         2. Jackie Struck (UNF), 2003 465         3. Andrea Jany (AASU), 1996 444         4. Jan Chapman (SCUP), 1993 435         CUP), 1996-99 4846         A), 2002-05 4572         SCA), 1998-2001 3795         SCUP), 2002-05 . 2922         J), 1998-2001 2784 <b>gs</b> SCA), 1994-97 1753         SCA), 1994-97 1753	
<ol> <li>Kim Merrill (USCA), 1994-97</li></ol>	U), 2003-05       1593       Assists         2002-05       1469       1. Roxanna Rivera (USCA), 1997       1829         JP), 2002-05       1433       2. Roxanna Rivera (USCA), 1995       1790         JA), 1994-97       1387       3. Valerie Martinez (UNF), 2004       1774         LU), 1998-2001.       1373       4. Roxanna Rivera (USCA), 1994       1722         SU), 1994-97       1360       5. Erin Melius (AASU), 2002       1708         UP, 2001-04       1355       5. Erin Melius (AASU), 2002       1708	
Service Aces         Blow           1. Roxanna Rivera (USCA), 1994-97280         1. Kim Merrill (USCA)           2. Sofie Hakansson (AASU), 1999-2002244         1. Kim Merrill (USCA)           3. Rachel Dalitz (USCA), 2002-05242         2. Jackie Struck (UNF)           4. Jayme Hodges (USCA), 1994-97224         3. Candice Modlinski (A           5. Amanda Parker (LU), 1999-2001205         5. Traci Knuth (AASU)           6. Erin Melius (AASU), 1999-2002201         6. Christy Johansen (A           7. Kristin Korte (SCUP), 1998-2001196         7. Vicki Elliott (USCA)           8. Erin Kopec (SCUP), 2001-04191         8. Amber Glass (SCUP)           9. Angela Hornish (USCA), 1991-93186         9. Nyree Barrett (USC/)           10. Kim Merrill (USCA), 1994-97185         10. Jan Chapman (UNC)	2. Jessica Strader (FMU), 2004       663         3. Melissa Trippany (LU), 2004       651         4. Erin Hagemann (SCUP), 2005       585         5. Jogo - 04       425         5. Molissa Trippany (LU), 2004       651         4. Erin Hagemann (SCUP), 2005       585         5. Andrea Cox (UNCP), 1995       532 <b>Blocks ASU</b> ), 1991-92       403         .), 1996-98       363         .), 2002-05       347         A), 1994-96       346	
Single Ga	me Highs	
KillsAssists44, Andrea Jany (AASU) at SCAD, 9/17/96 39, Kierstan Jakowitz (UNF) vs. Northwood, 9/5/98 36, Jenny Lloyd (USCA) vs. Augusta State, 10/1/93 35, Nicole Smith (AASU) vs. Francis Marion, 9/30/94 		
<ul> <li>33, Sherrene Benedict (AASU) at Francis Marion, 11/14/94</li> <li>32, Sarah Lobstein (ASU) vs. Lander, 10/22/05</li> <li>32, Jenny Lloyd (USCA) vs. Nova Southeastern, 10/17/03</li> <li>32, Jenny Lloyd (USCA) vs. Lincoln Memorial, 9/6/03</li> <li>31, Jenny Lloyd (USCA) vs. Francis Marion, 10/9/04</li> <li>31, Jenny Lloyd (USCA) vs. Wingate, 8/28/04</li> </ul>	<b>Digs</b> 46, Paige Champy (FMU) vs. Central Wesleyan, 10/22/94 43, Christen Halberstadt (LU) vs. Francis Marion, 10/11/03 <b>39, Koreena Kaminski (AASU) at Francis Marion, 9/25/91</b> 38, Traci Till (UNF) vs. Armstrong Atlantic State, 11/13/99 37, four times. Last: Brittany Harry (SCUP) vs. FMU, 9/11/05	
Service Aces		
11, Katie Baker (UNCP) vs. North Carolina Central, 9/12/01Blocks9, Margaret Thornton (AASU) vs. Converse, 9/18/0422, Christy Johansen (AASU) vs. Francis Marion, 9/25/919, Koreena Kaminski (AASU) vs. Troy State, 9/26/9214, Christy Plecha (LU) vs. USC Upstate, 9/29/049, Mandy Rupert (SCUP) vs. UNC Pembroke, 10/1/0513, Jackie Struck (UNF) vs. Florida Tech, 10/31/019, Roxanna Rivera (USCA) vs. Saint Leo, 10/18/9612, Six times. Last: Mandy Gerolstein (USCA) vs. UNCP, 10/8/05		
AASU players hold the PBC reco	ord for most kills in a season and game	

## AASU Individual Records - Career



#### **Games Played**

1.	Sarah Haynes, 1999-2002	496
2.	Erin Melius, 1999-2002	485
3.	Sofie Hakansson, 1999-2002	483
4.	Tracy Fowler, 1994-97	429
5.	Candice Modlinski, 2001-04	421
6.	Darcey Krug, 2001-04	389
7.	Jennifer Grundy, 1991-94	388
8.	Traci Knuth, 2003	377
9.	Ashley Lavender, 2001-04	363
10	Cl	255

10. Christina Flores, 2003- ...... 355

#### Kills

1. Sarah Haynes, 1999-2002	1383
2. Sofie Hakansson, 1999-2002	
3. Tracy Fowler, 1994-97	
4. Candice Modlinski, 2001-04	1063
5. Traci Knuth, 2003	1054
6. Sherrene Benedict, 1992-93	939
7. Darcey Krug, 2001-04	
8. Ashley Lavender, 2001-04	826
9. Nicole Smith, 1993-94	822
10. Christina Flores, 2003	777

#### Kills Per Game (min. 150 GP)

Nicole Smith, 1993-94	4.47
Koreena Kaminski, 1991-92	3.51
Lindsay Ehlers, 1999-2000	3.32
Traci Knuth, 2003	2.80
Micah Roman, 1999-2000	2.72
Sofie Hakansson, 1999-2002	2.62
Kris Bringewatt, 1999-2000	2.57
Candice Modlinski, 2001-04	
itting Percentage (Min.	500 Kills)
	Nicole Smith, 1993-94 Sherrene Benedict, 1992-93 Koreena Kaminski, 1991-92 Lindsay Ehlers, 1999-2000 <b>Traci Knuth, 2003-</b> Sarah Haynes, 1999-2002 Micah Roman, 1999-2000 Sofie Hakansson, 1999-2000 Kris Bringewatt, 1999-2000 Tracy Fowler, 1994-97 Candice Modlinski, 2001-04

	Nicole Smith, 1993-94	
	Kris Bringewatt, 1999-2000	
	Sarah Haynes, 1999-2002	
4.	Traci Knuth, 2003	
5.	Sherrene Benedict, 1992-93	281
6.	Sofie Hakansson, 1999-2002	274
7.	Lindsay Ehlers, 1999-2000	271
	Candice Modlinski, 2001-04	271
9.	Koreena Kaminski, 1991-92	245
10.	Micah Roman, 1999-2000	242

#### 1. Erin Melius, 1999-2002 ..... 5582 2. Amanda Shelton, 1995-97 ...... 2582 3. Christine Ladewski, 1997-98 ...... 1715 4. Hui Gibbs, 1992, 1994 ..... 1653 5. Margaret Thornton, 2004- ..... 1567 6. Jennifer Grundy, 1991-94 ..... 1073 7. Kelly Asbury, 2003 ...... 812 8. Shannon Tracey, 2001-03 ..... 791

9. Karla Readshaw, 2004 ..... 744

Assists



#### Digs

1.	Tracy Fowler, 1994-97	1360
2.	Sofie Hakansson, 1999-2002	1301
3.	Christina Flores, 2003	1170
4.	Erin Melius, 1999-2002	1054
5.	Sarah Haynes, 1999-2002	985
6.	Ashley Lavender, 2001-04	879
7.	Traci Knuth, 2003	874
8.	Candice Modlinski, 2001-04	863
9.	Sherrene Benedict, 1992-93	791
0.	Micah Roman, 1999-2000	776

#### Digs Per Game (min. 150 GP)

1.	Christina Flores, 2003	3.30
2.	Tracy Fowler, 1994-97	3.17
3.	Sherrene Benedict, 1992-93	3.10
	Micah Roman, 1999-2000	3.10
5.	Koreena Kaminski, 1991-92	2.84
6.	Lindsay Ehlers, 1999-2000	2.78
7.	Colleen Fitzsimons, 1999-2000	2.74
8.	Sofie Hakansson, 1999-2002	2.69
9.	Christine Ladewski, 1997-98	2.52
10.	Nicole Pappas, 1996-98	2.44

### All-Time AASU Coaching Records

Coach	<i>Years</i>	W-L	Pct.
Roger Hansen	1986-88	10-41	.196
William Buckley	1989-90	6-27	.182
Carol Wilson	1991-92	42-25	.627
Alvin Jones	1993	17-19	.472
Carol Meegan	1994-98	69-69	.500
B.J. Ford	1998	7-22	.241
Alan Segal	1999-	197-69	.741
OVERALL	20 Years	348-272	.561
Most Wins, Single Season: 36, Alan Segal (1999)			
Best Winning Percentage, Single Season: 36-5, .878, Alan Segal (1999)			
Most Losses, Single Season: 27, Carol Meegan (1995)			
Lowest Winning Percentage, Single Season: 2-22, .083, Roger Hansen (1986)			

#### 3. Tracy Fowler, 1994-97 ..... 177 4. Candice Modlinski, 2001-04 ..... 175 Koreena Kaminski, 1991-92 ..... 136 5. 6. Sarah Haynes, 1999-2002 ..... 131 Amanda Shelton, 1995-97 ..... 122 7. 8. Jennifer Grundy, 1991-94 ..... 106 9. Micah Roman, 1999-2000 ..... 105 10. Traci Knuth, 2003-..... 103 Total Blocks Candice Modlinski, 2001-04 ...... 425 1. Sarah Haynes, 1999-2002 ...... 420 2 3. Traci Knuth, 2003-..... 411 4. Christy Johansen, 1991-1992 ...... 403 5. Darcey Krug, 2001-04 ...... 371 Christy Spires, 1997-98 ...... 258 6. Sofie Hakansson, 1999-2002 ...... 229 7

Service Aces

Sofie Hakansson, 1999-2002 ...... 244


Erin Melius, 1999-2002 ..... 201

2.

- 8. Mylene Ray, 1992, 1994-96 ...... 202
- 9. Nicole Smith, 1993-94 ..... 200 10. Kris Bringewatt, 1999-2000 ..... 195

#### Total Blocks Per Game (Min. 150 GP)

1.	Christy Johansen, 1991-92	1.77
2.	Christy Spires, 1997-98	1.15
	Nicole Smith, 1993-94	
	Traci Knuth, 2003	1.09
5.	Candice Modlinski, 2001-04	
6.	Darcey Krug, 2001-04	0.95
7.	Kris Bringewatt, 1999-2000	0.90
8.	Sarah Haynes, 1999-2002	0.85
9.	Koreena Kaminski, 1991-92	0.78
10.	Sherrene Benedict, 1992-93	0.71



Knuth needs just 329 kills in 2006 to become AASU's all-time kills leader





#### **Games Played**

1. Sarah Haynes, 2000	136
2. Christy Johansen, 1992	133
Jennifer Grundy, 1993	133
Sara Stroud, 1993	133
5. Erin Melius, 2002	132
Sofie Hakansson, 2000	132
7. Seven tied with	

#### Kills

1.	Nicole Smith, 1994	620
	Sherrene Benedict, 1992	
3.	Andrea Jany, 1996	483
4.	Koreena Kaminski, 1992	452
5.	Sherrene Benedict, 1993	445
6.	Sofie Hakansson, 2002	440
7.	Meike Behrensen, 1997	430
8.	Sofie Hakansson, 2001	415
9.	Sarah Haynes, 2001	406
10.	Traci Knuth, 2005	. 382

#### Kills Per Game

1.	Nicole Smith, 1994	5.49
2.	Andrea Jany, 1996	4.51
3.	Sherrene Benedict, 1992	3.86
4.	Meike Behrensen, 1997	3.77
5.	Lindsay Ehlers, 1999	3.58
6.	Koreena Kaminski, 1991	3.52
7.	Koreena Kaminski, 1992	3.50
	Sherrene Benedict, 1993	3.50
9.	Betsy Richardson, 1996	3.46
10.	Sofie Hakansson, 2002	3.44

#### Hitting Percentage

1. Andrea Jany, 1996	
2. Nicole Smith, 1994	
3. Kris Bringewatt, 1999	
4. Candice Modlinski, 2004	
5. Sarah Haynes, 2000	
6. Monika Beldzinska, 1998	
7. Sandra Gluchy, 1997	
8. Christy Johansen, 1992	
9. Traci Knuth, 2004	303
Traci Knuth, 2005	

2. 3. 4. 5. 6. 7. 8. <b>9.</b>	Erin Melius, 2002 Erin Melius, 2000. Erin Melius, 2001. Amanda Shelton, 1996. Erin Melius, 1999. Amanda Shelton, 1995. Hui Gibbs, 1992. Christine Ladewski, 1998. <b>Margaret Thornton, 2004</b> Christine Ladewski, 1007.	1417 1397 1107 1060 991 964 876 <b>850</b>
	Christine Ladewski, 1997	

Assists

#### Digs

1.	Christina Flores, 2004	440
2.	Sofie Hakansson, 2001	428
3.	Koreena Kaminski, 1992	422
4.	Sherrene Benedict, 1993	404
5.	Micah Roman, 2000	400
6.	Andrea Jany, 1996	388
	Tracy Fowler, 1997	388
8.	Sherrene Benedict, 1992	387
9.	Christina Flores, 2005	380
0.	Sofie Hakansson, 2002	377

#### Digs Per Game

1.	Andrea Jany, 1996	3.63
2.	Christina Flores, 2004	3.61
3.	Sandra Gluchy, 1997	3.42
4.	Tracy Fowler, 1997	3.40
	Tracy Fowler, 1995	
6.	Tracy Fowler, 1996	3.29
7.	Koreena Kaminski, 1992	3.27
	Sofie Hakansson, 2001	3.27
9.	Sherrene Benedict, 1993	3.18
10.	Christina Flores, 2005	3.17

#### Service Aces

1.	Sofie Hakansson, 2001	84
2.	Koreena Kaminski, 1992	83
3.	Erin Melius, 2002	79
	Sofie Hakansson, 2002	
	Amanda Shelton, 1995	67
6.	Tracy Fowler, 1996	59
	Micah Roman, 2000	
8.	Andrea Jany, 1996	56
9.	Candice Modlinski, 2003	55
0.	Koreena Kaminski, 1991	53

#### AASU Team Single-Season Records

*Kills* 2,101, 2002

**Total Attacks** 5,192, 2004

Attack Percentage .259, 2002

> Service Aces 355, 1992

2,224, 1999 *Victories* 

Digs

**Total Blocks** 


542, 1992

**Assists** 1,911, 2002

36, 1999

1.	Christy Johansen, 1992	226
2.	Christy Johansen, 1991	177
3.	Monika Beldzinska, 1998	154
4.	Candice Modlinski, 2003	152
5.	Andrea Jany, 1996	148
6.	Traci Knuth, 2005	145
7.	Traci Knuth, 2003	144
8.	Leah Schmiedge, 2005	140
9.	Traci Knuth, 2004	139
10.	Sarah Haynes, 2001	134


**Total Blocks** 





#### Total Blocks Per Game

1.	Christy Johansen, 1991	1.86
2.	Christy Johansen, 1992	1.70
	Kate Schuchardt, 1991	
4.	Andrea Jany, 1996	1.38
5.	Monika Beldzinska, 1998	1.36
6.	Nicole Smith, 1993	1.34
7.	Candice Modlinski, 2004	1.27
8.	Candice Modlinski, 2003	1.26
9.	Leah Schmiedge, 2005	1.19
10.	Christy Spires, 1997	1.16
	Traci Knuth, 2003	1.16
	Traci Knuth, 2005	1.16



Sherrene Benedict



Christina Flores set a new school record with 440 digs in '04



#### Most Kills - 3 Game Match

41, Andrea Jany at SCAD, 9/17/96 27, Nicole Smith at West Georgia, 10/9/94 22, Koreena Kaminski at Augusta State, 10/5/91 22, Nicole Smith vs. Mars Hill, 10/8/94 21, Nicole Smith vs. Augusta State, 10/1/94 21, Lindsay Ehlers vs. Mars Hill, 9/10/99 21, Nicole Smith vs. Columbia, 10/30/94 20, Koreena Kaminski at Augusta State, 11/8/91 20, Micah Roman vs. Saginaw Valley St., 9/1/00 20, Andrea Jany vs. USC Aiken, 10/15/96 Best Hitting % - Min. 10 Att. 818 (9-0/11) Cindy Pound at Voorhees. 9/14/92 .769 (10-0/13) Sarah Haynes vs. Rollins, 10/14/00

.769 (10-0/13) Sarah Haynes vs. USCA, 11/10/00 750 (9-0/12) Sherrene Benedict at Voorhees, 9/14/92 737 (16-2/19) Nicole Smith vs. FVSU, 10/21/94 733 (12-1/15) Darcey Krug at Coker, 9/18/04 722 (14-1/18) Kris Bringewatt vs. FMU, 11/12/99 706 (14-2/17) K. Kaminski vs. Voorhees, 10/1/91 700 (7-0-10) Sarah Haynes at USC Aiken, 9/23/00 700 (7-0-10) Sarah Haynes vs. Tusculum, 9/13/02

#### Service Aces - 3 Game Match

- 9, Margaret Thornton vs. Converse, 9/18/04
- 8, Erin Melius vs. Pfeiffer, 8/30/02
- 8, Erin Melius vs. Georgia Southwestern, 9/4/02 7, Candice Modlinski vs. Augusta State, 10/30/04
- 7, Angie Michel vs. Augusta State, 9/25/93
- 7, Stacy Yates vs. Western State, 8/26/05
- 11 tied with 6 Last time:
- Christina Flores vs. Lander, 11/5/05

#### Most Kills - 4 Game Match

35, Nicole Smith vs. Francis Marion, 9/30/94 33, Nicole Smith vs. UNC Pembroke, 10/1/94 31, Betsy Richardson vs. Elon, 9/28/96 30, Nicole Smith vs. High Point, 9/24/94 29, Sherrene Benedict vs. Augusta State, 11/14/92 28, Nicole Smith at USC Aiken, 10/11/94 28. Koreena Kaminski vs. Bentley, 9/26/92 28, Tracy Fowler vs. Elon, 9/28/96 27, Nicole Smith vs. USC Aiken, 9/30/94 26, Nicole Smith vs. Francis Marion, 11/12/94

#### Best Hitting % - Min. 20 Att.

727 (16-0/22) Sarah Havnes vs. W. Georgia, 9/9/00 .708 (17-0/24) Sarah Haynes vs. ASU, 10/21/00 .700 (16-2/20) Sherrene Benedict vs. ASU, 9/25/93 .679 (21-2/28) Nicole Smith vs. Columbia, 10/30/94 .679 (19-0/28) Nicole Smith vs. West Ga., 9/25/94 .607 (18-1/28) Sofie Hakansson vs. Lander, 9/28/02 .600 (14-2/20) Traci Knuth vs. Christian Bros., 9/5/03 .577 (18-3/26) Koreena Kaminski vs. Lee, 10/3/92 .577 (17-2/26) Sarah Haynes vs. Harding, 9/20/02 .571(13-1/22) Christina Flores at ASU, 11/8/03 .571(12-0/21) Kris Bringewatt at UNCP, 10/7/00

#### Service Aces - 4 Game Match

9, Koreena Kaminski vs. Trov State, 9/26/92 8, Koreena Kaminski vs. SCAD, 9/23/92 8, Erin Melius vs. North Florida, 11/13/99 7, Michelle Cope vs. Francis Marion, 11/12/94 7, Amanda Shelton vs. Flagler, 10/3/95 6, Koreena Kaminski vs. LaGrange, 10/25/91 6, Sara Stroud at Albany State, 9/28/93 6. Tracy Fowler vs. Wofford, 9/24/94 6, Kelly Wertz at Fort Valley State, 9/25/95 6, Sarah Haynes at West Georgia, 8/25/01 6, Candice Modlinski at Catawba, 10/19/01 6, Sofie Hakansson at Catawba, 10/19/01

#### Assists - 3 Game Match

60, Kelly Asbury vs. Colorado Christian, 9/6/03

- 59, Erin Melius vs. Mars Hill, 9/10/99
- 58, Erin Melius vs. Harding, 9/20/02
- 56, Erin Melius vs. Saginaw Valley St., 9/1/00
- 48, Colleen Fitzsimons vs. SCAD, 9/28/99
- 48, Erin Melius at North Florida, 11/10/99
- 48, Erin Melius vs. USC Upstate, 9/28/01
- 47, Kelly Asbury vs. Catawba, 9/13/03
- 46, Erin Melius vs. Presbyterian, 9/5/99 46, Colleen Fitzsimons at Augusta St., 10/13/99

#### Digs - 3 Game Match

- 29, Micah Roman vs. Mars Hill, 9/10/99
- 25, Andrea Jany at North Florida, 9/11/96 23, Hui Gibbs vs. Francis Marion, 11/14/92
- 21, Angie Michel at Charleston Sthrn., 10/5/93
- 21, Tracy Fowler vs. Saint Leo, 9/15/95 21, Micah Roman vs. Saint Leo, 9/10/99
- 21, Sofie Hakansson vs. Harding, 9/20/02
- 21, Rindy Vidovich vs. Francis Marion, 5/12/05 20, Koreena Kaminski at FMU, 11/14/92
- 20, Colleen Fitzsimons vs. SVSU, 9/1/00
- 20, Christina Flores vs. Colorado Christian, 9/6/03

Assists - 4 Game Match

76, Amanda Shelton vs. SCUP, 9/14/96 70, Erin Melius at Catawba, 10/19/01 69, Christine Ladewski at SCUP, 9/13/97 67, Christine Ladewski vs. Augusta St., 10/28/97 67, Erin Melius vs. USC Upstate, 11/16/00 65, Shannon Tracey at USC Upstate, 11/14/03 64, Hui Gibbs vs. Francis Marion, 9/30/94 64, Erin Melius vs. Augusta State, 11/15/02 63, Erin Melius at USC Upstate, 10/26/02 62, Erin Melius vs. Florida Tech, 10/15/01 59, Erin Melius vs. West Georgia, 9/18/99 59, Erin Melius vs. Catawba, 9/14/02

#### Digs - 4 Game Match

31, Micah Roman vs. Barry, 9/1/00

- 30, Tracy Fowler vs. USC Upstate, 9/14/96 29, Andrea Jany vs. USCS, 9/14/96
- 28, Kinsey Ross vs. Florida Tech, 10/15/01
- 27, Tracy Fowler vs. Elon, 9/29/96
- 26, Sherrene Benedict vs. North Florida, 10/9/92
- 26, Colleen Fitzsimons vs. North Fla., 11/13/99
- 25, Kris Bringewatt vs. North Florida, 11/13/99 25, Christina Flores vs. Queens (NY), 9/3/04
- 23, Sara Stroud vs. North Alabama, 10/30/93 23, Sandra Gluchy at SCUP, 9/13/97
- 23, Rindy Vidovich at Florida Southern, 10/25/05

#### Most Kills - 5 Game Match

- 33, Sherrene Benedict at FMU, 11/14/92 29, Sherrene Benedict vs. USC Aiken, 11/6/93 28, Tracy Fowler vs. Francis Marion, 9/29/95 28, Nicole Smith vs. UNC Pembroke, 9/24/94 27, Lindsay Ehlers vs. Western State, 8/25/00
- 26, Koreena Kaminski vs. Paine, 9/23/91
- 26, Sherrene Benedict vs. Tusculum, 10/29/93
- 26, Betsy Richardson at Augusta St., 9/26/96
- 25, Andrea Jany at Augusta St., 9/26/96
- 24, Betsy Richardson vs. UNCP, 9/30/95

#### Best Hitting % - Min. 30 Att.

.645 (20-0/31) Sofie Hakansson vs. FT. 10/15/01 .545 (28-4/44) K. Kaminski vs. Bentley, 9/26/92 543 (21-2/35) Lindsay Ehlers vs. MHC, 9/10/99 500 (23-2/42) Nicole Smith vs. SAPC, 9/10/94 .500 (18-2/32) Lindsay Ehlers at ASU, 10/13/99 .489 (27-5/45) Nicole Smith vs. USCA, 9/30/94 .474 (19-1/38) Shelley Weekes vs. FSC, 9/13/02 .472 (18-1/36) Nicole Smith vs. FMU, 11/5/93 .471 (19-3/34) Lindsay Ehlers vs. SCUP, 10/17/99 .452 (15-1/31) Emily Vent vs. Erskine, 9/22/95

#### Service Aces - 5 Game Match

- 6, Koreena Kaminski vs. PBAC, 10/16/92
- 6, Koreena Kaminski vs. FMU, 11/14/92
- 6, Nicole Smith vs. PBAC, 9/16/93
- 5, Nicole Smith vs. Alabama State, 10/1/93
- 5, Keila Nelson vs. North Alabama, 9/22/95
- Sarah Haynes vs. Western State, 8/25/00
- 5, Micah Roman vs. North Florida, 10/25/00 5, Micah Roman at USC Upstate, 10/28/00
- 4, several times

#### Assists - 5 Game Match

- 73, Amanda Shelton vs. UNCP, 9/30/95
- 67, Erin Melius vs. Western State, 8/25/00
- 63, Amanda Shelton vs. FMU, 9/29/95
- 63, Kelly Asbury vs. Fla. Southern, 9/12/03
- 61, Erin Melius vs. Florida Tech, 9/18/99
- 59, Amanda Shelton at Augusta State, 9/26/96
- 56, Erin Melius vs. North Florida, 10/25/00 56, Erin Melius at Bryant, 9/7/02
- 54, Erin Melius at SCUP, 10/28/00
- 54, Erin Melius vs. Fla. Southern, 10/15/01

#### Digs - 5 Game Match

- 39. Koreena Kaminski at FMU, 9/25/91
- 33, Sara Stroud vs. Tusculum, 10/29/93
- 33, Sara Stroud vs. Tusculum, 10/29/93
- 32. Melanie Methe vs. Tusculum, 10/29/93
- 30, Christina Flores at Francis Marion, 11/2/04 29, Melanie Methe vs. USC Aiken, 10/30/93
- 29, Sara Stroud vs. USC Aiken, 10/30/93
- 28, Melanie Methe vs. USC Aiken, 11/6/93
- 28, Christina Flores vs. Winona State, 4/1/05
- 27, Angie Michel vs. Tusculum, 10/29/93
- 27, Meike Behrensen vs. USCA, 10/24/97
- 26, Micah Roman vs. Western State, 8/25/00







#### Most Kills - 3 Game Match Most Kills - 4 Game Match 68 vs. Colorado Christian, 9/6/03 81 at Catawba, 10/19/01 64 vs. Harding, 9/20/02 79 vs. Augusta State, 11/14/92 63 vs. Mars Hill, 9/10/99 77 vs. Francis Marion, 9/30/94 61 vs. Saginaw Valley State, 9/1/00 77 at USC Upstate, 11/14/03 60 vs. USC Upstate, 10/17/99 76 vs. USC Upstate, 11/16/00 74 vs. High Point 9/24/94 59 vs. SCAD, 9/28/99 58 vs. Tusculum, 10/20/01 73 vs. Catawba, 9/14/02 56 at North Florida, 11/10/99 73 vs. Augusta State, 11/15/02 56 at UNC Pembroke, 10/5/02 72 vs. Lander, 9/28/02 70 vs. Bentley, 9/26/92 56 vs. Catawba, 9/13/03 56 vs. USC Upstate, 10/8/04 70 vs. West Georgia, 9/18/99 Best Hitting % - 3 Game Match **Best Hitting % - 4-Game Match** .581 (20-2/31) at Voorhees, 10/14/91 .448 (52-9/96) at Paine. 10/1/93 .508 (37-6/61) at Voorhees, 9/14/92 .419 (70-13/136) vs. Bentley, 9/26/92 .505 (50-2/95) at UNC Pembroke, 10/22/05 .389 (58-14/113) vs. Cal State Chico, 8/26/00 .492 (41-10/63) vs. Augusta State, 9/25/93 .363 (79-21/160) vs. Augusta State, 11/14/92 .489 (50-5/92) vs. UNČ Pembroke, 9/24/05 .331 (67-16/154) vs. USC Upstate, 11/4/05 .486 (23-5/37) vs. Millsaps, 10/3/92 .321 (74-24/156) vs. High Point, 9/24/94 .464 (55-10/97) at Coker, 9/18/04 .318 (72-23/154) vs. Lander, 9/28/02 .454 (50-10/88) vs. Rollins, 10/14/00 .316 (76-21/174) vs. USC Upstate, 11/16/00 .452 (38-10/62) at Albany State, 9/28/93 .314 (58-15/137) vs. North Florida, 10/9/92 .447 (48-10/85) vs. Augusta State, 10/30/04 .308 (68-19/159) at USC Upstate, 10/26/02 Service Aces - 4 Game Match Service Aces - 3 Game Match 20 at Savannah State, 9/23/91 21 vs. LaGrange, 10/25/91 20 vs. Savannah State, 9/4/99 17 vs. SCAD, 9/23/92 18 vs. NC Central, 8/31/02 17 vs. Troy State, 9/26/92 16 at Voorhees, 9/14/92 17 vs. Francis Marion, 10/5/01 16 vs. Savannah State, 10/23/92 16 vs. Valdosta State, 8/24/01 16 vs. Milligan, 8/30/02 15 vs. Albany State, 10/1/93 15 at Paine. 10/1/93 16 vs. Pfeiffer. 8/30/02 16 vs. Georgia Southwestern, 9/4/02 15 vs. Augusta State, 11/12/94 16 vs. East Stroudsburg, 9/6/02 15 vs. Saint Leo, 9/8/01 16 vs. Converse, 9/18/04 15 vs. Saginaw Valley State, 9/2/05 Assists - 3 Game Match Assists - 4 Game Match 65 vs. Colorado Christian, 9/6/03 76 vs. USC Upstate, 9/14/96 62 vs. Mars Hill, 9/10/99 75 vs. Francis Marion, 9/30/94 59 vs. Saginaw Valley State, 9/1/00 74 at Catawba, 10/19/01 58 vs. Harding, 9/20/02 69 at USC Upstate, 9/13/97 54 at North Florida, 11/10/99 69 vs. Lander, 9/28/02 54 vs. Fort Valley State, 8/24/01 69 vs. Augusta State, 11/15/02 54 vs. USC Upstate, 10/8/04 69 at USC Upstate, 11/14/03 53 vs. USC Upstate, 10/17/99 68 vs. USC Úpstate, 11/16/00 53 vs. Catawba, 9/13/03 67 vs. Augusta State, 10/28/97 53 at Coker, 9/18/04 67 vs. Florida Tech, 10/15/01 53 vs. Harding, 8/26/05 67 vs. Catawba, 9/14/02 53 vs. West Georgia, 9/18/05 Digs - 3 Game Match Digs - 4 Game Match 91 vs. Colorado Christian, 9/6/03 123 vs. North Florida, 11/13/99 110 vs. North Alabama, 10/30/93 83 vs. Francis Marion, 11/14/92 81 vs. Harding, 9/20/02 107 vs. Florida Tech, 10/15/01 81 at Lander, 9/26/03 104 vs. Augusta State, 11/14/92 81 at Lander, 11/5/04 102 vs. USC Upstate, 10/27/01 78 at Augusta State, 10/27/93 99 vs. Barry, 9/8/00 76 at Charleston Southern, 10/5/93 95 vs. Jacksonville State, 10/30/93 75 vs. Saint Leo, 9/10/99 94 vs. AU-Rio Pedras, 10/14/00 75 vs. UNC Pembroke, 10/6/01 92 vs. Arkansas Tech, 9/5/03 74 vs. Francis Marion, 11/12/05 91 vs. North Florida, 10/9/92

#### Most Kills - 5 Game Match

89 vs. UNC Pembroke, 9/30/95 78 vs. Francis Marion, 9/29/95 76 vs. USC Aiken, 11/6/93 75 vs. SCAD, 11/3/93 75 at Francis Marion, 11/14/92 74 vs. Tusculum, 10/29/93 74 vs. Florida Southern, 9/12/03 73 vs. Western State, 8/25/00 72 vs. USC Upstate, 10/25/03 71 at USC Upstate, 11/6/04

#### Best Hitting % - 5 Game Match

.344 (62-40/128) vs. PBAC, 10/16/92 .309 (44-14/97) vs. SCAD, 9/21/94 .289 (75-25/173) vs. SCAD, 11/3/93 .288 (68-22/160) vs. Georgia Southern, 10/6/92 .253 (69-28/162) vs. New York Tech, 9/4/04 .247 (57-19/154) vs. USC Aiken, 10/9/92 .246 (66-24/171) at Florida Southern, 10/15/01 .241 (58-23/145) vs. UNC Pembroke, 11/10/92 .240 (71-25/192) at USC Upstate, 11/6/04 .239 (63-24/163) at USC Aiken, 10/29/05

#### Service Aces - 5 Game Match

18 vs. Paine, 9/23/91 17 vs. SCAD, 10/9/91 16 vs. Presbyterian, 9/12/03 15 vs. North Alabama, 9/22/95 15 vs. USC Upstate, 9/30/95 15 vs. Angelo State, 9/1/01 14 vs. Palm Beach Atlantic, 10/16/92 14 vs. Palm Beach Atlantic, 9/16/93 12 vs. SCAD, 11/3/93 12 vs. UNC Pembroke, 9/30/95 12 vs. New York Tech, 9/4/04

#### Assists - 5 Game Match

81 vs. UNC Pembroke, 9/30/95 71 vs. Western State, 8/25/00 69 vs. Florida Southern, 9/12/03 68 vs. Francis Marion, 9/29/95 68 vs. USC Upstate, 10/25/03 68 vs. Francis Marion, 9/23/05 66 vs. Florida Tech, 9/18/99 64 vs. North Florida, 10/25/00 64 at New York Tech, 9/4/04 63 at USC Upstate, 11/6/04 63 vs. Catawba, 9/9/05 62 at Bryant, 9/7/02 62 at Francis Marion, 11/2/04 62 vs. Puerto Rico-Rio Piedras, 9/10/05

#### Digs - 5 Game Match

163 vs. Tusculum, 10/29/93 136 vs. USC Aiken, 10/30/93 116 at Francis Marion, 9/25/91 114 vs. Winona State, 9/1/05 108 vs. UNC Pembroke, 9/30/95 106 at Francis Marion, 11/14/92 106 vs. USC Aiken, 11/6/93 106 vs. Western State, 8/25/00 106 vs. Angelo State, 9/1/01 103 vs. Francis Marion, 9/29/95



AASU hit .497 in two matches against UNC Pembroke in 2005

## Honor Roll





2005

Traci Knuth

## **Peach Belt Conference Awards PBC Player of the Year**





## PBC Coach of the Year

1997 Carol Meegan 1999 Alan Segal 2000 Alan Segal (Co-Winner)

#### **PBC Freshman of the Year**

1996 Andrea Jany (Co-Winner) 1999 Lindsay Ehlers

#### **PBC Player of the Week**

1991	Koreena Kaminski (Sept. 29) Ellen Sipes (Oct. 13)
	Koreena Kaminski (Oct. 20)
	Christy Johansen (Oct. 27)
1992	Koreena Kaminski (Sept. 21)
	Sherrene Benedict (Oct. 5)
1993	Sherrene Benedict (Oct. 3 & 31)
1994	Nicole Smith (Sept. 7 & Oct. 11)
1996	Andrea Jany (Sept. 17 & Oct. 1)
1997	Sandra Gluchy (Oct. 14)
1999	Lindsay Ehlers (Oct. 19)
2000	Sarah Haynes (Oct. 24)



Kris Bringewatt 1999

2001	Sofie Hakansson (Oct. 16)
2002	Candice Modlinski (Oct. 29)
	Sarah Haynes (Sept. 10)
2003	Darcey Krug (Sept. 16)
	Christina Flores (Nov. 11)
2004	Traci Knuth
	(Sept. 20, Oct. 4 & Nov. 8)
2005	Traci Knuth
	(Sept. 9, Oct. 31 & Nov. 7)

PBC Specialist of the Week

2004 Christina Flores (Sept. 7)

Sarah Haynes and Traci Knuth are AASU's only three-time All-PBC honorees



## Honor Roll



ESPN/CoSIDA Academic All-District III Volleyball Team



2000



Shelley Weekes 2001, 2002



Daktronics All-South Region Volleyball Team

2001 2002	Sarah Haynes Erin Melius Sofie Hakansson

## **AVCA All-South Region Awards**



**Sarah Haynes** 2000, 2001, 2002, 2003





Sofie Hakansson 2001, 2002



Candice Modlinski 2004



**Traci Knuth** 2003 Region Freshman of the Year

## AVCA All-Region Honorable Mention

2003 Darcey Krug, Candice Modlinski 2005 Traci Knuth

#### **Other All-Tournament Honors**

1992 Eckerd College Invitational Koreena Kaminski, Sherrene Benedict 1993 Paine Invitational Sherrene Benedict (MVP), Marcia Morgan 1994 FMU Lady Patriot Festival Nicole Smith 1999 California (Pa.) Invitational Erin Melius, Colleen Fitzsimons, Sarah Haynes Valdosta State Days Innvitational 2003 Colleen Fitzsimons 2004 Fayetteville State Invitational Kris Bringewatt (MVP), Colleen Fitzsimons 2000 Mesa State Coca-Cola Invitational Kris Bringewatt, Colleen Fitzsimons GVSU/Amerihost Invitational Micah Roman 2001 AASU/Chatham Orthopaedics VB Classic Sarah Haynes, Sofie Hakansson 2001 Texas Woman's Labor Day Classic Erin Melius

Catawba adidas Invitational Sarah Haynes (MVP) 2002 Catawba adidas Invitational Sarah Haynes, Erin Melius Bryant College Invitational Erin Melius, Sarah Haynes (MVP) St. Edward's Hilltopper Classic Erin Melius, Sofie Hakansson Nebraska-Omaha Classic Darcey Krug **Quincy Invitational** Christina Flores, Traci Knuth Darcey Krug, Candice Modlinski LIU-C.W. Post Invitational Christina Flores 2005 St. Mary's Invitational Traci Knuth Lewis Flyer Festival Christina Flores Leah Schmiedge



Shelley Weekes is AASU's only two-time CoSIDA Academic honoree

## All-Time Results



B

	<u></u>			1.0					
1986 (2-2	1	SCAD 10/1 Jacksonville	W 3-0 L 3-0	_	93 (17-19, 1-4		9/19	% at Florida Tech SCAD	L 3-0 L 3-1
9/19 UNC Asheville 9/20 Radford	L 3-0	Georgia Southern	L 3-1	9/14	Flagler at North Florida	W 3-0 L 3-0	9/22	! vs. North Alabama	L 3-2
10/4 at Campbell	L 2-0	10/2 at USC Aiken 10/3 at Coker	L 3-0 L 2-0	9/16	Palm Beach Atlantic	L 3-2	9/23	! vs. Erskine ! at USC Aiken	W 3-1 L 3-0
North Carolina A&7 10/7 Paine	L 2-0	North Greenville	L 2-0	9/18 9/23	at Emory West Georgia	W 3-2 W 3-0		! vs. Erskine	W 3-1
10/10 * at UNC Asheville	L 2-0 1 L 2-0	10/4 SCAD Savannah State	L 3-1 L 2-0		Georgia Southern	L 3-0	9/25 9/29	at Fort Valley State * Augusta	L 3-1 W 3-0
* vs. Baptist 10/11 * vs. UNC Charlotte	e L 2-0 <sup>1</sup>	10/8 at Savannah State	W 2-0	9/25 9/28	Augusta at Albany State	W 3-0 W 3-0	9/30	<ul> <li>* Francis Marion</li> </ul>	W 3-2
* vs. UNC Wilming 10/13 Savannah State	ton L 2-0	Paine 10/9 USC Aiken	L 2-1 L 3-0	9/30 10/1	at USC Áiken * vs. Albany State	L 3-0 W 3-1	9/30	* USC Aiken * USC Spartanburg	L 1-3 L 2-3
10/15 at Paine	L 2-0 1	10/10 Florida CC	L 3-0	10/1	* at Paine	W 3-1	10/3	* UNC Pembroke Flagler	L 2-3 W 3-1
Augusta 10/17 Campbell	L 3-0 L 3-1	1991 (15-13, 1-3	<b>PBC)</b>	10/2	* vs. Alabama State * vs. Benedict	W 3-2 W 3-0	10/7	USC Aiken	L 3-0
10/18 Jacksonville	L 2-0 9	0/19 Charleston Southern	L 3-0		* vs. Alabama State	W 3-1	10/10 10/12	Francis Marion Florida Tech	L 3-1 L 3-0
10/20 Savannah State 10/22 at Savannah State	W 3-0 9	0/20 SCAD Wesleyan	W 3-1 W 3-0	10/5 10/7	at Charleston Southern Savannah State	L 3-0 W 3-0	10/13	(a) Savannah State	W 3-0
10/24 Savannah State	L 2-1 9 L 3-0	9/23 Paine	W 3-2		at Mercer	L 3-0	10/14	<ul> <li>(a) NC Central</li> <li>(a) Eckerd</li> </ul>	W 3-0 L 3-0
10/28 Georgia Southern 10/31 % at Jacksonville	L 3-0 9	at Savannah State 0/25 at Francis Marion	W 3-0 L 3-2	10/15	Florida A&M at Converse	L 3-1 L 3-1	10/16		L 3-1 L 3-0
% vs. Mississippi St 11/1 % vs. Long Island	ate $L_{3-0}$ 9	0/28 at Wesleyan	W 3-0	10/16	at USC Spartanburg Charleston Southern	L 3-0 L 3-0	10/19	at Augusta at UNC Pembroke	W 3-1
% vs. Fla. Internatio	nal L 3-0	0/30 Jacksonville Georgia Southern	L 3-0 L 3-2	10/22	at Francis Marion	L 3-1	10/21 10/28	at USC Spartanburg at SCAD	L 3-0 L 3-0
11/4 at Georgia Southern 11/7 \$ Baptist	L 3-0 1 L 3-0	10/1 Savannah State Voorhees	W 3-0 W 3-0	10/23 10/27	at UNC Pembroke at Augusta	L 3-0 W 3-0		vs. Oglethorpe	W 3-0
* - UNC Asheville Tournam	ient 1	0/4 USC Spartanburg	L 3-1	10/29	% vs. Miss. Univ. Wmn	L 3-1	11/3 11/4	at Flagler ^ vs. Tampa	L 3-0 L 3-0
% - Jacksonville Tournamer \$ - Big South Conference To		at USC Aiken 10/5 at Augusta	L 3-0 W 3-0		% at West Georgia % vs. Tusculum	W 3-1 L 3-2		^ vs. Rollins	L 3-0
1987 (4-1		10/7 at Emory	L 3-0	10/30	% vs. USC Aiken	W 3-2	11/5 11/11	^ at North Florida \$ vs. UNC Pembroke	L 3-0 L 3-1
9/26 Winthrop	L 3-0	10/9 Florida CC SCAD	L 3-1 W 3-2		% vs. Jacksonville State % vs. North Alabama	L 3-1	# - Lad	y Patriot Invitational (Florida Tech Invitational	
at Augusta	L 3-1	10/14 at Voorhees	W 3-0	11/2 11/3	at Georgia Southern SCAD	L 3-0 W 3-2	! - USC	A Invitational C Round Robin (Sayanna	
9/29 Augusta 9/30 at Georgia Southern	L J-0 1	10/15 at Georgia Southern 10/17 Augusta	L 3-2 W 3-1	11/5	\$ vs. Francis Marion	L 3-1	* - PBC @ - Arr	Round Robin (Savanna Strong Invitational	h)
at Paine	L 3-1	Wesleyan 10/25 at SCAD	W 3-0 W 3-0	11/6 * - Pair	\$ vs. USC Aiken ne Invitational	L 3-2	$\stackrel{\times}{\sim}$ - Sout	nstrong Invitational th Region Classic (Jackson Tournament (Spartanbu	onville)
10/6 Jacksonville Georgia Southern	L 3-0	LaGrange	W 3-1	% - We	est Georgia Invitational C Tournament (Pembroke	NC)		06 (15-16, 4-6	
10/8 at Savannah State 10/13 Savannah State		10/28 at Coker 10/30 Coker	L 3-1 L 3-0			, ,		<u> </u>	
at Paine	L 2-0	1/8 \$ at Augusta 1/9 \$ vs. USC Aiken	W 3-0 L 3-0		94 (18-14, 4-6		9/7 9/8	% vs. Oglethorpe % vs. Ga. Southwesterr	W 3-0 W 3-0
10/15 Savannah State 10/20 at Savannah State	$VV 2^{-1}$	\$ vs. USC Spartanburg	L 3-0	9/10	* vs. Presbyterian * vs. St. Andrews	L 3-0 L 3-1	9/11	% at Valdosta State at North Florida	W 3-1 L 3-0
10/24 Benedict	L 2-1 \$	5 - PBC Tournament (Augusta,							
				9/1/	* vs. USC Spartanburg	L 3-0 W 3-0	9/13	UNC Pembroke	W 3-0
Savannah State	W 2-0	1992 (27-12, 2-3		9/14 9/20	at Flagler Georgia Southern	W 3-0 L 3-0			
Savannah State <b>1988 (4-</b> 9	W 2-0	<b>1992 (27-12, 2-3</b> 9/14 at Voorhees	<b>PBC)</b> W 3-0	9/14 9/20 9/21 9/24	at Flagler Georgia Southern SCAD	W 3-0 L 3-0 W 3-2	9/13 9/14 9/17 9/18	UNC Pembroke USC Spartanburg at SCAD at USC Aiken	W 3-0 W 3-1 L 3-0 L 3-0
Savannah State	W 2-0 9) 1 3-0 1 2-0 9	<b>1992 (27-12, 2-3</b> 0/14 at Voorhees Barber Scotia 0/16 at Georgia Southern	<b>PBC)</b> W 3-0 W L 3-1	9/20 9/21	at Flagler Georgia Southern SCAD % vs. Wofford % at Francis Marion	W 3-0 L 3-0 W 3-2 W 3-1 W 3-0	9/13 9/14 9/17	UNC Pembroke USC Spartanburg at SCAD at USC Aiken at Augusta State ! Rollins	W 3-0 W 3-1 L 3-0 L 3-0 L 3-2 W 3-0
Savannah State <b>1988 (4-9</b> 9/27 at Augusta USC Aiken 9/29 Jacksonville	W 2-0 W 2-0 9 L 3-0 L 2-0 9 W 3 0	<b>1992 (27-12, 2-3</b> 0/14 at Voorhees Barber Scotia 0/16 at Georgia Southern 0/17 Columbia at SCAD	<b>PBC)</b> W 3-0 W L 3-1 W 3-0	9/20 9/21 9/24	at Flagler Georgia Southern SCAD % vs. Wofford % vs. High Point % vs. UNC Pembroke	W 3-0 L 3-0 W 3-2 W 3-1 W 3-0 W 3-1 L 3-2	9/13 9/14 9/17 9/18 9/26 9/28	UNC Pembroke USC Spartanburg at SCAD at USC Aiken at Augusta State ! Rollins ! Elon	W 3-0 W 3-1 L 3-0 L 3-0 L 3-2 W 3-0 L 3-1
Savannah State <b>1988 (4-9</b> 9/27 at Augusta USC Aiken	W 2-0 W 2-0 J L 3-0 L 2-0 J 3-0 W 3-0 L 3-1 9	<b>1992 (27-12, 2-3</b> 0/14 at Voorhees Barber Scotia 0/16 at Georgia Southern 0/17 Columbia at SCAD 0/23 Converse	<b>PBC)</b> W 3-0 W L 3-1 W 3-0 W 3-0 L 3-1	9/20 9/21 9/24 9/25	at Flagler Georgia Southern SCAD % vs. Wofford % at Francis Marion % vs. High Point % vs. UNC Pembroke West Georgia	W 3-0 L 3-0 W 3-2 W 3-1 W 3-0 W 3-1 L 3-2 W 3-0	9/13 9/14 9/17 9/18 9/26 9/28 9/29 10/1	UNC Pembroke USC Spartanburg at SCAD at USC Aiken at Augusta State ! Rollins ! Elon ! Presbyterian Flagler	W 3-0 W 3-1 L 3-0 L 3-0 L 3-2 W 3-0 L 3-1 L 3-0 W 3-0
Savannah State <b>1988 (4-9</b> 9/27 at Augusta USC Aiken 9/29 Jacksonville Savannah State 10/4 at Georgia Southern Paine	W 2-0 9 L 3-0 L 3-0 U 3-0 U 3-0 U 3-1 U 3-0 U 3	<b>1992 (27-12, 2-3</b> 0/14 at Voorhees Barber Scotia 0/16 at Georgia Southern 0/17 Columbia at SCAD	<b>PBC)</b> W 3-0 W L 3-1 W 3-0 W 3-0	9/20 9/21 9/24	at Flagler Georgia Southern SCAD % vs. Wofford % at Francis Marion % vs. High Point % vs. UNC Pembroke West Georgia at Georgia Southern & vs. USC Aiken	W 3-0 L 3-0 W 3-2 W 3-1 W 3-0 W 3-1 L 3-2 W 3-0 L 3-1 W 3-1	9/13 9/14 9/17 9/18 9/26 9/28 9/29	UNC Pembroke USC Spartanburg at SCAD at USC Aiken at Augusta State ! Rollins ! Elon ! Presbyterian	W 3-0 W 3-1 L 3-0 L 3-0 L 3-2 W 3-0 L 3-1 L 3-0
Savannah State <b>1988 (4-9</b> 9/27 at Augusta USC Aiken 9/29 Jacksonville Savannah State 10/4 at Georgia Southern Paine 10/7 Coker at Benedict	W 2-0 W 2-0 J L 3-0 L 2-0 9 L 3-0 L 3-0 L 3-0 L 3-0 L 3-0 L 3-0 L 3-0 L 3-0 2 2 2 2 2 2 3 2 3 2 3 3 3 3 3 3 3 3 3 3 3 3 3	<b>1992 (27-12, 2-3</b> 7/14 at Voorhees Barber Scotia 7/16 at Georgia Southern 7/17 Columbia at SCAD 7/23 Converse SCAD 7/25 * vs. Saint Leo * vs. AlaHuntsville	<b>PBC)</b> W 3-0 W L 3-1 W 3-0 L 3-1 W 3-1 W 3-1 W 3-0 L 3-0	9/20 9/21 9/24 9/25 9/25	at Flagler Georgia Southern SCAD % vs. Wofford % vs. High Point % vs. UNC Pembroke West Georgia at Georgia Southern & vs. USC Aiken & vs. Francis Marion	W 3-0 L 3-0 W 3-2 W 3-1 W 3-0 W 3-1 L 3-2 W 3-0 L 3-1 W 3-1 L 3-1	9/13 9/14 9/17 9/18 9/26 9/28 9/29 10/1 10/4 10/5 10/8	UNC Pembroke USC Spartanburg at SCAD at USC Aiken at Augusta State ! Rollins ! Elon ! Presbyterian Flagler at UNC Pembroke at Francis Marion at Fort Valley State	W 3-0 W 3-1 L 3-0 L 3-2 W 3-0 L 3-1 L 3-0 W 3-0 W 3-0 W 3-0 L 3-2 W 3-0
Savannah State <b>1988 (4-9</b> 9/27 at Augusta USC Aiken 9/29 Jacksonville Savannah State 10/4 at Georgia Southern Paine 10/7 Coker at Benedict 10/10 Savannah State Augusta	W 2-0 W 2-0 J L 3-0 L 3-0 W 3-0 L 3-1 J L 3-0 L 3-0 U W 3-0 L 3-0 U W 3-0 U W 3-0 U S W 3-0 U S W S W S W S W S W S W S W S W S W S W S W S W S W S W S W S W S W S W S W S W S W S W S W S W S W S W S W S W S W S W S W S W S W S W S W S W S W S W S W S W S W S W S W S W S W S W S W S W S W S W S W S W S W S W S W S W S W S W S W S W S W S W S W S W S W S W S W S W S W S W S W S W S W S W S W S W S W S W S W S W S W S W S W S W S W S W S W S W S W S W S W S W S W S W S W S W S W S W S W S W S W S W S W S W S W S W S W S W S W S W S W S W S W S W S W S W S W S W S W S W S W S W S W S W S W S W S W S W S W S W S W S W S W S W S W S W S W S W S W S W S W S W S W S W S W S W S W S W S W S W S W S W S W S W S W S W S W S W S W S W S W S W S W S W S W S W S W S W S W S W S W S W S W S W S W S W S W S W S W S W S W S W S W S W S W S W S W S W S W S W S W S W S W S W S W S W S W S W S W S W S W S W S W S W S W S	<b>1992 (27-12, 2-3</b> Barber Scotia 9/14 at Voorhees Barber Scotia 9/16 at Georgia Southern 0/17 Columbia at SCAD 9/23 Converse SCAD 9/25 * vs. Saint Leo * vs. AlaHuntsville 9/26 * vs. Troy State * vs. Bethune-Cookman	<b>PBC)</b> W 3-0 W 3-0 W 3-0 L 3-1 W 3-0 L 3-1 W 3-1 W 3-1 n W 3-0	9/20 9/21 9/24 9/25 9/27 9/27 9/30	at Flagler Georgia Southern SCAD % vs. Wofford % at Francis Marion % vs. High Point % vs. UNC Pembroke West Georgia at Georgia Southern & vs. USC Aiken & vs. Francis Marion & vs. UNC Pembroke & vs. Augusta	W 3-0 L 3-0 W 3-2 W 3-1 W 3-0 W 3-1 L 3-2 W 3-0 L 3-1 L 3-1 L 3-1 L 3-1 W 3-0	9/13 9/14 9/17 9/18 9/26 9/28 9/29 10/1 10/4 10/5 10/8 10/12 10/15	UNC Pembroke USC Spartanburg at SCAD at USC Aiken at Augusta State ! Rollins ! Elon ! Presbyterian Flagler at UNC Pembroke at Francis Marion at Fort Valley State Albany State USC Aiken	W 3-0 W 3-1 L 3-0 L 3-0 L 3-2 W 3-0 W 3-0 W 3-0 W 3-0 W 3-0 W 3-0 W 3-0 W 3-0 U 3-2 W 3-0 U 3-0
Savannah State <b>1988 (4-9</b> 9/27 at Augusta USC Aiken 9/29 Jacksonville Savannah State 10/4 at Georgia Southern Paine 10/7 Coker at Benedict 10/10 Savannah State Augusta 10/12 at Savannah State	W 2-0 W 2-0 9 L 3-0 U 2-0 9 U 3-0 9 W 3-0 L 9 L 9 L 9 L 9 U 3-0 9 W 3-0 9 W 3-0 9 V 9 V 9 V 9 V 9 V 9 V 9 V 9 V 9 V 9 V 9 V 9 V 9 V 9 V 9 V 9 V 9 V 9 V 9 V 9 V 9 V 9 V 9 V 9 V 9 V 9 V 9 V 9 V 9 V 9 V 9 V 9 V 9 V 9 V 9 V 9 V 9 V 9 V 9 V 9 V 9 V 9 V 9 V 9 V 9 V 9 V 9 V 9 V 9 V 9 V 9 V 9 V 9 V 9 V 9 V 9 V 9 V 9 V 9 V 9 V 9 V 9 V 9 V 9 V 9 V 9 V 9 V 9 V 9 V 9 V 9 V 9 V 9 V 9 V 9 V 9 V 9 V 9 V 9 V 9 V 9 V 9 V 9 V 9 V 9 V 9 V 9 V 9 V 9 V 9 V 9 V 9 V 9 V 9 V 9 V 9 V 9 V 9 V 9 V 9 V 9 V 9 V 9 V 9 V 9 V 9 V 9 V 9 V 9 V 9 V 9 V 9 V 9 V 9 V 9 V 9 V 9 V 9 V 9 V 9 V 9 V 9 V 9 V 9 V 9 V 9 V 9 V 9 V 9 V 9 V 9 V 9 V 9 V 9 V 9 V 9 V 9 V 9 V 9 V 9 V 9 V 9 V 9 V 9 V 9 V 9 V 9 V 9 V 9 V 9 V 9 V 9 V 9 V 9 V 9 V 9 V 9 V 9 V 9 V 9 V 9 V 9 V 9 V 9 V 9 V 9 V 9 V 9 V 9 V 9 V 9 V 9 V 9 V 9 V 9 V 9 V 9 V 9 V 9 V 9 V 9 V 9 V 9 V 9 V 9 V 9 V 9 V 9 V 9 V 9 V 9 V 9 V 9 V 9 V 9 V 9 V 9 V 9 V 9 V 9 V 9 V 9 V 9 V 9 V 9 V 9 V 9 V 9 V 9 V 9 V 9 V 9 V 9 V 9 V 9 V 9 V 9 V 9 V 9 V 9 V 9 V 9 V 9 V 9 V 9 V 9 V 9 V 9 V 9 V 9 V 9 V 9 V 9 V 9 V 9 V 9 V 9 V 9 V 9 V 9 V 9 V 9 V 9 V 9 V 9 V 9 V 9 V 9 V 9 V 9 V 9 V 9 V 9 V 9 V 9 V 9 V 9 V 9 V 9 V 9 V 9 V 9 V 9 V 9 V 9	<b>1992 (27-12, 2-3</b> J/14 at Voorhees Barber Scotia J/16 at Georgia Southern J/17 Columbia at SCAD J/23 Converse SCAD J/25 * vs. Saint Leo * vs. AlaHuntsville * vs. Bethune-Cookman * vs. Bentley	PBC) W 3-0 W 3-0 W 3-0 W 3-0 L 3-1 W 3-1 W 3-1 W 3-1 N 3-0 W 3-1 W 3-1	9/20 9/21 9/24 9/25 9/27 9/27 9/30	at Flagler Georgia Southern SCAD % vs. Wofford % vs. High Point % vs. UNC Pembroke West Georgia at Georgia Southern & vs. USC Aiken & vs. Francis Marion & vs. UNC Pembroke & vs. Augusta & at USC Spartanburg Mars Hill	W 3-0 L 3-0 W 3-2 W 3-1 W 3-0 L 3-1 L 3-2 W 3-0 L 3-1 L 3-1 L 3-1 L 3-1 L 3-0 W 3-0 W 3-0	9/13 9/14 9/17 9/18 9/26 9/28 9/29 10/1 10/4 10/5 10/8 10/12 10/15 10/19	UNC Pembroke USC Spartanburg at SCAD at USC Aiken at Augusta State ! Rollins ! Elon ! Presbyterian Flagler at UNC Pembroke at Francis Marion at Fort Valley State Albany State USC Aiken & Coker	W 3-0 W 3-1 L 3-0 L 3-2 W 3-0 L 3-1 L 3-0 W 3-0 W 3-0 W 3-0 U 3-2 W 3-0 U 3-0 W 3-0
Savannah State <b>1988 (4-9</b> 9/27 at Augusta USC Aiken 9/29 Jacksonville Savannah State 10/4 at Georgia Southern Paine 10/7 Coker at Benedict 10/10 Savannah State Augusta	W 2-0 W 2-0 J L 3-0 L 2-0 9 U 3-0 U 3-0 L 3-0 L 3-0 U W 3-0 L 3-0 U U W 3-0 L 3-0 U U U U U U U U U U U U U	<b>1992 (27-12, 2-3</b> Barber Scotia D/14 at Voorhees Barber Scotia D/16 at Georgia Southern D/17 Columbia at SCAD D/23 Converse SCAD D/25 * vs. Saint Leo * vs. AlaHuntsville D/26 * vs. Troy State * vs. Bethune-Cookman * vs. Bentley U/2 at Wesleyan U/3 Lee	PBC) W 3-0 W 123-1 W 3-0 L 3-1 W 3-0 L 3-0 W 3-1 W 3-0 W 3-1 M 3-0 W 3-1 W 3-0 W 3-0	9/20 9/21 9/24 9/25 9/27 9/30 10/1 10/8	at Flagler Georgia Southern SCAD % vs. Wofford % at Francis Marion % vs. High Point % vs. UNC Pembroke West Georgia at Georgia Southern & vs. USC Aiken & vs. Francis Marion & vs. UNC Pembroke & vs. Augusta & at USC Spartanburg Mars Hill at West Georgia	W 3-0 L 3-0 W 3-2 W 3-1 W 3-0 L 3-1 L 3-2 W 3-0 L 3-1 L 3-1 L 3-1 L 3-1 W 3-0 L 3-0 W 3-0 W 3-0 W 3-0	9/13 9/14 9/17 9/18 9/26 9/28 9/29 10/1 10/4 10/4 10/12 10/15 10/19 10/20	UNC Pembroke USC Spartanburg at SCAD at USC Aiken at Augusta State ! Rollins ! Elon ! Presbyterian Flagler at UNC Pembroke at Francis Marion at Fort Valley State Albany State USC Aiken & Coker & USC Spartanburg & Valdosta State	$\begin{array}{c} W \ 3-0 \\ W \ 3-1 \\ L \ 3-0 \\ L \ 3-0 \\ L \ 3-2 \\ W \ 3-0 \\ L \ 3-1 \\ L \ 3-0 \\ W \ 3-0 \\ L \ 3-0 \\ W \ 3-0 \\ H \ 3-0 \\$
Savannah State <b>1988 (4-9</b> 9/27 at Augusta USC Aiken 9/29 Jacksonville Savannah State 10/4 at Georgia Southerm Paine 10/7 Coker at Benedict 10/10 Savannah State Augusta 10/12 at Savannah State Paine 10/14 Savannah State	W 2-0 W 2-0 J L 3-0 U 2-0 U 3-0 W 3-0 L 3-1 U 3-0 U 3-1 U 3-0 W 3-0 U 4 W 3-0 U 4 W 3-0 U 4 U 4 U 4 U 4 U 4 U 4 U 4 U 4	<b>1992 (27-12, 2-3</b> 7/14 at Voorhees Barber Scotia 7/16 at Georgia Southern 7/17 Columbia at SCAD 7/23 Converse SCAD 7/25 * vs. Saint Leo * vs. AlaHuntsville 7/26 * vs. Troy State * vs. Bethune-Cookman * vs. Bethuley 10/2 at Wesleyan	<b>PBC)</b> W 3-0 W 123-1 W 3-0 W 3-0 L 3-1 W 3-0 L 3-0 W 3-1 W 3-0 W 3-1 W 3-0	9/20 9/21 9/24 9/25 9/27 9/30 10/1 10/8 10/11 10/15	at Flagler Georgia Southern SCAD % vs. Wofford % vs. High Point % vs. UNC Pembroke West Georgia at Georgia Southern & vs. USC Aiken & vs. USC Aiken & vs. UNC Pembroke & vs. UNC Pembroke & vs. UNC Pembroke & vs. USC Aiken USC Spartanburg at USC Spartanburg USC Spartanburg	$\begin{array}{c} W \ 3-0 \\ L \ 3-0 \\ W \ 3-0 \\ W \ 3-1 \\ W \ 3-0 \\ W \ 3-1 \\ L \ 3-2 \\ W \ 3-0 \\ L \ 3-1 \\ L \ 3-1 \\ L \ 3-1 \\ L \ 3-0 \\ W \ 3-0 \\$	9/13 9/14 9/17 9/18 9/26 9/28 9/29 10/1 10/4 10/5 10/8 10/12 10/15 10/19	UNC Pembroke USC Spartanburg at SCAD at USC Aiken at Augusta State ! Rollins ! Elon ! Presbyterian Flagler at UNC Pembroke at Francis Marion at Fort Valley State Albany State USC Aiken & Coker & USC Spartanburg	W 3-0 W 3-1 L 3-0 L 3-0 L 3-2 W 3-0 U 3-1 L 3-0 W 3-0 U 3-1
Savannah State <b>1988 (4-9</b> 9/27 at Augusta USC Aiken 9/29 Jacksonville Savannah State 10/4 at Georgia Southern Paine 10/7 Coker at Benedict 10/10 Savannah State Augusta 10/12 at Savannah State Paine 10/14 Savannah State <b>1989 (2-1</b>	W 2-0 9 L 3-0 L 2-0 9 L 3-0 9 W 3-0 L 3-0 9 L 3-0 1 1 1 1 1 1 1 1 1 1 1 1 1	<b>1992 (27-12, 2-3</b> Barber Scotia D/14 at Voorhees Barber Scotia O/16 at Georgia Southern D/17 Columbia at SCAD D/23 Converse SCAD D/23 * vs. Saint Leo * vs. Saint Leo * vs. Saint Leo * vs. Saint Leo * vs. Bethune-Cookman * vs. Bethune-Cookman	PBC) W 3-0 W L 3-1 W 3-0 L 3-1 W 3-0 L 3-1 W 3-0 W 3-1 W 3-0 W 3-1 W 3-0 W 3-1 W 3-0 W 3-0 W 3-1 W 3-0 L 3-2	9/20 9/21 9/24 9/25 9/27 9/30 10/1 10/8 10/11 10/15	at Flagler Georgia Southern SCAD % vs. Wofford % at Francis Marion % vs. High Point % vs. UNC Pembroke West Georgia at Georgia Southern & vs. USC Aiken & vs. Francis Marion & vs. UNC Pembroke & vs. Augusta & at USC Spartanburg Mars Hill at West Georgia at USC Aiken	$\begin{array}{c} W \ 3-0 \\ L \ 3-0 \\ W \ 3-0 \\ W \ 3-1 \\ W \ 3-0 \\ L \ 3-1 \\ W \ 3-0 \\ L \ 3-1 \\ L \ 3-1 \\ L \ 3-1 \\ W \ 3-0 \\ W \ 3-0 \\ W \ 3-0 \\ W \ 3-1 \\ L \ 3-1 \\ W \ 3-0 \\ L \ 3-1 \\ L \ 3-1 \\ W \ 3-0 \\ L \ 3-1 \\ L \ 3-1 \\ W \ 3-0 \\ L \ 3-1 \\ W \ 3-0 \\ L \ 3-1 \\ L \ 3-1 \\ W \ 3-0 \\ L \ 3-1 \\ W \ 3-0 \\ L \ 3-1 \\ L \ 3-1 \\ W \ 3-0 \\ L \ 3-1 \\ W \ 3-0 \\ L \ 3-1 \\ L \ 3-1 \\ W \ 3-0 \\ L \ 3-1 \\ L \ 3-1 \\ W \ 3-0 \\ W \ 3-1 \\$	9/13 9/14 9/17 9/18 9/26 9/28 9/29 10/1 10/4 10/5 10/15 10/15 10/15 10/15 10/20 10/22 10/23	UNC Pembroke USC Spartanburg at SCAD at USC Aiken at Augusta State ! Rollins ! Elon ! Presbyterian Flagler at UNC Pembroke at Francis Marion at Fort Valley State Albany State USC Aiken & Coker & USC Spartanburg & Valdosta State SCAD Francis Marion USC Spartanburg	$\begin{array}{c} W \ 3-0 \\ W \ 3-0 \\ L \ 3-0 \\ L \ 3-0 \\ L \ 3-2 \\ W \ 3-0 \\ L \ 3-1 \\ L \ 3-0 \\ W \ 3-0 \\ W \ 3-0 \\ W \ 3-0 \\ W \ 3-0 \\ L \ 3-0 \\ W \ 3-0 \\ L \ 3-0 \\ W \ 3-0 \\ L \ 3-1 \\ L \ 3-2 \\ L \ 3-2 \\ L \ 3-0 \\ L \ 3-1 \\ L \ 3-2 \\ L \ 3-0 \\ L \ 3-0 \\ L \ 3-1 \\ L \ 3-2 \\ L \ 3-0 \\ L \ 3-0 \\ L \ 3-1 \\ L \ 3-2 \\ L \ 3-0 \\ L \ 3-0 \\ L \ 3-1 \\ L \ 3-2 \\ L \ 3-0 \\ L \ 3-1 \\ L \ 3-2 \\ L \ 3-0 \\$
Savannah State <b>1988 (4-9</b> 9/27 at Augusta USC Aiken 9/29 Jacksonville Savannah State 10/4 at Georgia Southerm Paine 10/7 Coker at Benedict 10/10 Savannah State Augusta 10/12 at Savannah State Paine 10/14 Savannah State <b>1989 (2-1</b> 9/26 Georgia Southern 9/30 Mercer	W 2-0 W 2-0 J L 3-0 L 2-0 U 3-0 W 3-0 L 3-1 U 3-0 W 3-0 U 4 W 3-0 W 3-0 U 4 W 3-0 U 4 W 3-0 U 4 W 3-0 U 4 U 4 U 4 U 4 U 4 U 4 U 4 U 4	<b>1992 (27-12, 2-3</b> Barber Scotia D/14 at Voorhees Barber Scotia D/16 at Georgia Southern D/17 Columbia at SCAD D/23 Converse SCAD D/25 * vs. Saint Leo * vs. AlaHuntsville D/26 * vs. Troy State * vs. Bentley at Wesleyan 10/3 Lee at LaGrange Millsaps 10/6 Georgia Southern 10/7 Augusta 10/9 USC Aiken	PBC) W 3-0 W 3-0 L 3-1 W 3-0 L 3-1 W 3-0 L 3-0 W 3-1 W 3-0 W 3-1 W 3-0 W 3-1 W 3-0 W 3-1 W 3-0 W 3-0 W 3-0 W 3-2 W 3-0 L 3-2 W 3-0 L 3-2	9/20 9/21 9/24 9/25 9/27 9/30 10/1 10/8 10/11 10/15 10/18 10/21 10/26	at Flagler Georgia Southern SCAD % vs. Wofford % at Francis Marion % vs. High Point % vs. UNC Pembroke West Georgia at Georgia Southern & vs. USC Aiken & vs. USC Aiken & vs. UNC Pembroke & vs. USC Spartanburg Mars Hill at West Georgia at USC Spartanburg at USC Spartanburg at Francis Marion Fort Valley State Augusta	$\begin{array}{c} W \ 3-0 \\ L \ 3-0 \\ W \ 3-0 \\ W \ 3-1 \\ W \ 3-0 \\ L \ 3-1 \\ W \ 3-0 \\ L \ 3-1 \\ L \ 3-1 \\ L \ 3-1 \\ L \ 3-0 \\ W \ 3-0 \\ W \ 3-0 \\ W \ 3-1 \\ L \ 3-0 \\ L \ 3-1 \\ W \ 3-0 \\ W \ 3-1 \\ W \ 3-0 \\ W \ 3-1 \\ \end{array}$	9/13 9/14 9/17 9/18 9/26 9/29 10/1 10/4 10/5 10/8 10/15 10/15 10/19 10/20 10/22 10/23 10/26 10/29 11/1	UNC Pembroke USC Spartanburg at SCAD at USC Aiken at Augusta State ! Rollins ! Elon ! Presbyterian Flagler at UNC Pembroke at Francis Marion at Fort Valley State Albany State USC Aiken & Coker & USC Spartanburg & Valdosta State SCAD Francis Marion USC Spartanburg Augusta State at Flagler	$\begin{array}{c} W \ 3-0 \\ W \ 3-0 \\ L \ 3-0 \\ L \ 3-0 \\ L \ 3-0 \\ L \ 3-2 \\ W \ 3-0 \\ L \ 3-0 \\ W \ 3-0 \\ L \ 3-2 \\ W \ 3-0 \\ L \ 3-0 \\ W \ 3-0 \\ L \ 3-0 \\ M \ 3-0 \\ M \ 3-0 \\ M \ 3-1 \\ W \ 3-2 \\ \end{array}$
Savannah State <b>1988 (4-9</b> 9/27 at Augusta USC Aiken 9/29 Jacksonville Savannah State 10/4 at Georgia Southern Paine 10/7 Coker at Benedict 10/10 Savannah State Augusta 10/12 at Savannah State Paine 10/14 Savannah State <b>1989 (2-1</b> 9/26 Georgia Southern 9/30 Mercer 10/2 at Augusta Anderson	W 2-0 W 2-0 J L 3-0 L 2-0 U 3-0 W 3-0 L 3-1 U 3-0 W 3-0 L 3-0 W 3-0 L 3-0 W 3-0 L 3-0 W 1 U 3-0 W 3-0 L 3-0 W 3-0 L 3-0 U	<b>1992 (27-12, 2-3</b> Barber Scotia D/14 at Voorhees Barber Scotia D/16 at Georgia Southern D/17 Columbia at SCAD D/23 Converse SCAD D/25 * vs. Saint Leo * vs. AlaHuntsville D/26 * vs. Sroy State * vs. Bethune-Cookman * vs. Bentley 10/2 at Wesleyan 10/3 Lee at LaGrange Millsaps 10/6 Georgia Southern 10/7 Augusta	PBC) W 3-0 W 1-3-1 W 3-0 L 3-1 W 3-0 L 3-1 W 3-0 W 3-1 W 3-0 W 3-1 W 3-0 W 3-1 W 3-0 W 3-0 W 3-0 W 3-0 W 3-0 W 3-0 W 3-0 W 3-0 W 3-1 W 3-1 W 3-0 W 3-1 W 3-1 W 3-0 L 3-1 W 3-1 W 3-0 L 3-0 W 3-1 W 3-0 L 3-0 W 3-1 W 3-0 L 3-0 W 3-1 W 3-0 W 3-0 W 3-1 W 3-0 W 3-0	9/20 9/21 9/24 9/25 9/27 9/30 10/1 10/15 10/18 10/21 10/28	at Flagler Georgia Southern SCAD % vs. Wofford % at Francis Marion % vs. High Point % vs. UNC Pembroke West Georgia at Georgia Southern & vs. UNC Pembroke & vs. Francis Marion & vs. UNC Pembroke & vs. Augusta & at USC Spartanburg Mars Hill at West Georgia at USC Aiken USC Spartanburg at Francis Marion Fort Valley State Augusta UNC Pembroke Columbia	$\begin{array}{c} W \ 3-0 \\ L \ 3-0 \\ W \ 3-0 \\ W \ 3-1 \\ W \ 3-0 \\ L \ 3-1 \\ L \ 3-2 \\ W \ 3-0 \\ L \ 3-1 \\ L \ 3-1 \\ L \ 3-1 \\ L \ 3-1 \\ L \ 3-0 \\ L \ 3-0 \\ W \ 3-0 \\ W \ 3-0 \\ W \ 3-1 \\ L \ 3-0 \\ L \ 3-1 \\ W \ 3-0 \\ W \ 3-1 \\ L \ 3-0 \\ W \ 3-1 \\ L \ 3-0 \\ W \ 3-0 \\ W \ 3-1 \\ L \ 3-0 \\ W \ 3-0 \\$	9/13 9/14 9/17 9/18 9/26 9/28 9/29 10/1 10/4 10/4 10/15 10/19 10/20 10/22 10/23 10/26 10/29	UNC Pembroke USC Spartanburg at SCAD at USC Aiken at Augusta State ! Rollins ! Elon ! Presbyterian Flagler at UNC Pembroke at Francis Marion at Fort Valley State Albany State USC Aiken & Coker & USC Spartanburg & Valdosta State SCAD Francis Marion USC Spartanburg Augusta State at Flagler * vs. Barry	$\begin{array}{c} W \ 3-0 \\ W \ 3-0 \\ L \ 3-0 \\ L \ 3-0 \\ L \ 3-0 \\ L \ 3-2 \\ W \ 3-0 \\ L \ 3-1 \\ L \ 3-0 \\ W \ 3-0 \\ W \ 3-0 \\ W \ 3-0 \\ W \ 3-0 \\ L \ 3-0 \\ W \ 3-0 \\ L \ 3-0 \\ W \ 3-0 \\ L \ 3-0 \\ M \ 3-0 \\ L \ 3-0 \\$
Savannah State <b>1988 (4-9</b> 9/27 at Augusta USC Aiken 9/29 Jacksonville Savannah State 10/4 at Georgia Southern Paine 10/7 Coker at Benedict 10/10 Savannah State Augusta 10/12 at Savannah State Paine 10/14 Savannah State <b>1989 (2-1</b> 9/26 Georgia Southern 9/30 Mercer 10/2 at Augusta Anderson 10/4 Paine	W 2-0 W 2-0 J L 3-0 L 2-0 U 3-0 W 3-0 L 3-0 W 3-0 L 3-0 W 3-0 L 3-0 W 3-0 L 3-0 W 3-0 L 3-0 H 3-0 W 3-0 L 3-0 H 3-0	<b>1992 (27-12, 2-3</b> )         0/14 at Voorhees Barber Scotia         0/16 at Georgia Southern         0/17 Columbia at SCAD         0/23 Converse SCAD         0/25 * vs. Saint Leo * vs. AlaHuntsville         0/26 * vs. Sroy State * vs. Bethune-Cookman * vs. Bentley         0/2 at Wesleyan         0/3 Lee at LaGrange Millsaps         0/6 Georgia Southern         0/7 Augusta         10/9 USC Aiken North Florida         0/12 at Savannah State         0/14 Francis Marion	PBC) W 3-0 W 3-0 U 3-1 W 3-0 U 3-1 W 3-0 U 3-1 W 3-0 W 3-1 W 3-0 W 3-0 W 3-0 W 3-0 W 3-0 W 3-0 W 3-0 W 3-0 U 3-2 U 3-1 W 3-0 U 3-1 W 3-1 W 3-0 U 3-1 W 3-1 W 3-0 U 3-1 W 3-1 W 3-0 U 3-1 W 3-0 U 3-1 W 3-1 W 3-0 U 3-1 W 3-0 U 3-1 W 3-1 W 3-0 U 3-1 W 3-1 W 3-0 U 3-0 U 3-0 U 3-1 W 3-0 U 3-1 W 3-0 U 3-0 U 3-1 W 3-0 U 3	9/20 9/21 9/24 9/25 9/27 9/30 10/1 10/15 10/18 10/21 10/28	at Flagler Georgia Southern SCAD % vs. Wofford % at Francis Marion % vs. High Point % vs. UNC Pembroke West Georgia at Georgia Southern & vs. USC Aiken & vs. Francis Marion & vs. UNC Pembroke & vs. Augusta & at USC Spartanburg Mars Hill at West Georgia at USC Aiken USC Spartanburg at Francis Marion Fort Valley State Augusta UNC Pembroke Columbia at SCAD	$\begin{array}{c} W \ 3-0 \\ L \ 3-0 \\ W \ 3-0 \\ W \ 3-1 \\ W \ 3-0 \\ L \ 3-1 \\ W \ 3-0 \\ L \ 3-1 \\ L \ 3-1 \\ L \ 3-1 \\ L \ 3-1 \\ W \ 3-0 \\ W \ 3-0 \\ W \ 3-1 \\ L \ 3-0 \\ L \ 3-1 \\ L \ 3-0 \\ W \ 3-0 \\$	9/13 9/14 9/17 9/18 9/26 9/28 9/29 10/1 10/4 10/5 10/15 10/15 10/15 10/19 10/20 10/22 10/23 10/26 10/29 11/1 11/9	UNC Pembroke USC Spartanburg at SCAD at USC Aiken at Augusta State ! Rollins ! Elon ! Presbyterian Flagler at UNC Pembroke at Francis Marion at Fort Valley State Albany State USC Aiken & Coker & USC Spartanburg & Valdosta State SCAD Francis Marion USC Spartanburg Augusta State at Flagler * vs. Barry * us. Florida Southern * at North Florida	$\begin{array}{c} W \ 3-0 \\ W \ 3-0 \\ L \ 3-0 \\ L \ 3-0 \\ L \ 3-0 \\ L \ 3-2 \\ W \ 3-0 \\ L \ 3-2 \\ W \ 3-0 \\ L \ 3-0 \\ L \ 3-0 \\ L \ 3-1 \\ L \ 3-2 \\ L \ 3-0 \\ W \ 3-1 \\ W \ 3-2 \\ L \ 3-0 \\$
Savannah State <b>1988 (4-9</b> 9/27 at Augusta USC Aiken 9/29 Jacksonville Savannah State 10/4 at Georgia Southern Paine 10/7 Coker at Benedict 10/10 Savannah State Augusta 10/12 at Savannah State <b>10</b> /14 Savannah State <b>10</b> /26 Georgia Southern 9/26 Georgia Southern 9/26 Georgia Southern 9/26 Georgia Southern 10/2 at Augusta Anderson 10/4 Paine at Savannah State 10/4 Paine 10/2 Augusta	W 2-0 W 2-0 J L 3-0 L 3-0 U 1 U 3-0 U 1 U 2-0 L 2-0	<b>1992 (27-12, 2-3</b> 0/14 at Voorhees Barber Scotia         0/16 at Georgia Southern         0/17 Columbia at SCAD         0/23 Converse SCAD         0/25 * vs. Saint Leo * vs. AlaHuntsville         * vs. Bethune-Cookman * vs. Bethune-Cookman * vs. Bentley         10/2 at Wesleyan         10/3 Lee at LaGrange Millsaps         10/6 Georgia Southern         10/7 Augusta         10/9 USC Aiken North Florida         10/12 at Savannah State         10/14 Francis Marion         10/14 Palm Beach Atlantic Palm Beach Atlantic	PBC) W 3-0 W 123-1 W 3-0 L 3-1 W 3-0 L 3-1 W 3-0 L 3-1 W 3-0 W 3-1 W 3-0 W 3-1 W 3-0 W 3-1 W 3-0 W 3-0 L 3-2 W 3-0 L 3-2 W 3-0 L 3-2 W 3-0 W 3-0 L 3-2 W 3-0 W 3-0 L 3-2 W 3-0 W 3-0 W 3-0 L 3-1 W 3-0 L 3-1 W 3-0 L 3-1 W 3-0 L 3-1 W 3-0 L 3-1 W 3-0 W 3-1 W 3-0 W 3-1 W 3-1 W 3-0 L 3-1 W 3-0 L 3-1 W 3-0 W 3-1 W 3-0 L 3-1 W 3-0 W 3-0 W 3-1 W 3-0 W 3-0 L 3-2 W 3-0 W	9/20 9/21 9/24 9/25 9/27 9/30 10/1 10/8 10/11 10/15 10/18 10/21 10/26 10/28 10/30	at Flagler Georgia Southern SCAD % vs. Wofford % at Francis Marion % vs. High Point % vs. UNC Pembroke West Georgia at Georgia Southern & vs. UNC Pembroke & vs. Francis Marion & vs. UNC Pembroke & vs. Augusta & at USC Spartanburg Mars Hill at West Georgia at USC Aiken USC Spartanburg at Francis Marion Fort Valley State Augusta UNC Pembroke Columbia at SCAD at Newberry \$ vs. Francis Marion	$\begin{array}{c} W \ 3-0 \\ L \ 3-0 \\ W \ 3-0 \\ W \ 3-1 \\ W \ 3-0 \\ L \ 3-1 \\ W \ 3-0 \\ L \ 3-1 \\ L \ 3-0 \\ L \ 3-0 \\ W \ 3-1 \\ \end{array}$	9/13 9/14 9/17 9/18 9/26 9/28 9/29 10/1 10/5 10/5 10/12 10/15 10/19 10/20 10/22 10/23 10/26 10/29 11/1 11/9	UNC Pembroke USC Spartanburg at SCAD at USC Aiken at Augusta State ! Rollins ! Elon ! Presbyterian Flagler at UNC Pembroke at Francis Marion at Fort Valley State Albany State USC Aiken & Coker & USC Spartanburg & Valdosta State SCAD Francis Marion USC Spartanburg Augusta State at Flagler * vs. Florida Southern * at North Florida	$\begin{array}{c} W \ 3-0 \\ W \ 3-0 \\ L \ 3-0 \\ W \ 3-0 \\ L \ 3-0 \\ W \ 3-0 \\ L \ 3-0 \\ W \ 3-0 \\ L \ 3-0 \\$
Savannah State <b>1988 (4-9</b> 9/27 at Augusta USC Aiken 9/29 Jacksonville Savannah State 10/4 at Georgia Southern Paine 10/7 Coker at Benedict 10/10 Savannah State Augusta 10/12 at Savannah State <b>10</b> /14 Savannah State <b>10</b> /14 Savannah State <b>1989 (2-1</b> 9/26 Georgia Southern 9/30 Mercer 10/2 at Augusta Anderson 10/4 Paine at Savannah State	$\begin{array}{c} W 2-0 \\ W 2-0 \\ \end{array} \\ \begin{array}{c} & \\ & \\ & \\ & \\ & \\ & \\ & \\ & \\ & \\ & $	<b>1992 (27-12, 2-3</b> 0/14 at Voorhees Barber Scotia         0/16 at Georgia Southern         0/17 Columbia at SCAD         0/23 Converse SCAD         0/25 * vs. Saint Leo * vs. AlaHuntsville         0/26 * vs. Troy State * vs. Bethune-Cookman * vs. Bentley         10/2 at Wesleyan         10/3 Lee at LaGrange Millsaps         10/6 Georgia Southern         10/7 Augusta         10/7 Lea Savannah State         10/12 at Savannah State         10/14 Francis Marion         10/14 Francis Marion         10/14 Francis Marion         10/14 Francis Marion         10/12 at Florida CC	PBC) W 3-0 W 1	9/20 9/21 9/24 9/25 9/27 9/30 10/1 10/8 10/11 10/15 10/18 10/21 10/26 10/28 10/30 11/2	at Flagler Georgia Southern SCAD % vs. Wofford % at Francis Marion % vs. High Point % vs. UNC Pembroke West Georgia at Georgia Southern & vs. USC Aiken & vs. USC Aiken & vs. USC Aiken & vs. USC Spartanburg Mars Hill at West Georgia at USC Spartanburg at USC Aiken USC Spartanburg at Francis Marion Fort Valley State Augusta UNC Pembroke Columbia at SCAD at Newberry \$ vs. Francis Marion \$ vs. USC Spartanburg \$ vs. Francis Marion \$ vs. USC Spartanburg \$ vs. Francis Marion \$ vs. USC Spartanburg \$ vs. Augusta	$\begin{array}{c} W \ 3-0 \\ L \ 3-0 \\ W \ 3-0 \\ W \ 3-1 \\ W \ 3-0 \\ L \ 3-1 \\ W \ 3-0 \\ L \ 3-1 \\ L \ 3-1 \\ L \ 3-1 \\ L \ 3-1 \\ W \ 3-0 \\ W \ 3-0 \\ W \ 3-0 \\ W \ 3-1 \\ L \ 3-1 \\ L \ 3-1 \\ L \ 3-0 \\ W \ 3-0 \\ W \ 3-0 \\ W \ 3-1 \\ L \ 3-1 \\ W \ 3-1 \\ W \ 3-1 \\ \end{array}$	9/13 9/14 9/17 9/18 9/26 9/29 10/1 10/5 10/5 10/5 10/12 10/12 10/12 10/12 10/20 10/22 10/23 10/20 10/29 11/1 11/9 11/10 11/16	UNC Pembroke USC Spartanburg at SCAD at USC Aiken at Augusta State ! Rollins ! Elon ! Presbyterian Flagler at UNC Pembroke at Francis Marion at Fort Valley State Albany State USC Aiken & Coker & USC Spartanburg & Valdosta State SCAD Francis Marion USC Spartanburg Augusta State at Flagler * vs. Florida Southern * at North Florida \$ Augusta State \$ Francis Marion Georgia Invitational (Va Cavar	$\begin{array}{c} {\rm W}\ 3-0 \\ {\rm W}\ 3-0 \\ {\rm L}\ 3-0 \\ {\rm W}\ 3-0 \\ {\rm W}\ 3-0 \\ {\rm W}\ 3-0 \\ {\rm W}\ 3-0 \\ {\rm L}\ 3-2 \\ {\rm W}\ 3-0 \\ {\rm U}\ 3-0 \\ {\rm W}\ 3-0 \\ {\rm L}\ 3-1 \\ {\rm Iddosta1} \\ {\rm nab} \\ \end{array}$
Savannah State <b>1988 (4-9</b> 9/27 at Augusta USC Aiken 9/29 Jacksonville Savannah State 10/4 at Georgia Southerm Paine 10/7 Coker at Benedict 10/10 Savannah State Augusta 10/12 at Savannah State <b>10</b> /14 Savannah State <b>10</b> /26 Georgia Southern 9/30 Mercer 10/2 at Augusta Anderson 10/4 Paine at Savannah State 10/2 Beorgia Southern 9/30 Mercer 10/2 Augusta Anderson 10/4 Paine at Savannah State 10/5 Augusta Jacksonville 10/10 Emory at Georgia Southern	W 2-0 W 2-0 J L 3-0 L 2-0 U 3-0 W 3-0 L 3-1 U 3-0 W 3-0 U 3-1 W 3-0 U 4 W 4 U 4 U 4 W 3-0 U 4 W 4 U 4 U 4 U 4 U 4 U 4 U 4 U 4 U	<b>1992 (27-12, 2-3</b> )         0/14 at Voorhees Barber Scotia         D/16 at Georgia Southern         0/17 Columbia at SCAD         0/23 Converse SCAD         0/25 * vs. Saint Leo * vs. AlaHuntsville         0/26 * vs. Saint Leo * vs. Bethune-Cookman * vs. Bethune-Cookman * vs. Bentley         10/26 * vs. Troy State * vs. Bentley         10/26 * vs. Tory State * vs. Bentley         10/26 * vs. Tory State         10/26 * vs. Tory State         10/27 at Wesleyan         10/3 Lee at LaGrange Millsaps         10/6 Georgia Southern         10/7 Augusta         10/9 USC Aiken North Florida         10/14 Francis Marion         10/16 Palm Beach Atlantic Palm Beach Atlantic         10/20 at Florida CC         10/23 Savannah State Flagler	PBC) W 3-0 W L 3-1 W 3-0 L 3-1 W 3-0 L 3-1 W 3-0 L 3-1 W 3-0 W 3-1 W 3-0 W 3-1 W 3-0 W 3-1 W 3-0 W 3-0 L 3-2 W 3-0 L 3-2 W 3-0 L 3-2 W 3-0 L 3-2 W 3-0 L 3-2 W 3-0 W 3-0 W 3-2 W 3-0 W 3-0 W 3-0 W 3-0 L 3-1 W 3-0 W 3-1 W 3-0 W 3-1 W 3-0 W 3-0 W 3-1 W 3-0 W 3-0	9/20 9/21 9/24 9/25 9/27 9/30 10/1 10/18 10/11 10/18 10/21 10/26 10/28 10/30 11/2 11/12 * - Cat	at Flagler Georgia Southern SCAD % vs. Wofford % at Francis Marion % vs. High Point % vs. UNC Pembroke West Georgia at Georgia Southern & vs. UNC Pembroke & vs. Francis Marion & vs. UNC Pembroke & vs. Augusta & at USC Spartanburg Mars Hill at West Georgia at USC Spartanburg at Francis Marion Fort Valley State Augusta UNC Pembroke Columbia at SCAD at Newberry \$ vs. Francis Marion \$ vs. USC Spartanburg at SCAD at Newberry \$ vs. Francis Marion \$ vs. USC Spartanburg \$ vs. USC Pembroke avba Classic	$\begin{array}{c} W \ 3-0 \\ L \ 3-0 \\ W \ 3-0 \\ W \ 3-1 \\ W \ 3-0 \\ L \ 3-1 \\ W \ 3-0 \\ L \ 3-1 \\ L \ 3-1 \\ L \ 3-1 \\ L \ 3-1 \\ L \ 3-0 \\ L \ 3-0 \\ W \ 3-1 \\ L \ 3-1 \\$	9/13 9/14 9/17 9/18 9/26 9/29 10/1 10/5 10/5 10/5 10/12 10/12 10/12 10/12 10/20 10/22 10/23 10/20 10/29 11/1 11/9 11/10 11/16	UNC Pembroke USC Spartanburg at SCAD at USC Aiken at Augusta State ! Rollins ! Elon ! Presbyterian Flagler at UNC Pembroke at Francis Marion at Fort Valley State Albany State USC Aiken & Coker & USC Spartanburg & Valdosta State SCAD Francis Marion USC Spartanburg Augusta State at Flagler * vs. Florida Southern * at North Florida \$ Augusta State \$ Francis Marion Georgia Invitational (Va Cavar	$\begin{array}{c} {\rm W}\ 3-0 \\ {\rm W}\ 3-0 \\ {\rm L}\ 3-0 \\ {\rm W}\ 3-0 \\ {\rm W}\ 3-0 \\ {\rm W}\ 3-0 \\ {\rm W}\ 3-0 \\ {\rm U}\ 3-0 \\ {\rm W}\ 3-0 \\ {\rm L}\ 3-0 \\ {\rm W}\ 3-0 \\ {\rm L}\ 3-0 \\ {\rm W}\ 3-0 \\ {\rm L}\ 3-0 \\ {\rm U}\ 3-0 \\ {\rm L}\ 3-0 \\ {\rm W}\ 3-0 \\ {\rm L}\ 3-0 \\ {\rm W}\ 3-0 \\ {\rm L}\ 3-0 \\ {\rm U}\ 3-1 \\ {\rm W}\ 3-2 \\ {\rm L}\ 3-0 \\ {\rm U}\ 3-0 \\ {\rm L}\ 3-1 \\ {\rm Iddostan} \\ {\rm nab} \\ \end{array}$
Savannah State <b>1988 (4-9</b> 9/27 at Augusta USC Aiken 9/29 Jacksonville Savannah State 10/4 at Georgia Southerm Paine 10/7 Coker at Benedict 10/10 Savannah State Augusta 10/12 at Savannah State <b>10</b> /14 Savannah State <b>10</b> /14 Savannah State <b>1989 (2-1</b> 9/26 Georgia Southern 9/30 Mercer 10/2 at Augusta Anderson 10/4 Paine at Savannah State 10/5 Augusta Jacksonville 10/10 Emory at Georgia Southerm 10/11 at Baptist 10/13 Coker	W 2-0 W 2-0 J L 3-0 L 2-0 U 3-0 U 3-0 U 3-0 U 3-0 U 3-0 U 3-0 W 3-0 U 3-0 U 3-0 W 3-0 U 3-0	<b>1992 (27-12, 2-3</b> 0/14 at Voorhees Barber Scotia         D/16 at Georgia Southern         0/17 Columbia at SCAD         0/23 Converse SCAD         0/25 * vs. Saint Leo * vs. AlaHuntsville         0/26 * vs. Troy State * vs. Bethune-Cookman * vs. Bentley         0/26 at Wesleyan         0/3 Lee at LaGrange Millsaps         0/6 Georgia Southern         0/7 Augusta         0/9 USC Aiken North Florida         0/14 Francis Marion         0/14 Francis Marion         0/16 Palm Beach Atlantic Palm Beach Atlantic         0/18 GC         0/12 at Savannah State         0/14 Francis Marion         0/15 Atlantic         0/16 Palm Beach Atlantic         Palm Beach State         Flagler         0/27 at Emory	PBC) W 3-0 W 3-0 L 3-1 W 3-0 L 3-1 W 3-0 L 3-1 W 3-0 W 3-1 W 3-0 W 3-1 W 3-0 W 3-1 W 3-0 W 3-1 W 3-0 W 3-0 W 3-0 L 3-2 W 3-0 L 3-2 W 3-0 L 3-2 W 3-0 L 3-2 W 3-0 W 3-0 W 3-1 W 3-0 W 3-1 W 3-0 W 3-1 W 3-1 W 3-1 W 3-0 W 3-0 W 3-1 W 3-0 W 3-1 W 3-0 W 3-	9/20 9/21 9/24 9/25 9/27 9/30 10/1 10/18 10/11 10/18 10/21 10/26 10/28 10/30 11/2 11/12 * - Cat	at Flagler Georgia Southern SCAD % vs. Wofford % at Francis Marion % vs. High Point % vs. UNC Pembroke West Georgia at Georgia Southern & vs. UNC Pembroke & vs. Francis Marion & vs. UNC Pembroke & vs. Augusta & at USC Spartanburg Mars Hill at West Georgia at USC Spartanburg at Francis Marion Fort Valley State Augusta UNC Pembroke Columbia at SCAD at Newberry \$ vs. Francis Marion \$ vs. USC Spartanburg at SCAD at Newberry \$ vs. Francis Marion \$ vs. USC Spartanburg \$ vs. USC Pembroke avba Classic	$\begin{array}{c} W \ 3-0 \\ L \ 3-0 \\ W \ 3-0 \\ W \ 3-1 \\ W \ 3-0 \\ L \ 3-1 \\ W \ 3-0 \\ L \ 3-1 \\ L \ 3-1 \\ L \ 3-1 \\ L \ 3-1 \\ L \ 3-0 \\ L \ 3-0 \\ W \ 3-1 \\ L \ 3-1 \\$	9/13 9/14 9/17 9/18 9/26 9/29 10/1 10/5 10/5 10/5 10/12 10/12 10/12 10/12 10/20 10/22 10/23 10/20 10/29 11/1 11/9 11/10 11/16	UNC Pembroke USC Spartanburg at SCAD at USC Aiken at Augusta State ! Rollins ! Elon ! Presbyterian Flagler at UNC Pembroke at Francis Marion at Fort Valley State Albany State USC Aiken & Coker & USC Spartanburg & Valdosta State SCAD Francis Marion USC Spartanburg Augusta State at Flagler * vs. Florida Southern * at North Florida	$\begin{array}{c} {\rm W}\ 3-0 \\ {\rm W}\ 3-0 \\ {\rm L}\ 3-0 \\ {\rm W}\ 3-0 \\ {\rm W}\ 3-0 \\ {\rm W}\ 3-0 \\ {\rm W}\ 3-0 \\ {\rm L}\ 3-2 \\ {\rm W}\ 3-0 \\ {\rm U}\ 3-0 \\ {\rm W}\ 3-0 \\ {\rm L}\ 3-1 \\ {\rm Iddosta1} \\ {\rm nab} \\ \end{array}$
Savannah State <b>1988 (4-9</b> 9/27 at Augusta USC Aiken 9/29 Jacksonville Savannah State 10/4 at Georgia Southern Paine 10/7 Coker at Benedict 10/10 Savannah State Augusta 10/12 at Savannah State <b>10</b> /14 Savannah State <b>10</b> /26 Georgia Southern 9/30 Mercer 10/2 at Augusta Anderson 10/4 Paine at Savannah State <b>10</b> /2 at Augusta Anderson 10/4 Paine at Savannah State 10/5 Augusta Jacksonville 10/10 Emory at Georgia Southern 10/11 at Baptist 10/13 Coker Savannah State	W 2-0 W 2-0 J L 3-0 U 2-0 U 3-0 W 3-0 U 3-1 U 3-0 U 3-0 U 3-0 W 3-0 U 3-0 W 3-0 U 3-0 W 3-0 U 3-0 W 3-0 U 3-0 W 3-0 U 3-0 U 3-0 W 3-1 U 3-0 U 2-0 U 2-0 U 2-0 U 2-0 U 2-0 U 2-0 U 2-0 U 2-0 U 2-0 U 3-0 U 3-0 U 3-1 U 3-0 U 2-0 I 2-0 I 2-0 U 2-0 I 2-0 U 2-0 I 2-0 U 2-0 I 2-0 U 2-0 U 2-0 I 2-0 U 3-0 U 2-0 U 3-0 U 3	<ul> <li><b>1992 (27-12, 2-3</b>)</li> <li>at Voorhees Barber Scotia</li> <li>barber Scotia</li> <li>columbia at Georgia Southern</li> <li>Columbia at SCAD</li> <li>Converse SCAD</li> <li>converse</li> <li>sCAD</li> <li>* vs. Saint Leo</li> <li>* vs. AlaHuntsville</li> <li>* vs. Bethune-Cookman</li> <li>* vs. Bethune-Cookman</li> <li>* vs. Bentley</li> <li>at Wesleyan</li> <li>Lee</li> <li>at LaGrange</li> <li>Millsaps</li> <li>Georgia Southern</li> <li>Augusta</li> <li>USC Aiken</li> <li>North Florida</li> <li>U/14 Francis Marion</li> <li>Horla Florida CC</li> <li>Savannah State</li> <li>Flagler</li> <li>Voorhees</li> <li>U/24 Voorhees</li> <li>U/27 at Emory</li> <li>Augusta</li> </ul>	PBC) W 3-0 W 3-0 L 3-1 W 3-0 L 3-1 W 3-0 L 3-1 W 3-0 W 3-1 W 3-0 W 3-0 W 3-0 W 3-0 W 3-0 W 3-0 W 3-0 W 3-0 W 3-0 L 3-2 L 3-2 W 3-0 L 3-2 W 3-0 L 3-2 W 3-0 W 3-0 W 3-0 W 3-0 W 3-0 W 3-0 W 3-1 W 3-0 W 3-1 W 3-1 W 3-1	9/20 9/21 9/24 9/25 9/27 9/30 10/1 10/8 10/11 10/15 10/18 10/21 10/28 10/30 11/2 11/12 * - Cat % - Frg & - PB	at Flagler Georgia Southern SCAD % vs. Wofford % at Francis Marion % vs. High Point % vs. UNC Pembroke West Georgia at Georgia Southern & vs. UNC Pembroke & vs. Francis Marion & vs. UNC Pembroke & vs. Augusta & at USC Spartanburg Mars Hill at West Georgia at USC Spartanburg at Francis Marion Fort Valley State Augusta UNC Pembroke Columbia at SCAD at Newberry \$ vs. Francis Marion \$ vs. USC Spartanburg \$ vs. USC Spartanburg \$ vs. Francis Marion \$ vs. USC Spartanburg \$ vs. Francis Marion \$ vs. USC Spartanburg \$ vs. Francis Marion \$ vs. USC Spartanburg \$ vs. Augusta \$ vs. UNC Pembroke	W 3-0 L 3-0 W 3-2 W 3-1 W 3-0 W 3-1 L 3-2 W 3-0 L 3-1 W 3-0 L 3-1 L 3-1 L 3-1 L 3-0 W 3-1 L 3-1 W 3-0 U 3-1 L 3-0 W 3-0 W 3-0 W 3-0 W 3-1 L 3-0 W 3-0 W 3-1 L 3-0 W 3-0 W 3-1 L 3-1 W 3-0 L 3-1 W 3-1 L 3-1 W 3-0 L 3-1 W 3-0 L 3-1 W 3-1 L 3-1 W 3-0 L 3-1 W 3-0 L 3-1 U 3-1 L 3-1 W 3-0 L 3-1 U 3-0 L 3-1 U 3-0 L 3-1 U 3-0 L 3-1 W 3-0 L 3-1 U 3-0 L 3-1 U 3-0 L 3-1 W 3-0 L 3-1 U 3-0 L 3-0 U 3-0 L 3-1 U 3-0 L 3-0 U 3-0 L 3-0 U 3-0 U 3-0 L 3-1 U 3-0 U 3-0	9/13 9/14 9/17 9/18 9/26 9/28 9/29 10/1 10/2 10/15 10/15 10/15 10/15 10/19 10/20 10/22 10/23 10/26 10/29 11/1 11/9 11/10 11/16 * - All. * - Sout * - PBC	UNC Pembroke USC Spartanburg at SCAD at USC Aiken at Augusta State ! Rollins ! Elon ! Presbyterian Flagler at UNC Pembroke at Francis Marion at Fort Valley State Albany State USC Aiken & Coker & USC Spartanburg & Valdosta State SCAD Francis Marion USC Spartanburg Augusta State at Flagler * vs. Florida Southern * at North Florida \$ Augusta State \$ Francis Marion Georgia Invitational (Va Cavar	W 3-0 W 3-0 L 3-0 L 3-0 L 3-2 W 3-0 L 3-1 L 3-0 W 3-0 W 3-0 W 3-0 W 3-0 U 3-0 W 3-0 L 3-2 W 3-0 U 3-0 W 3-0 L 3-0 W 3-0 L 3-0 U 3-1 U 3-2 L 3-0 L 3-1 U 3-0 U 3-1 L 3-2 U 3-1 U 3-1 U 3-2 U 3-1 U 3-2 U 3-0 U 3-1 U 3-0 U 3-1 U 3-0 U 3-1 U 3-0 U 3-1 U 3-0 U 3-0 U 3-1 U 3-0 U 3-0 U 3-0 U 3-1 U 3-0 U 3-0
Savannah State <b>1988 (4-9</b> 9/27 at Augusta USC Aiken 9/29 Jacksonville Savannah State 10/4 at Georgia Southerm Paine 10/7 Coker at Benedict 10/10 Savannah State Augusta 10/12 at Savannah State <b>10</b> /14 Savannah State <b>10</b> /14 Savannah State <b>1989 (2-1</b> 9/26 Georgia Southern 9/30 Mercer 10/2 at Augusta Anderson 10/4 Paine at Savannah State 10/5 Augusta Jacksonville 10/10 Emory at Georgia Southerm 10/11 at Baptist 10/13 Coker	W 2-0         W 2-0         J         S         L 3-0         L 2-0         J         W 3-0         L 3-0         L 3-0         J         L 3-0         L 3-0         L 3-0         L 3-0         L 3-0         W 3-0         L 3-0         W 3-0         L 3-0         W 3-0         L 3-0         W 3-1         1         J         J         J         J         L 2-0         L 3-0         L 3-0         L 2-0	1992 (27-12, 2-3)         0/14 at Voorhees Barber Scotia         0/16 at Georgia Southern         0/17 Columbia at SCAD         0/23 Converse SCAD         0/25 * vs. Saint Leo * vs. AlaHuntsville         0/26 * vs. Troy State * vs. Bethune-Cookman * vs. Bentley         0/2 at Wesleyan         10/3 Lee at LaGrange Millsaps         10/6 Georgia Southern         10/7 Augusta         10/12 at Savannah State         10/14 Francis Marion         10/14 Francis Marion         10/14 Francis Marion         10/14 Gorda CC         10/23 Savannah State Flagler         10/24 Voorhees         10/27 at Emory         10/24 USC Spartanburg	PBC) W 3-0 W 3-0 L 3-1 W 3-0 L 3-1 W 3-0 L 3-1 W 3-0 W 3-1 W 3-0 W 3-1 W 3-0 W 3-0 W 3-0 W 3-0 W 3-0 W 3-0 W 3-0 U 3-2 W 3-0 L 3-2 W 3-0 L 3-2 W 3-0 L 3-2 W 3-0 L 3-2 W 3-0 U 3-0 W 3-0 W 3-0 W 3-0 W 3-0 W 3-1 W 3-0 W 3-0 W 3-1 W 3-1 W 3-0 W 3-1 W 3-1 W 3-1 W 3-1 W 3-1 W 3-0 W 3-1 W 3	9/20 9/21 9/24 9/25 9/27 9/30 10/1 10/8 10/11 10/15 10/18 10/21 10/26 10/28 10/20 11/2 11/12 11/12 * - Catt % - Fr & - PB(	at Flagler Georgia Southern SCAD % vs. Wofford % at Francis Marion % vs. High Point % vs. UNC Pembroke West Georgia at Georgia Southern & vs. USC Aiken & vs. USC Aiken & vs. UNC Pembroke & vs. UNC Pembroke & vs. UNC Pembroke & vs. USC Spartanburg Mars Hill at USC Spartanburg at USC Spartanburg at USC Spartanburg at USC Spartanburg at SCAD at SCAD at SCAD at SCAD at SCAD s vs. UNC Pembroke Columbia at SCAD at Newberry \$ vs. Francis Marion \$ vs. UNC Pembroke awberry \$ vs. JNC Pembroke awba Classic ancis Marion Invitational C Round Robin (Spartanl C Tournament (Aiken, S.C	W 3-0 L 3-0 W 3-2 W 3-1 W 3-0 W 3-1 L 3-2 W 3-0 L 3-1 L 3-1 L 3-1 L 3-1 L 3-0 W 3-0 L 3-0 W 3-0 U 3-0 W 3-0 W 3-0 W 3-0 W 3-1 L 3-0 W 3-0 W 3-0 W 3-1 L 3-0 W 3-0 W 3-1 L 3-0 W 3-0 W 3-1 L 3-0 W 3-0 W 3-1 L 3-1 U 3-0 U 3-0 U 3-1 U 3-0 U 3-1 U 3-1 U 3-1 U 3-1 U 3-1 U 3-0 U 3-0 U 3-1 L 3-1 U 3-0 U 3-0 U 3-0 U 3-0 U 3-1 U 3-0 U 3-0	9/13 9/14 9/17 9/18 9/26 9/28 9/29 10/1 10/2 10/15 10/15 10/15 10/15 10/19 10/20 10/22 10/23 10/26 10/29 11/1 11/9 11/10 11/16 * - All. * - Sout * - PBC	UNC Pembroke USC Spartanburg at SCAD at USC Aiken at Augusta State ! Rollins ! Elon ! Presbyterian Flagler at UNC Pembroke at Francis Marion at Fort Valley State Albany State USC Aiken & Coker & USC Spartanburg & Valdosta State SCAD Francis Marion USC Spartanburg Augusta State at Flagler * vs. Barry * vs. Florida Southern * at North Florida \$ Augusta State \$ Francis Marion USC Spartanburg Augusta State at Flagler * vs. Barry * vs. Florida Southern * at North Florida \$ Augusta State \$ Francis Marion Georgia Invitational (Va Conf. Invitational (Savan y Pirate Invitational (Savannah <b>7 (22-10, 5-7</b> at Savannah State	W 3-0 W 3-0 L 3-0 L 3-0 L 3-2 W 3-0 L 3-1 L 3-0 W 3-0 W 3-0 W 3-0 U 3-0 W 3-0 U 3-0 W 3-0 U 3-0 W 3-0 U 3-0 W 3-0 U 3-0 U 3-0 U 3-1 U 3-2 L 3-0 W 3-1 W 3-2 L 3-0 U 3-0 U 3-1 U 40osta) nah) onville) , Ga.) W 3-0 W 3-0 U 3-0 U 3-1 U 40 U 40 U 40 U 40 U 40 U 40 U 40 U 40
Savannah State <b>1988 (4-9</b> 9/27 at Augusta USC Aiken 9/29 Jacksonville Savannah State 10/4 at Georgia Southern Paine 10/7 Coker at Benedict 10/10 Savannah State Augusta 10/12 at Savannah State <b>10</b> /14 Savannah State <b>10</b> /14 Savannah State <b>10</b> /26 Georgia Southern 9/30 Mercer 10/2 at Augusta Anderson 10/4 Paine at Savannah State 10/5 Augusta Jacksonville 10/10 Emory at Georgia Southern 10/11 at Baptist 10/13 Coker Savannah State 10/20 Alabama-Huntsville Georgia Southern	W 2-0         W 2-0         J         S         L 3-0         L 3-0         J         W 3-0         L 3-0         W 3-0         L 3-0         W 3-0         L 2-0         L 3-0         L 3-0         L 3-0         L 3-0         L 3-0         L 3-0	<b>1992 (27-12, 2-3</b> 0/14 at Voorhees Barber Scotia         D/16 at Georgia Southern         0/17 Columbia at SCAD         0/23 Converse SCAD         0/23 Converse SCAD         0/25 * vs. Saint Leo * vs. AlaHuntsville         0/26 * vs. Troy State * vs. Bethune-Cookman * vs. Bentley         0/21 at Wesleyan         0/3 Lee at LaGrange Millsaps         0/6 Georgia Southern         0/7 Augusta         10/9 USC Aiken North Florida         0/14 Francis Marion         0/16 Palm Beach Atlantic Palm Beach Atlantic         Palm Beach Atlantic         Palm Beach Atlantic         10/23 Savannah State         Flagler         10/24 Voorhees         10/27 at Emory         10/30 Augusta LaGrange         10/31 USC Spartanburg         11/3 Florida CC	PBC) W 3-0 W 3-0 L 3-1 W 3-0 L 3-1 W 3-0 L 3-1 W 3-0 L 3-0 W 3-1 W 3-0 W 3-1 W 3-0 W 3-0 W 3-0 W 3-0 W 3-0 L 3-2 W 3-0 L 3-2 W 3-0 L 3-2 W 3-0 L 3-2 W 3-0 W 3-0 W 3-0 W 3-0 W 3-0 W 3-0 W 3-0 W 3-0 W 3-1 W 3-0 W 3-1 W 3-1 W 3-0 W 3-1 W 3-0 W 3-1 W 3-0 W 3-1 W 3-0 W 3-1 W 3-1 W 3-1 W 3-1 W 3-1	9/20 9/21 9/24 9/25 9/27 9/30 10/1 10/8 10/11 10/15 10/18 10/21 10/26 10/28 10/20 11/2 11/12 11/12 * - Catt % - Fr & - PB(	at Flagler Georgia Southern SCAD % vs. Wofford % at Francis Marion % vs. High Point % vs. UNC Pembroke West Georgia at Georgia Southern & vs. UNC Pembroke & vs. Francis Marion & vs. UNC Pembroke & vs. Augusta & at USC Spartanburg Mars Hill at West Georgia at USC Spartanburg at Francis Marion Fort Valley State Augusta UNC Pembroke Columbia at SCAD at Newberry \$ vs. Francis Marion \$ vs. USC Spartanburg at Newberry \$ vs. Francis Marion \$ vs. USC Spartanburg \$ vs. Augusta S vs. USC Spartanburg \$ vs. USC Spartanburg \$ vs. CPembroke ancis Marion Invitational C Round Robin (Spartand C Tournament (Aiken, S.C <b>95 (12-27, 3-7</b> )	W 3-0 L 3-0 W 3-2 W 3-1 W 3-0 W 3-1 L 3-2 W 3-0 L 3-1 L 3-1 L 3-1 L 3-1 L 3-0 W 3-0 L 3-0 W 3-0 U 3-0 W 3-0 W 3-0 W 3-0 W 3-1 L 3-0 W 3-0 W 3-0 W 3-1 L 3-0 W 3-0 W 3-1 L 3-0 W 3-0 W 3-1 L 3-0 W 3-0 U 3-1 L 3-1 U 3-0 U 3-0 U 3-1 U 3-0 U 3-1 U 3-1 U 3-1 U 3-1 U 3-0 U 3-0 U 3-1 U 3-1 U 3-0 U 3-0 U 3-1 U 3-0 U 3-0	9/13 9/14 9/17 9/18 9/26 9/29 10/1 10/2 10/2 10/2 10/2 10/2 10/2 10/2	UNC Pembroke USC Spartanburg at SCAD at USC Aiken at Augusta State ! Rollins ! Elon ! Presbyterian Flagler at UNC Pembroke at Francis Marion at Fort Valley State Albany State USC Aiken & Coker & USC Spartanburg & Valdosta State SCAD Francis Marion USC Spartanburg Augusta State at Flagler * vs. Florida Southern * at North Florida \$ Augusta State \$ Francis Marion -Georgia Invitational (Va Conf. Invitational (Savan y Pirate Invitational (Savan y Pirate Invitational (Savan h Region Classic (Jacks C Tournament (Savannah <b>7 (22-10, 5-7</b> at Savannah State * vs. Ga. Southwestern	W 3-0 W 3-0 L 3-0 L 3-0 L 3-2 W 3-0 W 3-0 W 3-0 W 3-0 W 3-0 W 3-0 U 3-0 W 3-0 U 3-0 W 3-0 U 3-0 W 3-0 U 3-0 U 3-0 U 3-0 U 3-0 U 3-1 U 3-2 L 3-0 U 3-0 U 3-1 U 3-2 L 3-0 U 3-1 U 3-2 U 3-0 U 3-1 U 3-2 U 3-0 U 3-1 U 3-0 U 3-0 U 3-1 U 3-2 W 3-0 U 3-0 U 3-0 U 3-1 U 3-2 W 3-0 U 3-0 U 3-1 U 3-2 W 3-0 U 3-1 U 3-2 W 3-0 U 3-1 U 3-2 W 3-0 U 3-1 L 3-2 U 3-0 U 3-0
Savannah State <b>1988 (4-9</b> 9/27 at Augusta USC Aiken 9/29 Jacksonville Savannah State 10/4 at Georgia Southern Paine 10/7 Coker at Benedict 10/10 Savannah State Augusta 10/12 at Savannah State <b>10</b> /14 Savannah State <b>10</b> /14 Savannah State <b>10</b> /26 Georgia Southern 9/26 Georgia Southern 9/26 Georgia Southern 10/4 Paine at Savannah State 10/4 Paine 10/2 at Augusta Jacksonville 10/10 Emory at Georgia Southern 10/11 at Baptist 10/13 Coker Savannah State 10/20 Alabama-Huntsville Georgia Southern <b>1990 (4-14</b>	W 2-0 W 2-0 9 L 3-0 U 3-0 U 3-0 U 3-0 U 3-0 U 3-0 U 3-0 U 3-0 U 3-0 U 3-0 W 3-0 U 3-0 W 3-0 U 3-0 W 3-0 U 1 U 2-0 L 3-0 U 3-0 U 3-1 U 2-0 L 3-0 U 3-0 U 3-0 U 3-1 U 2-0 L 3-0 U 3-0 U 3-1 U 2-0 L 3-0 L 3-0 U 3-0 U 3-1 U 2-0 L 3-0 L 3-0 L 2-0 L 2-0 L 2-0 L 3-0 L 3-0 L 3-0 L 2-0 L 3-0 L 3	<ul> <li><b>1992 (27-12, 2-3</b>)</li> <li>at Voorhees Barber Scotia</li> <li>at Georgia Southern</li> <li>Columbia at SCAD</li> <li>Converse SCAD</li> <li>Converse</li> <li>SCAD</li> <li>Converse</li> <li>SCAD</li> <li>* vs. Saint Leo</li> <li>* vs. Bethune-Cookman</li> <li>* state</li> <li>* Palme Beach Atlantic</li> <li>* Palme Beach Atlantic</li> <li>* Palme Beach Atlantic</li> <li>* Palme Beach Atlantic</li> <li>* Palme Beach Atla</li></ul>	PBC) W 3-0 W 3-0 L 3-1 W 3-0 L 3-1 W 3-0 L 3-1 W 3-0 W 3-1 W 3-0 W 3-1 W 3-0 W 3-1 W 3-0 W 3-0 W 3-0 W 3-0 L 3-2 W 3-0 W 3-0 W 3-0 L 3-2 W 3-0 W 3-1 W 3-0 W 3-0 W 3-1 W 3-0 W 3-1 W 3-0 W 3-1 W 3	9/20 9/21 9/24 9/25 9/27 9/30 10/1 10/15 10/18 10/21 10/28 10/30 11/2 11/12 11/12 * - Catt % - PB0 <b>*</b> - PB0	at Flagler Georgia Southern SCAD % vs. Wofford % at Francis Marion % vs. High Point % vs. UNC Pembroke West Georgia at Georgia Southern & vs. USC Aiken & vs. USC Aiken & vs. USC Aiken & vs. USC Spartanburg Mars Hill at West Georgia at USC Spartanburg at Francis Marion Fort Valley State Augusta UNC Pembroke Columbia at SCAD at Newberry \$ vs. Francis Marion \$ vs. USC Spartanburg \$ vs. USC Spartanburg at SCAD at Newberry \$ vs. Francis Marion \$ vs. USC Spartanburg \$ vs. NOC Pembroke amcis Marion Invitational C Round Robin (Spartanl C R R R R R R R R R R R R R R R R R R R	W 3-0 L 3-0 W 3-0 W 3-1 L 3-2 W 3-0 L 3-1 W 3-0 L 3-1 L 3-1 L 3-1 L 3-1 L 3-1 L 3-0 W 3-1 L 3-1 W 3-0 Durg) C.) <b>PBC)</b>	9/13 9/14 9/17 9/18 9/26 9/28 9/29 10/1 10/5 10/5 10/19 10/20 10/23 10/20 10/23 10/20 10/23 10/20 10/23 10/26 10/29 11/1 11/9 11/10 11/16 % - All- ! - Tri-C& - Lac * - Sout \$ - PBC <b>19.9</b> 9/3 9/6	UNC Pembroke USC Spartanburg at SCAD at USC Aiken at Augusta State ! Rollins ! Elon ! Presbyterian Flagler at UNC Pembroke at Francis Marion at Fort Valley State Albany State USC Aiken & Coker & USC Spartanburg & Valdosta State SCAD Francis Marion USC Spartanburg Augusta State at Flagler * vs. Barry * vs. Florida Southern * at North Florida \$ Augusta State \$ Francis Marion USC Spartanburg Augusta State at Flagler * vs. Barry * vs. Florida Southern * at North Florida \$ Augusta State \$ Francis Marion Georgia Invitational (Savan y Pirate Invitational (Savannah <b>D (22-10, 5-7</b> ) at Savannah State * vs. Brenau * at Valdosta State	W 3-0 W 3-0 L 3-0 L 3-0 L 3-2 W 3-0 L 3-1 L 3-0 W 3-0 W 3-0 U 3-0 W 3-0 L 3-0 W 3-0 L 3-0 W 3-0 L 3-0 W 3-0 L 3-0 U 3-0 U 3-1 U 3-2 L 3-0 W 3-0 U 3-1 U 3-2 L 3-0 W 3-0 L 3-1 U 3-2 L 3-0 W 3-0 L 3-1 U 3-2 L 3-0 U 3-1 W 3-0 L 3-1 U 3-2 U 3-0 U 3-1 W 3-0 U 3-0 U 3-1 U 3-1
Savannah State <b>1988 (4-9</b> 9/27 at Augusta USC Aiken 9/29 Jacksonville Savannah State 10/4 at Georgia Southern Paine 10/7 Coker at Benedict 10/10 Savannah State Augusta 10/12 at Savannah State <b>10</b> /14 Savannah State <b>10</b> /26 Georgia Southern 9/30 Mercer 10/2 at Augusta Anderson 10/4 Paine at Savannah State 10/5 Augusta Jacksonville 10/10 Emory at Georgia Southern 10/11 at Baptist 10/13 Coker Savannah State 10/20 Alabama-Huntsville Georgia Southern <b>1990 (4-144</b> 9/21 at Georgia Southern	W 2-0         W 2-0         J         9         L 3-0         1         30         1         2-0         1         2-0         1         2-0         1         2-0         1         2-0         1         2-0         1         2-0         1         2-0         1         2-0         1         2-0         1         2-0         1         2-0         1         2-0         1         2-0         1         2-0         1         2-0         1         2-0         1         2-0         1         2-	<b>1992 (27-12, 2-3</b> 0/14 at Voorhees Barber Scotia         D/16 at Georgia Southern         0/17 Columbia at SCAD         0/23 Converse SCAD         0/25 * vs. Saint Leo * vs. AlaHuntsville         0/26 * vs. Saint Leo * vs. Bethune-Cookman * vs. Bethune-Cookman * vs. Bentley         0/21 at Wesleyan         0/31 Lee at LaGrange Millsaps         0/6 Georgia Southern         0/7 Augusta         10/9 USC Aiken North Florida         0/12 at Savannah State         0/14 Francis Marion         10/16 Palm Beach Atlantic Palm Beach Atlantic         10/23 Savannah State Flagler         10/24 Voorhees         10/27 at Emory         10/30 Augusta LaGrange         10/31 USC Spartanburg         11/3 Florida CC         11/7 at Charleston Southern East Carolina         11/10 UNC Pembroke         11/14 \$ at Francis Marion	PBC) W 3-0 W 3-0 L 3-1 W 3-0 L 3-1 W 3-0 L 3-1 W 3-0 W 3-1 W 3-0 W 3-0 W 3-0 W 3-0 W 3-0 W 3-0 W 3-0 W 3-0 L 3-2 W 3-0 L 3-2 W 3-0 L 3-2 W 3-0 L 3-2 W 3-0 W 3-0 W 3-0 W 3-0 W 3-0 W 3-0 W 3-0 W 3-0 W 3-1 W 3-0 W 3-1 W 3-0 W 3-1 W 3-0 W 3-1 W 3-0 W 3-1 W 3-1 W 3-0 W 3-1 W 3-1 W 3-1 W 3-1 L 3-2 L 3-1 W 3-1 W 3-1 L 3-2 L 3-1 L 3-2 L 3-1 W 3	9/20 9/21 9/24 9/25 9/27 9/30 10/1 10/18 10/11 10/18 10/21 10/26 10/28 10/30 11/2 11/12 11/12 * - Cat % - Frr & - PB \$ - PB0 <b>9</b> /8 9/9	at Flagler Georgia Southern SCAD % vs. Wofford % at Francis Marion % vs. High Point % vs. UNC Pembroke West Georgia at Georgia Southern & vs. UNC Pembroke & vs. Francis Marion & vs. UNC Pembroke & vs. Augusta & at USC Spartanburg Mars Hill at West Georgia at USC Aiken USC Spartanburg at Francis Marion Fort Valley State Augusta UNC Pembroke Columbia at SCAD at Newberry \$ vs. Francis Marion \$ vs. USC Spartanburg at Newberry \$ vs. Francis Marion \$ vs. USC Spartanburg \$ vs. USC Spart	W 3-0 L 3-0 W 3-0 W 3-1 W 3-0 L 3-1 W 3-0 L 3-1 W 3-0 L 3-1 L 3-1 L 3-1 L 3-1 L 3-1 L 3-0 W 3-0 W 3-0 W 3-0 W 3-0 W 3-0 W 3-0 W 3-1 L 3-0 W 3-0 W 3-1 L 3-0 W 3-0 W 3-0 W 3-1 L 3-1 U 3-0 W 3-0 W 3-0 W 3-0 W 3-0 W 3-0 W 3-1 L 3-1 L 3-0 W 3-0 W 3-0 U 3-1 U 3-0 W 3-0 U 3-1 U 3-1 U 3-0 U 3-0 U 3-1 U 3-0 U 3-1 U 3-0 U 3-1 U 3-0 U 3-1 U 3-0 U 3-1 U 3-0 U 3-0 U 3-0 U 3-1 U 3-0 U 3-0 U 3-1 U 3-0 U 3-0 U 3-1 U 3-0 U 3-0 U 3-0 U 3-0 U 3-0 U 3-1 U 3-0 U 3-0	9/13 9/14 9/17 9/18 9/26 9/28 9/29 10/1 10/2 10/15 10/19 10/20 10/22 10/23 10/26 10/29 11/1 11/9 11/10 11/16 11/16 - All: * - Soui * - PBC 9/3 9/6 9/10	UNC Pembroke USC Spartanburg at SCAD at USC Aiken at Augusta State ! Rollins ! Elon ! Presbyterian Flagler at UNC Pembroke at Francis Marion at Fort Valley State Albany State USC Aiken & Coker & USC Spartanburg & Valdosta State SCAD Francis Marion USC Spartanburg Augusta State at Flagler * vs. Florida Southern * at North Florida \$ Augusta State \$ Francis Marion -Georgia Invitational (Savan y Pirate Invitational (Savannah y Pirate Invitational (Savannah <b>C (22-10, 5-7</b> ) at Savannah State * vs. Brenau * at Valdosta State	W 3-0 W 3-0 L 3-0 L 3-0 L 3-2 W 3-0 L 3-1 L 3-0 W 3-0 W 3-0 W 3-0 U 3-0 W 3-0 U 3-0 W 3-0 U 3-0 W 3-0 U 3-0 W 3-0 U 3-0 W 3-0 L 3-0 W 3-0 L 3-0 U 3-1 U 3-2 L 3-0 U 3-1 U 40sta) nah) onville) , Ga.) W 3-0 W 3-0 U 3-1 U 40sta) nah) Onville) , Ga.) W 3-0 W 3-0 U 3-1 U 40sta) N 3-0 W 3-0 U 3-1 U 40sta) N 3-0 U 40sta) N 3-0
Savannah State <b>1988 (4-9</b> 9/27 at Augusta USC Aiken 9/29 Jacksonville Savannah State 10/4 at Georgia Southerm Paine 10/7 Coker at Benedict 10/10 Savannah State Augusta 10/12 at Savannah State <b>10</b> /14 Savannah State <b>10</b> /14 Savannah State <b>10</b> /14 Savannah State <b>10</b> /15 Georgia Southern 9/26 Georgia Southern 9/26 Georgia Southern 9/26 Georgia Southern 10/4 Paine at Savannah State 10/5 Augusta Jacksonville 10/10 Emory at Georgia Southern 10/11 at Baptist 10/13 Coker Savannah State 10/20 Alabama-Huntsville Georgia Southern <b>1990 (4-14</b> 9/21 at Georgia Southern	W 2-0 W 2-0 J J J J J J J J W 3-0 L J W 3-0 L J W 3-0 L W L W 3-0 L W U W 3-0 L W U U W 3-0 L M W J U W J U W J U W J U W J U W J U W J U W J U W J U W J U W J U W J U W J U W J U W J U W J U W J U W J U W J U W J U W J U W J U W J U W J U W J U W J U U W J U U W J U U W J U U U U U U U U U U U U U	1992 (27-12, 2-3)         0/14 at Voorhees Barber Scotia         D/16 at Georgia Southern         0/17 Columbia at SCAD         0/23 Converse SCAD         0/25 * vs. Saint Leo * vs. AlaHuntsville         0/26 * vs. Troy State * vs. Bethune-Cookman * vs. Bentley         10/2 at Wesleyan         10/3 Lee at LaGrange Millsaps         10/6 Georgia Southern         10/7 Augusta         10/12 at Savannah State         10/14 Francis Marion         10/16 Palm Beach Atlantic Palm Beach Atlantic         10/20 at Florida CC         10/23 Savannah State Flagler         10/24 Voorhees LaGrange         10/25 At Emory         10/30 Augusta LaGrange         10/31 USC Spartanburg         11/3 Florida CC at Carolina         11/10 UNC Pembroke         11/14 \$ at Francis Marion \$ vs. Augusta S at Francis Marion	PBC) W 3-0 W 3-0 L 3-1 W 3-0 L 3-1 W 3-0 L 3-1 W 3-0 W 3-1 W 3-0 W 3-1 W 3-0 W 3-1 W 3-0 W 3-1 W 3-0 W 3-0 L 3-2 W 3-0 L 3-2 W 3-0 L 3-2 W 3-0 W 3-2 W 3-0 W 3-2 W 3-0 W 3-2 W 3-0 W 3-1 W 3-0 L 3-2 W 3-0 W 3-1 W 3-0 L 3-2 W 3-0 L 3-2 W 3-0 L 3-2 W 3-0 L 3-2 L 3-1 W 3-0 L 3-2 W 3-0 L 3-2 W 3-0 L 3-2 L 3-1 W 3-0 L 3-2 W 3-0 L 3-2 L 3-1 W 3-0 W 3-0 L 3-2 W 3-0 W 3-0 L 3-2 W 3-0 W 3-0 L 3-2 L 3-1 W 3-0 W 3-0 L 3-2 W 3-0 W 3-0 L 3-2 W 3-0 W 3-0 W 3-0 W 3-0 L 3-2 W 3-0 W 3-1 W 3-0 W 3-1 W 3-1	9/20 9/21 9/24 9/25 9/27 9/30 10/1 10/8 10/11 10/25 10/18 10/21 10/28 10/30 11/2 11/12 * - Cat % - Fra & - PB \$ - PB 9/8 9/9 9/11	at Flagler Georgia Southern SCAD % vs. Wofford % at Francis Marion % vs. High Point % vs. UNC Pembroke West Georgia at Georgia Southern & vs. USC Aiken & vs. USC Aiken & vs. USC Aiken & vs. USC Spartanburg Mars Hill at West Georgia at USC Spartanburg at USC Spartanburg at USC Spartanburg at Francis Marion Fort Valley State Augusta UNC Pembroke Columbia at SCAD at Newberry \$ vs. Francis Marion \$ vs. USC Spartanburg \$ vs. JUNC Pembroke Columbia at SCAD at Newberry \$ vs. Francis Marion \$ vs. UNC Pembroke awba Classic ancis Marion Invitational C Round Robin (Spartanl C Tournament (Aiken, S.C <b>95 (12-27, 3-7</b> # vs. North Alabama # vs. Lenoir-Rhyne at North Florida	W 3-0 L 3-0 W 3-2 W 3-1 W 3-0 W 3-1 L 3-2 W 3-0 L 3-1 W 3-0 L 3-1 U 3-0 L 3-0 W 3-0 L 3-0 W 3-0 U 3-0 W 3-0 U 3-0 W 3-0 U 3-0 W 3-1 L 3-1 U 3-0 U 3-0 W 3-0 U 3-1 U 3-0 U 3-0	9/13 9/14 9/17 9/18 9/26 9/29 10/1 10/5 10/15 10/15 10/15 10/15 10/15 10/19 10/20 10/22 10/23 10/26 10/29 11/1 11/10 11/16 % - All- ! - Tri-C & - Lac * - Sout \$ - PBC <b>1993</b> 9/13 9/16	UNC Pembroke USC Spartanburg at SCAD at USC Aiken at Augusta State ! Rollins ! Elon ! Presbyterian Flagler at UNC Pembroke at Francis Marion at Fort Valley State Albany State USC Aiken & Coker & USC Spartanburg & Valdosta State SCAD Francis Marion USC Spartanburg Augusta State at Flagler * vs. Barry * vs. Florida Southern * at North Florida \$ Augusta State \$ Francis Marion USC Spartanburg Augusta State at Flagler * vs. Barry * vs. Florida Southern * at North Florida \$ Augusta State \$ Francis Marion Caeorgia Invitational (Va Conf. Invitational (Savan by Pirate Invitation	W 3-0 W 3-0 L 3-0 L 3-0 L 3-2 W 3-0 U 3-1 L 3-0 W 3-0 W 3-0 U 3-0 W 3-0 L 3-2 W 3-0 U 3-0 W 3-0 L 3-0 W 3-0 L 3-0 U 3-0 U 3-1 L 3-2 L 3-0 W 3-1 L 3-0 W 3-0 L 3-1 L 3-0 W 3-1 L 3-0 W 3-0 L 3-1 L 3-0 W 3-0
Savannah State         1988 (4-9         9/27       at Augusta USC Aiken         9/29       Jacksonville Savannah State         10/4       at Georgia Southern Paine         10/7       Coker at Benedict         10/10       Savannah State         10/12       at Savannah State         10/14       Savannah State         10/12       at Savannah State         10/14       Savannah State         9/26       Georgia Southern         9/30       Mercer         10/12       at Augusta Anderson         10/4       Paine at Savannah State         10/2       at Augusta Jacksonville         10/10       Emory at Georgia Southern         10/11       at Baptist         10/12       Coker Savannah State         10/13       Coker         10/20       Alabama-Huntsville Georgia Southern         10/21       at Georgia Southern         10/22       USC Spartanburg         9/21       at Georgia Southern	W 2-0 W 2-0 () () () () () () () () () ()	<b>1992 (27-12, 2-3</b> 0/14 at Voorhees Barber Scotia         D/16 at Georgia Southern         0/17 Columbia at SCAD         0/23 Converse SCAD         0/25 * vs. Saint Leo * vs. AlaHuntsville         0/26 * vs. Saint Leo * vs. Bethune-Cookman * vs. Bethune-Cookman * vs. Bentley         0/21 at Wesleyan         0/31 Lee at LaGrange Millsaps         0/6 Georgia Southern         0/7 Augusta         10/9 USC Aiken North Florida         0/12 at Savannah State         0/14 Francis Marion         10/16 Palm Beach Atlantic Palm Beach Atlantic         10/23 Savannah State Flagler         10/24 Voorhees         10/27 at Emory         10/30 Augusta LaGrange         10/31 USC Spartanburg         11/3 Florida CC         11/7 at Charleston Southern East Carolina         11/10 UNC Pembroke         11/14 \$ at Francis Marion	PBC) W 3-0 W 3-0 L 3-1 W 3-0 L 3-1 W 3-0 L 3-1 W 3-0 L 3-0 W 3-1 W 3-0 W 3-0 W 3-0 W 3-0 W 3-0 W 3-0 W 3-0 L 3-2 W 3-0 L 3-2 W 3-0 L 3-2 W 3-0 L 3-2 W 3-0 W 3-1 W 3-0 W 3-1 W 3-1 L 3-2 L 3-0 W 3-1 W 3-1 L 3-2 L 3-0 W 3-1 W 3-1 W 3-1 L 3-2 W 3-1 W 3-1 W 3-1 W 3-1 W 3-1 W 3-1 W 3-1 W 3-1 L 3-2 L 3-0 W 3-1 W 3-1 L 3-2 W 3-1 W 3	9/20 9/21 9/24 9/25 9/27 9/30 10/1 10/18 10/11 10/18 10/21 10/26 10/28 10/30 11/2 11/12 11/12 * - Cat % - Frr & - PB \$ - PB0 <b>9</b> /8 9/9	at Flagler Georgia Southern SCAD % vs. Wofford % at Francis Marion % vs. High Point % vs. UNC Pembroke West Georgia at Georgia Southern & vs. UNC Pembroke & vs. Francis Marion & vs. UNC Pembroke & vs. Augusta & at USC Spartanburg Mars Hill at West Georgia at USC Aiken USC Spartanburg at Francis Marion Fort Valley State Augusta UNC Pembroke Columbia at SCAD at Newberry \$ vs. Francis Marion \$ vs. USC Spartanburg at Newberry \$ vs. Francis Marion \$ vs. USC Spartanburg \$ vs. USC Spart	W 3-0 L 3-0 W 3-0 W 3-1 W 3-0 L 3-1 W 3-0 L 3-1 W 3-0 L 3-1 L 3-1 L 3-1 L 3-1 L 3-1 L 3-0 W 3-0 W 3-0 W 3-0 W 3-0 W 3-0 W 3-0 W 3-1 L 3-0 W 3-0 W 3-1 L 3-0 W 3-0 W 3-0 W 3-1 L 3-1 U 3-0 W 3-0 W 3-0 W 3-0 W 3-0 W 3-0 W 3-1 L 3-1 L 3-0 W 3-0 W 3-0 U 3-1 U 3-0 W 3-0 U 3-1 U 3-1 U 3-0 U 3-0 U 3-1 U 3-0 U 3-1 U 3-0 U 3-1 U 3-0 U 3-1 U 3-0 U 3-1 U 3-0 U 3-0 U 3-0 U 3-1 U 3-0 U 3-0 U 3-1 U 3-0 U 3-0 U 3-1 U 3-0 U 3-0 U 3-0 U 3-0 U 3-0 U 3-1 U 3-0 U 3-0	9/13 9/14 9/17 9/18 9/26 9/28 9/29 10/1 10/4 10/5 10/8 10/15 10/19 10/20 10/22 10/23 10/26 10/22 10/23 10/26 10/29 11/1 11/10 11/16 % - All: ! - Tri-C & - Lac * - Sout \$ - PBC 9/3 9/10 9/13	UNC Pembroke USC Spartanburg at SCAD at USC Aiken at Augusta State ! Rollins ! Elon ! Presbyterian Flagler at UNC Pembroke at Francis Marion at Fort Valley State Albany State USC Aiken & Coker & USC Spartanburg & Valdosta State SCAD Francis Marion USC Spartanburg Augusta State at Flagler * vs. Barry * vs. Florida Southern * at North Florida \$ Augusta State \$ Francis Marion USC Spartanburg Augusta State at Flagler * vs. Barry * vs. Florida Southern * at North Florida \$ Augusta State \$ Francis Marion Georgia Invitational (Va Conf. Invitational (Savan y Pirate Invitational (Savan y Pirate Invitational (Savannah <b>7 (22-10, 5-7</b> ) at Savannah State * vs. Ga. Southwestern * vs. Brenau * at Valdosta State at Flagler at USC Spartanburg	W 3-0 W 3-0 L 3-0 L 3-0 L 3-2 W 3-0 U 3-1 L 3-0 W 3-0 W 3-0 U 3-0 W 3-0 U 3-0 W 3-0 L 3-0 W 3-0 L 3-0 W 3-0 L 3-0 W 3-0 U 3-0 W 3-0 U 3-0 W 3-0 U 3-0 W 3-0 U 3-0 W 3-0 U 3-0 W 3-0 U 3-0 W 3-0 U 3-1 L 3-2 U 3-0 U 3-0

AASU's first winning season came in 1991, its first in the PBC



## All-Time Results

									000	0 /00 - 4 - 4 4 - 0	
9/26 9/27	at Francis Marion at UNC Pembroke	L 3-0 W 3-1	9/25 9/28	Fort Valley State SCAD	W 3-0 W 3-0	9/7	% vs. Angelo State \$ Florida Southern	W 3-2 L 3-0		3 (22-14, 11-3	
9/30	at SCAD	W 3-2	10/1	at Lander	W 3-0	9/7 9/8	\$ Saint Leo	W 3-1	8/29	* at Lewis * vs. Wheeling Jesuit	L 3-0 L 3-0
10/1 10/5	Flagler Valdosta State	W 3-0 W 3-1	10/2 10/8	at USC Spartanburg & vs. NC Central	W 3-1 W 3-0	9/21	\$ North Alabama	L 3-0 W 3-0	8/30	* vs. WiscParkside	L 3-0 L 3-1
10/5	Savannah State	W 3-1 W 3-0		& vs. Mount Olive	W 3-0	9/21 9/22	Augusta State USC Aiken	W 3-0 W 3-0	9/5	* vs. Hillsdale	L 3-1
10/6	at Augusta State	W 3-0	10/9	& vs. St. Augustine's	W 3-0	9/26	North Florida	L 3-0	9/5	% vs. Arkansas Tech % vs. Emporia State	W 3-1 L 3-0
10/10 10/11	Francis Marion UNC Pembroke	L 3-0 W 3-0		& vs. Benedict & vs. Barton	W 3-0 W 3-0	9/28 9/29	at USC Spartanburg at Lander	L 3-0 W 3-0	9/6	% vs. Christian Bros.	W 3-0
10/15	North Florida	L 3-0	10/13	at Augusta State	W 3-0	10/3	Valdosta State	W 3-0	9/12	% vs. Colo. Christian \$ Presbyterian	W 3-1 W 3-2
10/17	% vs. Paine % vs. Gardner-Webb	W 3-0 L 3-1	10/16 10/17	USC Aiken USC Spartanburg	W 3-0 W 3-0	10/5 10/6	Francis Marion UNC Pembroke	W 3-1 W 3-0		\$ Florida Southern	W 3-2
10/18	% vs. NC Central	W 3-0	10/22	at Francis Marion	L 3-1	10/0	at Tampa	L 3-0	9/13	\$ Catawba	W 3-0 L 3-0
10/24	USC Aiken	L 3-2 L 3-0	10/23 10/26	at UNC Pembroke	W 3-0 L 3-0	10/15	^ vs. Florida Tech	W 3-1	9/19	\$ Tampa at Barry	L 3-0 L 3-0
10/25 10/28	USC Spartanburg Augusta State	W 3-1	10/20	at SCAD North Florida	L 3-0 L 3-0	10/17	^ at Florida Southern at USC Aiken	W 3-2 W 3-0	9/20	at Nova Southeastern	W 3-1
10/31	! vs. Gardner-Webb	W 3-2	10/30	Augusta State	W 3-1	10/19	@ at Catawba	W 3-1	9/26 9/27	at Lander at USC Spartanburg	W 3-0 L 3-1
11/1	! at Presbyterian ! vs. Augusta State	W 3-1 W 3-0	10/31 11/5	Lander UNC Pembroke	W 3-0 W 3-0	10/20	<ul> <li>(a) vs. Slippery Rock</li> <li>(a) vs. Converse</li> </ul>	W 3-0 W 3-0	10/3	UNC Pembroke	W 3-0
11/4	SCAD	W 3-0	11/6	Francis Marion	W 3-0		a vs. Tusculum	W 3-0	10/4 10/7	Francis Marion at North Florida	W 3-1 L 3-0
11/5 11/14	at North Florida \$ vs. USC Spartanburg	L 3-0	11/10 11/12	at North Florida ! vs. USC Aiken	L 3-0 W 3-0	10/24 10/26	at North Florida Lander	L 3-0 W 3-0	10/10	Augusta State	W 3-0
* - Geo	orgia Challenge (Valdosta	. Ga.)		<pre>! vs. Francis Marion</pre>	W 3-1	10/27	USC Spartanburg	W 3-1	10/11	USC Aiken	W 3-0
- Kal	eigh Challenge (Savannah SC Aiken Invitational	n, Ga.)	11/13 * Calif	! vs. North Florida ornia (Pa.) Tournament	L 3-1	10/30 11/2	at Augusta State	W 3-0	10/16 10/17	at Saint Leo at Florida Southern	W 3-0 L 3-0
! - Pres	sbyterian Invitational		\$ AAS	U Pirate Invitational (Sa	vannah)	11/2 11/3	at UNC Pembroke at Francis Marion	W 3-1 W 3-0	10/19	at Tampa	L 3-0
	C Tournament (Augusta, C	,	% Lad	y Pacer Invitational (Aik Days Innvitational (Valo	en, S.C.)	11/9	! vs. Lander	W 3-0	10/24 10/25	Lander USC Spartanburg	W 3-0 W 3-2
19	98 (9-24, 4-10	PBC)	& Faye	tteville State Invitationa	ıl í	11/10	! vs. USC Spartanburg ! at North Florida	W 3-0 L 3-0	10/29	North Florida	L 3-0
9/4	% vs. Albany State	W 3-1		Tournament (Greenwood	. ,	11/15	& vs. USC Spartanburg	g W 3-0	10/31 11/1	at UNC Pembroke at Francis Marion	W 3-1 W 3-1
9/5	% vs. Piedmont % at Valdosta State	W 3-0 L 3-0	200	0 (29-10, 12-2	PBC)	11/16 * West	& at Tampa Georgia Invitational (Ca	L 3-0 rrollton)	11/6	at North Florida	L 3-1
9/8	at Augusta State	L 3-0 L 3-0	8/25	* vs. Western State	W 3-2	% Texa	Georgia Invitational (Ca s Woman's Invitational (	Denton)	11/7 11/8	USC Aiken Augusta State	W 3-0 W 3-0
9/12	* vs. Čentral Oklahoma	L 3-0	8/26	* vs. UC Davis * at Mesa State	W 3-0 W 3-1		U Invitational Southern Invitational (La	keland)	11/0	! vs. USC Aiken	W 3-1
9/13	<ul> <li>* at Rollins</li> <li>* vs. Valdosta State</li> </ul>	L 3-1 L 3-0		* at Mesa State * vs. CS Chico	W 3-1 W 3-1	(a) Cata	iwba adidas Inv. (Salisbu	ry, N.C.)	11/15	! at USC Spartanburg	W 3-1
9/16	North Florida	L 3-0	9/1	% vs. Saginaw Valley S	St. W 3-0		Tournament (Jacksonvill A South Regional (Tam		11/15 11/20	! vs. North Florida & vs. Florida Southern	L 3-0 L 3-1
9/18 9/19	! Florida Tech ! Catawba	L 3-2 L 3-0	9/2	% at Grand Valley St. % vs. MS Mankato	L 3-0 W 3-0		2 (30-10, 12-2	,	* Lewis	s Flyer Festival (Romeovi	ille, Ill.)
	! Newberry	W 3-0		% vs. Lake Superior St	t. W 3-0				\$ AASU	) Classic (Omaha, Nebra U Invitational	ŕ
9/25 9/26	at Francis Marion at UNC Pembroke	L 3-1 W 3-0	9/8 9/9	\$ Barry \$ West Georgia	W 3-1 W 3-0	8/30	* vs. Milligan * vs. Pfeiffer	W 3-0 W 3-0	! PBC	Tournament (Spartanburg A South Regional (Miar	g, S.C.)
10/2	at Lander	W 3-1		\$ Tampa	L 3-0	8/25	* vs. NC Central	W 3-0		<b>C</b> (	. ,
10/3 10/7	at USC Spartanburg	L 3-0 L 3-0	9/10 9/15	\$ Florida Southern at North Alabama	W 3-1 L 3-0	9/4	* vs. Converse Georgia Southwestern	W 3-0 W 3-0	200	<b>94 (29-8, 12-2</b>	PBC)
10/9	at North Florida = vs. King College	L 3-0	9/16	vs. Lincoln Memorial	W 3-1	9/4 9/6	% vs. East Stroudsburg	W 3-0	8/27	! vs. Saginaw Valley St.	W 3-0
10/10	= vs. Newberry	W 3-1 L 3-0	9/22 9/23	at Augusta State at USC Aiken	W 3-1 W 3-0	9/7	% vs. New York Tech	W 3-0 W 3-0	8/28	! vs. Arkansas Tech ! vs. Missouri-St. Louis	W 3-0
	= at Wingate = vs. Bluefield	L 3-0 L 3-0	9/23	at North Florida	L 3-1	9/1	% vs. Bentley % at Bryant	W 3-0 W 3-2		! at Quincy	W 3-0
10/13	Augusta State	L 3-2	9/29	USC Spartanburg	W 3-0	9/13	\$ Tusculum	W 3-0	8/30 9/5	at Flagler	W 3-0 W 3-1
10/17 10/18	at USC Aiken Francis Marion	L 3-0 L 3-0	9/30 10/2	Lander Florida Tech	W 3-0 W 3-0	9/14	\$ Florida Southern \$ Catawba	W 3-1 W 3-1		# vs. Queens (NY) # vs. New York Tech	W 3-2
10/23	# vs. Fayetteville State	L 3-0	10/6	at Francis Marion	W 3-0		\$ Lewis	L 3-0	9/6	# vs. Bentley	W 3-0
10/24	# vs. Catawba # vs. Gardner-Webb	L 3-2 L 3-0	10/7 10/12	at UNC Pembroke at Tampa	W 3-0 W 3-2	9/20	<ul> <li>@ vs. West Georgia</li> <li>@ vs. Harding</li> </ul>	W 3-0 W 3-0	9/10	# vs. LIU-C.W. Post \$ Saint Leo	W 3-0 W 3-0
10/25	Lander	W 3-0	10/13	^ at Florida Southern	L 3-0	9/21	a vs. Incarnate Word	L 3-1		\$ Florida Southern	L 3-1
10/28 11/3	SCAD USC Aiken	L 3-0 L 3-1	10/14	^ vs. Rollins ^ vs. AU Rio Pedras	W 3-0 L 3-1	9/25	at St. Edward's at USC Aiken	L 3-0 W 3-0	9/11	\$ Florida Gulf Coast \$ Barry	W 3-1 L 3-1
11/6	USC Spartanburg	L 3-1	10/20	USC Aiken	W 3-0	9/27	USC Spartanburg	W 3-0	9/18	vs. Converse	W 3-0
11/8	UNC Pembroke	W 3-0	10/21 10/25	Augusta State North Florida	W 3-0 W 3-2	9/28 10/2	Lander North Florida	W 3-1 L 3-0	9/29	at Coker North Florida	W 3-0 L 3-1
11/10 11/12	at Newberry !! vs. USC Spartanburg	W 3-1 L 3-0	10/27	at Lander	W 3-0	10/2 10/4	at Francis Marion	W 3-0	10/1	at Augusta State	W 3-1 W 3-1
% - Ge	orgia Challenge (Valdosta lins Invitational (Winter P	a, Ga.)	10/28	at USC Spartanburg	L 3-2 W 3-0	10/5	at UNC Pembroke	W 3-0	10/2 10/5	at USC Aiken at UNC Pembroke	W 3-1 W 3-1
- Kale	igh Klassic (Savannah, G	a.)	11/3 11/4	UNC Pembroke Francis Marion	W 3-1	10/10 10/12	at Tampa ^ vs. Nova Southeastern	L 3-0 n W 3-0	10/8	USC Upstate	W 3-0
= - Wii	ngate Invitational (Wingat C Aiken Halloween Invita	teNC)	11/6	at Barry	L 3-0		^ at Florida Southern	L 3-0	10/9	Lander	W 3-0 W 3-1
# - 05 !! - PB	C Tournament (Florence,	S.C.)	11/10	! at UNC Pembroke ! vs. USC Aiken	W 3-0 W 3-0	10/16 10/19	at Augusta State Tampa	W 3-1 L 3-1	10/15 10/16	at Saint Leo at Tampa	L 3-1
1.9	99 (36-5, 11-3	PBC)	11/11	! vs. North Florida	L 3-1	10/20	Barry	L 3-0	10/18	at Eckerd	W 3-0
8/27	* vs. Seton Hill	W 3-0	11/16 11/17	& vs. USC Spartanburg & vs. North Florida	g W 3-1 L 3-0	10/25 10/26	at Lander at USC Spartanburg	W 3-0 W 3-1	10/22 10/23	UNC Pembroke Francis Marion	W 3-0 W 3-1
0/2/	* vs. Mercyhurst	W 3-0	* Mesa	State (Colo.) Invitation d Valley St. (Mich.) Inv	al .	11/1	UNC Pembroke	W 3-0	10/24	at Florida Southern	L 3-0 L 3-2
8/28	* vs. Shippensburg	W 3-0	\$ AAS	U Pirate Classic		11/2 11/6	Francis Marion at North Florida	W 3-0 L 3-1	10/27 10/29	at North Florida USC Aiken	L 3-2 W 3-0
9/3	* at California (Pa.) \$ Fayetteville State	W 3-1 W 3-0	^ Fla. S	Southern Invitational (La Tournament (Pembroke,	ikeland)	11/8	USC Aiken	W 3-0	10/30	Augusta State	W 3-0
	\$ Wingate	W 3-0		A South Regional (Tam		11/9	Augusta State	W 3-0	11/2 11/5	at Francis Marion at Lander	W 3-2 W 3-0
9/4	\$ Savannah State \$ Presbyterian	W 3-0 W 3-0		)1 (29-10, 11-3	<b>·</b> · · ·	11/15	! vs. Augusta State ! vs. USC Spartanburg	W 3-1 W 3-1	11/6	at USC Upstate	W 3-2
9/10	% vs. Mars Hill	W 3-0				11/16	! vs. North Florida	W 3-0	11/12	(a) UNC Pembroke	W 3-0
9/11	% vs. Saint Leo	W 3-0 W 3-0	8/24	* vs. Fort Valley State * vs. Valdosta State	W 3-0 W 3-1	11/22 * Catay	& vs. Florida Southern wba Invitational (Salisbu	L 3-0 rv. N.C.)	11/13	<ul> <li>Francis Marion</li> <li>North Florida</li> </ul>	W 3-0 L 3-1
	% vs. Lenoir-Rhyne % vs. Carson-Newman	W 3-0	8/25	* at West Georgia	L 3-1	% Brva	ant Invitational (Brvant, I	R.I.)	11/18	\$ vs. Florida Southern	L 3-0
9/17	^ vs. West Alabama	W 3-1	8/29	* vs. Converse Georgia Southwestern	W 3-0 W 3-0	@ St. I	U Invitational Edward's Classic (Austin	, Texas)	# C.W	cy Invitational (Quincy, I Post Invitational (Brookvill	u.) e, NY)
9/18	<ul> <li>^ vs. Montevallo</li> <li>^ vs. Florida Tech</li> </ul>	W 3-0 W 3-2	8/29 8/31	% at Texas Woman's	W 3-2	<sup>×</sup> Fla.	Southern Invitational (La Tournament (Jacksonvill	keland)	% AAS	SU Invitational	.,,
	^ vs. West Georgia	W 3-1		% vs. Central Oklahon	na L 3-0		A South Regional (Tam		\$ NCA	C Tournament A South Regional (Miam	i, Fla.)
9/24	at USC Aiken	W 3-0	9/1	% vs. SE Okla. State	W 3-0		0			5 ( **	, ,


BB

AASU has had seven straight 20-win seasons, dating back to 1999

## All-Time Records vs. Opponents

#### 2005 (22-12, 11-1 PBC)

8/26	@ vs. Western State	W 3-0 W 3-0
8/27	<ul> <li>(a) vs. Harding</li> <li>(a) vs. Ashland</li> </ul>	L 3-1
	at St. Mary's (Tex.)	L 3-2
8/30	Flagler	W 3-0
9/1	<pre># vs. Winona State # vs. Saginaw Valley St.</pre>	W 3-0 L 3-2
9/2	# vs. Saginaw Valley St.	W 3-1
	# vs. WiscParkside	W 3-0
9/3	# at Lewis	W 3-0
9/9	% Catawba	L 3-2
	% Florida Southern	L 0-3
9/10	% Lenoir-Rhyne	W 3-0
	% P.RRio Piedras	W 3-2
9/13	at Valdosta State	W 3-0 W 3-2 L 3-0
9/17	Tampa	L 3-0
9/18	West Georgia	W 3-0
9/23	Francis Marion	W 3-2
9/24	UNC Pembroke	W 3-0
9/30	USC Aiken	W 3-1 W 3-0 W 3-1
10/1	Augusta State	W 3-0
10/7	at Lander	W 3-1
10/8	at USC Upstate	W 3-2
10/14	at Barry	L 3-0
10/15	vs. Florida Tech	W 3-0
10/17	at Tampa	L 3-1
10/21	at Francis Marion	L 3-2
10/22	at UNC Pembroke	W 3-0 L 3-1
10/25	at Florida Southern	L 3-1
10/28	at Augusta State	W 3-0
10/29	at USC Aiken	W 3-2 W 3-1
11/4	USC Upstate	W 3-1
11/5	Lander	W 3-0
11/11 11/12	\$ vs. USC Aiken	W 3-0
$\bigcirc$ St N	\$ vs. Francis Marion Iary's Invitational (San A	L 3-0
# Lewis	Flyer Festival (Romeovi	lle III )
	U Invitational	me, m.)
\$ PBC	Fournament (Augusta, Ga	.)
		/



The Armstrong Atlantic State volleyball squad captured its first Peach Belt Conference regular season title in 2005, collecting an 11-1 record in the regular season.

## AASU All-Time Records vs. Opponents

Alabama-Huntsville	. 0-2
Alabama State	. 2-0
Albany State	. 5-0
Anderson	0.1
Angelo State	1-0
Arkansas Tech	2-0
Ashland	. <b>0</b> -1
Augusta State	. 32-13
Baptist	. 0-3
Barber Scotia	1-0
Barry Barton	1-0 1-0
Benedict	
Bentley	. 3-0
Bethune-Cookman	. 1-0
Bluefield	. 0-1
Brenau California (Pa.)	1-0
Cal State Chico	1-0
Cal State Dominguez Hills	. 0-0
Cal State Monterey Bay Campbell	. 0-0
Campbell	. 0-2
Carson-Newman	. 2-0
Catawba Central Oklahoma	. 3-3
Charleston Southern	0-2
Christian Brothers	1-0
Coker	3-5
Colorado Christian Colorado - Colorado Springs	. 1-0
Colorado - Colorado Springs	. 0-0
Columbia Converse	
East Carolina	0-1
East Stroudsburg	1-0
Eckerd	. 2-1
Elon	
Emory	2-2
Emporia State Erskine	2-0
Fayetteville State	1-1
Flagler Florida CC	. 9-1
Florida CC	. 2-2
Florida A&M	. 0-1
Florida Gulf Coast Florida International	0.1
Florida Southern	4-12
Florida Tech	. 4-4
Fort Lewis	. 0-0
Fort Valley State	
Francis Marion Gardner-Webb	. 17-19
Georgia Southern	0-18
Georgia Southwestern	4-0
Georgian Court	. 0-0
Grand Canyon Grand Valley State	. 0-0
Grand Valley State	. 0-1
Greenville ČC Harding	2-0
Hillsdale	
High Point	. 1-0
Incarnate Word	. 0-1
Jacksonville	. 0-7
Jacksonville State	0-1
King College LaGrange	3-0
Lake Superior State	1-0
Lander	. 17-0
Lee	. 1-0
Lenoir-Rhyne	
Lewis	. 1-2

Lincoln Memorial       1-0         LIU - Brooklyn       0-1         LIU - C.W. Post       1-0         Mars Hill       2-0         Mercyhurst       1-0         Mess State       1-0         Millsaps       1-0         Millsaps       1-0         Millsaps       1-0         Millsaps       1-0         Mississippi College       0-1         Missouri - St Louis       1-0         Montevallo       1-0         Montana State - Billings       0-0         Mont Alabama       0-5         North Carolina A&T       0-1         North Carolina A&T       0-1         North Florida       2-27         North West Nazarene       0-0         Nova Southeastern       2-0         North Carolina Central       4-0         Nova Southeastern       2-0         Oglethorpe       2-0         Paim Beach Atlantic       2-1         Prefifer       1-0         Piedmont       1-0         Queens (NY)       1-0         Queens (NY)       1-0         Quincy       1-0         Saginaw Valley State       3-0 <t< th=""><th></th></t<>	
LIU - C.W. Post       1-0         Mars Hill       2-0         Mercer       0-2         Mercyhurst       1-0         Milligan       1-0         Milligan       1-0         Milligan       1-0         Millisaps       1-0         Mississippi College       0-1         Mississippi College       0-1         Mississippi College       0-1         Montana State - Billings       0-0         Montevallo       1-0         Mount Olive       1-0         Newberry       4-0         New York Tech       2-0         North Alabama       0-5         North Carolina A&T       0-1         North Southeastern       2-0         North Plorida       2-27         Northwest Nazarene       0-0         Nova Southeastern       2-0         Paine       3-2         Palm Beach Atlantic       2-1         Presbyterian       3-2         Puerto Rico-Rio Pedras       1-0         Queens (NY)       1-0         Quincy       1-0         St. Andrews       0-1         St. Mary's (Texas)       0-1         <	Lincoln Memorial 1-0
LIU - C.W. Post       1-0         Mars Hill       2-0         Mercer       0-2         Mercyhurst       1-0         Milligan       1-0         Milligan       1-0         Milligan       1-0         Millisaps       1-0         Mississippi College       0-1         Mississippi College       0-1         Mississippi College       0-1         Montana State - Billings       0-0         Montevallo       1-0         Mount Olive       1-0         Newberry       4-0         New York Tech       2-0         North Alabama       0-5         North Carolina A&T       0-1         North Southeastern       2-0         North Plorida       2-27         Northwest Nazarene       0-0         Nova Southeastern       2-0         Paine       3-2         Palm Beach Atlantic       2-1         Presbyterian       3-2         Puerto Rico-Rio Pedras       1-0         Queens (NY)       1-0         Quincy       1-0         St. Andrews       0-1         St. Mary's (Texas)       0-1         <	LIU - Brooklyn 0-1
Mercer         0-2           Mercyhurst         1-0           Mesa State         1-0           Milligan         1-0           Minnesota State Mankato         1-0           Mississippi College         0-1           Mississippi College         0-1           Mississippi Univ. for Women         0-1           Missouri - St. Louis         1-0           Montana State - Billings         0-0           Montevallo         1-0           Mount Olive         1-0           Newberry         4-0           New York Tech         2-0           North Carolina A&T         0-1           North Carolina Central         4-0           North Florida         2-27           North Southeastern         2-0           Paine         3-8           Palm Beach Atlantic         2-1           Preiffer         1-0           Piedmont         1-0           Queens (NY)         1-0           Quincy         1-0           Queens (NY)         1-0           Quincy         1-0           St Andrews         0-1           St Andrews         0-1           St Mary's (Texas)	LIU - C.W. Post 1-0
Mercyhurst       1-0         Milligan       1-0         Milligaps       1-0         Millisaps       1-0         Mississippi College       0-1         Mississippi Univ, for Women       0-1         Montevallo       1-0         Montevallo       1-0         Mout Olive       1-0         Newberry       4.0         New York Tech       2-0         North Carolina A&T       0-1         North Carolina Central       4-0         North Subtorpe       2-0         Qalthorpe       2-0         Palme       3-8         Palm Beach Atlantic       2-1         Pfeiffer       1-0         Quincy       1-0         Quincy       1-0         Radford       0-1         Rollins <td></td>	
Mesa State       1-0         Milligan       1-0         Millsaps       1-0         Minnesota State Mankato       1-0         Mississippi Univ. for Women       0-1         Mississippi Univ. for Women       0-1         Mississippi Univ. for Women       0-1         Mississippi Univ. for Women       0-0         Montana State - Billings       0-0         Montevallo       1-0         Mount Olive       1-0         North Carolina A&T       0-1         North Carolina Central       4-0         North Carolina Central       4-0         North Florida       2-27         North Southeastern       2-0         Oglethorpe       2-0         Paine       3-2         Puerto Rico-Rio Pedras       1-0         Piedmont       1-0         Presbyterian       3-2         Puerto Rico-Rio Pedras       1-0         Quiency       1-0         Quincy       1-0         Radford       0-1         St. Andrews       0-1         St. Marey's (Texas)       0-1         St. Mary's (Texas)       0-1         St. Mary's (Texas)       0-1 <tr< td=""><td></td></tr<>	
Milligan       1-0         Millisaps       1-0         Minnesota State Mankato       1-0         Mississippi College       0-1         Mississippi Univ. for Women       0-1         Mississippi Univ. for Women       0-1         Missouri - St. Louis       1-0         Montana State - Billings       0-0         Montevallo       1-0         Newn State - Billings       0-0         Montevallo       1-0         Newberry       4-0         New York Tech       2-0         North Carolina A&T       0-1         North Carolina A&T       0-1         North Carolina Central       4-0         Nova Southeastern       2-0         Oglethorpe       2-0         Paim Beach Atlantic       2-1         Pfeiffer       1-0         Piedmont       1-0         Quincy       1-0         Resoluth Rise       1-0         Resoluth Rise       1-0 <tr< td=""><td>Mercynuist</td></tr<>	Mercynuist
Millsaps       1-0         Minnesota State Mankato       1-0         Mississippi College       0-1         Mississippi Univ. for Women       0-1         Mississippi Univ. for Women       0-1         Mississippi Univ. for Women       0-1         Montevallo       1-0         Montevallo       1-0         Montevallo       1-0         Newberry       4.0         New York Tech       2-0         North Carolina A&T       0-1         North Carolina Central       4-0         North Carolina Central       4-0         North Plorida       2-27         Northwest Nazarene       0-0         Nova Southeastern       2-0         Oglethorpe       2-0         Paine       3-8         Palm Beach Atlantic       2-1         Pfeiffer       1-0         Presbyterian       3-2         Puetto Rico-Rio Pedras       1-0         Queens (NY)       1-0         Quincy       1-0         Radford       0-1         Rollins       3-2         Saginaw Valley State       3-0         St Andrews       0-1         St. Andrews	
Minnesota State Mankato       1-0         Mississippi College       0-1         Mississippi Univ. for Women       0-1         Mississippi Univ. for Women       0-1         Mississippi Univ. for Women       0-0         Montana State - Billings       0-0         Montevallo       1-0         Mount Olive       1-0         Newberry       4-0         New York Tech       2-0         North Alabama       0-5         North Carolina A&T       0-1         North Carolina Central       4-0         North Stararene       0-0         Nova Southeastern       2-0         Oglethorpe       2-0         Paine       3-8         Palm Beach Atlantic       2-1         Preiffer       1-0         Piedmont       1-0         Piedmont       1-0         Queens (NY)       1-0         Radford       0-1         Rollins       3-2         Puerto Rico-Rio Pedras       1-0         Queens (NY)       1-0         Radford       0-1         St. Andrews       0-1         St. Mary's (Texas)       0-1         St. Mary's (Texas)	Millsaps 1-0
Mississispip College0-1Mississispi Univ. for Women0-1Missouri - St. Louis1-0Montana State - Billings0-0Montevallo1-0Mount Olive1-0Newberry4-0New York Tech2-0North Carolina A&T0-1North Carolina A&T0-1North Carolina Central4-0North Florida2-27NorthWest Nazarene0-0Nova Southeastern2-0Oglethorpe2-0Paine3-8Palm Beach Atlantic2-1Pfeiffer1-0Piedmont1-0Presbyterian3-2Queens (NY)1-0Quincy1-0Radford0-1St. Andrews0-1St. Andrews0-1St. Andrews0-1St. Andrews0-1St. Mary's (Texas)0-1Savannah Coll. A&D12-7Savannah Coll. A&	Minnesota State Mankato 1-0
Missouri - St. Louis       1-0         Montana State - Billings       0-0         Montevallo       1-0         Newberry       4-0         Newberry       4-0         Newberry       4-0         New York Tech       2-0         North Alabama       0-5         North Carolina A&T       0-1         North Carolina Central       4-0         North Florida       2-27         Northwest Nazarene       0-0         Nova Southeastern       2-0         Oglethorpe       2-20         Paine       3-8         Palm Beach Atlantic       2-1         Pfeiffer       1-0         Piedmont       1-0         Puerto Rico-Rio Pedras       1-0         Quincy       1-0         Quincy       1-0         Radford       0-1         Rollins       3-2         Saginaw Valley State       3-0         St. Andrews       0-1         St. Augustine's       0-1         <	Mississippi College 0-1
Montana State - Billings0-0Montevallo1-0Mount Olive1-0Newberry4-0New York Tech2-0North Alabama0-5North Carolina A&T0-1North Carolina A&T0-1North Carolina A&T0-0North Florida2-27Northwest Nazarene0-0Oglethorpe2-0Paine3-8Palm Beach Atlantic2-1Pfeiffer1-0Piedmont1-0Presbyterian3-2Puerto Rico-Rio Pedras1-0Quincy1-0Quincy1-0Rafford0-1St. Andrews0-1St. Andrews0-1St. Augustine's1-0St. Andrews0-1St. Augustine's1-0St. Hary's (Texas)0-1St. Mary's (Texas)0-1Suit Leo6-1Savannah State24-4Seton Hill1-0Shippensburg1-0Shippensburg1-0Sutheastern Oklahoma State1-0Tory State1-0Tusculum1-1UC Charlotte0-1UNC Asheville0-2UNC Charlotte0-1UNC Asheville0-2UNC Charlotte0-1UNC State1-0West Alabama1-0West Georgia8-2Western Washington0-0West Georgia8-2Western State2-0Western Was	Mississippi Univ. for Women 0-1
Montevallo       1-0         Mount Olive       1-0         Newberry       4-0         New York Tech       2-0         North Alabama       0-5         North Carolina A&T       0-1         North Carolina Central       4-0         North Florida       2-27         Northwest Nazarene       0-0         Nova Southeastern       2-0         Oglethorpe       2-0         Paine       3-8         Palm Beach Atlantic       2-1         Presbyterian       3-2         Puerto Rico-Rio Pedras       1-0         Quincy       1-0         Quincy       1-0         Radford       0-1         Rollins       3-2         Saginaw Valley State       3-0         St. Andrews       0-1         St. Advard's       0-1         St. Mary's (Texas)       0-1	Missouri - St. Louis 1-0
Mount Olive       1-0         Newberry       4-0         Newberry       4-0         New York Tech       2-0         North Alabama       0-5         North Carolina A&T       0-1         North Carolina Central       4-0         North Florida       2-27         Northwest Nazarene       0-0         Nova Southeastern       2-0         Oglethorpe       2-20         Paine       3-8         Palm Beach Atlantic       2-1         Pfeiffer       1-0         Piedmont       1-0         Queens (NY)       1-0         Quincy       1-0         Quincy       1-0         Radford       0-1         Rollins       3-2         Saginaw Valley State       3-0         St. Andrews       0-1         St. Advarews       0-1         St. Andrews       0-1         St. Andrews       0-1         St. Mary's (Texas)       0-1         St. Mary's (Texas)       0-1         St. Mary's (Texas)       0-1         Saint Leo       6-1         Savannah Coll. A&D       12-7         Savannah State <td></td>	
Newberry       4-0         New York Tech       2-0         North Alabama       0-5         North Carolina A&T       0-1         North Carolina Central       4-0         North Florida       2-27         Northwest Nazarene       0-0         Nova Southeastern       2-0         Oglethorpe       2-0         Paine       3-8         Palm Beach Atlantic       2-1         Preidmont       1-0         Presbyterian       3-2         Puetro Rico-Rio Pedras       1-0         Queens (NY)       1-0         Quincy       1-0         Radford       0-1         Rollins       3-2         Saginaw Valley State       3-0         St. Augustine's       1-0         St. Augustine's       0-1         St. Mary's (Texas)       0-1         Saint Leo       6-1         Savannah Coll. A&D       12-7         Savannah Coll. A&D       1-0         Suitpensburg       1-0         Shippensburg       1-0         Shippensburg       1-0         Suitheastern Oklahoma State       1-0         Tusculum       1-1 <td>Mount Olive</td>	Mount Olive
New York Tech       2-0         North Alabama       0-5         North Carolina A&T       0-1         North Carolina Central       4-0         North Florida       2-27         Northwest Nazarene       0-0         Nova Southeastern       2-0         Oglethorpe       2-0         Paine       3-8         Palm Beach Atlantic       2-1         Preiffer       1-0         Piedmont       1-0         Presbyterian       3-2         Puerto Rico-Rio Pedras       1-0         Quincy       1-0         Quincy       1-0         Radford       0-1         Rollins       3-2         Saginaw Valley State       3-0         St. Andrews       0-1         St. Augustine's       1-0         St. Mary's (Texas)       0-1         Saint Leo       6-1         Savannah Coll. A&D       12-7         Savannah State       24-4         Seton Hill       1-0         Shippensburg       1-0         Shippensburg       1-0         Shippensburg       1-0         North Asheville       0-2         UN	
North Alabama       0-5         North Carolina A&T       0-1         North Florida       2-27         North West Nazarene       0-0         Nova Southeastern       2-0         Oglethorpe       2-0         Paime       3-8         Palm Beach Atlantic       2-1         Pfeiffer       1-0         Piedmont       1-0         Presbyterian       3-2         Puerto Rico-Rio Pedras       1-0         Queens (NY)       1-0         Quincy       1-0         Radford       0-1         Rollins       3-2         Saginaw Valley State       3-0         St. Andrews       0-1         St. Augustine's       1-0         St. Augustine's       0-1         Sayannah Coll, A&D       12-7         Savannah State       24-4         Seton Hill       1-0         Shippensburg       1-0         Shippensburg       1-0         Shippensburg       1-0         Shippensburg       1-0         North Asheville       0-2         UNC Charlotte       0-1         UNC Asheville       0-2         UNC C	New York Tech
North Carolina A&T       0-1         North Carolina Central       4-0         North Florida       2-27         Northwest Nazarene       0-0         Nova Southeastern       2-0         Oglethorpe       2-0         Paine       3-8         Palm Beach Atlantic       2-1         Pfeiffer       1-0         Piedmont       1-0         Presbyterian       3-2         Puerto Rico-Rio Pedras       1-0         Queens (NY)       1-0         Quincy       1-0         Radford       0-1         Rollins       3-2         Saginaw Valley State       3-0         St. Andrews       0-1         St. Augustine's       1-0         St. Augustine's       0-1         St. Mary's (Texas)       0-1         St. Mary's (Texas)       0-1         St. Mary's (Texas)       0-1         St. Mary's (Texas)       0-1         Stain Leo       6-1         Savannah State       24-4         Seton Hill       1-0         Shippensburg       1-0         Suppery Rock       1-0         Tampa       1-10	North Alabama 0-5
North Carolina Central       4-0         North Florida       2-27         Northwest Nazarene       0-0         Nova Southeastern       2-0         Oglethorpe       2-0         Paine       3-8         Palm Beach Atlantic       2-1         Preidmont       1-0         Presbyterian       3-2         Puerto Rico-Rio Pedras       1-0         Queens (NY)       1-0         Quincy       1-0         Radford       0-1         Rollins       3-2         Saginaw Valley State       3-0         St. Andrews       0-1         St. Andrews       0-1         St. Augustine's       0-1         St. Mary's (Texas)       0-1         St. Mary's (Texas)       0-1         St. Mary's (Texas)       0-1         Savannah State       24-4         Seton Hill       1-0         Shippensburg       1-0         Shippensburg       1-0         Shippensburg       1-0         Sutheastern Oklahoma State       1-0         Tampa       1-10         Texas Woman's       1-0         Tory State       1-0	North Carolina A&T 0-1
Northwest Nazarene         0-0           Nova Southeastern         2-0           Oglethorpe         2-0           Paine         3-8           Palm Beach Atlantic         2-1           Pfeiffer         1-0           Piedmont         1-0           Presbyterian         3-2           Puerto Rico-Rio Pedras         1-0           Queens (NY)         1-0           Quincy         1-0           Radford         0-1           Rollins         3-2           Saginaw Valley State         3-0           St. Andrews         0-1           St. Augustine's         0-1           St. Augustine's         0-1           St. Mary's (Texas)         0-1           St. Mary's (Texas)         0-1           St. Mary's (Texas)         0-1           Savannah Coll. A&D         12-7           Savannah State         24-4           Seton Hill         1-0           Shippensburg         1-0           Shippensburg         1-0           Shippensburg         1-0           Troy State         1-0           Troy State         1-0           UNC Asheville         0-2	North Carolina Central 4-0
Nova Southeastern       2-0         Oglethorpe       2-0         Paine       3-8         Palm Beach Atlantic       2-1         Pfeiffer       1-0         Piedmont       1-0         Presbyterian       3-2         Puerto Rico-Rio Pedras       1-0         Queens (NY)       1-0         Quincy       1-0         Radford       0-1         Rollins       3-2         Saginaw Valley State       3-0         St. Andrews       0-1         St. Adarews       0-1         St. Adarews       0-1         St. Adarews       0-1         St. Edward's       0-1         St. Mary's (Texas)       0-1         St. Mary's (Texas)       0-1         Savannah Coll. A&D       12-7         Savannah State       24-4         Seton Hill       1-0         Shippensburg       1-0         Shippensburg       1-0         Shippensburg       1-0         Toy State       1-0         Toy State       1-0         UNC Charlotte       0-1         UNC Asheville       0-2         UNC Wilmington       <	North Florida
Oglethorpe       2-0         Paine       3-8         Palm Beach Atlantic       2-1         Preidmont       1-0         Presbyterian       3-2         Puerto Rico-Rio Pedras       1-0         Queens (NY)       1-0         Quincy       1-0         Radford       0-1         Rollins       3-2         Saginaw Valley State       3-0         St. Andrews       0-1         St. Augustine's       1-0         St. Augustine's       1-0         St. Augustine's       0-1         St. Augustine's       0-1         St. Augustine's       0-1         St. Augustine's       0-1         St. Mary's (Texas)       0-1         Saint Leo       6-1         Savannah Coll. A&D       12-7         Savannah State       24-4         Seton Hill       1-0         Shippensburg       1-0         Shippeny Rock       1-0         Southeastern Oklahoma State       1-0         Tampa       1-10         Texas Woman's       1-0         Tory State       1-0         UNC Charlotte       0-1         U	Northwest Nazarene
Paine       3-8         Palm Beach Atlantic       2-1         Pfeiffer       1-0         Piedmont       1-0         Presbyterian       3-2         Puerto Rico-Rio Pedras       1-0         Queens (NY)       1-0         Quincy       1-0         Radford       0-1         Rollins       3-2         Saginaw Valley State       3-0         St. Andrews       0-1         St. Augustine's       0-1         St. Augustine's       0-1         St. Augustine's       0-1         St. Augustine's       0-1         St. Mary's (Texas)       0-1         St. Mary's (Texas)       0-1         Saint Leo       6-1         Savannah Coll. A&D       12-7         Savannah State       24-4         Seton Hill       1-0         Shippensburg       1-0         Slippery Rock       1-0         Tampa       1-10         Texas Woman's       1-0         Toy State       1-0         Tusculum       1-1         UC Davis       1-0         UNC Asheville       0-2         UNC Charlotte <td< td=""><td>Oglethorpe 2-0</td></td<>	Oglethorpe 2-0
Pfeiffer       1-0         Piedmont       1-0         Presbyterian       3-2         Puerto Rico-Rio Pedras       1-0         Queens (NY)       1-0         Quincy       1-0         Radford       0-1         Rollins       3-2         Saginaw Valley State       3-0         St. Andrews       0-1         St. Augustine's       0-1         St. Augustine's       0-1         St. Augustine's       0-1         St. Augustine's       0-1         St. Mary's (Texas)       0-1         Saint Leo       6-1         Savannah State       24-4         Seton Hill       1-0         Shippensburg       1-0         Shippensburg       1-0         Southeastern Oklahoma State       1-0         Troy State       1-0         Troy State       1-0         UNC Asheville       0-2         UNC Charlotte       0-1         UNC Wilmington       0-1         USC Aiken       21-17         USC Upstate       19-20         Valdosta State       6-5         Voorhees       4-0         West Georgia </td <td>Paine 3-8</td>	Paine 3-8
Pfeiffer       1-0         Piedmont       1-0         Presbyterian       3-2         Puerto Rico-Rio Pedras       1-0         Queens (NY)       1-0         Quincy       1-0         Radford       0-1         Rollins       3-2         Saginaw Valley State       3-0         St. Andrews       0-1         St. Augustine's       0-1         St. Augustine's       0-1         St. Augustine's       0-1         St. Augustine's       0-1         St. Mary's (Texas)       0-1         Saint Leo       6-1         Savannah State       24-4         Seton Hill       1-0         Shippensburg       1-0         Shippensburg       1-0         Southeastern Oklahoma State       1-0         Troy State       1-0         Troy State       1-0         UNC Asheville       0-2         UNC Charlotte       0-1         UNC Wilmington       0-1         USC Aiken       21-17         USC Upstate       19-20         Valdosta State       6-5         Voorhees       4-0         West Georgia </td <td>Palm Beach Atlantic</td>	Palm Beach Atlantic
Presbyterian       3-2         Puerto Rico-Rio Pedras       1-0         Queens (NY)       1-0         Quincy       1-0         Radford       0-1         Rollins       3-2         Saginaw Valley State       3-0         St. Andrews       0-1         St. Augustine's       1-0         St. Augustine's       0-1         St. Adrews       0-1         St. Augustine's       0-1         St. Augustine's       0-1         St. Augustine's       0-1         St. Mary's (Texas)       0-1         Saint Leo       6-1         Savannah Coll. A&D       12-7         Savannah State       24-4         Seton Hill       1-0         Shippensburg       1-0         Slippery Rock       1-0         Southeastern Oklahoma State       1-0         Toy State       1-0         Tusculum       1-1         UC Davis       1-0         UNC Asheville       0-2	Pfeiffer 1-0
Queens (NY)       1-0         Quincy       1-0         Radford       0-1         Rollins       3-2         Saginaw Valley State       3-0         St. Andrews       0-1         St. Augustine's       1-0         St. Audrews       0-1         St. Augustine's       0-1         St. Audrews       0-1         St. Augustine's       0-1         St. Mary's (Texas)       0-1         St. Mary's (Texas)       0-1         Savannah Coll. A&D       12-7         Savannah State       24-4         Seton Hill       1-0         Shippensburg       1-0         Slippery Rock       1-0         Southeastern Oklahoma State       1-0         Troy State       1-0         Troy State       1-0         Tusculum       1-1         UC Davis       1-0         UNC Asheville       0-2         UNC Charlotte       0-1         UNC Pembroke       23-8         UNC Wilmington       0-1         USC Upstate       19-20         Valdosta State       6-5         Voorhees       4-0         West Alaba	Piedmont 1-0
Queens (NY)       1-0         Quincy       1-0         Radford       0-1         Rollins       3-2         Saginaw Valley State       3-0         St. Andrews       0-1         St. Augustine's       1-0         St. Audrews       0-1         St. Augustine's       0-1         St. Audrews       0-1         St. Augustine's       0-1         St. Mary's (Texas)       0-1         St. Mary's (Texas)       0-1         Savannah Coll. A&D       12-7         Savannah State       24-4         Seton Hill       1-0         Shippensburg       1-0         Slippery Rock       1-0         Southeastern Oklahoma State       1-0         Troy State       1-0         Troy State       1-0         Tusculum       1-1         UC Davis       1-0         UNC Asheville       0-2         UNC Charlotte       0-1         UNC Pembroke       23-8         UNC Wilmington       0-1         USC Upstate       19-20         Valdosta State       6-5         Voorhees       4-0         West Alaba	Presbyterian 3-2
Quincy       1-0         Radford       0-1         Rollins       3-2         Saginaw Valley State       3-0         Sat Andrews       0-1         St. Mary's (Texas)       0-1         Saint Leo       6-1         Savannah Coll. A&D       12-7         Savannah State       24-4         Seton Hill       1-0         Shippensburg       1-0         Slippery Rock       1-0         Southeastern Oklahoma State       1-0         Tampa       1-10         Texas Woman's       1-0         Toy State       1-0         Tusculum       1-1         UC Davis       1-0         UNC Asheville       0-2         UNC Charlotte       0-1         UNC Pembroke       23-8         UNC Wilmington       0-1         USC Miken       21-17         USC Upstate       6-5         Voorhees       4-0         West Georgia       8-2         West Georgia       8-2	Puerto Rico-Rio Pedras 1-0
Radford       0-1         Rollins       3-2         Saginaw Valley State       3-0         St. Andrews       0-1         St. Andrews       0-1         St. Augustine's       1-0         St. Hard's       0-1         St. Mary's (Texas)       0-1         Saint Leo       6-1         Savannah Coll. A&D       12-7         Savannah State       24-4         Seton Hill       1-0         Shippensburg       1-0         Slippery Rock       1-0         Southeastern Oklahoma State       1-0         Troy State       1-0         Troy State       1-0         UNC Asheville       0-2         UNC Charlotte       0-1         UNC Wilmington       0-1         USC Aiken       21-17         USC Upstate       19-20         Valdosta State       6-5         Voorhees       4-0         West Georgia       8-2         Western State       2-0         Western State       0-1         Wingate       1-1         Winona State       0-1         Wingate       1-1         Winona State	Queens (NY) 1-0
Rollins       3-2         Saginaw Valley State       3-0         St. Andrews       0-1         St. Augustine's       1-0         St. Augustine's       0-1         St. Augustine's       0-1         St. Augustine's       0-1         St. Edward's       0-1         St. Mary's (Texas)       0-1         Saint Leo       6-1         Savannah Coll. A&D       12-7         Savannah State       24-4         Seton Hill       1-0         Shippensburg       1-0         Shippery Rock       1-0         Southeastern Oklahoma State       1-0         Tampa       1-10         Texas Woman's       1-0         Tusculum       1-1         UC Davis       1-0         UNC Asheville       0-2         UNC Charlotte       0-1         UNC Pembroke       23-8         UNC Wilmington       0-1         USC Aiken       21-17         USC Aiken       21-17         USC Lipstate       19-20         Valdosta State       6-5         Voorhees       4-0         West Georgia       8-2         West	
Saginaw Valley State       3-0         St. Andrews       0-1         St. Augustine's       1-0         St. Edward's       0-1         St. Edward's       0-1         St. Edward's       0-1         St. Edward's       0-1         St. Mary's (Texas)       0-1         St. Mary's (Texas)       0-1         St. Mary's (Texas)       0-1         Saint Leo       6-1         Savannah Coll. A&D       12-7         Savannah State       24-4         Seton Hill       1-0         Shippensburg       1-0         Slippery Rock       1-0         Southeastern Oklahoma State       1-0         Troy State       1-0         Tusculum       1-1         UC Davis       1-0         UNC Asheville       0-2         UNC Charlotte       0-1         UNC Pembroke       23-8         UNC Wilmington       0-1         USC Upstate       19-20         Valdosta State       6-5         Voorhees       4-0         West Georgia       8-2         West Georgia       8-2         West Georgia       8-2	Rollins 3-2
St. Edward's       0-1         St. Mary's (Texas)       0-1         Saint Leo       6-1         Savannah Coll. A&D       12-7         Savannah State       24-4         Seton Hill       1-0         Shippensburg       1-0         Slippery Rock       1-0         Southeastern Oklahoma State       1-0         Tampa       1-10         Texas Woman's       1-0         Troy State       1-0         Tusculum       1-1         UC Davis       1-0         UNC Asheville       0-2         UNC Charlotte       0-1         UNC Wilmington       0-1         USC Aiken       21-17         USC Upstate       19-20         Valdosta State       6-5         Voorhees       4-0         West Alabama       1-0         West Georgia       8-2         Western State       2-0         Western State       0-1         Wingate       1-1         Winona State       0-1         Wingate       1-1         Winona State       0-1         Wingate       1-1         Winona State       0-1 <td>Saginaw Valley State</td>	Saginaw Valley State
St. Edward's       0-1         St. Mary's (Texas)       0-1         Saint Leo       6-1         Savannah Coll. A&D       12-7         Savannah State       24-4         Seton Hill       1-0         Shippensburg       1-0         Slippery Rock       1-0         Southeastern Oklahoma State       1-0         Tampa       1-10         Texas Woman's       1-0         Troy State       1-0         Tusculum       1-1         UC Davis       1-0         UNC Asheville       0-2         UNC Charlotte       0-1         UNC Wilmington       0-1         USC Aiken       21-17         USC Upstate       19-20         Valdosta State       6-5         Voorhees       4-0         West Alabama       1-0         West Georgia       8-2         Western State       2-0         Western State       0-1         Wingate       1-1         Winona State       0-1         Wingate       1-1         Winona State       0-1         Wingate       1-1         Winona State       0-1 <td>St. Andrews 0-1</td>	St. Andrews 0-1
St. Mary's (Texas)       0-1         Saint Leo       6-1         Savannah Coll. A&D       12-7         Savannah State       24-4         Seton Hill       1-0         Shippensburg       1-0         Slippery Rock       1-0         Southeastern Oklahoma State       1-0         Tampa       1-10         Texas Woman's       1-0         Troy State       1-0         Tusculum       1-1         UC Davis       1-0         UNC Asheville       0-2         UNC Charlotte       0-1         UNC Pembroke       23-8         UNC Wilmington       0-1         USC Aiken       21-17         USC Upstate       19-20         Valdosta State       6-5         Voorhees       4-0         West Georgia       8-2         Western State       2-0         Western State       0-1         Wingate       1-1         Winona State       0-1         Wingate       1-1         Winona State       0-1         Wingate       1-1         Winona State       0-1         Wingate       1-1	St. Augustine's 1-0
Savannah State       24-4         Seton Hill       1-0         Shippensburg       1-0         Slippery Rock       1-0         Southeastern Oklahoma State       1-0         Tampa       1-10         Texas Woman's       1-0         Troy State       1-0         Tusculum       1-1         UC Davis       1-0         UNC Asheville       0-2         UNC Charlotte       0-1         UNC Pembroke       23-8         UNC Wilmington       0-1         USC Upstate       19-20         Valdosta State       6-5         Voorhees       4-0         West Georgia       8-2         West Georgia       8-2         Western State       2-0         Western Washington       0-1         Wingate       1-1         Winona State       0-1         Winthrop       0-1         Winthrop       0-1         Wofford       1-0         Bold - 2006 Opponent       1-0	St. Edward's
Savannah State       24-4         Seton Hill       1-0         Shippensburg       1-0         Slippery Rock       1-0         Southeastern Oklahoma State       1-0         Tampa       1-10         Texas Woman's       1-0         Troy State       1-0         Tusculum       1-1         UC Davis       1-0         UNC Asheville       0-2         UNC Charlotte       0-1         UNC Pembroke       23-8         UNC Wilmington       0-1         USC Upstate       19-20         Valdosta State       6-5         Voorhees       4-0         West Georgia       8-2         West Georgia       8-2         Western State       2-0         Western Washington       0-1         Wingate       1-1         Winona State       0-1         Winthrop       0-1         Winthrop       0-1         Wofford       1-0         Bold - 2006 Opponent       1-0	St. Mary's (lexas) 0-1
Savannah State       24-4         Seton Hill       1-0         Shippensburg       1-0         Slippery Rock       1-0         Southeastern Oklahoma State       1-0         Tampa       1-10         Texas Woman's       1-0         Troy State       1-0         Tusculum       1-1         UC Davis       1-0         UNC Asheville       0-2         UNC Charlotte       0-1         UNC Pembroke       23-8         UNC Wilmington       0-1         USC Upstate       19-20         Valdosta State       6-5         Voorhees       4-0         West Georgia       8-2         West Georgia       8-2         Western State       2-0         Western Washington       0-1         Wingate       1-1         Winona State       0-1         Winthrop       0-1         Winthrop       0-1         Wofford       1-0         Bold - 2006 Opponent       1-0	Salint Leo 0-1 Savannah Coll $\Lambda \& D$ 12-7
Seton Hill       1-0         Shippensburg       1-0         Slippery Rock       1-0         Southeastern Oklahoma State       1-0         Tampa       1-10         Texas Woman's       1-0         Troy State       1-0         Tusculum       1-1         UC Davis       1-0         UNC Asheville       0-2         UNC Charlotte       0-1         USC Aiken       21-17         USC Upstate       19-20         Valdosta State       6-5         Voorhees       4-0         Wesleyan       4-0         West Alabama       1-0         Wingate       1-1         UNC State       0-1         Wingate       1-17         USC Upstate       0-1         West Alabama       1-0         West Georgia       8-2         Western State       2-0         Western Washington       0-1         Wingate       1-1         Winona State       0-1         Winthrop       0-1         Winthrop       0-1         Winthrop       0-1         Winthrop       0-1         W	Savannah State 24-4
Shippensburg       1-0         Slippery Rock       1-0         Southeastern Oklahoma State       1-0         Tampa       1-10         Texas Woman's       1-0         Troy State       1-0         Troy State       1-0         UNC Value       1-1         UC Davis       1-0         UNC Asheville       0-2         UNC Charlotte       0-1         UNC Pembroke       23-8         UNC Wilmington       0-1         USC Aiken       21-17         USC Upstate       19-20         Valdosta State       6-5         Voorhees       4-0         Wesleyan       4-0         West Alabama       1-0         Western State       2-0         Western State       0-1         Wingate       1-1         Winona State       0-1         Wingate       1-1         Winona State       0-1         Winthrop       0-1         Winthrop       0-1         Winthrop       0-1         Winthrop       1-1         Woford       1-0	
Slippery Rock       1-0         Southeastern Oklahoma State       1-0         Tampa       1-10         Texas Woman's       1-0         Troy State       1-0         Troy State       1-0         Uroy State       1-0         UNC Davis       1-1         UC Davis       1-0         UNC Asheville       0-2         UNC Charlotte       0-1         UNC Pembroke       23-8         UNC Wilmington       0-1         USC Aiken       21-17         USC Upstate       19-20         Valdosta State       6-5         Voorhees       4-0         Wesleyan       4-0         West Alabama       1-0         West Georgia       8-2         Western State       2-0         Western State       0-1         Wingate       1-1         Winona State       0-1         Winthrop       0-1         Winthrop       0-1         Winthrop       0-1         Winthrop       1-1         Winford       1-0         Bold - 2006 Opponent       1-0	Shippensburg 1-0
Tampa       1-10         Texas Woman's       1-0         Troy State       1-0         Tusculum       1-1         UC Davis       1-0         UNC Asheville       0-2         UNC Charlotte       0-1         UNC Pembroke       23-8         UNC Wilmington       0-1         USC Aiken       21-17         USC Upstate       19-20         Valdosta State       6-5         Voorhees       4-0         Wesleyan       4-0         West Georgia       8-2         Western State       2-0         Western State       0-1         Wingate       1-1         Winona State       0-1         Winthrop       0-1         Winthrop       0-1         Winthrop       0-1         Winthrop       1-1         Woford       1-0         Bold - 2006 Opponent       1-0	Slippery Rock 1-0
Texas Woman's       1-0         Troy State       1-0         Tusculum       1-1         UC Davis       1-0         UNC Asheville       0-2         UNC Charlotte       0-1         UNC Pembroke       23-8         UNC Wilmington       0-1         USC Aiken       21-17         USC Upstate       19-20         Valdosta State       6-5         Vorhees       4-0         Wesleyan       4-0         West Alabama       1-0         West Georgia       8-2         Western State       2-0         Western Washington       0-1         Wingate       1-1         Winona State       0-1         Winthrop       0-1         Winthrop       0-1         Wofford       1-0         Bold - 2006 Opponent       1-0	Southeastern Oklahoma State 1-0
Troy State       1-0         Tusculum       1-1         UC Davis       1-0         UNC Asheville       0-2         UNC Charlotte       0-1         UNC Pembroke       23-8         UNC Wilmington       0-1         USC Aiken       21-17         USC Upstate       19-20         Valdosta State       6-5         Voorhees       4-0         Wesleyan       4-0         West Alabama       1-0         West Georgia       8-2         Western State       2-0         Western Washington       0-1         Wingate       1-1         Winona State       0-1         Winthrop       0-1         Winthrop       0-1         Winthrop       0-1         Winthrop       1-1         Window	Iampa I-IU Tayaa Waman'a
Tusculum       1-1         UC Davis       1-0         UNC Asheville       0-2         UNC Charlotte       0-1         UNC Pembroke       23-8         UNC Wilmington       0-1         USC Aiken       21-17         USC Upstate       19-20         Valdosta State       6-5         Voorhees       4-0         Wesleyan       4-0         West Alabama       1-0         Western State       2-0         Western State       0-1         Wingate       1-1         Winona State       0-1         Winthrop       0-1         Winthrop       0-1         Winthrop       0-1         Winthrop       1-1         Winford       1-0         Bold - 2006 Opponent       1-0	
UC Davis       1-0         UNC Asheville       0-2         UNC Charlotte       0-1         UNC Pembroke       23-8         UNC Wilmington       0-1         USC Aiken       21-17         USC Upstate       19-20         Valdosta State       6-5         Voorhees       4-0         West Qeorgia       8-2         Western State       2-0         Western State       0-1         Wingate       1-1         Winona State       0-1         Winthrop       0-1         Winthrop       0-1         Winford       1-0         Bold - 2006 Opponent       1-0	
UNC Asheville       0-2         UNC Charlotte       0-1         UNC Pembroke       23-8         UNC Wilmington       0-1         USC Aiken       21-17         USC Upstate       19-20         Valdosta State       6-5         Voorhees       4-0         Wesleyan       4-0         West Georgia       8-2         Western State       2-0         Western State       0-1         Wingate       1-1         Winona State       0-1         Winthrop       0-1         Winthrop       0-1         Winford       1-1         Wofford       1-1	UC Davis 1-0
UNC Wilmington       0-1         USC Aiken       21-17         USC Upstate       19-20         Valdosta State       6-5         Voorhees       4-0         Wesleyan       4-0         West Alabama       1-0         West Georgia       8-2         Western State       2-0         Western Washington       0-0         Wheeling Jesuit       0-1         Wingate       1-1         Winona State       0-1         Winthrop       0-1         Wisconsin-Parkside       1-1         Wofford       1-0         Bold - 2006 Opponent       1-0	UNC Asheville 0-2
UNC Wilmington       0-1         USC Aiken       21-17         USC Upstate       19-20         Valdosta State       6-5         Voorhees       4-0         Wesleyan       4-0         West Alabama       1-0         West Georgia       8-2         Western State       2-0         Western Washington       0-0         Wheeling Jesuit       0-1         Wingate       1-1         Winona State       0-1         Winthrop       0-1         Wisconsin-Parkside       1-1         Wofford       1-0         Bold - 2006 Opponent       1-0	UNC Charlotte 0-1
USC Aiken       21-17         USC Upstate       19-20         Valdosta State       6-5         Voorhees       4-0         Wesleyan       4-0         West Alabama       1-0         West Georgia       8-2         Western State       2-0         Western Washington       0-0         Wheeling Jesuit       0-1         Winna State       0-1         Winthrop       0-1         Wisconsin-Parkside       1-1         Wofford       1-0         Bold - 2006 Opponent       1-0	UNC Pembroke 23-8
USC Upstate         19-20           Valdosta State         6-5           Voorhees         4-0           Wesleyan         4-0           West Alabama         1-0           West Georgia         8-2           Western State         2-0           Western Washington         0-0           Wheeling Jesuit         0-1           Wingate         1-1           Winona State         0-1           Winthrop         0-1           Wisconsin-Parkside         1-1           Wofford         1-0           Bold - 2006 Opponent         1-0	UNC Wilmington
Valdosta State6-5Voorhees4-0Wesleyan4-0West Alabama1-0West Georgia8-2Western State2-0Western Washington0-0Wheeling Jesuit0-1Wingate1-1Winona State0-1Winthrop0-1Wisconsin-Parkside1-1Wofford1-0Bold - 2006 Opponent	USC AIKEII
Voorhees4-0Wesleyan4-0West Alabama1-0West Georgia8-2Western State2-0Western Washington0-0Wheeling Jesuit0-1Wingate1-1Winona State0-1Winthrop0-1Wisconsin-Parkside1-1Wofford1-0Bold - 2006 Opponent	Valdosta State 6-5
Wesleyan       4-0         West Alabama       1-0         West Georgia       8-2         Western State       2-0         Western Washington       0-0         Wheeling Jesuit       0-1         Wingate       1-1         Winona State       0-1         Winthrop       0-1         Wisconsin-Parkside       1-1         Wofford       1-0         Bold - 2006 Opponent       1-0	
West Georgia8-2Western State2-0Western Washington0-0Wheeling Jesuit0-1Wingate1-1Winona State0-1Winthrop0-1Wisconsin-Parkside1-1Wofford1-0Bold - 2006 Opponent	
Western State         2-0           Western Washington         0-0           Wheeling Jesuit         0-1           Wingate         1-1           Winona State         0-1           Winthrop         0-1           Wisconsin-Parkside         1-1           Wofford         1-0           Bold - 2006 Opponent         1-0	West Ålabama 1-0
Western Washington       0-0         Wheeling Jesuit       0-1         Wingate       1-1         Winona State       0-1         Winthrop       0-1         Wisconsin-Parkside       1-1         Wofford       1-0         Bold - 2006 Opponent	West Georgia
Wheeling Jesuit         0-1           Wingate         1-1           Winona State         0-1           Winthrop         0-1           Wisconsin-Parkside         1-1           Wofford         1-0           Bold - 2006 Opponent         1-0	Western Washington 2-0
Wingate         1-1           Winona State         0-1           Winthrop         0-1           Wisconsin-Parkside         1-1           Wofford         1-0           Bold - 2006 Opponent         1-0	Wheeling Jesuit
Winona State         0-1           Winthrop         0-1           Wisconsin-Parkside         1-1           Wofford         1-0           Bold - 2006 Opponent         1-0	Wingate 1-1
Winthrop         0-1           Wisconsin-Parkside         1-1           Wofford         1-0           Bold - 2006 Opponent         1-0	
Wofford 1-0 Bold - 2006 Opponent	Winthrop0-1
Wofford 1-0 Bold - 2006 Opponent	Wisconsin-Parkside 1-1
	Wofford 1-0

AASU plays nine first-time opponents in 2006





## This Is Savannah

Historic Savannah, Georgia, is located on the Atlantic Coast, at the confluence of the Savannah River and the Atlantic Ocean. Throughout its history, there has been one adjective consistently used to describe Savannah: beautiful.

The reason? There's something about the unique beauty of Savannah that cannot be forgotten. Streets with canopies of mossladen trees are honored venues for scores of historic homes. The town squares that Savannah's founding father, James Oglethorpe, laid out as public meeting places are now treasured "pocket parks" located throughout the downtown area.

A renovated waterfront area serves as the hub for shopping and entertainment. Nearby sandy beaches draw streams of visitors with persistent cool breezes and the endless lure of the rolling sea. Finally, there's an indescribable - but readily

discernible - feeling in the air that pervades Savannah, a kind of "laid back" approach to the world, a "rootedness" that makes living or working in Savannah an experience second to none.

By way of affirmation, *Le Monde*, the leading French newspaper, called Savannah "the most beautiful city in North America."

Savannah has recently captured the imagination of a nation through its history and its appearance in several feature films, including "Glory," "Forrest Gump," "Something to Talk About," "Midnight In The Garden of Good and Evil" and the 2000 hit film "The Legend of Bagger Vance," starring Will Smith and



Matt Damon. Also, Savannah hosted the yachting events of the 1996 Summer Olympics and most recently served as the media home for the G-8 Summit. As a result, tourism has become one of the leading industries in the area.

Savannah hosts over six million tourists each year. Tourism impacts the Savannah area by more than \$634 million. The city boasts over 7,000 rooms and more than 100 restaurants as folks have learned that Savannah is more than just a convenient rest stop on the interstate to Florida.

The climate of Savannah features warm, and sometimes hot, weather for most of the year. There are seven months in which the average temperature is 70 degrees or higher. The lowest average high is in January at 60.3 degrees.

The population in Savannah is roughly 130,000 and Chatham County is the fifth most populous county in the state of Georgia.

Savannah also sits centrally located to some of the Southeast's finest beaches. Tybee Island, located less than 30 minutes from Armstrong Atlantic State's campus, offers six miles of unspoiled sands, tempting seafood and gracious accommodations. Resort areas such as Hilton Head, South Carolina, are less than one hour away and provide even more relaxing getaway options.

Whether it's the lure of historic settings, the friendliness of a Southern community or the beautiful climate of southeast Georgia, Savannah is the place for you.

## The AASU Athletic Department Wishes To Thank The Following For Their Support Of Pirate Athletics !





The Pirates attained their first-ever national ranking in 2000

## 2006 AASU Schedule



Date	Day	Opponent	Time
Aug. 24-26	ThursSat.	at 2006 Mountain Lion Invitational (Colorado Springs, C	<u>olo.)</u>
Aug. 24	Thurs.	vs. Fort Lewis	4:30 p.m.
Aug. 25	Fri.	vs. Georgian Court	9:00 a.m.
		at Colorado - Colorado Springs	8:15 p.m.
Aug. 26	Sat.	vs. Montana State - Billings	10:45 a.m.
C C		vs. Southeastern Oklahoma	5:30 p.m.
Aug. 28	Mon.	at Cal State Monterey Bay	7:00 p.m.
Aug. 29	Tues.	at Cal State Dominguez Hills	7:30 p.m.
Sept. 1-2	FriSat.	at 2006 Cactus Classic (Phoenix, Ariz.)	<u>^</u>
Sept. 1	Fri.	vs. Western Washington	4:00 p.m.
<sup>1</sup>		at Grand Canyon	7:00 p.m.
Sept. 2	Sat.	vs. Colorado - Colorado Springs	10:00 a.m.
•		vs. Northwest Nazarene	4:00 p.m.
Sept. 8-9	FriSat.	2006 AASU/Chatham Orthopaedic Volleyball Classic	•
Sept. 8	Fri.	Presbyterian	1:00 p.m.
•		Florida Southern	7:00 p.m.
Sept. 9	Sat.	Lenoir-Rhyne	1:00 p.m.
•		Татра	7:00 p.m.
Sept. 15	Fri.	at Augusta State *	7:00 p.m.
Sept. 16	Sat.	at USC Aiken *	4:00 p.m.
Sept. 22	Fri.	USC Upstate *	7:00 p.m.
Sept. 23	Sat.	Lander *	4:00 p.m.
Sept. 24	Sun.	at Florida Southern	2:00 p.m.
Sept. 29	Fri.	at UNC Pembroke *	7:00 p.m.
Sept. 30	Sat.	at Francis Marion *	4:00 p.m.
Oct. 6	Fri.	at Lander *	7:00 p.m.
Oct. 7	Sat.	at USC Upstate *	3:00 p.m.
Oct. 14	Sat.	at Flagler	9:00 a.m.
		at Florida Tech	4:00 p.m.
Oct. 15	Sun.	at Tampa	2:00 p.m.
Oct. 20	Fri.	USC Aiken *	7:00 p.m
Oct. 21	Sat.	Augusta State *	4:00 p.m.
Oct. 27	Fri.	Francis Marion *	7:00 p.m.
Oct. 28	Sat.	UNC Pembroke *	4:00 p.m.
Oct. 29	Sun.	Barry	3:00 p.m.
Nov. 3-4	FriSat.	at 2006 Peach Belt Conference Championships (Florence	
Nov. 9-11	ThursSat.	at NCAA Division II South Regional (Site TBA)	
Nov. 16-18	ThursSat.	at NCAA DII Elite Eight (Pensacola, Fla.)	
* denotes Peach B	elt Conference ma		

