Georgia Southern University Georgia Southern Commons

Armstrong Men's Basketball Team Archives

Armstrong Men's Basketball Archives

2001

2001 AASU Men's Basketball Guide

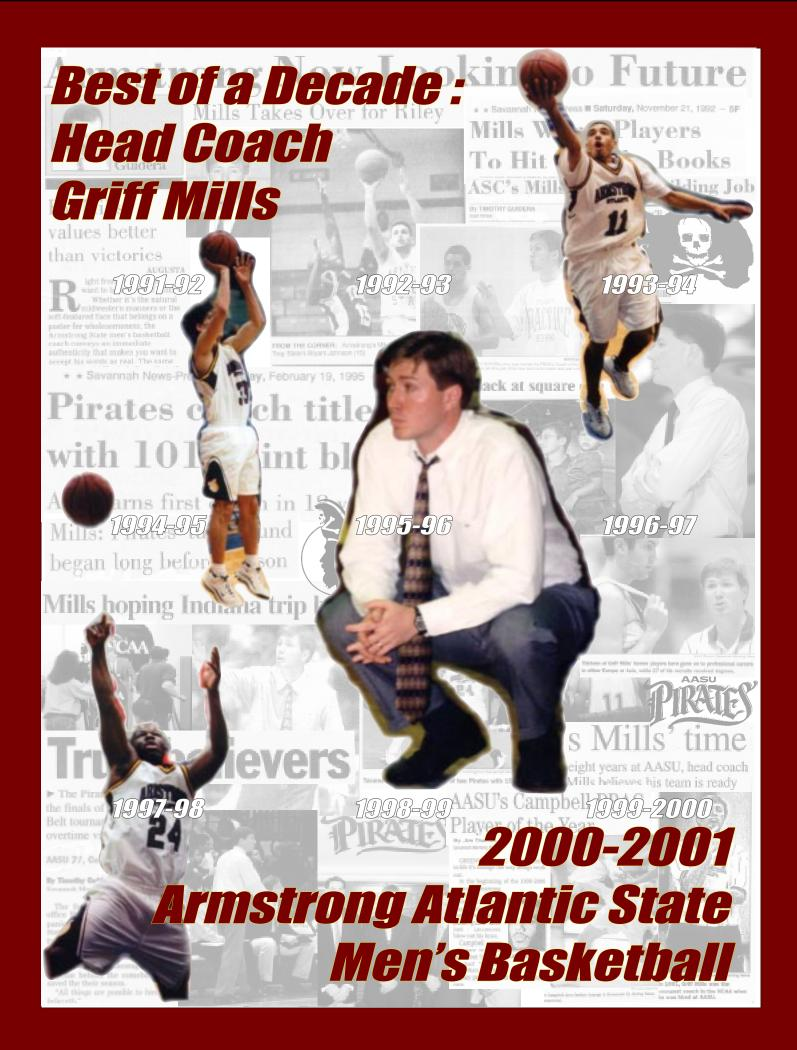
Armstrong State University

Follow this and additional works at: https://digitalcommons.georgiasouthern.edu/armstrong-basket-menteam

Recommended Citation

Armstrong State University, "2001 AASU Men's Basketball Guide" (2001). Armstrong Men's Basketball Team Archives. 32. https://digitalcommons.georgiasouthern.edu/armstrong-basket-men-team/32

This media guide is brought to you for free and open access by the Armstrong Men's Basketball Archives at Georgia Southern Commons. It has been accepted for inclusion in Armstrong Men's Basketball Team Archives by an authorized administrator of Georgia Southern Commons. For more information, please contact digitalcommons@georgiasouthern.edu.





2000-2001 Armstrong Atlantic State Pirates Men's Basketball Roster

No.	Name	Ht.	Wt.	CI.	Pos.	Hometown/Previous School
3	Justin Wood	6-0	165	Fr.	G	Midland, Mich. / Midland HS
5	Mick Jordan	5-9	165	Jr.	G	Sarasota, Fla. / Cardinal Mooney
10	Paul Reeves	6-1	185	Fr.	G	Savannah, Ga. / Windsor Forest HS
11	Robert Campbell	6-2	180	Sr.	G	Hinesville, Ga. / Bradwell Institute
13	Joel Lecoeuvre	5-11	175	Soph.	G	Suwanee, Ga. / North Gwinnett HS
23	Donta Humphries	5-10	190	Jr.	G	Statesboro, Ga. / Georgia Southern
24	Tavares Brown	6-3	210	Sr.	F	Savannah, Ga. / South Carolina State
25	Gabriel Bata	6-4	210	Soph.	F	Paris, France / Lycee Mas de Tesse Montpellier
30	Brian Hobbs	6-1	185	Soph.	G	Loganville, Ga. / Loganville HS
33	David Koncul	6-5	215	Jr.	F	Savannah, Ga. / Fork Union Academy
42	Bart Westgeest	6-9	235	Jr.	F	Wassenaar, The Netherlands / Wichita State
44	Greg Favors	6-5	240	Sr.	F	Pearson, Ga. / Otero JC
51	Cyrille Mainnemarre	6-10	220	Sr.	С	Aix-en-Provence, France / Univ. of Marseille
52	Conrad Hill	6-5	310	Soph.	F	Roswell, Ga. / Roswell HS

Head Coach: Griff Mills (Depauw, '88) *Assistant Coaches:* John Marhefka (Hiram, '93), Steve Ray (AASU, '00)



Contents

comonto	
2000-2001 Roster/Team Photo	IFC
2000-2001 Outlook	
Head Coach Griff Mills	
Assistant Coaches	
2000-2001 Player Profiles	
Administrative & Support Staff	
Armstrong Atlantic State University	
AASU Administration	
Athletic Department Staff	
Alumni Arena	
AASU Athletic Training	25
2000-2001 Opponents	
Disney's Division II TipOff Classic	
AASU Basketball Media Services	
1999-2000 Results/Statistics	
1999-2000 Game-By-Game Statistics	
Peach Belt Athletic Conference	34-37
AASU Records	
Honors	
The Ashley Dearing Cup	
All-Time Record/Results	
This Is Savannah	
Media Spot Chart	
L.	

Quick Facts

Location	
Founded	
Enrollment	
Nickname	
Colors	Maroon and Gold
Affiliation	NCAA Division II
Conference	Peach Belt
Home Gym	
Capacity	
President	
Athletic Director	Dr. Eddie Aenchbacher
Men's Basketball Head Coach	Griff Mills
Record at AASU	
Overall Coaching Record (Years)	
1999-2000 Overall Record	
1999-2000 PBC Record (Finish)	11-5 (2nd South)
Assistant Coaches	John Marhefka, Steve Ray

On The Cover

Head coach Griff Mills enters his 10th season at the helm of the AASU men's basketball program. With all five starters returning from last season's 16-13 squad that advanced to the Peach Belt Conference championship game, the 2000-2001 team has the opportunity to be the best of the decade for coach Mills.

Credits

The 2000-2001 Armstrong Atlantic State University media guide was published by the AASU Office of Sports Communications, Chad Jackson, director. The AASU men's basketball coaching staff (Griff Mills, John Marhefka and Steve Ray) also contributed to this publication.



AASU Athletic Department Phone Directory

Main Numbers Athletic Department	912-927-5336
Athletics FAX	912-921-5571
	912-921-5852
Administration	
Dr. Eddie Aenchbacher, A.D.	912-921-5854
Dr. Donald Anderson, Asst. A.D.	912-921-5863
George Bedwell, Facilities	912-921-5685
Chad Jackson, Sports Communications	912-961-3255
William Buckley, A.T.C.	912-927-5200
Dianne Lane, Athletic Secretary	912-921-5849
Coaching Staff	
Joe Roberts, Baseball	912-921-5686
Calvain Culberson, Asst. Baseball	912-921-5687
Griff Mills, Basketball (Men's)	912-921-5683
John Marhefka, Asst. Men's Basketball	912-921-5684
Steve Ray, Asst. Men's Basketball	912-921-7311
Roger Hodge, Basketball (Women's)	912-921-5861
Flori Willie, Asst. Women's Basketball	912-921-7310
Julie Long, Cross Country/Track	912-921-5841
Michael Butler, Men's Golf	912-921-5841
Simon Earnshaw, Tennis	912-921-5842
Marty McDaniel, Softball	912-921-2391
Alan Segal, Volleyball	912-921-3785
Janelle Torres, Asst. Volleyball	912-921-3786
Other Numbers	
Press Table (Basketball)	912-921-5473
	912-921-5572
AASU Training Room	912-921-5860
Sports Center Weight Room	912-921-5858





Pirates Looking For "Best Of

As head coach Griff Mills embarks on his 10th season at the helm of the Pirate men's basketball program, the pieces are in place to make the this season the "Best of the Decade" for Armstrong Atlantic State University.

Last season, the Pirates entered an early January home game against defending Peach Belt champion Lander University with a 4-9 record and riding a five-game losing streak. After an emotional 76-65 win over the Senators, the Pirates went on to win 12 of their last 16 games of the season and advance to the Peach Belt Conference Tournament championship game.

For coach Mills and the Pirates, all five starters from last season's squad - and 10 players total - return for the 2000-2001 campaign with an eye on unfinished business. AASU aims to take the momentum built late last season and ride into the NCAA Championships.

The ride begins with the 1999-2000 Peach Belt Conference Player of the Year, **Robert Campbell** (6-2, Sr., Hinesville, Ga.). Campbell became the Pirates' first conference player of the year by leading the team in scoring (15.0



Senior Robert Campbell has been named preseason All-America by DII Bulletin, Preview Sports Magazine and Street & Smith's.

ppg) and leading the team and conference in assists (167) and steals (92). The Bradwell Institute product also earned All-Region honors from Daktronics and the NABC and was tabbed as a fourth-team All-America by the DII Bulletin, the first All-America honors for an Armstrong Atlantic State basketball player since Tommy Blackshear earned All-America honors from the NABC in 1983-84. Campbell, forced to move from the twoguard position to point guard in the middle of last season because of injuries, will be counted on to provide leadership at both guard positions in his senior season. One of only 11 players to score over 1,000

points for the Pirates, Campbell is on pace to break school records for games played and steals and with another season like last, become the third leading scorer all-time at AASU. The other fourth-year senior on the squad for the Pirates this year is **Tavares Brown** (6-3, Savannah, Ga.). The Pirates' starting small forward heading into last season, Brown took over the two-guard position and manned it capably, earning All-Peach Belt Tournament honors while averaging 8.6 points and 4.4 rebounds per game. This season Brown should be another staple in the starting lineup, at guard and small forward, and the Jenkins High School product also has a chance to break into the AASU record books in games played and rebounds with another fine season.



ence in three-point percentage and ranked 31st in the NCAA in shooting from beyond the arc, mostly through the efforts of **David** Koncul (6-5, Jr., Savannah, Ga.) and Mick Jordan (5-9, Jr., Sarasota, Fla.). Koncul became the starting small forward for the Pirates last season, averaging 12.3 points per game, and responded with one of the finest three-point shooting seasons ever for a Pirate, knocking down 71 of 156 treys (45.6 percent) to rank third in the conference and 26th in NCAA Division II. In just two seasons with the

The Pirates led the confer-

Junior David Koncul has connected on 43.3 percent of his career threepoint attempts, fourth best in school history.

Pirates, Koncul already ranks fifth all-time in three-point shots made. Jordan, the primary backup to Campbell at point guard, also saw time at shooting guard and hit 53 of 127 three-pointers, good for fifth in the conference.

The frontcourt for the Pirates boasts two returning starters in power forward **Greg Favors** (6-5, Sr., Pearson, Ga.) and center **Cyrille Mainnemarre** (6-10, Sr., Aix-en-Provence, France). Favors led the Pirates in rebounding with 8.7 per game after joining the squad as a junior college transfer from Otero Junior College and ranked in the top 10 in the conference in rebounding and field goal percentage. Mainnemarre, also a transfer, struggled during the first half of the season but hit his stride in conference season, averaging 13.8 points during league games and finishing the season leading the Peach Belt in field goal percentage, hitting 62 percent of his shots.





The Decade" For Coach Mills

Depth in the frontcourt will be in the capable hands of forwards Bart Westgeest (6-9, Jr., Wassenaar, The Netherlands) Gabriel Bata (6-4, Soph., Paris, France) and Conrad Hill (6-5, Soph., Roswell, Ga.). Westgeest averaged 2.5 points and 2.4 rebounds a game after transferring to AASU from Wichita State while Hill played in 18 games as a freshman. Bata joined the team in January and saw action in 12 contests. All three will provide quality minutes in relief of Favors and Mainnemarre.

The backcourt welcomes back three more returnees in point guard Joel Lecoeuvre (5-11, Soph., Suwanee, Ga.), shooting guard Brian Hobbs (6-1, Soph., Loganville, Ga.) and redshirt Paul Reeves (6-1, Fr., Savannah, Ga.). Lecoeuvre was handed the starting point guard job in the fifth game of the season at Savannah State, but sustained a season-ending knee injury. Lecoeuvre is back to provide depth at the point guard position. Hobbs gives the Pirates another long-range shooting threat off of the bench and Reeves, who played at nearby Windsor Forest HS, can play

both guard spots.

Three newcomers join the Pirates for the 2000-2001 season, led by guard Donta Humphries (5-10, Jr., Statesboro, Ga.), a twoyear starter for Georgia Southern University who transfers to the Pirates after ranking third in the Southern Conference in assists and seventh in steals. The Statesboro High School standout was the Eagles' starting point guard for both of his years at GSU and will immediately compete for a starting spot in the Pirates' backcourt.

Guard Justin Wood



Junior Donta Humphries averaged 6.8 ppg, 2.1 rpg and 5.1 apg as a sophomore, helping Georgia Southern to a 16-12 overall record.

(6-0, Fr., Midland, Mich.), a walk-on from Midland HS, and Sam Bruni (6-0, Soph., Woodstock, Ga.), a transfer from Green Mountain College in Vermont, round out the Pirate newcomers.

AASU will have an early opportunity to measure itself with the best competition in the land in 2000-2001 as the Pirates travel to Walt Disney World in Orlando, Fla., for the Disney Division II Men's Basketball Tipoff Classic on Nov. 10-12 at the Walt Disney Wide World of Sports

Complex. The tournament features eight of the elite men's basketball programs in the nation and the Pirates will face Bentley College in their opener on Fri., Nov. 10 at 1:00 p.m.

Following the Tipoff Classic, AASU has home-andhome series with rivals Valdosta State and Savannah State scheduled for this season, as well as games against regionally-ranked teams from the SAC as both Wingate and Presbyterian come calling at Alumni Arena. Non-conference games with Clark Atlanta and Lenoir-Rhyne also dot


the schedule and the Pirates will open their home schedule on Sat., Nov. 18 at 4:00 p.m. against Claflin.

For the first time in school history, the Pirates have been picked by the Peach Belt coaches to capture the conference title. AASU garnered 10 of 12 first-place votes and 120 points in the annual preseason poll of the league's head men.

With his 13th win this season, head coach Griff Mills will pass Bill Alexander and become the Pirates' all-time winningest men's basketball coach. The pieces are in place for coach Mills to get those wins and many more as the Pirates seek to return to the NCAA Championships.



Senior Tavares Brown has played in 86 games in three seasons for the Pirates and is averaging 9.1 points for his career at AASU.



2000-2001 **Peach Belt Preseason Men's** Basketball Poll

k	School	Votes
	Armstrong Atlantic State	120 (10)
	Lander	97
	Columbus State	95 (1)
	Augusta State	85 (1)
	Georgia College & State	83
	USC Spartanburg	73
	Clayton College & State	52
	North Florida	51
	USC Aiken	48
).	UNC Pembroke	32
l.	Kennesaw State	31
2.	Francis Marion	25





Head coach Griff Mills enters his 10th season at the helm of the Armstrong Atlantic State men's basketball program, on the verge of becoming the school's winningest coach and longest-tenured tactician in 2000-2001. A lot has changed, both with the Pirate program and at the school since Mills, a fresh-faced assistant straight out of graduate school, was named the interim head coach in the middle of a tumultuous 1991-92 season, but the "Griff Mills" style and coaching philosophy has not - work hard, play hard and you will be successful, both on the court and off.

Mills and the Pirates have continued to make inroads not only in the Peach Belt Conference but in the Savannah community. The AASU men's basketball team is synonymous in the low country with dedication, to the school, the community and to the team. Whether it be volunteer efforts with the Special Olympics and the "Reading Pirates" program or opportunities for youngsters to



learn about the game of basketball through the Junior Pirate Basketball League or the Griff Mills Summer Basketball Camps, people know the positives that AASU basketball and coach Mills have brought to the Savannah area.

This year, the Pirates have the opportunity to have a very successful year as Mills returns all five starters from last season's squad, including preseason All-America and 1999-2000 Peach Belt Conference Player of the Year Robert Campbell, that went 16-13 and advanced to the Peach Belt Conference tournament championship game - the second such trip for the Pirates in the last three seasons.

When Mills was named the Pirates' head coach during the 1991-92 season, he was the youngest head coach in the NCAA regardless of division. Coming to AASU from East Carolina University, where he served as an assistant under his former college coach, Mike Steele, Mills has since posted a 136-111 mark (.551) in nine seasons, the second-best coaching numbers in Pirate history. With 13 wins this season, he will pass Bill Alexander as the all-time winningest coach in Pirate history and his 10th season will match Alexander for the most seasons coached at AASU.



A native of Terre Haute, Ind., Mills played collegiately at DePauw University in Greencastle, Ind., leading the Tigers to three NCAA Division III National Championship appearances and an 87-23 record in four seasons.

Mills earned his Bachelor's degree in economics from Depauw in 1988 and his Master's degree in physical education from East Carolina in 1990.

Coach Mills is active in Immanuel Baptist Church with his wife, the former Tybe Moore, and three daughters, Maddie (age 7), Gracie (age 5) and Olivia (age 2).

Griff I	Mills' AASU	Record	• 1994-95 Peach Belt
<i>Year</i>	Overali	PBC (Place)	Conference Coach of the Year
1991-92	10-11	5-9 (T-6th)	the real
1992-93	15-12	8-8 (T-5th)	• 1994-95 <i>Atlanta</i>
1993-94	12-16	6-10 (8th)	Tipoff Club Whack
1994-95	20-11	14-4 (1st)	Hyder DII Coach of
1995-96	12-14	5-13 (8th)	2
1996-97	16-12	10-8 (5th)	the Year
1997-98	18-11	11-5 (2nd South)	 Second winningest
1998-99	17-11	9-7 (T-2nd South)	coach in AASU
1999-200 Total	0 16-13 136-111 (.551)	11-5 (2nd South) 79-69 [.534]	history



Head Coach Griff Mills



The Mills Coaching Legacy

Closing out his first decade as head coach of the AASU men's basketball program,, head coach Griff Mills has influenced many other programs around the country with a developing legacy of former players and assistants who now serve as coaches themselves with a variety of successful teams.

Jeff Coleman

Ohio Northern Assistant Coach (1992-Present)

Johnny Galyon Morristown HS (Tenn.) Head Coach (1995-Present)

Scott Groninger Chattanooga State Head Coach (1995-1999)

Mike Harner Savannah Country Day Head Coach (1995-Present)

Phil Kahn Coll. of Charleston Assistant Coach (2000-Present)

Greg Ray Missouri Southern Assistant Coach (2000-Present)

Heath Schroyer Brigham Young Assistant Coach (1997-Present)

Scott Shreffler Evansville Assistant Coach (1996-1998)

Wendell Staton UNC Pembroke Assistant Coach (1996-Present)

Coach Mills' Players Overseas

One of Coach Mills' successes is having several standout players continue their dream of playing basketball on a professional level, with travels that have taken Pirates around the world to many destinations. The following are where several former Armstrong Atlantic State players are or have pursued their professional basketball careers:

Robin Keller (Holland)

Mike Kroder (Holland)

Marcin Kuzian (Poland)


Richard Lami (New Zealand)

Jock Page (Australia)

Vlade Rasic (Bulgaria)

Mark Salley (Costa Rica)

Kenny Washington (Japan)



Mario Anderson (Australia)

What They're Saying About Coach Mills

"Griff Mills is a great influence on and off the basketball court. Whether its coaching his team or children at a basketball camp, or as a husband and father, he stands tall."

> Larry Williams Pastor, Immanuel Baptist Church

"I have known Coach Mills for many years now. Coach Mills is an outstanding tactician. However, his greatest strength is his ability to motivate and inspire a group of individuals to come together for a common goal.

He has a unique passion for the game equal only to his passion for people. As a player, you can always feel that.

One thing is for sure. When you play for Coach Mills, you get an outstanding and passionate coach for four years, but more importantly, you get a friend for life!"

Heath Schroyer Assistant Basketball Coach, BYU

"Coach Mills has been a pillar of strength for more than a decade. He coaches and lives his life by example:

1. Spirituality

2. Family

3. Academics

4. Athletics

5. Community =

Success.

Your best friend, Stan.

Stanley J. Simpson III

"The best thing Griff Mills has done is to turn AASU back into a local program, with local players and growing local interest. That takes time and effort and Griff has put in both." *Tim Guidera Columnist, Savannah News Press*

Dusan Stevic (Sweden)



The Griff Mills Decade





1991-92: Assistant coach Griff Mills becomes head coach in the middle of a 16-12 season, and at age 26 is the youngest head coach in the NCAA, regardless of division.




1997-98: Head coach Griff Mills records his 100th career coaching victory in AASU's 75-74 win over Clayton State on Feb. 17, 1998, the Pirates' final game of the regular season.



1994-95: Griff Mills named Peach Belt Conference Coach of the Year and also the Whack Hyder Division II Coach of the Year from the Atlanta Tipoff Club.





1995-96: Mills begins the Junior Pirates developmental basketball league, which has players who completed their included more than 600 Savannah area youngsters, teaching boys and girls ages 7-12 fundamentals and team instruction.

1996-97: Mills starts the Reading Pirates program, which encourages reading and allows each individual teacher to set appropriate goals for their individual classes. The effort was noted locally with a nomination to the JC Penney Golden Rule Award reception by the community.

n his 10th year at the helm of the Pirates, head coach Griff Mills has instilled a sense of community, integrity and values that has become synonymous with Armstrong Atlantic State men's basketball.

As Mills has built this program to the height of regional prominence and has them on the verge of realizing national prominence, so, too, has the coach changed from the second assistant coach in the middle of the 1991-92 season to one of the most respected coaches in the nation. This page serves as a tribute to the decade that Griff Mills has been involved with Armstrong Atlantic State and the Savannah community.

The Griff Mills Decade: Making Inroads in the Savannah Community

- Reading Pirates
- Junior Pirate Basketball
- Griff Mills Basketball Camps
- Little Brothers for Bethesda Home for Boys
- Fellowship of Christian Athletes
- Ordained Deacon, Immanuel **Baptist Church**
- Special Olympics

1991-Present: Of the 31

college eligibility under

Coach Mills at AASU, 28 have received their college *degrees or are completing* coursework towards their degree. A continuing commitment to the importance of education is one of the reasons why Mills has earned the respect of his players, parents and other coaches.



AASU Assistant Coaches



John Marhefka Assistant Coach

John Marhefka returns to Savannah for the 2000-2001 season as the Pirates' assistant coach. A former member of the AASU coaching staff, Marhefka has spent the last two seasons as an assistant coach at Grove City College, an NCAA Division III school in Grove City, Pa. With the Wolverines, Marhefka helped Grove City College and head coach Steve Lamie to the 1998-99 President's Athletic Conference championship.

A native of Medina, Ohio, Marhefka's first stint on the Pirate coaching staff came from 1996-1998 as a graduate assistant for Coach Mills. Prior to his first stint in Savannah, Marhefka was a four year letterwinner at Hiram College in Hiram, Ohio, where he helped the Terriers to finish as high as third in the Ohio Athletic Conference, fifth in the Great Lakes Region and earn a Top 20 ranking in the NCAA Division III poll. He also coached high school for three seasons in his home state of Ohio in between his playing



days and joining the Pirates - heading up Shaker Heights HS from 1993-95 and Buckeye Senior HS from 1995-96.

John and his wife, Beth, currently reside in Savannah, Ga.

The Marhefka File

Year	School
1998-2000	Grove City College Assistant Coach
1996-98	AASU Graduate Assistant Coach
1995-96	Buckeye Senior HS Head Coach
1993-95	Shaker Heights HS Head Coach
1989-93	Hiram College Student-Athlete
	-



Assistant Coach John Marhefka and his wife, Beth Marhefka.

Steve Ray *Graduate Assistant Coach*

Steve Ray joins the Armstrong Atlantic State men's basketball staff in 2000-2001 as a graduate assistant coach. Just a season removed from a stellar two-year career for the Pirates that saw the Mount Vernon, Missouri, native knock down a school-record 163 three-pointers, Ray spent the 1999-2000 academic year earning his bachelor's degree in English communications.

Ray's playing career took him from Penn Valley CC in Kansas City, Mo., where he helped the Scouts to the 1995-96 NJCAA National Championship, to the Pirates, where he set AASU marks for three-point shooting, hitting 163 of 379 shots (43%). At Penn Valley, Ray was a two-time first-team All-Region selection and earned NJCAA All-Tournament and Academic All-America honors. While at AASU, Ray was the 1999 President's Cup award winner, given to the top Pirate student-athlete. Last season, Ray also coached the Savannah Country Day's seventh-grade boys basketball squad.



Ray will assist the AASU coaching staff in all aspects of the basketball program and will also be responsible for the Junior Pirate developmental basketball league. He will also be starting work on his Master's degree in public health.

AASU Assistant Coaches



Mario Anderson *Student Assistant*

Following a terrific playing career at AASU, Mario Anderson begins his second season as a student assistant coach for the Pirates. Anderson aids the AASU coaching staff during the offseason of his professional league in Australia.

Anderson, a Savannah native, proved to be one of the best players in the Peach Belt Athletic Conference his senior season (1997-98), leading AASU to the PBC tournament championship.

Mario's duties in 2000-2001 will include helping with the development of the guards and forwards as well as charting offensive sets for the Pirates from the bench this season.












#24 Tavares Brown 6-3 • 210 • Senior • Forward Savannah, Ga. • Jenkins HS

2000 Peach Belt Conference All-Tournament Team member ... Athletic forward who can play guard ... Excellent rebounder who has a chance to break into the Pirates' all-time Top 10s in rebounds and games played this season ... Is a career 48.6 percent shooter from the field.

1999-2000: Averaged 8.6 points, 4.4 rebounds and 1.5 assists as a junior for the Pirates ... Ranked 15th in the PBC in defensive rebounds ... Played in all 29 games, starting 22 ... Scored 38 points in three games in the PBC Tournament, earning All-Tournament honors, including a 20-point effort on 8-of-11 shooting in the championship game against Columbus State (3/4/00) ... Reached double digits in scoring 12 times during the season ... Team's leading scorer in five games, but AASU was just 1-4 in those contests, with the only win coming on 1/26/00, a 67-51 win over UNC Pembroke in which Brown scored 17 points ... Hit game-winning jumper with 24 seconds remaining in 67-64 win over Kennesaw State on 1/29/00.

1998-99: Started 24 of 28 contests for the Pirates, averaging 10.6 points and 5.4 rebounds per game as a sophomore ... Scored in double digits in last six games of




1998-99 and reached double figures in 17 of 28 games ... Scored 21 points on 8-of-12 shooting in 84-65 win over Valdosta State on 12/18/98 ... Recorded double-doubles against Southern Wesleyan and USC Aiken.

1997-98: Played in all 29 games, starting nine ... Averaged 8.0 points and 4.1 rebounds per game as a freshman ... Scored 28 points in an 83-60 win over Elon College on 12/20/97 ... Team's leading free throw shooter, hitting 84 percent, and second-leading threepoint shooter, hitting 41 percent.

HIGH SCHOOL: Played two years at Jenkins HS in Savannah, Ga. ... Averaged 18 points and 7 rebounds a game as a senior, earning First-Team All-City honors, *Georgia Guardian* First Team honors and *Savannah Daily News* Player of the Year accolades ... Led the Warriors to the regional championship game.

PERSONAL: Born Tavares Brown on December 13, 1977, in Savannah, Ga., his hometown ... Majoring in secondary education ... Lists music as a favorite interest ... Michael Jordan and Latrell Sprewell are favorite sports personalities.



Brown's Game Highs

Points: 28 vs. Elon (12/20/97) *Rebounds:* 11, three times. Last vs. CSU (1/16/98) *Assists:* 7 vs. Lander (1/8/00) *Steals:* 3, twice. Last vs. Lander (1/8/00)



					Tavar	es Bra	own's Ca	reer	Statistics							
Year	GP-GS	MIN	FG-FGA	РСТ	3PM-3PA	РСТ	FTM-FTA	PCT	OR-DR-TR	RPG	ТР	PPG	AST	то	BS	ST
1997-98	29-9	584	80-172	.465	23-56	.411	48-57	.842	30-90-120	4.1	231	8.0	37	64	3	23
1998-99	28-24	758	110-217	.507	26-69	.377	52-74	.703	34-117-151	5.4	298	10.6	31	69	12	19
1999-00	29-22	794	95-198	.480	19-54	.352	41-58	.707	24-104-128	4.4	250	8.6	42	94	13	18
3 Years	86-55	2136	285-587	.486	68-179	.380	141-189	.746	88-311-399	4.6	779	9.1	110	227	28	59





1999-2000 Peach Belt Player of the Year who is on pace to become the Pirates' alltime leader in steals ... Assumed point guard duties during the season and led AASU to the PBC Tournament Championship game ... Will play both guard spots.

1999-2000: Peach Belt Conference Player of the Year who led the Pirates to the PBC Tournament Championship Game ... Georgia DII Player of the Year as honored by the Atlanta Tipoff Club ... Earned fourth-team All-America honors by *Division II Bulletin* ... Named to Daktronics All-South Atlantic Region team and NABC All-District Second Team ... PBC Player of the Week for February 7 ... Led the PBC in assists (5.71 per game) and steals (3.17 per game) ... Ranks 31st in NCAA Division II in assists and 10th in steals ... Pirates' all-time leader in steals and ranks 11th all-time in NCAA Division II history with 244 career steals ... Averaged 15.0 points, 7th in the PBC, and became the 14th player in AASU history to score 1,000 career points with 10 against UNC Pembroke in the first round of the PBC tournament on 3/2.

1998-99: Earned second-team All-PBC honors as a sophomore ... Played in 28 games, starting 25 ... Pirates' leading scorer, averaging 15.4 points per game, and ranked ninth in the PBC ... Scored in double figures in 22 of 28 contests, including




last 13 in a row ... Collected AASU single-season record 94 steals and ranked second in the PBC with 3.3 per game ... Hit for 21 points and dished out six assists in 73-69 win at USC Spartanburg on 2/1/99.

1997-98: Played in 28 games, starting 13 ... Averaged 6.1 points and 2.8 rebounds per game as a freshman ... Led team in steals with 58 ... Hit for 22 points in AASU homecoming game against Columbus State.

HIGH SCHOOL: Attended the Bradwell Institute in Hinesville, Ga. ... Earned First Team All-Region and Team MVP honors as a senior in leading the Tigers to the regional semifinals ... Named Savannah Player of the Week ... Averaged 19 points per game as a senior.

PERSONAL: Born Robert L. Campbell, Jr., on July 25, 1979, in Petersburg, Va. ... Hometown is Hinesville, Ga. ... Son of Robert and Joyce Campbell ... Majoring in health science ... Listening to music is a favorite hobby ... Jason Kidd is a favorite sports personality.



Campbell's Game Highs

Points:
29 vs. North Florida (1/19/00)
Rebounds:
9, twice. Last vs. North Florida (2/3/99)
Assists:
13 vs. Columbus State (2/5/00)
Steals:
7, twice. Last vs. Fla. Memorial (11/28/98)



Robert Campbell's Career Statistics

Year	GP-GS	MIN	FG-FGA	РСТ	3PM-3PA	PCT	FTM-FTA	РСТ	OR-DR-TR	RPG	ТР	PPG	AST	то	BS	ST
1997-98	28-13	553	64-169	.379	15-62	.242	28-40	.700	30-47-77	2.8	171	6.1	62	50	4	58
1998-99	28-25	905	165-329	.502	11-33	.333	91-134	.679	26-87-113	4.0	432	15.4	80	87	14	94
1999-00	29-28	940	168-345	.487	8-28	.286	91-124	.734	23-84-107	3.7	435	15.0	167	144	12	92
3 Years	86-66	2398	397-843	.471	34-123	.276	210-298	.705	79-218-297	3.5	1038	12.1	309	281	30	244







The Campbell File



1999-2000 Honors

- *Division II Bulletin* Fourth-Team All-America, the first AASU All-America honoree in 15 years.
- NABC/Oldsmobile Second-Team All-South Atlantic District
- Daktronics All-South Atlantic Region Team
- AASU's first-ever Peach Belt Conference Player of the Year

• *Atlanta Tip-Off Club* Georgia DII Player of the Year (pictured below, receiving the award)

- PBC All-Tournament Team
- PBC Player of the Week, February 7
- AASU's first two-time All-PBC player

2000-2001 Preseason Honors


• Preview Sports College Basketball Preseason First-Team DII All-America

• *Division II Bulletin Super 16* Preseason All-America Honors

• Street & Smith's College Basketball Preview Preseason Honorable Mention All-America Honors

Campbell's 1,000th Point

In the Pirates' 77-54 win over UNCP on 3/2, Campbell became the 14th player in AASU history, and the first under Head Coach Griff Mills, to reach 1,000 career points on a breakaway lay-up with 1:35 remaining in the first half.





Campbell On The AASU Charts

• 1,038 career points scored ranks 12th all-time and is the third-most for an AASU player in his first three years.

• 309 career assists ranks seventh all-time and 167 assists as a junior is the seventhbest single-season total.

• 244 career steals ranks second all-time and his 94 steals as a sophomore and 92 steals as a junior are the two best single-season performances in school history.

• Can crack into the top 10s in field goals (has 397, needs nine), free throws (210, needs nine) and games played (86, needs 16) this season.





One of the conference's best rebounders ... Physical forward who stepped in immediately for the Pirates as a junior and responded with 251 rebounds and 201 points ... Has a nose for the ball and good instincts in the paint.

1999-2000: Averaged 6.9 points, 8.7 rebounds and 1.1 steals as a junior ... Played in all 29 games, starting 27 ... Ranked 4th in PBC in field-goal percentage and 4th in rebounding ... Collected 10 or more rebounds 13 times and recorded six double-doubles during the year ... PBC Player of the Week for Dec. 13 after recording three straight double-doubles, including 13 points and 11 rebounds in AASU's 76-70 overtime win at Kennesaw State on 12/11/99 ... Collected career-high 19 points and 16 rebounds in AASU's 87-82 win over Columbus State on 2/5/00.


JUNIOR COLLEGE: Played for two seasons at Otero JC in La Junta, Colorado ... Averaged nine points and seven rebounds a game for the Rattlers as a freshman ... Averaged nine points and 10 rebounds as a sophomore.

HIGH SCHOOL: Played for four seasons at Atkinson County HS in Waycross, Ga. ... Two-time First Team All-State honoree for the Rebels ... Atkinson County



won Class A State Championship in 1995.

PERSONAL: Born Greg Lamar Favors on Sept. 24, 1976, in Waycross, Ga. ... Hometown is Pearson, Ga. ... Majoring in physical education ... Larry Johnson and Malik Rose are favorite sports personalities.



Favors' Game Highs

Points: 19 vs. Columbus State (2/5/00) *Rebounds:* 16 vs. Columbus State (2/5/00) *Assists:* 2, twice. Last vs. FVSU (12/6/99) *Steals:* 4 at Georgia C&SU (1/22/00)



				Gre	g Fave	ors' Care	er Sta	atistics							
GP-GS	MIN	FG-FGA	РСТ	3PM-3PA	РСТ	FTM-FTA	РСТ	OR-DR-TR	RPG	ТР	PPG	AST	то	BS	ST
29-27	720	88-148	.595	0-0	.000	25-41	.610	89-162-251	8.7	201	6.9	12	45	5	33
29-27	720	88-148	.595	0-0	.000	25-41	.610	89-162-251	8.7	201	6.9	12	45	5	33
	29-27	29-27 720	29-27 720 88-148	29-27 720 88-148 .595	GP-GS MIN FG-FGA PCT 3PM-3PA 29-27 720 88-148 .595 0-0	GP-GS MIN FG-FGA PCT 3PM-3PA PCT 29-27 720 88-148 .595 0-0 .000	GP-GS MIN FG-FGA PCT 3PM-3PA PCT FTM-FTA 29-27 720 88-148 .595 0-0 .000 25-41	GP-GS MIN FG-FGA PCT 3PM-3PA PCT FTM-FTA PCT 29-27 720 88-148 .595 0-0 .000 25-41 .610	29-27 720 88-148 .595 0-0 .000 25-41 .610 89-162-251	GP-GS MIN FG-FGA PCT 3PM-3PA PCT FTM-FTA PCT OR-DR-TR RPG 29-27 720 88-148 .595 0-0 .000 25-41 .610 89-162-251 8.7	GP-GS MIN FG-FGA PCT 3PM-3PA PCT FTM-FTA PCT OR-DR-TR RPG TP 29-27 720 88-148 .595 0-0 .000 25-41 .610 89-162-251 8.7 201	GP-GS MIN FG-FGA PCT 3PM-3PA PCT FTM-FTA PCT OR-DR-TR RPG TP PPG 29-27 720 88-148 .595 0-0 .000 25-41 .610 89-162-251 8.7 201 6.9	GP-GS MIN FG-FGA PCT 3PM-3PA PCT FTM-FTA PCT OR-DR-TR RPG TP PPG AST 29-27 720 88-148 .595 0-0 .000 25-41 .610 89-162-251 8.7 201 6.9 12	GP-GS MIN FG-FGA PCT 3PM-3PA PCT FTM-FTA PCT OR-DR-TR RPG TP PPG AST TO 29-27 720 88-148 .595 0-0 .000 25-41 .610 89-162-251 8.7 201 6.9 12 45	GP-GS MIN FG-FGA PCT 3PM-3PA PCT FTM-FTA PCT OR-DR-TR RPG TP PPG AST TO BS 29-27 720 88-148 .595 0-0 .000 25-41 .610 89-162-251 8.7 201 6.9 12 45 5



Player Profiles



6-10 • 220 • Senior • Center Aix-en-Provence, France • U. of Marseille

Gifted center who averaged 13.8 points in Peach Belt play last season ... Important component to AASU's run to the PBC Tournament Championship game ... Hit 62% of shots last season, fifth-best all-time in AASU history ... Will continue to be a major scoring threat inside this season.

1999-2000: Averaged 9.6 points, 4.7 rebounds and 1.2 blocked shots as a junior for the Pirates ... Hit on 114 of 184 shots from the field, for a .620 field-goal percentage that ranks as the fifth-best single-season performance in school history ... Led the PBC in field goal percentage, also ranked 7th in blocked shots ... Averaged 13.8 points and 5.0 rebounds per game in conference play ... Scored in double figures in 15 games, including 14 of the Pirates' last 18 contests ... Pirates were 11-4 in games where he hit double digits in scoring ... Hit 10-of-14 shots from the floor en route to 25 points in AASU's 87-82 win over Columbus State on 2/5/00.



PREVIOUS COLLEGE: Attended L'Université de Provence (Aix-Marseille I), part of the French Conference of Universities of the Mediterranean area.

HIGH SCHOOL: Attended Lycee Monge School in Aix-en-Provence, France.

PERSONAL: Born Cyrille Mainnemarre on Oct. 25, 1977, in Reins, France ... Son of Jacques and Marie Claire Mainnemarre ... Majoring in political science ... Wants to be a police officer after college ... History is a favorite interest ... Lists current President of France Jacques Chirac as a influential personality.



Mainnemarre's Game Highs

Points: 25 vs. Columbus State (2/5/00) *Rebounds:* 10 vs. Livingstone (11/19/99) *Assists:* 4, twice. Last at KSU (12/11/99) *Steals:* 6 vs. Livingstone (11/19/99)



	Cyrille Mainnemarre's Career Statistics															
Year	GP-GS	MIN	FG-FGA	РСТ	3PM-3PA	РСТ	FTM-FTA	РСТ	OR-DR-TR	RPG	ТР	PPG	AST	то	BS	ST
1999-00	29-27	723	114-184	.620	0-0	.000	50-75	.667	42-94-136	4.7	278	9.6	32	90	34	19
1 Year	29-27	723	114-184	.620	0-0	.000	50-75	.667	42-94-136	4.7	278	9.6	32	90	34	19





Long-distance shooter who can hit three-pointers from anywhere on the court ... Ranked in the top five in the Peach Belt in three-point percentage ... Started 11 games for the Pirates as a sophomore and will be one of the first players off the bench for AASU in 2000-2001 ... Career 41.8 percent three-point shooter, ninthbest in Pirate history.

1999-2000: Averaged 6.9 points, 1.6 rebounds and 1.4 assists as a sophomore ... Played in all 29 games, starting 11 ... Connected on 53 of 127 three-pointers (41.7 percent) ... Ranked fifth in the Peach Belt in three-point percentage despite going through an 0-for-16 three-point slump in the middle of the season ... Ranked 12th in the conference in three-point field goals made per game ... Named to Gardner-Webb Rotary Dixie Classic All-Tournament team after scoring 23 points on 8-of-11 shooting (5-of-7 threes) in championship game against Gardner-Webb ... Hit all five three-pointers en route to 17 points in AASU's 71-53 win over Belmont Abbey on 12/17/99.

1998-99: Played in 27 games as a freshman ...Averaged 3.2 points and 1.1 rebounds per game ... Hit 18 of 43 three-pointers (41.9 percent) ... Scored season-high eight points in a 77-61 loss against Columbus State on 1/16/99.



HIGH SCHOOL: Played at Sarasota Cardinal Mooney HS in Sarasota, Fla. ... Earned First-Team All-State USA Today honors ... 1998 3A Player of the Year ... All-time leader in scoring, assists and steals for the Cougars.

PERSONAL: Born Mickey Jordan on Jan. 20, 1979, in Sarasota, Fla., his hometown ... Son of Rich and Rhonda Jordan ... Majoring in physical education ... Father, Rich, played basketball and baseball at Michigan State ... Enjoys weightlifting ... Magic Johnson is a favorite sports personality.



Jordan' s Game Highs

Points: 23 at. Gardner-Webb (11/20/99) *Rebounds:* 5, three times. Last at CSU (1/15/00) *Assists:* 5 at Kennesaw State (12/11/99) *Three-pointers:* 5, twice. Last vs. BAC (12/17/99)



	Mick Jordan's Career Statistics															
Year	Year GP-GS MIN FG-FGA PCT 3PM-3PA PCT FTM-FTA PCT OR-DR-TR RPG TP PPG AST TO BS ST															
1998-99	27-0	383	31-76	.408	18-43	.419	6-14	.429	14-15-29	1.1	86	3.2	36	31	0	10
1999-00	29-11	690	65-155	.419	53-127	.417	18-29	.621	11-34-45	1.6	201	6.9	40	41	0	28
2 Years	56-11	1073	96-231	.416	71-170	.418	24-43	.558	25-49-74	1.3	287	5.1	76	71	0	30








433 David Koncul 6-5 • 215 • Junior • Forward Savannah, Ga. • Benedictine

Sharpshooting forward who emerged as one of the conference's and the nation's best three-point threats ... Hit on 45.5 percent of his three-pointers in 1999-2000, good for third in the Peach Belt and 26th in NCAA Division II ... Already ranks fifth all-time on AASU three-point charts and can become the Pirates' all-time leader with 54 three-pointers this season ...Will be the Pirates' starting small forward in 2000-2001.

1999-2000: Averaged 12.3 points, 2.7 rebounds and 1.1 assists as a sophomore ... Ranked 22nd in PBC in scoring ... Played in all 29 games, starting 22 ... Hit 71-of-156 three-pointers (45.5 percent), the fourth-most three-pointers in a single season and the fifth-best three-point percentage in AASU history ... Third in PBC in threepoint percentage and three-pointers made per game ... Ranked sixth in Peach Belt in free-throw percentage, sinking 61-of-74 shots on the season (82.4 percent) ... Hit on 14-of-14 free throws at North Florida on 2/2/00, the second-best performance from the charity stripe in NCAA Division II last season ... Finished with a careerhigh 27 points in AASU's 83-75 win at UNF ... Hit on six-of-seven threes for 25 points in Pirates' 76-70 overtime win at Kennesaw State on 12/11/99.



1998-99: Played in 28 games, starting 14, as a freshman ... Averaged 8.1 points and 2.6 rebounds per game ... Hit for 5-of-11 three-pointers and 21 points, plus eight rebounds, in 87-81 loss against USC Aiken on 2/13/99 ... Near-perfect in 73-60 win over Southern Wesleyan with 6-of-7 shots, including 2-of-2 threes, and 3-of-3 free throws for 18 points.

HIGH SCHOOL: Played at Benedictine HS in Savannah, Ga. ... 1997 *Savannah Morning News* Player of the Year, 1997 WSAV Player of the Year and First-Team Honoree by WTOC and the *Georgia Guardian*.

PERSONAL: Born David Christopher Koncul on January 10, 1979, in Savannah, Ga., his hometown ... Son of Martin and Kathy Koncul ... Majoring in political science ... Father, Martin, played football at the University of Alabama ... Enjoys watching college football ... Rafael Belliard is a favorite sports personality.



Koncul's Game Highs

Points:
27 at North Florida (2/2/00)
Rebounds:
8 vs. USC Aiken (2/13/99)
Assists:
3, three times. Last at ASU (2/23/00)
Three-pointers:
7 vs. Livingstone, 11/19/99



	David Koncul's Career Statistics															
Year	GP-GS	MIN	FG-FGA	РСТ	3PM-3PA	РСТ	FTM-FTA	РСТ	OR-DR-TR	RPG	ТР	PPG	AST	то	BS	ST
1998-99	28-14	600	78-170	.459	38-96	.396	34-45	.756	20-54-74	2.6	228	8.1	22	34	4	10
1999-00	29-22	837	113-248	.456	71-156	.456	61-74	.824	17-60-77	2.7	358	12.3	33	47	6	27
2 Years	57-36	1437	191-418	.457	109-252	.433	95-119	.798	37-114-151	2.7	586	10.3	55	81	10	37





Wassenaar, Netherlands • Wichita State

Junior forward who was one of the main contributors off the bench ... Will provide quality minutes at the post for the Pirates.

1999-2000: Played in 27 games, starting three ... Averaged 2.5 points, 2.4 rebounds and 12.8 minutes per game as a sophomore ... Scored season-high 10 points on 5-of-7 shooting at Fort Valley State on 12/1/99.

PREVIOUS COLLEGE: Played in 23 games as a freshman at Wichita State University, starting 14 ... Averaged 2.2 points and 2.0 rebounds a game for the Shockers.

PERSONAL: Born Bartholomeus Johannes Westgeest on November 10, 1979, in Hillegom, The Netherlands ... Hometown is Wassenaar ... Majoring in computer science ... Enjoys computers, reading and going to the movies ... Joe Dumars is a favorite sports personality ... Has a dog named Kees.



Westgeest's Game Highs

Points: 10 at Fort Valley State (12/1/99) *Rebounds:* 7 at Savannah State (12/4/99) *Blocked Shots:* 2 vs. Livingstone (11/19/99) *Assists:* 2, 4 times. Last vs. USCS (2/19/00)

	Bart Westgeest's Career Statistics															
Year	-															
1999-00	27-3	345	27-60	.450	3-10	.300	11-21	.524	25-41-66	2.4	68	2.5	16	40	9	11
1 Year	27-3	345	27-60	.450	3-10	.300	11-21	.524	25-41-66	2.4	68	2.5	16	40	9	11



Two-year starter for NCAA Division I Georgia Southern who transfers to the Pirates this season ... Will compete for the Pirates' starting point guard slot.

AT GEORGIA SOUTHERN: Two-year starter for the Eagles at point guard ... Averaged 6.8 points, 2.1 rebounds and 5.1 assists as a sophomore in helping GSU to a 16-12 overall record, its best mark since the 1992-93 season ... Ranked third in the Southern Conference in assists and seventh in steals (1.71/gm) ... Hit 58-of-150 shots from the field (38.7 percent) and 24-of-78 three-pointers (30.8 percent).

HIGH SCHOOL: Played for four seasons at Statesboro High School ... Second-team All-State and All-Region honoree for the Blue Devils.

PERSONAL: Born Arekia Donta Humphries on June 11, 1979, in Statesboro, Ga., his hometown ... Son of Mamie Humphries ... Majoring in - ... Brother, Tony Hodge, played basketball at Brewton Parker ... Enjoys relaxing and hanging out with friends ... Michael Jordan and Peter Warrick are favorite sports personalities.











425 *Gabriel Bata*

6-4 • 210 • Sophomore • Forward Paris, France • Lycee Montpellier

Athletic sophomore who joined the Pirates midway through last season ... Will continue to improve as he becomes used to the collegiate game ... Quick off the dribble and hard to defend.

1999-2000: Played in 12 games as a freshman after joining the team in January ... Averaged 0.9 points, 1.0 rebounds and 7.9 minutes per game ... Collected season-high three points against UNC Pembroke in the Peach Belt tournament (3/2/00).

PERSONAL: Born Gabriel Bata on Feb. 26, 1977, in Duala, Cameroon ... Home-town is Aubervilliers, France ... Majoring in computer science.



Bata's Game Highs

Points:
3 vs. UNC Pembroke (3/2/00)
Rebounds:
3, twice. Last vs. UNCP (3/2/00)
Assists:
1 at USC Aiken (2/12/00)
Minutes:
14 vs. Clayton State (2/26/00)

	Gabriel Bata's Career Statistics															
Year	GP/GS	MIN	FG-FGA	РСТ	3PM-3PA	РСТ	FTM-FTA	РСТ	OR-DR-TR	RPG	ТР	PPG	AST	ТО	BS	ST
1999-00	12-0	102	2-10	.200	0-3	.000	7-14	.500	2-10-12	1.0	11	0.9	1	11	0	3
1 Year	12-0	102	2-10	.200	0-3	.000	7-14	.500	2-10-12	1.0	11	0.9	1	11	0	3




Sophomore forward with good hands and legitimate three-point range ... Will be one of the Pirates' first options off the bench at the power forward position.

1999-2000: Played in 18 games as a freshman, averaging 1.3 points, 1.9 rebounds and 5.3 minutes per game ... Scored season-high six points against No. 18 Gardner-Webb on 11/20/99.

HIGH SCHOOL: Played for two seasons at Roswell HS in Roswell, Ga. ... Earned All-North Fulton team honors as a senior ... Leading rebounder for two seasons ... Earned All-Tournament honors at the Parkview tournament.

PERSONAL: Born Conrad Daniel Hill on August 30, 1981, in Bridgeport, Conn. ... Hometown is Roswell ... Son of Michele and Fred Hill ... Majoring in economics ... Father, Fred, played basketball at New Haven, as well as sister Karen, who won a DII National Championship with the Chargers ... Lists acting as an interest ... Michael Jordan is a favorite sports personality.



Hill's Game Highs

Points: 6 at Gardner-Webb (11/20/99) *Rebounds:* 6 vs. UNC Pembroke (3/2/00) *Assists:* 3 vs. Clayton State (2/26/00) *Minutes:* 15, twice. Last vs. CCSU (2/26/00)

	Conrad Hill's Career Statistics															
Year	ear GP/GS MIN FG-FGA PCT 3PM-3PA PCT FTM-FTA PCT OR-DR-TR RPG TP PPG AST TO BS ST															ST
1999-00	18-0	95	11-26	.423	2-5	.400	0-1	.000	14-20-34	1.9	24	1.3	9	12	1	1
1 Year	18-0	95	11-26	.423	2-5	.400	0-1	.000	14-20-34	1.9	24	1.3	9	12	1	1





Loganville, Ga. • Loganville HS

Hard-working guard with good three-point range ... Made at least one three in six straight games down the stretch for AASU last season.

1999-2000: Played in 26 games, starting one, for the Pirates as a freshman ... Averaged 2.4 points, 0.7 rebounds and 7.0 minutes per game ... Hit on 12-of-37 three-pointers on the season ... Scored season-high 10 points in AASU's 66-53 win over Clayton State on 2/26/00.

HIGH SCHOOL: Played for Loganville HS in Loganville, Ga. ... Earned First-Team All-2A Region honors for the Red Devils ... MVP of Campbell Osborne Christmas Tournament.

PERSONAL: Born Brian Gary Hobbs on August 14, 1979, in Macon, Ga. ... Hometown is Loganville ... Son of Gary and Linda Hobbs ... Majoring in physical education ... Would like to teach physical education and coach after college ... Enjoys hunting and fishing ... Larry Bird is a favorite sports personality.



Hobbs' Game Highs

Points: 10 vs. Clayton State (2/26/00) *Rebounds:* 4 vs. UNC Pembroke (3/2/00) *Assists:* 3 vs. Clayton State (2/26/00) *Steals:* 2 vs. Belmont Abbey (12/17/99)

	Brian Hobbs' Career Statistics															
Year	GP/GS	MIN	FG-FGA	РСТ	3PM-3PA	РСТ	FTM-FTA	РСТ	OR-DR-TR	RPG	ТР	PPG	AST	ТО	BS	ST
1999-00	26-1	181	20-48	.417	12-37	.324	10-13	.769	3-14-17	0.7	62	2.4	12	10	1	8
1 Year	26-1	181	20-48	.417	12-37	.324	10-13	.769	3-14-17	0.7	62	2.4	12	10	1	8



Redshirt sophomore who had earned the starting point guard position last year before injury ... Will be ready for season opener after a successful rehab.

1999-2000: Played in five games, starting one, before suffering a season-ending knee injury against Savannah State on 12/4/99 ... Averaged 1.2 points and 0.8 rebounds per game before the injury.

HIGH SCHOOL: Played four seasons for North Gwinett HS in Suwanee, Ga. ... Earned All-State and All-Region honors as a senior ... Helped North Gwinett to the 3A State Final Four, averaging 18 points and six assists for the Bulldogs ... Gwinett County's all-time three-point FG leader.

PERSONAL: Born Joel Lecoeuvre on October 24, 1979, in Framingham, Mass. ... Hometown is Suwanee, Ga. ... Son of Mary Lecoeuvre ... Majoring in physical education ... Uncle, John Healy, was an All-America running back at the University of Massachusetts ... Ed Cota is a favorite sports personality.



Lecoeuvre's Game Highs

Points: 4 vs. Livingstone (11/19/99) *Rebounds:* 2, twice. Last at GW (11/20/99) *Assists:* 1 at Gardner-Webb (11/20/99) *Minutes:* 16, twice. Last vs. FVSU (12/1/99)

	Joel Lecoeuvre's Career Statistics															
Year	ear GP/GS MIN FG-FGA PCT 3PM-3PA PCT FTM-FTA PCT OR-DR-TR RPG TP PPG AST TO BS ST															
1999-00	5-1	64	3-9	.333	0-5	.000	0-3	.000	2-2-4	0.8	6	1.2	1	4	0	2
1 Year	5-1	64	3-9	.333	0-5	.000	0-3	.000	2-2-4	0.8	6	1.2	1	4	0	2









410 Paul Reeves 6-1 • 185 • Freshman • Guard Savannah, Ga. • Windsor Forest HS

Local product who will be a part of the guard rotation for the Pirates this season ... Redshirted last season for AASU and has four years of eligibility remaining.

HIGH SCHOOL: Played for Windsor Forest HS in Savannah, Ga. ... Recipient of the Ron-Love Scholarship ... Named 'Mr. Hustle' for the Knights and won the Coaches' Award as a junior and senior.

PERSONAL: Born Thomas Paul Reeves on April 15, 1981, in Savannah, Ga., his hometown ... Son of Michael Donahue ... Majoring in philosophy ... Enjoys playing the guitar and surfing ... Lists Jason Williams as a favorite sports personality.





Walk-on freshman who will contribute depth to the both guard positions.

HIGH SCHOOL: Played for two seasons at Midland High School in Midland, Mich. ... Captain and team MVP as a senior ... Honorable mention All-Saginaw Valley League.

PERSONAL: Born Justin Dale Wood on March 17, 1982, in Midland, Mich., his hometown ... Son of Robert and Angelia Wood ... Majoring in criminal justice ... Father, Robert, played basketball at the University of Michigan ... Tiger Woods and Gary Payton are favorite sports personalities.





Player Profiles / Support Staff

Sam Bruni 6-0 • 188 • Sophomore • Guard


Woodstock, Ga. • Green Mountain College

Talented sophomore guard who will redshirt this season for the Pirates.

GREEN MOUNTAIN COLLEGE: Mayflower Conference freshman of the year and All-Conference honoree for the Eagles ... Green Mountain finished with an undefeated conference record and advanced to the NAIA Division II National Championships ... Ranked 13th in NAIA Division II in free-throw percentage.

HIGH SCHOOL: Played for four years at Sequoyah High School in Cherokee County, Ga. ... Led the county in scoring and free throw percentage for the Chiefs.

PERSONAL: Born Salvatore Adolfo Bruni on Oct. 9, 1980, in Long Beach, Calif. ... Hometown is Woodstock, Ga. ... Majoring in pre-medicine ... Enjoys hiking, camping and other outdoor activities ... Pete Maravich is a favorite sports personality.



Lindsay McCall *Manager*

Lindsay McCall begins her fourth year working with the men's basketball team. A fourth-year student at Armstrong Atlantic State, Lindsay is majoring in criminal



justice. Her responsibilities as team manager include helping out at practices, games and road trips and assisting the coaches with office work. She is also an active member of Ebony Coalition, one of Armstrong's minority clubs.

Becky Dyson *Trainer*

Becky Dyson begins her first season working with the men's basketball team as the Pirates' student trainer. A native of Warner Robins, Ga., Dyson graduated from AASU



with her bachelor's of science degree in health science in 1999 and is on track to graduate with her master's of science degree in sports medicine in May of 2001.

A four-year varsity member of the Lady Pirate Basketball team, Becky served as a graduate assistant for the women's basketball team in 1999-2000 and is currently serving as a graduate assistant in the AASU Department of Intramurals and Recreation and is also an assistant coach for the Windsor Forest High School Lady Knight basketball team.





This Is Armstrong Atlantic



Since its founding in 1935, Armstrong Atlantic State University has continued to develop to meet the Savannah community's educational needs. From its first location in Armstrong House in downtown Savannah to its current home on a scenic 250-acre lot off of Abercorn, the university has become one of the finest educational institutions in the Southeastern United States.

Armstrong Junior College was established by the Mayor of Savannah and other public officials in 1935. Housed in the beautiful and historic Armstrong House, a gift to the city from the family of George F. Armstrong, Armstrong Junior College grew over the years to occupy eight additional buildings in the Forsyth Park and Monterey Square areas.

In 1959, as Armstrong College of Savannah, it became a two-year unit of the University System.

The Board of Regents conferred four-year status on Armstrong in 1964 and the college moved to its present 250-acre location, a gift from Donald Livingston and the Mills B. Lane Foundation, in December of 1965. Additional buildings joined the eight original structures as Armstrong added professional and graduate programs and tripled in size.

In July of 1996, the Board of Regents voted to rename the college to Armstrong Atlantic State University to reflect its mission and identity. The university's reputation of excellence is still evident in its dedication to students, with a supportive environment.

AASU was fully accredited as a senior institution by the Southern Association of Colleges and Schools in December, 1968, with accreditation retroactive to January 1, 1968, and was last reaccredited in December, 1992.

The university offers over seventy-five academic





programs and majors in its School of Arts and Sciences, School of Health Professions and School of Education.

The academic community includes approximately 5,600 students and more than 250 faculty members. Enrollment has more than doubled in the last decade, from 2,740 students in 1987 to its current number.

Across campus, evidence of the university's growth can be found in its facilities. A Fine Arts Center, including a 1,000 seat theatre/auditorium, the Health Professions Building and an academic computing center are recent completed buildings, along with 84,400 square foot University Hall, built to make room for a student population of 8,000. A new 115,000 square foot, \$28 million dollar science building is currently under construction on campus as well.

The athletic department of Armstrong Atlantic State University is housed in the Armstrong Sports Center, completed in 1995. The Sports Center includes offices for the physical education department, training room and weight room areas, basketball courts, indoor track and offices for coaches and athletic department personnel. The building played host to the Peach Belt Conference's basketball tournament in 1998 and 1999. AASU sponsors nine intercollegiate sports and is a charter member of the Peach Belt Conference, formed in 1991.

Continuing a mission begun in 1935, Armstrong Atlantic State University today serves a rich gamut of traditional and non-traditional students. Sixty percent of AASU's student body are from the Savannah-Chatham area, while others come from around the state, nation and world. All have come to Savannah to experience and thrive on the campus of one of the fastest developing higher learning institutions in the nation - all have come to be a part of Armstrong Atlantic State University. AASU Administration

Dr. Thomas Z. Jones *University President*

Thomas Z. Jones, the sixth president to serve at Armstrong Atlantic State University, began his first year at the helm of AASU on August 1, 2000. Jones was selected by the Board of Regents and University System of Georgia Chancellor Stephen R. Portch after an exhaustive national search.

Dr. Jones served on the faculty and administration at Columbus State University, as its vice president for academic affairs from 1988-2000, prior to coming to Armstrong Atlantic State. A 30-year veteran of university teaching and administration, Dr. Jones has taught at Indiana State University, Emory and Henry College and the West Virginia Institute of Technology. While at West Virginia Tech, Dr. Jones served as the Westmoreland Professor of Mining, an endowed professorship, and vice president of academic affairs.

Dr. Jones received his Bachelor's degree in physics from Fairmont State College, his Master's of Arts degree in geology from West Virginia University and his Ph.D. in Geology from Miami (Ohio) University.

From 1980-1988, he owned and served as president of Technical Evaluation Consultants, Inc., a privately owned business specializing in providing science, technical and engineering services for business, industry, government agencies and the legal community.

Dr. Jones and his wife, Joyce, have two sons, Matthew and Michael.

Dr. Eddie Aenchbacher *Athletic Director*

Dr. Eddie Aenchbacher begins his fifth full year as the athletic director for Armstrong Atlantic State University.

Dr. Aenchbacher's responsibilities include overseeing the entire athletic department and promoting Armstrong Atlantic State athletics in the community of Savannah.

In addition to his administrative duties, Dr. Aenchbacher is an associate professor in the school's physical education program.

Dr. Aenchbacher received his Bachelor's degree in physical education from Armstrong Atlantic State in 1979, where he was a standout student-athlete for the baseball team as a pitcher. He received his Master's degree in 1980 and Doctorate of Education in 1990 from the University of Georgia.

Along with his student-athlete experience at AASU, Dr. Aenchbacher also coached the Pirate cross country teams for five years and started the first AASU men's soccer team, which he coached for seven years.

During Dr. Aenchbacher's tenure as athletic director, AASU's athletic programs have had tremendous success in the classroom and on the playing field. Student-athletes at AASU have excelled in academics with 55 percent earning a 3.0 grade point average or better. The overall grade point average of AASU student-athletes is 2.93, higher than the overall institutional GPA. AASU athletic teams are consistently ranked near the top of one of the nation's premier NCAA Division II conferences and just this past year achieved its best ever Sears Director's Cup final standing, 22nd.

Dr. Aenchbacher has been married for seven years to the former Michele O'Donnell of Savannah. They are the proud parents of two children, Jesse and Lainey.











AASU Athletic Department



Dr. Donald Anderson Asst. Athletic **Director / Services**

Dr. Anderson's association with AASU since 1966 includes stints as an Associate Professor, Acting Head of the

Department of Education, Dean for Community Services and Registrar/Director of Admissions. Dr. Anderson joined the Athletic Department in 1992 and currently assists the AD with athletic eligibility and serves as academic advisor to AASU studentathletes. He was inducted to the AASU Athletic Hall of Fame as a Citation Award winner in 1996..

Chad **Jackson Director of Sports Communications**

Chad Jackson begins his second year at AASU as Director of Sports Communications. A Jacksonville, Fla.,

native, Jackson joined the Pirates from UNC Wilmington, where he served as assistant SID for the 1998-99 year. He graduated from the University of North Florida in 1995 with a Bachelor's Degree in history and served as the primary matrix board operator for the NFL's Jacksonville Jaguars in the team's first three seasons.

George Bedwell **Director of Facilities**

George Bedwell begins his second year as AASU's Director of Facilities, overseeing the Armstrong

Sports Center, the ARC (Aquatics & Recreation Center), the baseball, softball and intramural fields and the AASU Tennis Complex. A former AASU professor and athletic coach from 1966-1980, Bedwell was the recipient of the first Dean Probst award for outstanding faculty in 1971.

Dianne Lane Athletic **Secretary**

A native Savannahian, Dianne Lane has been at AASU for the past thirteen years. Lane attended the University of

Georgia and has been married to Ken Lane for 35 years. She has three children and five grandchildren, including two sets of twins - Tyler and Evan, and Parker and Dylan.



Dr. Will Lvnch Faculty Athletic Representative

Dr. Will Lynch begins his third full year as AASU's Faculty Athletic Representative. A native of northern

Michigan, Dr. Lynch came to AASU in 1993 and serves as an assistant professor in the Department of Chemistry and Physics. A three-year men's basketball starter and all-conference performer at Kalamazoo College, he earned undergraduate degrees in mathematics and chemistry in 1986, then received his Doctorate from Wayne State in 1991.

Lynn **Roberts** Senior Women's Administrator

Lynn Roberts begins her first year as the Senior Women's Administrator for the AASU athletic department. A former

women's tennis coach from 1988-1991 for the Pirates, she currently serves as the Director of Intramurals & Recreation and is an assistant professor in the Department of Health and Physical Education. She is married to current AASU baseball coach Joe Roberts and together the couple have two sons, Brian and Eric.

Joe **Roberts** Head Baseball Coach

Joe Roberts begins his 22nd season as head baseball coach. Compiling an overall record of 873-391 (.691) in 21

seasons, Roberts became the NCAA's youngest coach to reach 850 wins in 2000. A graduate of St. Andrews College, Roberts has led the Pirates to NCAA Division II regional play nine times and three trips to the DII College World Series. A three-time South Atlantic Region coach of the year, Roberts' teams have had 21 consecutive winning seasons.

Roger Hodae Head Women's Basketball Coach

Roger Hodge begins his first season at the helm of the AASU women's basketball program in 2000-2001,

coming to Savannah after a successful stint as an assistant coach for perennial NCAA Tournament participant Liberty University. A graduate of Concord College in Athens, W.Va., Hodge and his wife, Kristen, recently celebrated the birth of their first child, Madison.



Julie Long Women's Cross **Country Coach**

Julie Long joins the AASU coaching ranks for the 2000-2001 season as the women's cross country coach. Taking

over from her brother, Dr. Greg Wimer, Long is a two-time All-Peach Belt runner who graduated from Armstrong Atlantic State with a bachelor's degree in nursing in 1996. Long also earned All-Southeast Region honors for the Pirates as a senior.

Marty **McDaniel** Head Softball Coach

Marty McDaniel is in his fourth season as AASU's head softball coach. In three seasons, McDaniel's teams



have compiled a 120-39 mark and achieved the program's first No. 1 national ranking last season. McDaniel joined the AASU coaching ranks from UT-Chattanooga, where he served as an assistant coach to U.S. Olympic assistant Ralph Weekly for three seasons. McDaniel received his Bachelor's of Science degree from Carson Newman in 1989.

Simon **Earnshaw Head Tennis**

Simon Earnshaw begins his second season as the head coach of the highly successful men's and women's tennis

programs. A talented player, Earnshaw competed collegiately at Georgia College & State University and helped the Bobcats to four Top 10 seasons. Earnshaw earned his Bachelor's of Science degree in chemistry and Master's of Education in health and physical education from Georgia College & State.

Alan Segal Head Volleyball Coach

Alan Segal begins his second season as head volleyball coach after leading AASU to a 36-5 record in his first season.

Segal joined the Pirates after a two-year stint as head coach at Michigan Tech. Segal graduated from Cal-State Sacramento in 1982 with a Bachelor's of Science degree in recreation administration and is active in officiating as well, serving as one of the AVP's top-rated officials over the past 10 years.

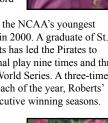


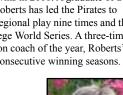












Alumni Arena @ Armstrong Sports Center



The Armstrong Atlantic State University's athletic department prides itself on having one of the finest athletic facilities not only in the conference, but in the region as well.

AASU's Sports Center, completed in July of 1995, immediately became a top basketball complex by hosting the 1998 and 1999 Peach Belt Athletic Conference basketball tournaments.

This 82,000 square foot multipurpose building provides expanded academic offerings in



spacious, modern surroundings. Students have a three-station computer lab, a 1,965 square foot weight training/fitness center with 21 Cybex machine exercise stations and a free weight area; four new classrooms, and two 3,535 square foot activity areas.

AASU's athletic teams play home events in a 4,000 seat arena that contains theatre-type seating for all spectators, and also plays host to a wide variety of social and sporting events.


Armstrong Sports Center Events

- 1998 & 1999 Peach Belt Athletic Conference Basketball Championships
- Georgia Special Olympics
- Georgia High School Basketball Regional Tournament
- Atlanta Hawks training camp
- Chamber of Commerce South Side Social
- 2000 Armstrong Atlantic State Pirate Volleyball Classic
- 1999 & 2000 Lady Pirate/Chatham Orthopaedic Associates Classic

Alumni Arena Men's Basketball Highs

Individual Most Points: 36 Jamaal Williams (UNF) vs. USCA, 2/21/98 Most Rebounds: 17 Jamaal Williams (UNF) vs. USCA, 2/21/98 David Loboja (Lander) vs. Clayton St., 2/21/98 Most Points by AASU Player: 29 Mario Anderson vs. GC&SU, 2/24/98 Robert Campbell vs. UNF, 1/19/00 Most Rebounds by AASU Player: 16, Greg Favors vs. Columbus State, 2/5/00 Team Most Points: 98 GC&SU vs. USC Aiken, 2/22/99 Most Points, Regulation: 96 AASU vs. Edward Waters, 12/15/97 Most Points, Both Teams: 191 GC&SU (98) vs. USC Aiken (93), 2/22/99 Most Points, Both Teams, Regulation: 176 AASU (94) vs. Clayton State (82), 2/16/99 Largest Victory Margin: 39 AASU (96) vs. Edward Waters (59), 12/15/97

The Pira Alumni <i>I</i>	_
Year	Record
1995-96	10-5
1996-97	10-5
1997-98	11-4
1998-99	10-4
1999-2000	9-3
5 Years	50-21





AASU Athletic Training



AASU athletic teams benefit from the fine athletic training staff, headed by medical director Dr. Spencer Wheeler and head athletic trainer William Buckley.

AASU's training room, part of the Armstrong Sports Center, sits adjacent to the fitness center and across the hall from the Pirate locker rooms. The room offers the most modern and advanced equipment to help players deal with injuries and rehabilitation.



Training Center Administration



Dr. Spencer Wheeler

Team Physician

Dr. Spencer Wheeler is the medical director and team physician for Armstrong Atlantic's athletic teams. Dr. Wheeler completed his medical school training at the Medical College of Georgia in 1985, and his orthopaedic training at the University of Florida. Wheeler served two sports medicine fellowships; one at Johns Hopkins Institute and one in Sydney, Australia. Dr. Wheeler served as the head of athletic care in Atlanta for the 1996 Summer Olympics.



William Buckley, ATC

Head Athletic Trainer

William Buckley begins his eighth year as the head athletic trainer at Armstrong Atlantic State University.

A member of the National Athletic Trainers Association, Buckley's responsibilities include the rehabilitation and prevention of injuries to AASU athletes, and the assigning of athletic training coverage for all practices and games of the Pirates' nine intercollegiate athletic teams.

Buckley earned a Bachelor's of Science degree in liberal arts from AASU in 1988 and a Master's degree in health science from Georgia Southern University in 1991.

Training Room Staff



Mylene Benito, ATC Asst. Athletic Trainer



J.C. Anderson, PT, ATC Curriculum Advisor



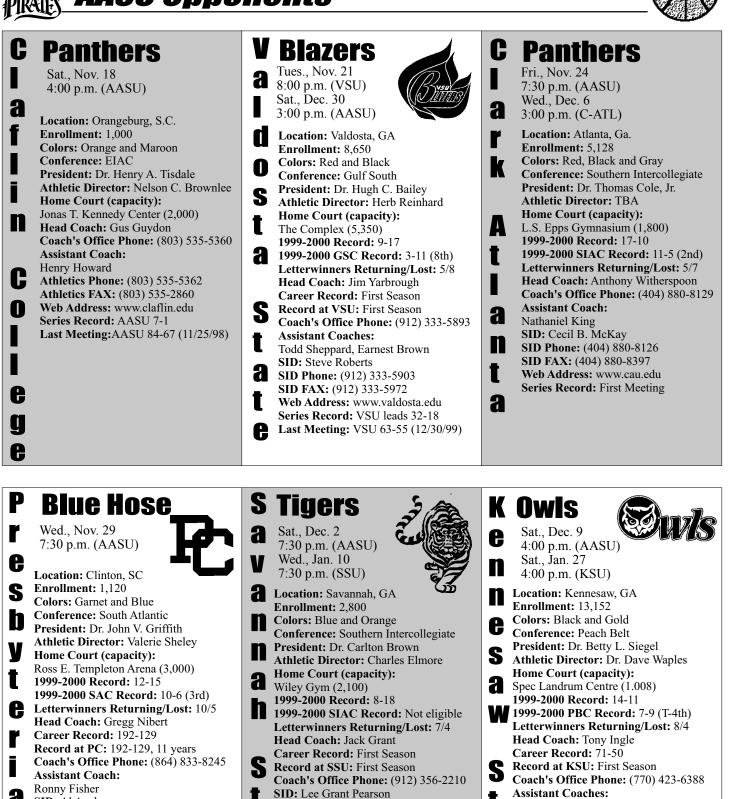
Sam Chapman, ATC Graduate Assistant



John Ellis, ATC Graduate Assistant







a SID: Al Ansley
b SID Phone: (864) 833-8252
c SID FAX: (828) 833-8323
c Web Address: www.presby.edu
c Series Record: AASU leads 1-0
Last Meeting: AASU 76-73 (1/5/89)

Web Address: www.savstate.edu
Series Record: AASU leads 15-13
Last Meeting: SSU 75-71 (ot) (12/4/99)

SID Phone: (912) 356-2446

SID FAX: (912) 353-5287

Jeff Jones, Stace Tedford

SID Phone: (770) 499-3217

Web Address: www.ksuowls.com

Series Record: AASU leads 10-7

Last Meeting: AASU 67-64 (1/29/00)

SID FAX: (770) 423-6665

SID: Steve Ruthsatz

3



AASU Opponents





Last Meeting: CSU 95-67 (3/4/00)

F

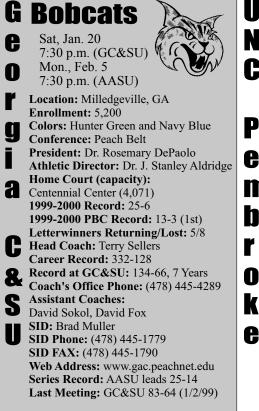
Last Meeting: AASU 76-65 (1/8/00)

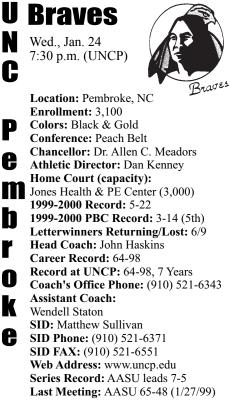
Last Meeting: AASU 83-75 (2/2/00)

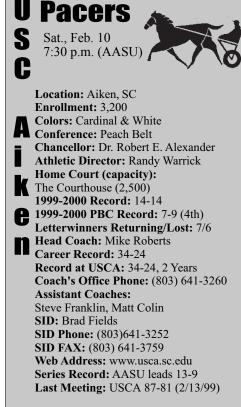


AASU Opponents













Disney Division II TipOff Classic





Disney's Wide World of Sports complex encompasses nine athletic venues and over 30 different sports. The 5,500 seat fieldhouse will host the 2000 Disney Division II Men's Basketball TipOff Classic from Fri., Nov. 10 to Sun., Nov. 12.



Disney's Division II Men's Basketball TipOff Classic 1999 Results

First Round

California (Pa) 63, Metro State 60 Charleston 88, Midwestern State 86 Minnesota-Duluth 76, Henderson State 63 Lander 68, Wayne State (Mich.) 63

Championship Semifinals

Charleston 90, California (Pa) 74 Lander 81, Minnesota-Duluth 80

Consolation Semifinals

Midwestern State 77, Metro State 76 Henderson State 78, Wayne State (Mi) 76

Seventh Place Game Metro State 80, Wayne State (Mi) 57

Fifth Place Game Midwestern State 66, Henderson State 64

Third Place Game California (Pa) 90, Minnesota-Duluth 86

> **Championship Game** Charleston 67, Lander 65

Division II TipOff Classic History

The Disney Division II TipOff Classic, in its fourth year of existence, originated at the Disney's Wide World of Sports complex in 1997.

Created by the Division II Commissioner's Association to help promote and publicize DII Men's Basketball on a nationwide scale, the inaugural tournament featured many close games, including the tournament championship, which Southern Indiana won by two points. In 1998, Kentucky Wesleyan captured the TipOff Classic title with an 80-69 win over Washburn and last year, Charleston took the title.

The Peach Belt has had three representatives in the four-year history of the tournament. AASU makes its debut in the Classic this season, while Columbus State finished runner-up in the 1997 Classic and Lander finished runner-up last year.

FOR IMMEDIATE RELEASE 3-16-00

AASU To Compete In Disney 2000 Division II TipOff Classic

SAVANNAH, Ga. – The Armstrong Atlantic State men's basketball team, coming off of its appearance in the PBC Tournament championship game just two weeks ago, has been selected to compete at the prestigious 2000 *Disney* Men's Division II Tip-Off Classic to begin the 2000-2001 basketball season.

The Pirates will be one of eight teams competing in the classic from Friday, November 10 to Sunday, November 12. This will be the fourth year of the classic, sponsored by the Division II Commissioner's Association and Disney's Wide World of Sports.

Last year, the Peach Belt sent Lander University and the Senators lost to Charleston (W.Va.) in the championship game by two points, 65-63. The trip will be the first for the Pirates to the Classic.

The field includes two teams ranked in the March 6 NCAA Division II National Rankings – No. 19 Wayne State (Neb.) and No. 24 Northern Kentucky, as well as perennial powerhouses Pittsburg State (Kan.) and Bentley (Mass.). St. Joseph's (Ind.), Southwestern State (Minn.) and Orlando-based Rollins round out the field.

"I think it shows that our conference has a lot of respect for our kids that are coming back next year," AASU head coach Griff Mills said. "For us to get to go and participate in a tournament that has eight of the better teams around the country in it, it'll be a challenge- but it'll be exciting."

Disney DII TipOff Classic Schedule

Friday, Nov. 10

1 p.m. -- AASU (16-13) vs. Bentley (17-11) 3:30 p.m. -- Northern Ky. (26-7) vs. Wayne St. (26-6) 6 p.m. -- Pittsburg State (16-13) vs. Rollins (17-10) 8:30 p.m. -- St. Joseph's (8-18) vs. SW State (18-10)

> **Saturday, Nov. 11** Consolation and championship semifinals.

Sunday, Nov. 12 Championship game and games for third, fifth and seventh place.







The Office of Sports Communications at Armstrong Atlantic State University thank you for your interest in AASU men's basketball. Should you need any further assistance in covering the Pirates during the 2000-2001 season, please do not hesitate to contact us:

> Office of Sports Communications Armstrong Atlantic State University Chad Jackson, Director 11935 Abercorn Street Savannah, GA 31419 Phone: (912) 961-3255 Fax: (912) 921-5571 email: jacksoch@mail.armstrong.edu

Thanks again for your coverage of the Pirates throughout the season.

Chad Jackson Director of Sports Communications

Media Credentials

Media credentials for photo and press are not needed, however seating on press row is limited. Requests for press row seating must be made in advance to Director of Sports Communications Chad Jackson via fax, email or phone at least two (2) days prior to each contest.

Radio Broadcasts

Opposing teams wishing to broadcast from Alumni Arena at the Armstrong Sports Center are welcome, however lines are limited. If you are planning on broadcasting an upcoming game, please contact Chad Jackson at least two (2) days prior to your contest.

Pre-Game Interviews

Requests for interviews with Armstrong Atlantic State players and coaches should be directed to Director of Sports Communications Chad Jackson. Arrangements will be made for players to call media members if a phone interview is requested - it is the AASU Athletic Department policy not to publicize student-athlete's home phone numbers.

Game Services

The Office of Sports Communications staff will furnish media representatives with game programs, pregame notes and statistics, in addition to halftime and final game statistics and play-by-play.

Press Area

The designated press area for Alumni Arena at the Armstrong Sports Center are on either side of the court. Seats are marked prior to each game and we ask that members of the media adhere to seating arrangements during the contest. Photo areas are at the baseline of either basket, but not directly behind the basket. The balconies



above each basket are also accessible for photographers an elevator is located at the southeast corner of the Sports Center.

Two press row phone lines are available for media members wishing to file from courtside. The numbers are (912) 921-5572 and (912) 921-5473. One phone will be provided on the officials' side of the court for each contest.

Post-Game Interviews

The Armstrong Atlantic State men's basketball locker rooms are closed to the media. Head coach Griff Mills and requested players will be brought out to those needing interviews following a 10-minute cooling off period.

AASU Local Media Coverage

Print:

Savannah Morning News Beat Writer: Jim Thomas Phone: (912) 652-0350 Fax: (912) 234-6522

Broadcast: WSAV-TV 3 (NBC) Sports Director: Erny Bonistall Phone: (912) 651-0300 WTOC-TV 11 (CBS) Sports Director: Rick Snow Phone: (912) 234-1111 WJCL-TV 22 (ABC) / WTGS-TV 28 (Fox) Sports Director: Brady Poscik / Rick Nyman Phone: (912) 921-222 / (912) 925-2287





1999-2000 Results/Statistics



1999-2000 Armstrong Atlantic State University Game Results

	Overall: 17-11 • Home: 10-4 •	Away: 5-7	• Neutral: 2-0 • P	BC: 10-8
DATE	OPPONENT	SCORE	HIGH SCORER	HIGH REBOUNDER
11/19/99	% vs. Livingstone	W 99-68	(23) David Koncul	(13) Greg Favors
11/20/99	% at Gardner-Webb	L 88-93	(23) Mick Jordan	(7) Greg Favors
11/23/99	VALDOSTA STATE	W 77-75	(16) David Koncul	(10) Greg Favors
12/1/99	at Fort Valley State	L 61-65	(13) Tavares Brown	(9) Thompson/Mainnemarre
12/4/99	at Savannah State	L 71-75 OT	(15) Tavares Brown	(13) Greg Favors
12/6/99	FORT VALLEY STATE	L 65-67	(15) Tavares Brown	(14) Greg Favors
12/11/99	* at Kennesaw State	W 76-70 OT	(25) David Koncul	(11) Greg Favors
12/17/99	BELMONT ABBEY	W 71-53	(17) Mick Jordan	(8) Greg Favors
12/18/99	LENOIR-RHYNE	L 62-69	(18) David Koncul	(7) Brown/Favors
12/21/99	at College of Charleston	L 43-52	(12) Mick Jordan	(5) Campbell/Westgeest
12/30/99	at Valdosta State	L 55-63	(17) Robert Campbell	(8) Favors/Rasic
1/2/00	* GEORGIA COLLEGE & STATE	L 68-70	(19) Cyrille Mainnemarre	(9) Greg Favors
1/5/00	* at Francis Marion	L 56-67	(14) Cyrille Mainnemarre	(12) Greg Favors
1/8/00	* LANDER	W 76-65	(23) Robert Campbell	(10) Greg Favors
1/15/00	* at Columbus State	W 74-71	(24) Robert Campbell	(7) Tavares Brown
1/19/00	* NORTH FLORIDA	W 70-60	(29) Robert Campbell	(9) Favors/Mainnemarre
1/22/00	* at Georgia College & State	L 81-96	(23) David Koncul	(10) Greg Favors
1/26/00	* UNC PEMBROKE	W 67-51	(17) Tavares Brown	(10) Greg Favors
1/29/00	* KENNESAW STATE	W 67-64	(24) Robert Campbell	(6) Tavares Brown
2/2/00	* at North Florida	W 83-75	(27) David Koncul	(7) Brown/Favors
2/5/00	* COLUMBUS STATE	W 87-82	(25) Cyrille Mainnemarre	(16) Greg Favors
2/12/00	* at USC Aiken	W 74-61	(17) Robert Campbell	(10) Greg Favors
2/16/00	* at Clayton College & State	L 68-73	(18) Robert Campbell	(10) Greg Favors
2/19/00	* USC SPARTANBURG	W 75-54	(15) Robert Campbell	(4) Three Players
2/23/00	* at Augusta State	L 89-91 20T	(20) Cyrille Mainnemarre	(7) Tavares Brown
2/26/00	* CLAYTON COLLEGE & STATE	W 66-53	(12) Three Players	(8) Greg Favors
3/2/00	! vs. UNC Pembroke	W 77-54	(14) David Koncul	(11) Greg Favors
3/3/00	! vs. Augusta State	W 69-46	(14) Mick Jordan	(10) Robert Campbell
3/4/00	! vs. Columbus State	L 67-95	(20) Tavares Brown	(5) Robert Campbell
* - Peach Bel	t Conference Games			

* - Peach Belt Conference Games

% - Gardner-Webb Dixie Rotary Classic (Boiling Springs, N.C.)

! - Peach Belt Conference Tournament (Greenwood, S.C.)

1999-2000 Pirate Cumulative Statistics

Player	GP/GS	MIN	FG-FGA	РСТ	3PMG-3PA	РСТ	FT-FTA	РСТ	OR-DR-TR	RPG	ТР	PPG	AST	то	BS	ST
Robert Campbell	29/28	940	168-345	.487	8-28	.286	91-124	.734	23-84-107	3.7	435	15.0	167	144	12	92
David Koncul	29/22	837	113-248	.456	71-156	.455	61-74	.824	17-60-77	2.7	358	12.3	33	47	6	27
Cyrille Mainnemarre	29/27	723	114-184	.620	0-0	.000	50-75	.667	42-94-136	4.7	278	9.6	32	90	34	19
Tavares Brown	29/22	794	95-198	.480	19-54	.352	41-58	.707	24-104-128	4.4	250	8.6	42	94	13	18
Greg Favors	29/27	720	88-148	.595	0-0	.000	25-41	.610	89-162-251	8.7	201	6.9	12	45	5	33
Mick Jordan	29/11	690	65-155	.419	53-127	.417	18-29	.621	11-34-45	1.6	201	6.9	40	41	0	28
Ronald Thompson	7/1	112	30-54	.556	1-1	1.000	9-14	.643	11-30-41	5.9	70	10.0	2	25	3	7
Bart Westgeest	27/3	345	27-60	.450	3-10	.300	11-21	.524	25-41-66	2.4	68	2.5	16	40	9	11
Vladimir Rasic	23/1	183	28-47	.596	4-10	.400	6-8	.750	7-25-32	1.4	66	2.9	17	16	6	3
Brian Hobbs	26/1	181	20-48	.417	12-37	.324	10-13	.769	3-14-17	0.7	62	2.4	12	10	1	8
Kevin Thomas	17/1	139	20-50	.400	6-17	.353	5-5	1.00	6-10-16	0.9	51	3.0	8	16	0	4
Conrad Hill	18/0	95	11-26	.423	2-5	.400	0-1	.000	14-20-34	1.9	24	1.3	9	12	1	1
Gabriel Bata	12/0	102	2-10	.200	0-3	.000	7-14	.500	2-10-12	1.0	11	0.9	1	11	0	3
Joel Lecoeuvre	5/1	64	3-9	.333	0-5	.000	0-3	.000	2-2-4	0.8	6	1.2	1	4	0	2
TOTALS	29/29	5925	784-1582	.496	179-453	.395	334-480	.696	314-742-1056	5 36.4	2081	71.8	392	600	90	256



1999-2000 Game-by-Game Statistics



Taam		рст		DCT	FTN4 FTA	рст		БГ	АСТ	то		сті	ртс
Team	FGM-FGA	<u>PCT</u>	<u>3PM-3PA</u>	<u>PCT</u>	FTM-FTA	<u>PCT</u>	<u>OR-DR-TR</u>	<u>PF</u>	<u>AST</u>	<u>T0</u>	BLK	<u>STL</u>	<u>PTS</u>
AASU	39-83	.470	8-24	.333	13-19	.684	21-41-62	18	13	10	8	9	99 (8
Livingstone % AASU	27-76 34-65	.355 .523	6-26 6-14	.231 .429	8-19 14-23	.421	19-27-46 19-24-43	16 30	8 11	15 27	23	7 11	68 88
Gardner-Webb %	28-68	.323	8-29	.429	29-36	.806	23-21-44	18	20	27	2	10	93
Valdosta State	27-70	.386	7-19	.270	14-21	.667	15-32-47	23	10	24	1	17	75
AASU	29-69	.380	8-23	.308	14-21	.458	15-32-47	18	18	28 28	2	17	73
AASU	26-39	.667	4-8	.500	5-7	.714	7-32-39	21	10	40	2	12	61
Fort Valley State	22-63	.349	7-25	.280	14-21	.667	14-8-22	13	14	16	1	12	65
AASU	27-59	.458	6-17	.353	11-18	.611	16-29-45	21	8	33	1	10	71
Savannah State	24-59	.407	8-23	.348	19-28	.679	10-20-30	19	10	17	3	10	75
Fort Valley State	26-63	.413	4-16	.250	11-21	.524	13-19-32	17	6	22	2	21	67
AASU	26-58	.448	5-18	.278	8-17	.471	20-28-48	20	18	34	3	14	65
AASU *	29-53	.547	6-13	.462	12-22	.545	8-29-37	19	18	21	7	6	76
Kennesaw State	26-66	.394	6-17	.353	12-16	.750	13-23-36	24	10	17	6	10	70
Belmont Abbey	20-66	.303	4-21	.190	9-23	.391	23-19-42	16	10	19	3	7	53
AASU	28-58	.483	8-16	.500	7-8	.875	12-32-44	23	20	21	4	13	71
Lenoir-Rhyne	23-45	.511	4-10	.400	19-24	.792	6-21-27	17	11	10	3	5	69
AASU	23-52	.442	8-20	.400	8-12	.667	11-18-29	22	12	16	6	7	62
AASU	17-49	.347	6-18	.333	3-6	.500	5-24-29	19	9	18	4	4	43
College of Charleston	19-51	.373	1-10	.100	13-25	.520	16-28-44	12	11	15	5	8	52
AASU	21-52	.404	3-12	.250	10-15	.667	10-31-41	22	9	23	1	4	55
Valdosta State	19-55	.345	3-17	.176	22-31	.710	8-23-31	15	9	9	2	12	63
Georgia College & State		.400	8-25	.320	10-19	.526	21-20-41	13	12	14	2	4	70
AASU *	28-62	.452	3-13	.231	9-11	.818	15-24-39	20	13	15	3	12	68
AASU *	23-52	.442	5-15	.333	5-9	.556	11-26-37	17	8	19	0	2	56
Francis Marion	24-58	.414	8-21	.381	11-16	.688	8-18-26	15	11	9	1	7	67
Lander	24-63	.381	7-23	.304	10-15	.667	8-15-23	18	11	11	3	15	65
AASU *	26-49	.531	7-14	.500	17-21	.810	11-34-45	19	18	25	5	6	76
AASU *	29-51	.569	7-16	.438	9-12	.750	7-18-25	13	14	20	1	7	74
Columbus State	27-59	.458	9-28	.321	8-9	.889	13-16-29	16	17	19	5	7	71
North Florida	23-53	.434	3-13	.231	11-17	.647	8-21-29	19	8	18	5	14	60 70
AASU *	25-53	.472	5-12	.417	15-20	.750	11-25-36	11	14	19	6	9 12	70
AASU *	31-59	.525 .492	7-20 8-23	.350	12-19 28-38	.632 .737	11-15-26	23	12 17	19 19	1	12	81 96
Georgia College & State UNC Pembroke	30-61 21-56	.492	5-23	.348 .238	4-8	.500	21-22-43 11-25-36	18 16	9	19	2	5	51
AASU *	21-50	.373	6-18	.238	13-18	.722	8-28-36	10	12	19	6	15	67
Kennesaw State	20-43	.465	4-10	.400	20-29	.722	7-19-26	16	12	17	2	5	64
AASU *	23-47	.489	1-10	.100	20-29	.870	7-22-29	21	8	16	$\frac{2}{3}$	10	67
AASU *	25-50	.500	5-12	.417	28-30	.933	12-21-33	15	9	18	2	8	83
North Florida	32-67	.478	8-18	.444	3-5	.600	16-14-30	26	18	13	$\tilde{0}$	10	75
Columbus State	26-62	.419	15-35	.429	15-20	.750	9-18-27	21	13	12	3	8	82
AASU *	32-55	.582	5-13	.385	18-24	.750	8-29-37	12	19	15	6	3	87
AASU *	29-47	.617	7-14	.500	9-13	.692	7-22-29	16	17	19	0	8	74
USC Aiken	18-52	.346	10-33	.303	15-19	.789	13-14-27	14	15	15	1	6	61
AASU *	25-51	.490	7-10	.700	11-16	.688	7-26-33	16	13	21	1	7	68
Clayton College & State		.460	5-18	.278	10-15	.667	11-22-33	15	17	12	5	16	73
USC Spartanburg	16-47	.340	6-16	.375	16-19	.842	16-13-29	12	8	24	2	6	54
AASU [*]	27-45	.600	8-15	.533	12-14	.857	7-15-22	21	16	18	2	12	74
AASU *	37-61	.607	8-17	.471	7-9	.778	6-24-30	24	16	23	3	10	89
Augusta State	29-64	.453	6-26	.231	27-33	.818	15-17-32	15	16	18	1	14	91
Clayton College & State		.408	8-19	.421	5-11	.455	9-14-23	18	6	22	1	7	53
AASU *	24-43	.558	6-14	.429	12-18	.667	8-23-31	16	18	24	5	7	66
UNC Pembroke	17-43	.395	7-17	.412	13-21	.619	4-18-22	21	10	19	3	7	54
AASU !	28-62	.452	8-22	.364	13-21	.619	18-24-42	15	16	13	1	11	77
AASU !	25-54	.463	5-15	.333	14-19	.737	12-30-42	21	13	17	2	5	69
Augusta State	12-47	.255	6-25	.240	16-29	.552	11-19-30	18	3	15	3	6	46
Columbus State	31-60	.517	11-25	.440	22-25	.880	14-34-37	14	21	9	1	9	95
AASU !	24-49	.490	11-20	.550	8-12	.667	4-16-20	18	10	16	2	5	67

* - Peach Belt Conference

% - Gardner-Webb Dixie Rotary Classic (Boiling Springs, N.C.)

! - Peach Belt Conference Tournament (Greenwood, S.C.)





The Peach Belt Conference concludes its first decade of competition this season as the 2000-2001 athletic year marks the 10th season.

In its short history the league has established itself as one of the premiere Division II conferences in the country.

The 1999-2000 season was no exception with Lander University bringing home its eighth consecutive NCAA Division II men's tennis national championship and Kennesaw State University advancing to the NCAA Division II softball finals. Peach Belt schools have now won 19 national championships and finished second 13 times in the past five years.

The seven charter members were

Peach Belt National Champions

Men's Baseball

mun ə Daəunan	
Kennesaw State	1994*
Kennesaw State	1996
Men's Golf	
Columbus College	1992
Columbus College	1994
Columbus State	1997
Men's Tennis	
Lander University	1991*
Lander University	1992*
Lander University	1993
Lander University	1994
Lander University	1995
Lander University	1996
Lander University	1997
Lander University	1998
Lander University	1999
Lander University	2000
Women's Tennis	
Armstrong State	1995
Armstrong State	1996
Women's Softball	
Kennesaw State	1995
Kennesaw State	1996

Armstrong State College, Columbus College, Francis Marion College, Georgia College, Lander College, The University of South Carolina at Aiken, and The University of South Carolina at Spartanburg. The name Peach Belt Athletic Conference was adopted in January, 1990, then modified in the summer of 2000 with the dropping of the word 'Athletic' to its current name, the Peach Belt Conference.

Augusta College applied and was accepted in November, 1990, with the effective date of membership on July 1, 1991. Another college joined the Peach Belt on July 1, 1992,

> when Pembroke (N.C.) State University officially became a member. Kennesaw State University located in Marietta, GA, became the tenth full member of the conference on July 1, 1994. The league accepted its 11th member when Clayton State College, located in Morrow, GA., was accepted in June 1995.

Armstrong Atlantic State has fared very well in the Peach Belt, capturing conference championships in baseball, men's basketball, men's and women's tennis and last year adding its first-ever softball conference championship. Last season also saw four of the conference's Players of the Year come from Armstrong Atlantic State: Kris Bringewatt (volleyball), Robert Campbell (men's

Peach Belt Members

Armstrong Atlantic State University Augusta State University Clayton State College & University Columbus State University Francis Marion University Georgia College & State University Kennesaw State University Lander University University of North Carolina at Pembroke University of North Florida University of South Carolina at Aiken University of South Carolina at Spartanburg

> basketball), Stephanie Kovacic (women's tennis) and Annie Sells (softball).

Former Augusta College basketball coach and athletic director Marvin Vanover was named the interim commissioner in April, 1990, and served in that capacity until his appointment as the conference's first full-time commissioner in July, 1991. The conference has established an office in Augusta, GA, which houses the commissioner and his staff.



Peach Belt Conference Quick Facts

Address: P.O. Box 204290 Augusta, GA 30917-4290 Founded: December 3, 1989 Phone Number: (706) 860-8499 Fax Number: (706) 650-8113 Website: www.peachbelt.com

Commissioner: Marvin Vanover **Dir. of Media Relations:** TBA **Admin. Asst.:** Susan Curwen



Peach Belt Conference



1999-2000 Peach Belt Conference **Final Standings**

North Division									
School	P	BC	Home	Away	Overall	Home	Away	Neutral	
Augusta State	12-4	.750	7-1	5-3	17-11.607	8-3	5-7	4-1	
Lander	12-4	.750	7-1	5-3	21-9 .700	13-2	5-6	3-1	
UNC Pembroke	6-10	.500	4-4	2-6	16-11 .593	9-4	4-6	3-1	CONNEE
USC Spartanburg	6-10	.500	3-5	3-5	12-16.429	7-7	3-9	0-2	CONFERENCE
USC Aiken	5-11	.313	2-6	3-5	13-12.520	5-6	5-6	3-0	
Francis Marion	5-11	.313	4-4	1-7	9-17 .571	5-5	2-9	2-3	
South Division									South Atlantic Regional
School	P	BC	Home	Away	Overall	Home	Away	Neutral	GC&SU 92, Gardner-Webb 81
*Georgia College & State	13-3	.813	8-0	5-3	25-6 .807	11-0	8-4	6-2	CSU 80, Virginia Union 60
Armstrong Atlantic State		.688	6-1	5-4	16-13.552	9-3	4-9	3-1	GC&SU 72, Winston Salem 68
xColumbus State	8-8	.500	5-3	3-5	22-10.688	10-3	6-6	6-1	CSU 67, Wingate 57
Clayton College & State	7-9	.438	6-2	1-7	11-15 .423	8-4	3-10	0-1	GC&SU 68, CSU 62
Kennesaw State	7-9	.439	4-4	3-5	14-11.560	7-4	5-6	2-1	NCAA DII Elite Eight
North Florida	4-12	.250	4-5	0-7	9-17 .346	7-7	1-10	1-0	Seattle Pacific 77, GC&SU 65

PPG

18.2

17.1

17.0

17.0

16.8

16.4 15.0

14.8

1999-2000 Peach Belt Conference Statistical Leaders

Scoring						
Player (Team)		G	FG	3FG	FT	Pts
1. Sedessa Fisher (UNF)	26	164	40	104	472
2. Will Tucker (FMU)		26	149	52	94	444
3. Koran Godwin (UNF)	26	138	45	121	442
4. Geoff Brower (LU)		30	167	69	106	509
5. Nick Patrick (KSU)		24	138	4	122	402
6. Theotis Gibson (UNC	CP)	27	169	0	106	444
7. Robert Campbell (A	ASU)	29	168	8	91	435
8. Demetric Hymes-Tay	lor (ASU)	28	138	42	97	415
9. Festus Hawkins (ASU	J)	28	140	0	126	406
10. Travis Crutcher (CS	Ú)	29	130	91	68	419
Rebounding		A	ssists	5		
Player (Team)	RPG	P	layer	(Team	I)	
1. Rials (CC&SU)	9.7	1.	Camp	bell (A	ASU)	5

1.40

1.31

1. Rials (CC&SU)	9.7
2. Patrick (KSU)	9.0
3. Robinson (USCA)	8.9
4. Favors (AASU)	8.7
5. Hawkins (ASU)	8.0
6. Jenkins (UNF)	7.7
7. Lewis (CSU)	6.7
8. Joseph (GC&SU)	6.4
Moore (LU)	6.4
10. Jones (GC&SU)	6.2
Blocked Shots	
Player (Team)	BPG
1. Rials (CC&SU)	2.18
2. Hawkins (ASU)	2.10
3. Patrick (KSU)	1.58
5. I union (100)	1.50

4. Benjamin (CC&SU)

5. Jenkins (UNF)

20	150			110	11.0						
28	140	0	126	406	14.5						
29	130	91	68	419	14.4						
Δ	ssists										
Player (Team) APG											
1. Campbell (AASU) 5.76											
	. Crutche			5	.21						
	. Bruer (.68						
	. Womac			4	.56						
	. Lane (I		-)	4	.48						
	teals	,									
	layer (1	Team	a l	S	PG						
	. Campb				.17						
	. Crutche				.72						
2	Lane (I	·	0)		.72						
4	. Strong)		.65						
	. Steensl				.16						
				0) 2	.10						
	ield Go				OT						
	layer (1				PCT						
1	. Mainn	emari	re (AA	ASU) .(520						
2	. Richard	dson (CSU)		508						
	Moore	(LU)			508						
4	. Favors	(AAS	5U)	.4	595						
5	. Rials (O	CC&S	U)		587						

1999-2000 Peach Belt All-Conference Teams

First Team

Geoff Brower, Lander **Robert Campbell, Armstrong Atlantic State** Earl Grant, Georgia College & State Demetric Hymes-Taylor, Augusta State Julius Joseph, Georgia College & State David Loboja, Lander

Second Team

Travis Crutcher, Columbus State Sedessa Fisher, North Florida Theotis Gibson, UNC Pembroke Festus Hawkins, Augusta State Nick Patrick, Kennesaw State Will Tucker, Francis Marion

Player of the Year: Robert Campbell, AASU Co-Freshman of the Year: Chris Conklin, CSU

Charles Sullivan, FMU Coach of the Year: Terry Sellers, Georgia C&SU

2000-2001 PBC Players of the Week

Dec. 6	Chris Robinson	USC Aiken
Dec. 13	Greg Favors	Armstrong Atl. St.
Jan. 3	Theotis Gibson	UNC Pembroke
Jan. 10	Shawn Strong	Columbus State
Jan. 17	Demetric Hymes-Taylor	
Jan. 24	Mike Jones	Georgia C&SU
Jan. 31	Demetric Hymes-Taylor	Augusta State
Feb. 7	Robert Campbell	Armstrong Atl. St.
Feb. 14	Travis Crutcher	Columbus State
Feb. 21	David Loboja	Lander
Feb. 28	Festus Hawkins	Augusta State



Peach Belt Conference Year By Year



1 USCS* 12.2 1.1 USCS* 12.2 1.2 Lander 10.0 1.1 USCS* 12.2 1.2 Lander 10.0 1.1 USCS* 12.1 1.2 Lander 10.0 1.1 1.0												
1 USCS* 12.2 2.4 1.1 USCS* 12.2 1.1 1.1 1.1 1.2 1.2 1.1 1.1 1.1 1.1 1.2 1.1		1		?	<i>1992</i>		1			1994	-1995	
Ubsses Hacket, USCS Jines Grading, LSCS Jines Adding, LSCS All-Conference	1. USCS * 12-0 26-3 2. FMU 8-4 22-10 3. ASC 6-6 18-10 GC 6-6 19-12 5. Columbus 4-8 12-13 6. USCA 3-9 14-17 Lander 3-9 11-17 * NCAA participant	 USCS Augu Colur USCA FMU ASC GC Landa NCAA 	S* 12-2 sta 9-5 mbus 9-5 A 8-6 7-7 5-9 er 1-13 A participant II-Conferenc	24-6 17-11 22-8 12-16 19-12 <i>16-12</i> 9-20 2-26	 USCA Augusta FMU USCS ASC Columbus Pembroke GC Lander 	$\begin{array}{cccccccccccccccccccccccccccccccccccc$	1. Colu 2. Land 3. Augu Pemil 2. USC 3. 6 FMU 5. USC 3. 8. ASC 9. GC 2. Kenn	$\begin{array}{rrrr} \text{mbus} & 11-5 \\ \text{er} & 10-6 \\ \text{sta} & 9-7 \\ \text{roke} & 9-7 \\ \text{S} & 9-7 \\ \text{S} & 7-9 \\ \text{A} & 7-9 \\ & 6-10 \\ & 4-12 \\ \text{esaw} & 0-0 \end{array}$	19-10 21-8 17-11 14-12 17-9 13-14 12-15 <i>12-16</i> 9-18	<i>I. ASC</i> * 2. Lander* FMU USCS 5. Columbus 6. GC 7. Pembroke 8. USCA KSC 10. Augusta	$\begin{array}{ccccccc} 14-4 & 20-11 \\ 12-6 & 21-9 \\ 12-6 & 17-10 \\ 12-6 & 18-10 \\ 10-8 & 20-9 \\ 9-9 & 15-12 \\ 7-11 & 10-17 \\ 5-13 & 9-18 \\ 5-13 & 8-19 \\ 4-14 & 9-19 \end{array}$	
Chers Davis, ASC Greg Gibbon, USCA Maincie Walker, LU Second Team Wills Woodruft, USCS Jum Walker, CC Franklin Relamy, EWU Jum Walker, USCS Coecho of the Year Jerry Waters, USCS Frist Team Frist Team Derd. Nearon, CC Franklin Relamy, EWU Jum Walker, CC Franklin Relamy, EWU Jum Walker, USCS Coecho of the Year Jerry Waters, USCS Frist Team Frist Team Derd. Nearon, CC Larp Blacker, AC Carlon Farr, MU Jum Walker, USCS Coecho of the Year Jerry Waters, USCS Frist Team Carlon Farr, FMU Score of Table, USCS Coecho of the Year Jerry Waters, USCS Frist Team Carlon Farr, FMU Jum Walker, AC Carlon Farr, MU Jum Walker, USCS Coecho of the Year Jerry Waters, USCS Frist Team Carlon Farr, FMU Jum Walker, AC Carlon Farr, MU Jum Walker, USCS Coecho of the Year Jerry Waters, USCS Frist Team Carlon Farr, FMU Jum Walker, AC Carlon Farr, FMU Jum Walker, FMU Jum Walker, AC Carlon Farr, FMU Jum Walker, FMU Jum Walker, FMU Jum Walker,		Ulvs		SCS	All-Con	<i>ference</i>			c e	-	1	
Durrell Flowers, GC Mike Goreite, GC Carlton Farr, FMU Hall MeMans, LU Dell Lewis, GC Second Team Second Team Uyses Hacket, USCS Boblie of the Year Carlton Farr, FMU Dell Lewis, GC Bill Hamided, LU Darmer McDuffe, USCS Mile Muther, GC Loan More, SUCS Loan More, SUCS Death for year Jerry Waters, USCS Carlton Farr, FMU Player of the Year Bill Hamided, LU Player of the Year Boblie of the Year Boblie of the Year Jerry Waters, USCS Dysses Hacket, USCS Carlton Farr, FMU Player of the Year Boblie of the Year Jerry Waters, USCS Dysses Hacket, USCS Boblie of the Year Boblie of the Year I columbus Flags5-1936 TEAM Plags6-1997 Roke of the Year 1 Columbus 15:3 2.66-1 CRSUB 2.25-1 Scont of the Year 1. Columbus 15:3 2.66-1 Scostb of 15:2 2.6 2.7 1. Columbus 15:3 2.7 1.8 1.927-1938 1937-1938 1. Columbus 15:3 2.6 2.7 1.8 1.927-1938 1. Columbus 15:3 2.6 2.7 1.8 2. Columbus State 15:3 2.6 2.7 1.8 2. Scontin feam Plagsont fibson fean 1.927-1938 <	Chris Davis, ASC Greg Gibson, USCA Maurice Walker, LU Seconti Team Willis Woodruff, USCS Juan Walton, CC	Ty Gre Ke De <i>F</i>	vrone Avery, C eg Gibson, USC eenan Mann, A erek Stewart, A Second Tean Phil Clark, ASC	C CA C C	Derek St Marcel Be Larry Bla Arnold S Shaw Black	ewart, AC oggs, FMU keney, AC Smith, CC kmon, USCA	Dway L Ca B	illiam Adair, A ne Prioleau, U arry Person, L Irlton Farr, FM ill Hanford, L	JSCS U IU U	Carlton William Larry P Robbie Tu Isaac Ca	Farr, FMU Adair, AC erson, LU urner, USCS amon, CC	
Jerry Waters, USCS Utysses Hackett, USCS Bookie of the Year Kenny Coleman, GC Bookie of the Year Frank Smith, PSC Bookie of the Year Carlon Farr, FMU 1995-1996 1995-1996 1995-1997 1995-1997 1997-1998 William Adair, AC Coach of the Year Finis Hone, USCA Coach of the Year Finis Hone, USCA 1997-1998 1997-1998 1 Columbus* 1-5 2-66 1-5 Columbus State 1-5 1-5 1-5 1-5 1-5 1-5 1-5 1-5 1-5 1-5 1-5 1-5 1-6 1-4 1-4 1-1 1-3 2-7 1-4 1-6 1-3 2-7 1-4 1-6 1-3 2-7 1-4 1-6 1-4 1-4 1-1 1-3 2-7 1-4 1-6 1-4 1-4 1-4 1-4 1-4 1-4 1-4 1-4 1-4 1-4 1-4	Darrell Flowers, GC Mike Goettie, GC Co-Players of the Year Ulysses Hackett, USCS Willie Murdaugh, USCS	rrell Flowers, GC like Goettie, GC layers of the Year ses Hackett, USCS Carlton Farr, FMU Hal McManus, LU Dell Lewis, GC Rookie of the Year		Larry Blakeney, ACCarlton Farr, FMUHal McManus, LUDell Lewis, GCTyrcBillDarrenCarlton Farr, FMUDe		organ, PSC Drr, USCA nford, LU Duffie, USCS ewis, GC	Ty Ma L Jon	rone Orr, USC nnon Zellner, <i>lock Page, ASC</i> ance Posey, C athan Allard, I	CA GC C C PSC	Dusan S Craig Fu Rosendo F Brian G Quentin	<i>tevic, ASC</i> rgeson, CC Bryden, PSU <i>reen, ASC</i> Smith, LU	
Image: Construction of the Year Herbert Greene, CC Player of the Year Derek Stewart, AC Player of the Year Derek Stewart, AC Player of the Year Coach of the Year Derek Stewart, AC 1995-1996 TEAM PBG-1997 TEAM PBG-1997 Coach of the Year Darek Stewart, AC Coach of the Year Derek Note, USCA Player of the Year Carton Farr, FAU Coach of the Year Carton Farr, FAU 1995-1996 TEAM PBG-1997 TEAM PBG-YEAR 1997-1998 Coach of the Year Carton Farr, FAU 1 Columbus* 14-3 24-5 1-6 1-6 1-6 1-6 1-6 2 Columbus State 15-3 2-6 1-6 1-6 1-6 1-6 1-6 3 USCS* Armstrong Mar 15-13 5-10 1-12 1-3 1-6 1-17 3 Columbus State 1-12 5 1-16 1-16 1-17 1-4 1-4 1 Scata 6-11 12-16 5 1-16 1-16 1-16 1-4 1-4 1-3 2-57 2 Armstrong Mar S-13 8-19 1-16												
Igg5-1gg6 Igg6-1gg7 Igg6-1gg7 Igg7-1gg8 Igg8 Igg8 <thigg8< th=""> <thig< td=""><td></td><td></td><td></td><td>-</td><td>Player o</td><td>f the Year</td><td>Pla</td><td>yer of the Y</td><td>ear</td><td>Player o</td><td>of the Year</td></thig<></thigg8<>				-	Player o	f the Year	Pla	yer of the Y	ear	Player o	of the Year	
1995-19961997-19981995-1996TEAMPBC-1997TEAMPBC-19971995-1998TEAMPBC-19971995-1998TEAMPBC-19971995-1998TEAMPBC YEAR1. GC&SU*1997-1998NontriaColumbus*15.2Columbus State 12-625.7Second TeamTEAMPBCSecond TeamSecond TeamClayton State6.1Augusta State 5-139.1Augusta State 5-139.1Augusta State 5-139.1Augusta State 5-139.1Augusta State 5-139.1Augusta State 5-138.1Augusta State 5-139.1Augusta State 5-138.1Augusta State 5-139.1Augusta State 6-07.1Augusta State 6-01.5Augusta State 6-01.5Augusta State 7-1Augusta State 7-1Augusta State 7-19 <th cols<="" th=""><th></th><th></th><th></th><th></th><th></th><th></th><th></th><th></th><th></th><th></th><th></th></th>	<th></th>											
TEAMPBCYEARTEAMPBCYEARNORTH1. Columbus*15-326-61. GC&SU*16-225-510-173. USC 3*13-523-83. Kennesaw State12-620-71. USC S*13-322-74. Lander11-719-8USC Spartanburg 12-619-101. USC S*13-325-75. Pembroke State8-1015-135. Armstrong Atl. St. 10-816-121. USC S*11-520-103. Francis Marion 8-816-125. Pembroke State8-1012-155. Armstrong Atl. St. 10-816-124. USC Aiken7-104. USC Aiken7-914-127. Augusta6-1211-167. USC Aiken7-1112-155. UNC Pembroke 6-1210-174. USC Aiken7-914-128. Armstrong State5-139-177. USC Aiken7-138-1910. Francis Marion 5-138-1910. Francis Marion 5-138-19Clayton State0-7199. Augusta State5-138-191. Columbus State 9-718-10AH-ConferenceHirs TeamKenisy Adair, KSUSecond TeamSecond Team15-121. Columbus State 9-718-10Rosendo Bryden, PSUKenisy Adair, KSUSecond TeamMerk More, USCAMarshall Dibble, LUNorth Florida4-1210-17* NCAA participantSecond TeamDerek Moore, USCASecond TeamSecond TeamGeoff Brower, LUMarshall Dibble, LUJerk Moore, USCASecond TeamGeoff Brower, LUMa	1995-1996		19	96-19		1	1997-19	98		<i></i>	998	
Air-conterenceIn-conterenceFirst TeamRosendo Bryden, PSUCraig Furgeson, CCTim Jones, GCTim Jones, GCJaac Camon, CCMarshall Dibble, LUMarshall Dibble, LUNathan Norman, USCSSecond TeamDerek Moore, USCADerek Moore, USCADonald Lockhart, LUKenisy Adair, KSCAdar, KSCAdar, KSCBonkie of the YearDerek Moore, USCAPlayer of the YearMarshall Dibble, LUPlayer of the YearMarshall Dibble, LUPlayer of the YearMarshall Dibble, LUPlayer of the YearMarshall Dibble, LUPrek Moore, USCADerek Moore, USCA <t< th=""><th>1. Columbus* 15-3 2 2. Georgia College 14-4 2 3. USCS* 13-5 2 4. Lander 11-7 1 5. Pembroke State 8-10 1 Kennesaw State 8-10 1 7. Augusta 6-12 1 8. Armstrong State 5-13 1 USC Aiken 5-13 8 Clayton State 0-0 7</th><th>6-6 1-7 3-8 9-8 5-13 2-15 1-16 2-14 -17 -19 -19</th><th> GC&SU* Columbus S Kennesaw S USC Sparta Armstrong Lander USC Aiken UNC Pemb Augusta Sta Francis Ma Clayton Sta </th><th>16 State 13 State 12 nburg 12 Atl. St. 10 8- 7- roke 6- ate 5- arion 1- te 0-</th><th>5-2 25-5 3-5 19-8 2-6 20-7 2-6 19-10 1-8 16-12 10 15-12 11 12-15 12 10-18 13 8-19 17 3-25</th><th> USCS* Francis M USC Aike Lander UNC Perr Augusta S Columbus Armstrong Kennesav </th><th>PB arion 12- n* 11- 5-1 5000000000000000000000000000000000000</th><th>3 22-7 4 16-11 5 20-10 1 12-15 3 7-20 3 5-22 4 26-7 5 18-11 6 18-10</th><th>1. Au Lau 3. Fra 4. US 5. UN 6. US 1. GC 2. Co <i>Arr</i></th><th>AM I gusta State I nder * I incis Marion S C Aiken I IC Pembroke I C Spartanburg S S&SU I Iumbus State I nstrong Atl. St. S</th><th>PBC YEAR 13-3 19-10 13-3 25-7 3-8 16-12 7-9 14-14 3-13 5-22 2-14 4-23 W 13-3 13-3 24-5 9-7 18-10 9-7 17-11</th></t<>	1. Columbus* 15-3 2 2. Georgia College 14-4 2 3. USCS* 13-5 2 4. Lander 11-7 1 5. Pembroke State 8-10 1 Kennesaw State 8-10 1 7. Augusta 6-12 1 8. Armstrong State 5-13 1 USC Aiken 5-13 8 Clayton State 0-0 7	6-6 1-7 3-8 9-8 5-13 2-15 1-16 2-14 -17 -19 -19	 GC&SU* Columbus S Kennesaw S USC Sparta Armstrong Lander USC Aiken UNC Pemb Augusta Sta Francis Ma Clayton Sta 	16 State 13 State 12 nburg 12 Atl. St. 10 8- 7- roke 6- ate 5- arion 1- te 0-	5-2 25-5 3-5 19-8 2-6 20-7 2-6 19-10 1-8 16-12 10 15-12 11 12-15 12 10-18 13 8-19 17 3-25	 USCS* Francis M USC Aike Lander UNC Perr Augusta S Columbus Armstrong Kennesav 	PB arion 12- n* 11- 5-1 5000000000000000000000000000000000000	3 22-7 4 16-11 5 20-10 1 12-15 3 7-20 3 5-22 4 26-7 5 18-11 6 18-10	1. Au Lau 3. Fra 4. US 5. UN 6. US 1. GC 2. Co <i>Arr</i>	AM I gusta State I nder * I incis Marion S C Aiken I IC Pembroke I C Spartanburg S S&SU I Iumbus State I nstrong Atl. St. S	PBC YEAR 13-3 19-10 13-3 25-7 3-8 16-12 7-9 14-14 3-13 5-22 2-14 4-23 W 13-3 13-3 24-5 9-7 18-10 9-7 17-11	
Rosendo Bryden, PSU Craig Furgeson, CC Tim Jones, GCKenisy Adair, KSU Sherman Fuller, CSU Tim Jones, GC & SU Larry Coates, CSU Marshall Dibble, LU Nathan Norman, USCSMensure filter, CSU Tim Jones, GC & SU Larry Coates, CSU Marshall Dibble, LU Nathan Norman, USCSAll-Conference First Team Derick Stroud, CC & SU Terry Leonard, USCS Juan Wiley, USCA Larry Coates, CSU Juan Wiley, USCA Larry Coates, CSU Juan Wiley, USCA Larry Coates, CSU Alten Wilson, FMU Kendrick Smith, USCAAll-Conterence First Team Derick Stroud, CC & SU Terry Leonard, USCS Juan Wiley, USCA Larry Coates, CSU Alten Wilson, FMU Kendrick Smith, USCAAll-Conterence First Team Derick Stroud, CC & SU Larry Coates, CSU Alten Wilson, FMU Kendrick Smith, USCAAll-Conterence First Team Derick Stroud, CC & SU Antoine Stokes, UNF Julius Joseph, GC & SU Juan Wiley, USCABerk Moore, USCA Mike Brown, GC Donald Lockhart, LU Kenisy Adair, KSC Adam Miller, ACRookie of the Year Oliver of the Year Oliver of the Year Tim Jones, GC & SUMick Paint Conley, CC & SU Marcus Largston, GC & SU Marcus Langston, GC & SU Mareus Langston, GC & SU Marshall Dibble, LUHeaver of the Year Player of the Year Tim Jones, GC & SUAll-Conterence First Team Derick Moore, USCA Terry Leonard, USCS LeVar Conley, CC & SU Marcus Langston, GC & SU Selvick Adderly, KSUAll-Conterence Buench of the Year Calvin Hill, CSU Marcus Langston, GC & SU Second Team Marshall Dibble, LUAll-Conterence Buench of the Year Calvin Hill, CSU Marcus Langston, GC & SU Second Team Marshall Dibble, LUAll-Conterence Buench of the Year Terry Leonard, USCS Calvin Hill, CSU Marcus Langston, GC & SU						5. Clayton S North Flor	tate 4-1 rida 4-1	2 12-16	5. Cla 6. Ke	nyton State 7 nnesaw State 4	7-9 15-12	
Donald Lockhart, LU Nenisy Adair, KSC Adam Miller, ACKelian Livingston, LU Jerry Kline, AASUDerek Moore, USCA Terrence Gist, USCS LeVar Conley, CC&SUGeoff Brower, LU Robert Campbell, AASU Derek Moore, USCARookie of the Year Derek Moore, USCARookie of the Year Oliver Ottley, ASUDerek Moore, USCA Calvin Hill, CSU Marcus Langston, GC&SUGeoff Brower, LU Robert Campbell, AASU Derek Moore, USCAPlayer of the Year Marshall Dibble, LUPlayer of the Year Tim Jones, GC&SUPlayer of the Year Tim Jones, GC&SUPlayer of the Year Tim Jones, GC&SUPlayer of the Year Player of the Year Derek Moore, USCAPlayer of the Year Tim Jones, GC&SUPlayer of the Year Player of the Year Player OTY: Kavossy Franklin, ASU	Rosendo Bryden, PSU Craig Furgeson, CC Tim Jones, GC Isaac Camon, CC Marshall Dibble, LU Nathan Norman, USCS Second Team Derek Moore, USCA David Bright, USCS	Rosendo Bryden, PSUKenisy Adair,Craig Furgeson, CCSherman FulleTim Jones, GCTim Jones, GCIsaac Camon, CCLarry Coates,Marshall Dibble, LUMarshall Dibble, LUNathan Norman, USCSNathan NormanSecond TeamSecond TeamDerek Moore, USCADerek Moore, USCSDavid Bright, USCSDerek Moore,		Kenisy Adair, KSU Sherman Fuller, CSU Tim Jones, GC&SU Larry Coates, CSU Marshall Dibble, LU Nathan Norman, USCS ony Edmundson, GC&SU		Derr Ter Ju La Al Ken	All-Conference First Team Derrick Stroud, CC&SU Terry Leonard, USCS Juan Wiley, USCA Larry Coates, CSU Allen Wilson, FMU Kendrick Smith, USCA		- NC	All-Conference First Team Robert Conley, CC&SU Kavossy Franklin, ASU Julius Joseph, GC&SU Antoine Stokes, UNF Julius Teal, KSU Juan Wiley, USCA		
Player of the Year Player of the Year Marshall Dibble, LU Tim Jones, GC&SU Player of the Year: Will Tucker, FMU Player OTY: Kavossy Franklin, ASU	Donald Lockhart, LU Kenisy Adair, KSC Adam Miller, AC Rookie of the Year		Keliar <i>Jerr</i> Chris Rool Oliv	n Livingst <i>y Kline, A</i> s Brown, V k ie of the er Ottley,	ton, LU Derek Moore, USCA AASU Terrence Gist, USCS UNCP LeVar Conley, CC&SU Mario Anderson, AASU Calvin Hill, CSU ASU Marcus Langston, GC&SU			Geoff Brower, LU Robert Campbell, AASU Maulvi Lewis, CSU Derek Moore, USCA Shawn Strong, CSU				
Deach of the Very Dispersion of the Very Level Costs (SUL			-						IU	, in the second s	<i>,</i>	
Coach of the YearCoach of the Year: Gary Tuell, ASUHerbert Greene, CCTerry Sellers, GC&SUCoach of the Year: Ed Conroy, FMU	Coach of the Year		Coa	ch of the	e Year				J Coa	-	, í	



PBC Tournament History



1992 (at Augusta)

Quarterfinals (1) USC Spartanburg 69, (8) Lander 52 (5) Francis Marion 81, (4) USC Aiken, 64 (7) Georgia College 87, (2) Augusta 79 (3) Columbus 105, (6) Armstrong State 92

Semifinals

USC Spartanburg 55, (5) Francis Marion 48
 Columbus 95, (7) Georgia College 87

Championship Columbus 86, USC Spartanburg 76

> **All-Tournament Team** Ulysses Hackett, USC Spartanburg Jessie Fleming, Columbus Dell Lewis, Georgia College Mike Sanda, Columbus

> > **Tournament MVP** Tyrone Avery, Columbus

1997 (at Milledgeville) First Round

Francis Marion 63, USC Aiken 60 UNC Pembroke 65, Augusta State 51

Quarterfinals

Armstrong Atlantic 70, Kennesaw State 66 Columbus State 74, Francis Marion 46 Georgia College 70, UNC Pembroke 55 USC Spartanburg 55, Lander 49

Semifinals

USC Spartanburg 84, Columbus 83 (ot) Georgia College 80, Armstrong Atlantic 70

Championship

Georgia College 69, USC Spartanburg 65

All-Tournament Team

Tim Jones, Georgia College Tony Edmonson, Georgia College Q'Terry Leonard, USC-Spartanburg Quinton Peterson, Columbus Nathan Norman, USC Spartanburg

Tournament MVP

Quinton Matthews, Georgia College

1993 (at Augusta)

First Round (8) Georgia College 78, (9) Lander 77

Quarterfinals (1) USC Aiken 73, (8) Georgia College 69 (4) USC Spartanburg 65, (5) Armstrong St. 58 (3) Francis Marion 79, (6) Columbus 69 (2) Augusta 70, (7) Pembroke State 66

Semifinals USC Aiken 77, USC Spartanburg 75 (ot) Augusta 69, Francis Marion 68 (ot)

Championship USC Aiken 64, Augusta 60

All-Tournament Team Carlton Farr, Francis Marion Dell Lewis, Georgia College Greg Williams, Augusta Shaw Blackmon, USC Aiken

Co-Tournament MVPs Steve Franklin, USC Aiken Derek Stewart, Augusta

1998 (at Savannah)

First Round

Clayton C&SU 90, Lander 84 (2 ot) Kennesaw State 68, Augusta State 46 Georgia C&SU 64, UNC Pembroke 43 USC Aiken 85, North Florida 68

Quarterfinals

Columbus State 81, Clayton C&SU 76 Kennesaw State 71, Francis Marion 64 Georgia C&SU 77, USC Spartanburg 62 Armstrong Atlantic 79, USC Aiken 68

Semifinals

Columbus State 82, Kennesaw State 64 Armstrong Atlantic 77, Georgia C&SU 72

Championship

Columbus State 74, Armstrong Atlantic 60 **All-Tournament Team** Mario Anderson, Armstrong Atl. State Julius Teal, Kennesaw State Levar Conley, Clayton C&SU

Larry Coates, Columbus State John Nelson, Georgia C&SU

Tournament MVP Calvin Hill, Columbus State

_ _ _



LAL AUGUSTAL First Round

(8) Armstrong St. 68, (9) Georgia College 60

Quarterfinals (2) Columbus 80, (8) Armstrong State 63 (4) Pembroke 69, (5) USC Spartanburg 67 (2) Lander 92, (7) USC Aiken 76 (3) Augusta 83, (6) Francis Marion 78

Semifinals Columbus 93, Pembroke State 70 Lander 87, Augusta 85

Championship Lander 76, Columbus 74

All-Tournament Team

Rosendo Bryden, Pembroke State William Adair, Augusta Hal Chambers, Columbus Henry Callins, Columbus Greg Gibson, Lander

> Tournament MVP Bill Hanford, Lander

1999 (at Savannah) First Round

North Florida 70, UNC Pembroke 64 Francis Marion 55, Kennesaw State 53 (ot) USC Aiken 75, Clayton C&SU 71 Armstrong Atlantic 72, USC Spartanburg 66

Quarterfinals

Augusta State 84, North Florida 78 Columbus State 69, Francis Marion 62 Georgia C&SU 98, USC Aiken 93 (ot) Lander 65, Armstrong Atlantic 54

Semifinals

Augusta State 70, Columbus State 68 Georgia C&SU 61, Lander 59

Championship

Georgia C&SU 70, Augusta State 64

All-Tournament Team Julius Joseph, Georgia C&SU Niam Fogle, Lander Kavossy Franklin, Augusta State Demetric Taylor, Augusta State David Jackson, Columbus State

Tournament MVP Derrick Nicholson, Georgia C&SU



Columbus State 95, Armstrong Atlantic 67

All-Tournament Team

Festus Hawkins, Augusta State Sherron Singleton, USC Spartanburg Robert Campbell, Armstrong Atlantic Maulvi Lewis, Columbus State Tavares Brown, Armstrong Atlantic

Tournament MVP

Travis Crutcher, Columbus State



Overa	all 🛛	
TEAM	W-L	PCT.
Armstrong Atlantic	160-122	567
Augusta State	120-131	478
Clayton State	59-74	444
Columbus State	197-94	677
Francis Marion	142-139	505
Georgia C&SU	175-112	610
Kennesaw State	121-100	548
Lander	161-134	546
North Florida	29-50	367
UNC Pembroke	87-129	403
USC Aiken	137-141	493
USC Spartanburg	183-101	644

	Conferen	nce Pla	y
PCT.	TEAM	W-L	PC
567	Armstrong Atlantic	92-81	
478	Augusta State	71-86	
444	Clayton State	18-30	
677	Columbus State	113-64	63
505	Francis Marion	79-92	
610	Georgia C&SU	101-71	58
548	Kennesaw State	54-60	
546	Lander	86-85	
367	North Florida	16-32	
403	UNC Pembroke	53-92	
493	USC Aiken	79-95	
644	USC Spartanburg		

	PBC Tourn	ame	ent
CT.	TEAM	W-L	PCT.
532	Armstrong Atlantic	8-8	500
152	Augusta State	7-9	
375	Clayton State	1-3	250
538	Columbus State	18-5	783
162	Francis Marion	4-8	333
587	Georgia C&SU	10-7	588
174	Kennesaw State	3-5	
503	Lander	7-7	500
333	North Florida	1-2	333
366	UNC Pembroke	3-8	273
154	USC Aiken	5-6	455
	USC Spartanburg	9-9	500

(at Augusta) First Round

(8) Kennesaw State 98, (9) USC Aiken 94 (ot) (10) Augusta 75, (7) Pembroke State 74

1995

Quarterfinals

(1) Armstrong State 63, (8) Kennesaw State 59
 (5) Columbus 95, (4) Francis Marion 59
 (3) Lander 68, (6) Georgia College 66
 (2) USC Spartanburg 66, (10) Augusta 63

Semifinals

Columbus 79, Armstrong State 74 Lander 78, USC Spartanburg 72

Championship

Lander 77, Columbus 56

All-Tournament Team

Dusan Stevic, Armstrong State Greg Gibson, Lander Quentin Smith, Lander Craig Furgeson, Columbus Robbie Turner, USC Spartanburg

Tournament MVP

Larry Person, Lander

2000 (at Greenwood) Quarterfinals

Armstrong Atlantic 77, UNC Pembroke 54

USC Spartanburg 72, Georgia C&SU 69

Augusta State 61, Clayton C&SU 57

37



Records - Season Top 10s



					~	
	Points Per Game		Steals		Free Throw Percentage	
1.	Ray Smith, 81-82	8 1	. Robert Campbell, 98-99	94	1. Foy Ballance, 79-80	917
	Sam Berry, 71-72		. Robert Campbell, 99-00		2. David Rich, 69-70	910
	Sam Berry, 75-76 24		. Ike Williams, 71-72		3. Danny Sims, 67-68	
	Steve Holland, 70-71 23		. Amp Bush, 83-84		4. Craig Chambers, 91-92	
	Ike Williams, 73-74 23		5. Gino Groover, 83-84		5. Greg Johnson, 87-88	
	Sam Berry, 74-75 23	4 (6. Mike Pringle, 78-79	67	6. Foy Ballance, 77-78	
	Danny Stell, 68-69 21		7. Ike Williams, 74-75	65	7. John Tatum, 66-67	871
8.	Sam Berry, 72-73 21	2	Phil Clark, 91-92		8. Foy Ballance, 80-81	
	Ike Williams, 74-75 20		9. Sonny Powell, 74-75		9. Foy Ballance, 78-79	857
10.	Dennis Davis, 76-77 19	8 10	. Roger Weber, 75-76	62	Heath Schroyer, 94-95	857
	Points		Field Goals Made		3-Point Field Goals Made	
1.	Ray Smith, 81-82 86		. Ray Smith, 81-82	363	1. Phil Clark, 91-92	
	Sam Berry, 71-72 75		2. Sam Berry, 71-72	311	2. Steve Ray, 97-98	. 83
3.	Steve Holland, 70-71 62		5. Steve Holland, 70-71	266	3. Steve Ray, 98-99	
	Sam Berry, 74-75 60		. Sam Berry, 75-76	264	4. David Koncul, 99-00	
	Sam Berry, 75-76 59		5. Sam Berry, 74-75		5. Brad Crow, 96-97	
	Ike Williams, 73-74 59		5. Sam Berry, 72-73		6. Shon Perry, 93-94	
	Danny Stell, 68-69 58	3	7. Dennis Davis, 76-77	246	7. Greg Johnson, 88-89	
	Dennis Davis, 76-77 57	5 8	8. Ike Williams, 73-74	245	8. Chris Davis, 90-91	
9.	Sam Berry, 72-73 55	9	0. Danny Stell, 68-69		Craig Chambers, 91-92	
10.	Ike Williams, 74-75 53		. Tommy Blackshear, 83-84	220	10. Jim Pollman, 86-87	
	Tommy Blackshear, 83-84 53	,	Assists		Mick Jordan, 99-00	. 53
	Rebounds Per Game		. Foy Ballance, 78-79	237	3-Point Field Goal Percentage	8
1.	Sam Berry, 71-72 15	7	2. Amp Bush, 83-84		1. Johnny Galyon, 94-95	523
	Ray Smith, 81-82 14		Donnell Britton, 76-77		2. Greg Johnson, 87-88	
	Aaron Hill, 79-80 13		. Foy Ballance, 80-81		3. Greg Johnson, 88-89	
4.	Sam Berry, 72-73 13	4	5. Foy Ballance, 79-80	181	4. Steve Ray, 97-98	
5.	Joe Harper, 68-69 11	9 (6. Mike Harner, 91-92		5. David Koncul, 99-00	
6.	Sam Berry, 74-75 11	8 1	. Robert Campbell, 99-00	167	6. Tyrone Green, 89-90	
	Aaron Hill, 78-79 11	8 8	3. Danny Stell, 68-69	165	7. Tyrone Green, 90-91	444
8.	Wayne Armstrong, 74-75 11	5 9	. Roger Weber, 73-74	162	Chris Davis, 90-91	
9.	Wayne Armstrong, 76-77 11	5 10). Mike Pringle, 78-79	155	9. Doug Layman, 88-89	443
10.	Wayne Armstrong, 75-76 11	4	Blocked Shots		10. Phil Clark, 91-92	438
	Rebounds		. Sam Berry, 72-73	79	Mike Harner, 91-92	
1.	Ray Smith, 81-82 44		2. Wayne Armstrong, 76-77			
	Sam Berry, 71-72		5. Sam Berry, 71-72			
	Aaron Hill, 79-80 39	2	. Aaron Hill, 79-80	65		
	Sam Berry, 72-73 34		. Wayne Armstrong, 75-76	63		
5.	Wayne Armstrong, 76-77 32		6. Ray Smith, 81-82	60	1.20	
6.	Joe Harper, 68-69 32) (7. Tim Sellers, 86-87	54	1 tan	
	Aaron Hill, 78-79 31	5 8	8. Wayne Armstrong, 74-75		-	
8.	Sam Berry, 74-75 30	5 9	0. J.T. Harrison, 98-99		and the second se	
9.	Wayne Armstrong, 74-75 28	3 10). Aaron Hill, 78-79			
	Wayne Armstrong, 75-76 28		Free Throws Made			
	Field Goal Percentage		. Danny Stell, 68-69	148		
1.	Reggie Riley, 89-90	4	2. Danny Stell, 69-70	139		
	Ray Smith, 81-82		Ray Smith, 81-82			
	Joe Henry, 79-80	5 4	. Joe Harper, 68-69	132	SKD. KUNCA	
	Will Robinson, 83-84	5	5. David Rich, 69-70	131	A Silv	
	Cyrille Mainnemarre, 99-00		5. Sam Berry, 71-72		12	
	Ike Williams, 71-72		Foy Ballance, 80-81		1	
	Rod Lane, 85-86		3. Ike Williams, 71-72		770 77	
	Jim Owen, 83-84		9. Joe Henry, 79-80		CONTRACTOR 1 P	
9.	Al Hall, 81-82		. Ike Williams, 74-75			
	Maurice Evans, 81-82				All all and a second se	
					1	

Johnny Galyon

Johnny was the point guard for the Pirates during the 1994-95 season in which Armstrong Atlantic State advanced to the NCAA Tournament. Galyon holds the school all-time record for 3-point percentage in a season (.523).







Games Played	3-Point Field Goals Made	Free Throws Made					
1. Joe Staiti, 83-87 110	1. Steve Ray, 97-99 163	1. Ike Williams, 71-75 454					
Eric Hathcock, 87-91 110	2. Shon Perry, 91-95 123	2. Foy Ballance, 77-81 351					
3. Shon Perry, 91-95 109	Brad Crow, 95-97 123	3. Sam Berry, 71-76 344					
4. Foy Ballance, 77-81 108	4. Tyrone Green, 87-91 115	4. David Rich, 67-71 310					
5. Jim Pollman, 83-87 107	5. David Koncul, 98-00 109	5. Danny Stell, 68-70 287					
6. Sam Berry, 71-76 105	6. Phil Clark, 91-92 91	6. Gino Groover, 83-86 257					
Robert Bradley, 68-72 105	7. Greg Johnson, 87-89 87	7. Eric Hathcock, 87-91 254					
8. Ike Williams, 72-76 104	8. Brian Green, 93-95	8. Robert Bradley, 68-72					
Tyrone Green, 87-91 104	9. Steve Ray, 97-98 83	9. Ron Hancock, 70-74 238					
10. Ron Hancock, 70-74 102	10. Chris Davis, 89-91 80	10. Mark Salley, 91-93 218					
Points Per Game	3-Point Field Goal Percentage	Blocked Shots					
1. Ray Smith, 81-82 29.3	1. Greg Johnson, 87-89	1. Sam Berry, 71-76 232					
2. Sam Berry, 71-76	2. Doug Layman, 88-90	2. Wayne Armstrong, 74-77 192					
Steve Holland, 70-71	3. Phil Clark, 91-92	3. Sonny Powell, 72-76 115					
4. Ike Williams, 71-75	4. David Koncul, 98-00	4. Aaron Hill, 78-80 113					
5. Danny Stell, 68-70	5. Tyrone Green, 87-91	5. Ray Smith, 81-83					
6. Mike Pringle, 78-80 17.8	6. Steve Ray, 97-99	6. Tim Sellers, 85-86					
7. Joe Henry, 78-80	7. Mike Harner, 90-93	7. Henry Wright, 76-78					
8. Tommy Blackshear, 83-84	8. Tony Simms, 90-91	8. Rod Lane, 84-86					
9. Ed Bagley, 81-83	9. Mick Jordan, 98-00	9. Avery Taylor, 88-91 55					
10. Donald Johnson, 85-87	10. Chris Davis, 89-91	10. J.T. Harrison, 98-99					
Points	Free Throw Percentage	Assists					
1. Sam Berry, 71-76	1. Foy Ballance, 77-81	1. Foy Ballance, 77-81					
2. Ike Williams, 71-75	2. Danny Sims, 66-68	2. Roger Weber, 72-76					
3. Foy Ballance, 77-81	Greg Johnson, 87-89	3. Mike Harner, 90-93					
4. Ron Hancock, 70-74	4. David Rich, 67-71	4. Gino Groover, 83-86					
5. Eric Hathcock, 87-91 1287	5. Joe Henry, 78-80	5. Ike Williams, 71-75					
6. Wayne Armstrong, 74-77 1236 7. Gino Groover, 83-86 1219	6. David Koncul, 98-00	6. David Rich, 67-71					
8. Sonny Powell, 72-76 1197	7. Heath Schroyer, 93-95	8. Donnell Britton, 76-78					
9. Ray Smith, 81-83 1114	9. Donnell Britton, 76-78	9. Tyrone Green, 87-91					
10. Danny Stell, 68-70 1097	10. Darryl Mitchell, 80-82	10. Mike Pringle, 78-80					
Rebounds Per Game	Field Goal Percentage	Steals					
1. Ray Smith, 81-83 14.6	1. Ray Smith, 81-82	1. Ike Williams, 71-75					
2. Sam Berry, 71-76 12.7	2. Reggie Riley, 89-90	2. Robert Campbell, 97-00 244					
Aaron Hill, 78-80 12.7	3. Jim Owen, 83-84	3. Sonny Powell, 72-76					
4. Wayne Armstrong, 74-77 11.4	4. Will Robinson, 83-85	4. Roger Weber, 72-76					
5. Joe Harper, 68-69	5. Joe Henry, 78-80	5. Gino Groover, 83-86					
6. Luke Ludwinski, 78-81	6. Daryl Chambers, 94-95	6. Foy Ballance, 77-81 141					
7. Tim Sellers, 85-86	7. Rod Lane, 84-86	7. Avery Taylor, 88-91 138					
8. Sonny Powell, 72-76	8. Amp Bush, 83-84	8. Ron Hancock, 70-74 128					
Henry Wright, 76-78 7.9	9. Ike Williams, 71-75	9. Tyrone Green, 87-91 122					
10. Dusan Stevic, 94-95 7.1	10. Jim Hall, 76-78	10. Mike Pringle, 78-80 118					
Rebounds	Field Goals Made						
1. Sam Berry, 71-76 1331							
 Sam Berry, 71-76	1. Sam Berry, 71-76 1082 2. Ike Williams, 71-75 831	and the second second					
3. Sonny Powell, 72-76	2. Re williams, 71-75	State State					
4. Aaron Hill, 78-80	4. Wayne Armstrong, 74-77						
5. Ike Williams, 71-75	5. Sonny Powell, 72-76 522	· · · · · · · · · · · · · · · · · · ·					
6. Robert Bradley, 68-72	6. Eric Hathcock, 87-91 516	State And And And And And					
7. Eric Hathcock, 87-91	7. Foy Ballance, 77-81	STORES VOL					
8. Ray Smith, 81-82	8. Gino Groover, 83-86						
9. Larry Burke, 67-71	9. Ray Smith, 81-83						
10. Avery Taylor, 88-91	10. Danny Stell, 68-70 405						

Aaron Hill

Aaron was a dominating defensive player for Armstrong Atlantic State in the late 1970's under coach George Bianchi. Hill is tied for second place on the all time rebounds per game list, and ranks fourth on the block shots list in a career.





Individual Records

Team Records

Most Points

Game: 50, Ray Smith vs. Piedmont, 1/16/82 Season: 865, Ray Smith, 1981-82 Career: 2,508, Sam Berry, 1971-76

Best Scoring Average

Season: 28.8, Ray Smith, 1981-82 Career: 29.3, Ray Smith, 1980-82

Most Field Goals Made

Game: 23, Ray Smith vs. Piedmont, 1/16/82 Season: 363, Ray Smith, 1981-82 Career: 1,082, Sam Berry, 1971-76

Most Field Goals Attempted

Game: 35, Sam Berry vs. UT-Chattanooga, 2/28/76 Season: 628, Sam Berry, 1971-72 Career: 2,250, Sam Berry, 1971-76

Best Field Goal Percentage

Game (min. 10 attempts): 1.000 (11-11), Herm Driskell vs. Edward Waters, 11/19/82 Season: .660, Ray Smith, 1981-82 Career: .667, Ray Smith, 1981-83

Most 3-Pointers Made

Game: 12, Phil Clark vs. West Georgia, 12/28/91 Season: 91, Phil Clark, 1991-92 Career: 163, Steve Ray, 1997-99

Most 3-Pointers Attempted

Game: 18, Phil Clark vs. West Georgia, 12/28/91 Season: 208, Phil Clark, 1991-92 Career: 379, Steve Ray, 1997-99

Best 3-Point Percentage

Game: 1.000 (5-5), Season: .529 (23-44), Johnny Galyon, 1994-95 Career: ..492, Greg Johnson, 1987-89

Most Free Throws

Game: 19, Larry Burke vs. Georgia State, 2/16/68 and Ike Williams vs. Columbus, 2/23/74 Season: 148, Danny Stell, 1968-69 Career: 454, Ike Williams, 1971-75 Consecutive: 45, David Rich, 1969-70

Most Free Throws Attempted

Game: 25, Ike Williams vs. Columbus, 2/23/74 Season: 212, Ray Smith, 1981-82 Career: 625, Ike Williams, 1971-75

Best Free Throw Percentage

Game: 1.000 (14-14), David Rich vs. Berry, 1969-70; David Koncul at North Florida, 2/2/00 Season: .917, Foy Ballance, 1979-80 Career: .873, Foy Ballance, 1977-81

Most Rebounds

Game: 29, Sam Berry vs. Savannah State, 1972 Season: 464, Ray Smith, 1981-82 Career: 1,331, Sam Berry, 1971-76

Most Assists

Game: 20, Foy Ballance vs. Flagler, 11/25/78 Season: 237, Foy Ballance, 1978-79 Career: 701, Foy Ballance, 1977-81

Most Steals

ΔN

Game: 9, Andre Duke vs. Lander, 1992 Season: 94, Robert Campbell, 1998-99 Career: 262, Ike Williams, 1971-75

Most Blocked Shots

Game: 11, Aaron Hill vs. Clearwater, 12/14/78 Season: 79, Sam Berry, 1972-73 Career: 233, Sam Berry, 1971-76

Most Points

Game: 142, vs. DeVry Institute, 11/29/91 (W 143-71) Both Teams: 241, AASU (112) vs. West Ga. (129), 1/7/78 Season: 2626, 1978-79

Scoring Average Season: 97.3, 1978-79

Fewest Points Allowed

Game: 43, vs. Southern Tech, 2/21/76 (W 47-43 OT) Season: 1,897, 1968-69

Largest Victory Margin 75, AASU (122) def. Embry-Riddle (47), 12/1/89

Most Field Goals Made

Game: 64, vs. DeVry Institute, 11/29/91 (W 143-71) Season: 1,116, 1983-84

Most Field Goals Attempted Game: 108, vs. Albany State, 2/18/74 (L 91-88) Season: 2,082, 1978-79

Best Field Goal Percentage Game: .731, vs. Edward Waters, 12/21/81 (W 124-83) Season: .557, 1983-84

Most 3-Pointers Made Game: 20, vs. West Georgia, 12/28/91 (W 97-85) Season: 198, 1998-99

Most 3-Pointers Attempted Game: 31, vs. West Georgia, 12/28/91 (W 97-85)

Season: 519, 1998-99

Best 3-Point Percentage

Game: .909 (10-11), vs. Columbus, 2/24/90 (W 100-75) Season: .425, 1988-89

Most Free Throws

Game: 43, vs. Fort Valley State, 2/16/88 (W 92-81) Season: 552, 1978-79

Most Free Throws Attempted

Game: 53, vs. Fort Valley State, 2/16/88 (W 92-81) Season: 751, 1971-72

Best Free Throw Percentage

Game: 1.000, three times. Last vs. Baptist, 1987. Season: .742, 1978-79

Most Rebounds

Game: 85, vs. Hawthorne, 1/24/72 (W 140-85) Season: 1,608, 1971-72

Most Assists

Game: 41, vs. Piedmont, 11/29/83 (W 121-75) Season: 577, 1983-84

Most Steals

Game: 27 vs. DeVry Institute, 11/29/91 (W 143-71) Season: 303, 1983-84

Most Blocked Shots

Game: 20, vs. Clearwater, 12/14/78 (W 129-69) Season: 144, 1974-75

Victories

Most, Season: 25, 1983-84 Best Winning Percentage, Season: .806 (25-6), 1983-84 Most Consecutive Wins: 11, 1978-79 and 1983-84 Most Consecutive Wins At Home: 23, 1972-1974



Coach Bill Alexander led Armstrong State to two NAIA and two NCAA playoff appearances in his 10 years as the Pirates' head man.

Coaching Records

All-Time AASU Coaching Records

Coach	Years	W-L	Pct.
Larry Tapp	1966-67	5-19	.208
Bill Alexander	1967-77	148-128	.540
George Bianchi	1977-83	91-73	.554
Renny Bryner	1983-86	52-34	.605
Raleigh Pastrick	1986-87	6-22	.214
Doug Riley	1987-90	64-54	.542
Griff Mills	1990-	136-111	.551

Coaching Honors

NABC South District Coach of the Year

George Bianchi (1978-79)

Atlanta Tipoff Club Whack Hyder DII Coach of the Year Griff Mills (1994-95)

Peach Belt Conference Coach of the Year

Griff Mills (1994-95)

South Atlantic Conference Coach of the Year

Bill Alexander (1974-75, 1976-77)







NAIA

Danny Sims (1967-68 - HM) Danny Stell (1968-69 - HM, 1969-70 - HM) Sam Berry (1971-72 - HM, 1972-73 - HM)

NABC

Ike Williams (1973-74 - 3rd Team) Wayne Armstrong (1976-77 - 3rd Team) Mike Pringle (1978-79 - 4th Team, 1979-80 - HM) Aaron Hill (1979-80 - HM) Tommy Blackshear (1983-84 - HM)

Associated Press

Ike Williams (1973-74 - HM, 1974-75 - 1st Team) Sam Berry (1974-75 - HM, 1975-76 - 3rd Team)

United Press International

Ike Williams (1973-74 - 3rd Team)

Basketball Weekly


Mike Pringle (1978-79 - 4th Team)

Street & Smith

Sam Berry (1973-74)

DII Bulletin

Robert Campbell (1999-2000 - 4th Team)



All-District/Region Honors

NAIA District 25

Danny Stell (1969-70) Sam Berry (1971-72, 1972-73) Ed Bagley (1982-83) Tommy Blackshear (1983-84) Amp Bush (1983-84)

NABC District III

Ike Williams (1974-75) Sam Berry (1975-76) Wayne Armstrong (1976-77) Mike Pringle (1978-79, 1979-80) Aaron Hill (1979-80) Ray Smith (1981-82) **Robert Campbell (1999-2000 - DII 2nd Team)**

Daktronics All-South Atlantic Region

Robert Campbell (1999-2000)

All-Tournament Honors

Peach Belt Conference

Dusan Stevic (1994-95) Mario Anderson (1997-98) Robert Campbell (1999-2000) Tavares Brown (1999-2000)

South Atlantic Conference

Ike Williams (1974-75) Sam Berry (1974-75) Wayne Armstrong (1974-75, 1975-76) Dennis Davis (1975-76)

SAC Tournament MVP

Ike Williams (1974-75) Wayne Armstrong (1975-76)

NCAA II South Regional

Sam Berry (1974-75)

Miscellaneous Honors

Atlanta Journal All-State

Danny Stell (1968-69 - HM)

Atlanta Tipoff Club Player of the Year

Mike Pringle (1978-79) Ray Smith (1981-82) Robert Campbell (DII) (1999-2000)

All-Conference Honors

Peach Belt Conference

First Team Chris Davis (1990-91) **Robert Campbell (1999-2000)**

Second Team

Phil Clark (1991-92) Jock Page (1993-94) Dusan Stevic (1994-95) Brian Green (1994-95) Mario Anderson (1997-98) **Robert Campbell (1998-99)**

PBC Player of the Year Robert Campbell (1999-2000)

Big South Conference

Donald Johnson (1985-86, 1986-87) Rod Lane (1985-86)

South Atlantic Conference

Ike Williams (1973-74, 1974-75) Ron Hancock (1973-74) Sonny Powell (1973-74) Sam Berry (1974-75, 1975-76) Wayne Armstrong (1974-75, 1975-76, 1976-77) Dennis Davis (1976-77) Henry Wright (1977-78) Mike Pringle (1978-79) Aaron Hill (1979-80) Foy Ballance (1980-81) Daryll Mitchell (1980-81)

SAC Player of the Year

Sam Berry (1974-75, 1975-76) Wayne Armstrong (1976-77)

Georgia Intercollegiate Athletic Conference

Danny Sims (1966-67, 1967-68) Danny Stell (1968-69, 1969-70) Joe Harper (1968-69 HM) Tommy Blackshear (1983-84) Amp Bush (1983-84)

GIAC Player of the Year Danny Stell (1969-70)

All-Freshmen Team Gino Groover (1983-84)

Ike Williams

Ike was selected to the Associated Press All-America 1st Team following his senior season. Williams is the only Pirate to ever be selected to a 1st Team All-America team.







ith a history as long as the existence of basketball at Armstrong, the Dearing Cup has become a symbol among the Pirate faithful for dedication, preparation and execution on the basketball court. Named for longtime Savannah and Armstrong Atlantic State basketball supporter Ashley Dearing, the Dearing Cup is awarded to the AASU player with the best free throw percentage each season. Below are listed the winners of the Dearing Cup - an award that has been given each of the past 46 years.

Last year, sophomore David Koncul hit 61 of his 74 free throw attempts for a team-best .824 percentage to capture the Dearing Cup. Koncul even hit 14 of 14 in one contest, AASU's 83-75 win at North Florida, one of Division II's best single-game free-throw performances last season.

Ashley Dearing Cun Winners

1954-55 1956-57 1957-58 1958-59 1959-60 1960-61 1961-62 1963-64 1964-65 1965-66 1966-67 1967-68 1968-69 1969-70 1970-71 1971-72 1972-73 1973-74 1974-75 1975-76 1976-77 1977-78

пу сир м	IIIIIEIS
1978-79	Foy Ballance
1979-80	Foy Ballance
1980-81	Foy Ballance
1981-82	Darryl Mitchell
1982-83	Brad Blastic
1983-84	Amp Bush
1984-85	Jerome Holmes
1985-86	Rod Lane
1986-87	Scott Tapp
1987-88	Greg Johnson
1988-89	Greg Johnson
1989-90	Terrell Barnes
1990-91	Chris Davis
	Avery Taylor
1991-92	Craig Chambers
1992-93	Mike Harner
1993-94	Brian Green
1994-95	Heath Schroyer
1995-96	Jerry Kline
1996-97	Courtney Wilson
1997-98	Tavares Brown
1998-99	Rasha Williams
1999-2000	David Koncul
	1978-79 1979-80 1980-81 1981-82 1982-83 1983-84 1984-85 1985-86 1986-87 1987-88 1988-89 1989-90 1990-91 1991-92 1992-93 1993-94 1994-95 1995-96 1996-97 1997-98 1998-99



The only four-time winner of the Ashley Dearing Cup, Foy Ballance is the Pirates' all-time *leader in free throw* percentage, hitting 87.3 percent.



Danny Sims, a twotime winner of the Dearing Cup, is tied for second all-time in free throw percentage, hitting 85.7 percent.



All-Time Records vs. Opponents



AASU Men's Basketball All-Time Vs. Opponents

Alabama-Huntsville	3-1
Alabama State	1-1
Atlantic Christian	
Auburn	
Auburn-Montgomery	1-0
Augusta State	29-31
Augustana (S.D.)	
Austin Peay State	0-4
Baldwin-Wallace	1-0
Baltimore State	
Baptist Belmont-Abbey (N.C.)	1 0
Beimont-Abbey (N.C.)	1-0
Bentley Barry University	0-0
Barry University	2-0
Berry College	6-8
Bethune-Cookman	1-1
Birmingham Southern	0-2
Blackburn (III.)	1.0
Blackburn (III.) Bluefield State (W. Va.)	0 1
Blueneld State (w. va.)	0-1
Brewton Parker	1-0
Brunswick JC	
Bryan (Tenn.)	2-1
Bryant (R.I.)	
Bucknell	
Buffalo State	1_0
California (Pa.)	1.0
Campbell	2 4
Carroll	
Carson-Newman	
Central Florida	1-3
Chapman	
Chattanooga	1-4
Cheyenne	0-1
Claflin (S.C.)	7 1
	/-1
Clark Atlanta	0-0
Clark Atlanta Clayton College & State	0-0 8-2
Clark Atlanta Clayton College & State	0-0 8-2
Clark Atlanta Clayton College & State Clearwater Christian	0-0 8-2 2-0
Clark Atlanta Clayton College & State Clearwater Christian Clemson	0-0 8-2 2-0 1-0
Clark Atlanta Clayton College & State Clearwater Christian Clemson Clinch Valley	0-0 8-2 2-0 1-0 1-0
Clark Atlanta Clayton College & State Clearwater Christian Clemson Clinch Valley Coastal Carolina	0-0 8-2 2-0 1-0 1-0 3-1
Clark Atlanta	0-0 8-2 2-0 1-0 1-0 3-1 1-1
Clark Atlanta	0-0 8-2 2-0 1-0 3-1 1-1 6-2
Clark Atlanta	0-0 8-2 2-0 1-0 3-1 1-1 6-2 24-31
Clark Atlanta	0-0 8-2 2-0 1-0 3-1 1-1 6-2 24-31 0-1
Clark Atlanta	0-0 8-2 2-0 1-0 3-1 1-1 6-2 24-31 0-1
Clark Atlanta	0-0 8-2 2-0 1-0 3-1 1-1 6-2 24-31 0-1 3-0
Clark Atlanta	0-0 8-2 2-0 1-0 3-1 1-1 6-2 24-31 0-1 3-0 1-0
Clark Atlanta	0-0 8-2 2-0 1-0 3-1 1-1 6-2 24-31 0-1 3-0 1-0 1-0
Clark Atlanta	0-0 8-2 2-0 1-0 1-0 3-1 1-1 6-2 24-31 0-1 3-0 1-0 1-0 1-0 1-0
Clark Atlanta Clayton College & State Clearwater Christian Clemson Clinch Valley Coastal Carolina Coker College of Charleston Columbus State Cumberland (Ky.) DeVry Institute Dominican (N.Y.) Drake (Fla.) Earlham (Ind.) Earl Paulk	0-0 8-2 2-0 1-0 3-1 1-1 6-2 24-31 0-1 3-0 1-0 1-0 1-0 2-0
Clark Atlanta	0-0 8-2 2-0 1-0 3-1 1-1 6-2 24-31 0-1 3-0 1-0 1-0 1-0 2-0 0-1
Clark Atlanta	0-0 8-2 2-0 1-0 3-1 1-1 6-2 24-31 0-1 3-0 1-0 1-0 1-0 2-0 0-1 1-0
Clark Atlanta	0-0 8-2 2-0 1-0 3-1 1-1 6-2 24-31 0-1 3-0 1-0 1-0 1-0 2-0 0-1 1-0 0-4
Clark Atlanta	0-0 8-2 2-0 1-0 3-1 1-1 6-2 24-31 0-1 3-0 1-0 1-0 1-0 2-0 0-1 1-0 0-4
Clark Atlanta	0-0 8-2 2-0 1-0 3-1 1-1 6-2 24-31 0-1 3-0 1-0 1-0 1-0 2-0 0-1 1-0 0-4 15-0
Clark Atlanta	0-0 8-2 2-0 1-0 3-1 1-1 6-2 24-31 0-1 3-0 1-0 1-0 0-1 1-0 0-4 15-0 1-0
Clark Atlanta	0-0 8-2 2-0 1-0 3-1 1-1 6-2 24-31 0-1 3-0 1-0 1-0 0-1 1-0 0-4 15-0 1-0 1-0 1-0 1-0
Clark Atlanta Clayton College & State Clearwater Christian Clemson Clinch Valley Coastal Carolina Coker College of Charleston Columbus State Cumberland (Ky.) DeVry Institute Dominican (N.Y.) Drake (Fla.) Earlham (Ind.) Earl Paulk East Carolina East Stroudsburg (Pa.) Eckerd * Edward Waters Elon Emory & Henry Embry-Riddle	0-0 8-2 2-0 1-0 1-0 3-1 1-1 6-2 24-31 0-1 3-0 1-0 1-0 1-0 2-0 0-1 1-0 0-4 15-0 1-0 1-0 1-0 1-0
Clark Atlanta Clayton College & State Clearwater Christian Climch Valley Coastal Carolina Coker College of Charleston Columbus State Cumberland (Ky.) DeVry Institute Dominican (N.Y.) Drake (Fla.) Earlham (Ind.) Earlham (Ind.) East Carolina East Stroudsburg (Pa.) Eckerd * Edward Waters Elon Emory & Henry Embry-Riddle Fayetteville State	0-0 8-2 2-0 1-0 1-0 3-1 1-1 6-2 24-31 0-1 3-0 1-0 1-0 1-0 2-0 0-1 1-0 0-4 15-0 1-0 1-0 1-0 1-0 1-0 1-0 1-0 1-0 1-0 1
Clark Atlanta Clayton College & State Clearwater Christian Clemson Clinch Valley Coastal Carolina Coker College of Charleston Columbus State Cumberland (Ky.) DeVry Institute Dominican (N.Y.) Drake (Fla.) Earlham (Ind.) Earl Paulk East Carolina East Stroudsburg (Pa.) Eckerd * Edward Waters Elon Embry-Riddle Fayetteville State Federal City	0-0 8-2 2-0 1-0 1-1 6-2 24-31 0-1 3-0 1-0 1-0 1-0 2-0 0-1 1-0 0-4 15-0 1-0 1-0 1-0 1-0 1-0 1-0 1-1 2-1
Clark Atlanta Clayton College & State Clearwater Christian Clemson Clinch Valley Coastal Carolina Coker College of Charleston Columbus State Cumberland (Ky.) DeVry Institute Dominican (N.Y.) Drake (Fla.) Earlham (Ind.) Earl Paulk East Stroudsburg (Pa.) Eckerd * Edward Waters Elon Emory & Henry Embry-Riddle Fayetteville State Federal City Ferris State	0-0 8-2 2-0 1-0 1-0 3-1 1-1 6-2 24-31 0-1 3-0 1-0 1-0 1-0 2-0 0-1 1-0 0-4 15-0 1-0 1-0 1-0 1-0 1-1 2-1 1-0
Clark Atlanta Clayton College & State Clearwater Christian Clemson Clinch Valley Coastal Carolina Coker College of Charleston Columbus State Cumberland (Ky.) DeVry Institute Dominican (N.Y.) Drake (Fla.) Earlham (Ind.) East Carolina East Stroudsburg (Pa.) Eckerd * Edward Waters Elon Emory & Henry Embry-Riddle Fayetteville State Federal City Ferris State	0-0 8-2 2-0 1-0 3-1 1-1 6-2 24-31 0-1 3-0 1-0 1-0 1-0 1-0 1-0 1-0 0-4 15-0 1-0 1-0 1-0 1-0 1-0 1-0 1-0 1-0 1-0 1
Clark Atlanta Clayton College & State Clearwater Christian Clemson Clinch Valley Coastal Carolina Coker College of Charleston Columbus State Cumberland (Ky.) DeVry Institute Dominican (N.Y.) Drake (Fla.) Earlham (Ind.) Earl Paulk East Carolina East Stroudsburg (Pa.) Eckerd * Edward Waters Elon Emory & Henry Embry-Riddle Fayetteville State Federal City Ferris State Flagler Florida Atlantic	0-0 8-2 2-0 1-0 3-1 1-1 6-2 24-31 0-1 3-0 1-0 1-0 1-0 1-0 1-0 1-0 0-4 15-0 1-0 1-0 1-0 1-0 1-0 1-0 1-0 1-0 3-1 1-1 0-1 3-1 1-1 0-2 2-2 4-31 1-1 1-0 3-1 1-1 1-1 5-2 24-31 1-0 1-0 1-0 1-0 1-0 1-0 1-0 1-0 1-0 1-
Clark Atlanta Clayton College & State Clearwater Christian Climch Valley Coastal Carolina Coker College of Charleston Columbus State Cumberland (Ky.) DeVry Institute Dominican (N.Y.) Drake (Fla.) Earlham (Ind.) Earl Paulk East Carolina East Stroudsburg (Pa.) Eckerd * Edward Waters Elon Emory & Henry Embry-Riddle Fayetteville State Federal City Ferris State Flagler Florida Atlantic Florida A&M	0-0 8-2 2-0 1-0 1-0 3-1 1-1 6-2 24-31 0-1 3-0 1-0 1-0 1-0 1-0 1-0 1-0 1-0 1-0 1-0 1
Clark Atlanta Clayton College & State Clearwater Christian Climch Valley Coastal Carolina Coker College of Charleston Columbus State Cumberland (Ky.) DeVry Institute Dominican (N.Y.) Drake (Fla.) Earlham (Ind.) Earl Paulk East Carolina East Stroudsburg (Pa.) Eckerd * Edward Waters Elon Emory & Henry Embry-Riddle Fayetteville State Federal City Ferris State Florida Atlantic Florida Atlantic Florida International	0-0 8-2 2-0 1-0 1-0 3-1 1-1 6-2 24-31 0-1 3-0 1-0 1-0 1-0 1-0 1-0 2-0 0-1 1-0 1-0 1-0 1-0 1-0 1-0 1-0 1-0 1
Clark Atlanta Clayton College & State Clearwater Christian Climch Valley Coastal Carolina Coker College of Charleston Columbus State Cumberland (Ky.) DeVry Institute Dominican (N.Y.) Drake (Fla.) Earlham (Ind.) Earl Paulk East Carolina East Stroudsburg (Pa.) Eckerd * Edward Waters Elon Emory & Henry Embry-Riddle Fayetteville State Federal City Ferris State Flagler Florida Atlantic Florida International Florida Memorial	0-0 8-2 2-0 1-0 1-1 6-2 24-31 0-1 3-0 1-0 1-0 1-0 2-0 0-1 1-0 0-4 15-0 1-0 1-0 1-0 1-0 1-0 1-0 1-0 1-0 1-0 1
Clark Atlanta Clayton College & State Clearwater Christian Climch Valley Coastal Carolina Coker College of Charleston Columbus State Cumberland (Ky.) DeVry Institute Dominican (N.Y.) Drake (Fla.) Earlham (Ind.) Earlham (Ind.) Earl Paulk East Carolina East Stroudsburg (Pa.) Eckerd * Edward Waters Elon Emory & Henry Embry-Riddle Fayetteville State Federal City Ferris State Flagler Florida Atlantic Florida A&M Florida International Florida Memorial Florida Southern	$\begin{array}{c} \textbf{0-0} \\ \textbf{8-2} \\ 2-0 \\ 1-0 \\ 1-0 \\ 3-1 \\ 1-1 \\ 6-2 \\ \textbf{24-31} \\ 0-1 \\ 3-0 \\ 1-1 \\ 2-1 \\ 1-4 \\ 1-4 \end{array}$
Clark Atlanta	$\begin{array}{c} \textbf{0-0} \\ \textbf{8-2} \\ 2-0 \\ 1-0 \\ 3-1 \\ 1-1 \\ 6-2 \\ \textbf{24-31} \\ 0-1 \\ 3-0 \\ 1-0 \\ 1-0 \\ 1-0 \\ 1-0 \\ 1-0 \\ 1-0 \\ 1-0 \\ 1-0 \\ 1-0 \\ 1-0 \\ 1-0 \\ 1-0 \\ 1-0 \\ 1-0 \\ 1-0 \\ 1-0 \\ 1-0 \\ 1-1 \\ 2-1 \\ 1-0 \\ 10-3 \\ 3-1 \\ 0-2 \\ 0-1 \\ 12-1 \\ 1-4 \\ 13-4 \end{array}$
Clark Atlanta Clayton College & State Clearwater Christian Climch Valley Coastal Carolina Coker College of Charleston Columbus State Cumberland (Ky.) DeVry Institute Dominican (N.Y.) Drake (Fla.) Earlham (Ind.) Earlham (Ind.) Earl Paulk East Carolina East Stroudsburg (Pa.) Eckerd * Edward Waters Elon Emory & Henry Embry-Riddle Fayetteville State Federal City Ferris State Flagler Florida Atlantic Florida A&M Florida International Florida Memorial Florida Southern	$\begin{array}{c} \textbf{0-0} \\ \textbf{8-2} \\ 2-0 \\ 1-0 \\ 1-0 \\ 3-1 \\ 1-1 \\ 6-2 \\ \textbf{24-31} \\ 0-1 \\ 3-0 \\ 1-0 \\ 1-0 \\ 1-0 \\ 1-0 \\ 1-0 \\ 1-0 \\ 1-0 \\ 1-0 \\ 1-0 \\ 1-0 \\ 1-0 \\ 1-0 \\ 1-0 \\ 1-0 \\ 1-1 \\ 2-1 \\ 1-0 \\ 10-3 \\ 3-1 \\ 0-2 \\ 0-1 \\ 12-1 \\ 1-4 \\ 13-4 \\ 3-4 \end{array}$

Friendship1-0
Gannon (Pa.) 0-1
Gandren Webb (N.C.)
Gardner-Webb (N.C.)
Georgia
Georgia College & State 25-16
Georgia Southern
Georgia Southwestern
Georgia State
Glenville State (W. Va.) 1-0
Hartwick (N.Y.) 1-0
Hawthorne
Illinois State
Illinois Wesleyan
Indiana State
Indiana University Contheast 1.0
Indiana University Southeast 1-0
Indianapolis
Jacksonville 1-0
Jacksonville State0-2
Kennesaw State 10-7
Kentucky State
Kentucky Wesleyan 0-1
King College
Knoxville
Lake Superior State
LaGrange
Laorange
Lee
LeMoyne-Owen 1-0
Lenoir-Rhyne 2-2
Lincoln Memorial
Livingstone (S.C.) 1-0
Longwood 1-3
Longwood
Lynn
Maine
Manafield (De)
Mansfield (Pa.)
Mars Hill
Marshall0-1
Massachusetts Institute of Technology 1-0
Mercer
Miami (Fla.)0-1
Middle Tennessee State
Missouri Southern
Morehouse 1-0
Morris Brown 0-1
Morris Harvey 2-0 Methodist (N.C.) 1-0
Methodist (N.C.)
New England (N.H.) 1-0
New Orleans
Newberry 4-2
North Alabama 1-0
North Florida 4-2
North Park (Ill.)0-1
North Georgia
Northern Iowa
Nova Southeastern
NYU-New Paultz
Oakland (Mich.)
Oglethorpe
Otterbein
Paine
Palm Beach Atlantic 3-0
Pfeiffer 1-1
Piedmont
PhibLant
Presbyterian (S.C.)
Queens (N.C.)
Radford 1-1
1-1

Randolph Macon	1-0
Rollins	
Rowan *	
St. Johns (Minn.)	
Saint Leo	
St. Mary's	
St. Paul's	
St. Thomas	
Samford	
Savannah State	
SerbLant	
Shaw	
Shorter	
South Alabama	
South Carolina	
South Carolina State	2-4
South Florida	
Southern Indiana	
Southern Tech	
Southern Wesleyan (S.C.)	3-2
Spring Hill	0-1
Stetson	0-4
Steubenville	
Sub Forces Atlantic	1_1
SUNY-Stonybrook	1-0
Tampa	1-7
Tennessee State	
Tennessee Tech	
Tennessee Temple	0-1
Thomas More (Ky.)	0-1
Troy State	
Tusculum	
Unity (Me.)	
UNC Asheville	2-2
UNC Charlotte	1-1
UNC Pembroke UNC Wilmington	9-5
UNC Wilmington	4-1
University of the South	1-1
USC Aiken	14-9
USC Spartanburg	13-12
Upper Iowa	1-0
Urbana (Ohio)	3-0
Valdosta State	18-32
Valparaiso	
Vassar	
Voorhees	
Warner Southern	
Webber	
West Florida	
West Georgia	12-24
Western Kentucky	
Wingate	0-1
Winona State (Minn.)	0-1
Winthrop	∠-4 1 2
Wisconsin LaCrossa	1-2
Wisconsin LaCrosse	
Wittenberg (Ohio) Wofford	1.1
Wright State	0_4
111511 Dune	U-1

Bold Indicates 2000-2001 Opponent

* 3 games played against Eckerd when school was known as Florida Presbyterian; All games played against Rowan when school was known as Glassboro State.



Fri, Jan 10

Sat, Jan 11

Baptist

Berry *

L 92-100

L 83-99

1966-1967 5-19 Overall • 3-5 GIAC

Sat, Nov 19	at UNC Wilmington	L 72-91
Tues, Nov 22	at Augusta	L 72-82
Mon, Nov 28	at Valdosta State *	L 63-99
Fri, Dec 2	at Georgia State	L 76-86
Sat, Dec 3	at Shorter *	L 61-87
Tues, Dec 6	UNC Wilmington	L 58-62
Fri, Dec 9	Georgia State	W 105-104 ot
Sat, Dec 10	Georgia Southwestern *	W 81-68
Sat, Dec 17	Berry *	L 53-57
West Georgia	Invitational (2nd)	
Fri, Jan 6	N Georgia Southwestern	W 75-74
Sat, Jan 7	N Augusta	L 61-73
Wed, Jan 11	Florida Presbyterian	L 68-92
Tues, Jan 17	Augusta	L 60-99
Sat, Jan 21	Piedmont *	W 96-70
Fri, Jan 27	at Troy State	L 82-86
Mon, Jan 30	at Piedmont *	W 99-83
Sat, Feb 11	at Florida Presbyterian	L 76-87
Mon, Feb 13	at Saint Leo	L 98-112
Wed, Feb 15	Augusta	L 77-107
Sat, Feb 18	at Georgia Southwestern *	L 76-86
Mon, Feb 20	at Berry *	L 71-100
Fri, Feb 24	at UNC Charlotte	L 80-81
Sat, Feb 25	at Newberry	L 77-104
Mon, Feb 27	Saint Leo	L 93-96
* Georgia Inter	collegiate Conference	
-		

1967-1968 8-20 Overall • 5-9 GIAC

at Georgia Southwestern *	L 69-85		
at Augusta	L 56-84		
at Georgia State	L 70-78		
Valdosta State *	L 64-85		
Piedmont *	L 83-89		
UNC Charlotte	W 93-68		
Newberry	L 87-100		
Holiday Invitational (4th)			
Piedmont	L 85-92		
Georgia Southwestern	L 71-80		
at Piedmont *	W 93-85		
Florida Southern	L 67-86		
Berry *	L 66-85		
Augusta	L 75-86		
N Savannah State	W 85-73		
at West Georgia *	L 51-65		
at LaGrange *	W 73-64		
Shorter *	W 71-70		
LaGrange *	L 70-87		
at Tampa	L 85-112		
at Florida Presbyterian	L 76-97		
at Florida Southern	L 77-89		
at Shorter *	L 77-85		
at Berry *	L 98-108		
at Augusta	L 68-90		
Georgia State	W 73-69		
West Georgia *	W 87-73		
at Valdosta State *	L 55-97		
Georgia Southwestern *	W 81-79 2ot		
* Georgia Intercollegiate Conference			
	at Augusta at Georgia State Valdosta State * Piedmont * UNC Charlotte Newberry <i>Holiday Invitational (4th)</i> <i>Piedmont</i> <i>Georgia Southwestern</i> at Piedmont * Florida Southern Berry * Augusta N Savannah State at West Georgia * at LaGrange * Shorter * LaGrange * at LaGrange * at Florida Presbyterian at Florida Southern at Shorter * at Berry * at Augusta Georgia State West Georgia * at Valdosta State * Georgia Southwestern *		

1968-1969 10-17 Overall • 4-10 GIAC

Fri, Nov 22	at Lander	W 77-71	
Sat, Nov 23	at Piedmont *	L 73-74	
Savannah Shr	ine Bowl		
Tues, Nov 26	Florida Tech	W 84-72	
Tues, Dec 3	N Savannah State	W 97-79	
Thurs, Dec 5	Valdosta State *	L 71-83	
Sat, Dec 7	LaGrange *	W 73-67	
Sat, Dec 14	Georgia Southern	L 71-99	
Georgia Southwestern Holiday Inv. (3rd)			
Fri, Jan 3	N Augusta	L 65-82	
Sat, Jan 4	N Emory & Henry	W 78-71	

	Sat, Jan 11	Berry *	L 83-99
	Tues, Jan 14 Wed, Jan 15	Tampa N Savannah State	L 74-78 L 74-86
	Sat, Jan 18	West Georgia *	L 52-55
	Fri, Jan 24	Shorter *	L 76-78
	Sat, Jan 25	Lander	W 94-76
	Fri, Jan 31	at Drake (FL)	W 92-72
	Sat, Feb 1 Mon, Feb 3	at Florida Tech at Tampa	L 105-116 L 80-96
	Fri, Feb 7	at Shorter *	L 78-96
	Sat, Feb 8	at Berry *	L 76-83
	Fri, Feb 14	at West Georgia *	L 76-83
	Sat, Feb 15	at LaGrange *	W 82-81
	Fri, Feb 21 Sat, Feb 22	at Valdosta State * at Georgia Southwestern *	L 81-116 L 51-63
	Fri, Feb 28	Georgia Southwestern *	W 73-61
	Sat, Mar 1	Piedmont *	W 96-89 ot
	* Georgia Inter	collegiate Conference	
		1969-1970	
	10	-20 Overall • 4-10 G	<i>HAC</i>
	Wed, Nov 12	Alumni (exh)	W 82-67
	Augusta Invita		
	Fri, Nov 28	at Augusta	L 71-72
	Sat, Nov 29	N Georgia Southwestern	L 76-78 of
	Tues, Dec 2 Thurs, Dec 4	Florida Tech Valdosta State *	W 87-80 L 85-101
	Mon, Dec 15	University of the South	L 76-92
	Wed, Dec 17	LaGrange *	L 62-63
	Fri, Jan 2	at Stetson	L 80-114
_	Sat, Jan 3	at Florida Southern	W 66-50
	Sat, Jan 10 Wed, Jan 14	Berry * at Georgia Southern	L 72-88 L 68-103
	Sat, Jan 17	West Georgia *	W 79-71
	Mon, Jan 19	at Piedmont *	W 90-81
	Wed, Jan 21	College of Charleston	W 89-66
	Fri, Jan 23 Sat. Jan 24	Georgia Southwestern * Shorter *	W 84-70
	Sat, Jan 24 Wed, Jan 28	at College of Charleston	L 57-63 W 85-77
	Fri, Jan 30	at Florida Tech	W 81-75
	Sat, Jan 31	at Rollins	L 67-78
	Mon, Feb 2	at Tampa	L 76-83
	Fri, Feb 6 Sat, Feb 7	at Shorter * at Berry *	L 60-61 L 72-83
	Mon, Feb 9	Tampa	L 72-80
	Fri, Feb 13	at West Georgia *	L 84-107
	Sat, Feb 14	at LaGrange *	W 69-62
	Wed, Feb 18	N Savannah State at Valdosta State *	L 66-89
	Fri, Feb 20 Sat, Feb 21	at Georgia Southwestern *	L 65-90 L 61-65
	Tues, Feb 24	at Baptist	L 69-82
		annah Kiwanis Basket Bowl	
	Fri, Feb 27	Piedmont *	<i>L 87-95</i> W 89-84
	Sat, Feb 28 * Georgia Inter	Lander collegiate Conference	W 89-84
		<i>1970-1971 15-12 Overall</i>	
	E N 20		W 70 42
	Fri, Nov 20 Inaugural Gee	Alumni (exh) echee Classic (2nd)	W 78-42
	Fri, Nov 27	Palm Beach Atlantic	W 93-66
	Sat, Nov 28	College of Charleston	L 69-83
	Wed, Dec 2 Sat, Dec 5	at Georgia Southern at Georgia College	L 63-82 L 67-74
	Sat, Dec 12	at Stetson	L 72-96
	Mon, Dec 14	at Florida Tech	W 98-75
		day Tmt. (Norfolk, Va) 3rd	
	Thrs, Dec 17	N Chapman N Submarina Forces Atlantia	W 76-73
	Fri, Dec 18 Sat, Dec 19	N Submarine Forces-Atlantic N Mansfield State	L 79-83 W 85-69
	Sat, Jan 2	Loras	W 78-74
	Sat, Jan 9	North Georgia	W 77-56
	Thurs, Jan 14	Georgia College	W 91-66
	Sat, Jan 16 Thurs Jan 21	at College of Charleston	W 104-89 W 96-84
	Thurs, Jan 21	UNC Wilmington	vv 70-64

Sat, Jan 23 Thurs, Jan 28 Sat, Jan 30 Tues, Feb 2 Sat, Feb 6 Tues, Feb 9 Thurs, Feb 11 Sat, Feb 13	at Southern Tech Samford Baptist Georgia Southern Florida Tech Edward Waters Fort Lauderdale at Lander	L 83-109 L 84-103 W 95-88 L 58-71 W 102-64 W 99-72 W 94-64 L 80-90
	nah Kiwanis Basket Bowl	E 00 90
Tues, Feb 16	College of Charleston	W 68-61
Fri, Feb 19	at University of the South	W 99-75
Sat, Feb 20	at Bryan	L 72-79
Tues, Feb 23	N Savannah State	L 75-87
Fri, Feb 26	Southern Tech	L 97-103
	1971-1972	
	<i>20-10 Overall</i>	
Sat, Nov 20 2nd Annual G	French Martinique (exh) eechee Classic (2nd)	W 131-60
Fri, Nov 26	Georgia Southwestern	W 68-47
Sat, Nov 27	LaGrange	L 71-88
Mon, Nov 29	Florida Tech	W 103-67
Wed, Dec 1	at Valdosta State	L 85-95
Sat, Dec 4	College of Charleston	W 106-79
Mon, Dec 6	at Georgia College	W 60-57
Wed, Dec 8	N Savannah State	W 90-85
Sat, Dec 11	at Baptist	L 83-85
Tues, Dec 14	Baldwin-Wallace	W 100-86
Mon, Dec 20	Carroll	W 104-97 ot
PhibLant Holi	day Tmt. (Norfolk, VA) 3rd	
Tues, Dec 21	N SerbLant	W 100-78
Wed, Dec 22	N Federal City	L 60-71
Thrs, Dec 23	at PhibLant	W 82-77
Mon, Jan 10	Georgia College	W 95-86
Sat, Jan 15	Augusta	W 82-72
Fri, Jan 21	at Campbell	L 78-95
Sat, Jan 22	at UNC Wilmington	W 77-76
Mon, Jan 24	Hawthorne	W 140-85
Wed, Jan 26	Valdosta State	W 99-84
Sat, Jan 29	at Southern Tech	L 88-105
Mon, Jan 31	at Samford	L 86-90
Fri, Feb 4	Lander	L 81-83
Sat, Feb 5	at Florida Tech	W 110-63
Mon, Feb 7	at Palm Beach Atlantic	W 84-65
Thrs, Feb 10	at Augusta	W 97-85
	th Kiwanis Basket Bowl	
Sat, Feb 12	Southern Tech	L 91-93
Sat, Feb 19	Bryan	W 104-63
Mon, Feb 21	N Savannah State	W 111-109
Sat, Feb 26	at College of Charleston	W 79-64
NAIA District		1 75 01
Mon, Mar 6	at West Georgia	L 75-81

1972-1973 21-6 Overall

Inaugural Shr	iner's Classic (2nd)	
Fri, Nov 24	N Savannah State	W 92-82
Sat, Nov 25	Samford	L 67-71
Fri, Dec 1	at Southern Tech	W 81-68
Sat, Dec 2	at Oglethorpe	W 69-68
Wed, Dec 13	Valdosta State	L 83-89
Thrs, Dec 14	Unity	W 83-51
Sat, Dec 16	Tusculum	W 86-63
PhibLant Holi	day Tmt (Norfolk, VA) 1st	
Tues, Dec 19	N Troy State	W 94-87
Wed, Dec 20	N Sub Forces Atlantic	W 112-68
Thrs, Dec 21	N Federal City	W 82-68
Wed, Jan 3	Bryant	W 83-72
Sat, Jan 6	M.I.T.	W 90-68
Mon, Jan 8	Bucknell	W 70-67
Tues, Jan 9	Wisconsin-LaCrosse	W 78-72
Fourth Savann	ah Kiwanis Basket Bowl	
Sat, Jan 13	Campbell	W 95-80
Wed, Jan 17	at Augusta	L 81-104
Thurs, Jan 19	St. Johns's (MN)	W 78-51





Wed, Jan 24	at Valdosta State	L 89-103
Sat, Jan 27	Federal City	W 97-85
Fri, Feb 2	Oglethorpe	W 95-70
Sat, Feb 10	at Lander	W 76-71
Tues, Feb 14	Florida Tech	W 86-70
Sat, Feb 17	Augusta	W 96-79
Mon, Feb 19	Southern Tech	W 94-68
Fri, Feb 23	at Florida Tech	W 80-74
Sat, Feb 24	at South Florida	L 79-90
	25 Playoff (Americus, GA)	21770
Tues, Mar 6	N LaGrange	L 83-87
	1973-1974	
17-8	Overall • 6-4 SAC (T-2nd1
		1-2114)
Tues, Nov 27	Australian Olympic (exh)	W 76-74
	nriner's Classic (1st)	W.01.70
Fri, Nov 30	N Savannah State	W 91-78
Sat, Dec 1	Valdosta State	W 89-86
Fri, Dec 7	at Southern Tech *	W 82-77
Sat, Dec 8	Oglethorpe	W 108-83
Fri, Dec 14	Morris Harvey	W 98-79
Sat, Dec 15	Columbus *	W 88-78
Mon, Dec 17	Illinois Wesleyan	W 95-86
	u Claire Classic (2nd)	
Fri, Dec 28	N Kentucky State	W 75-74
Sat, Dec 29	at Wisconsin-Eau Claire	L 76-94
Thurs, Jan 3	Carroll	W 76-73
Sat, Jan 5	Oglethorpe	W 101-81
Mon, Jan 7	at Valdosta State *	W 87-84
Sat, Jan 12	at West Georgia *	L 92-96
Wed, Jan 16	at Augusta *	W 83-73
Sat, Jan 19	at Albany State	L 87-98
Mon, Jan 21	St. Mary's	W 109-72
Fri, Feb 1	Southern Tech *	W 89-78
Wed, Feb 6	Valdosta State *	W 92-81
Sat, Feb 9	West Georgia *	L 88-101
Fri, Feb 15	Augusta *	L 87-92
Sat, Feb 16	South Florida	W 99-85
Fifth Savanna	h Kiwanis Basket Bowl	
Mon, Feb 18	Albany State	L 88-91
Sat, Feb 23	at Columbus *	L 100-110
SAC Tournam	ent (at Carrollton) 3rd	
Tues, Feb 26	N Valdosta State	L 78-84
Wed, Feb 27	N Columbus	W 79-76
	0.0	

1974-1975 19-7 Overall • 8-2 SAC (T-1st)

* South Atlantic Conference

3rd Annual Sh	riner's Classic (3rd)	
Fri, Nov 29	New Orleans	L 86-94 ot
Sat, Dec 1	North Georgia	W 84-57
Tues, Dec 3	USC Spartanburg	W 98-74
Sat, Dec 7	Southern Tech *	W 95-51
Tues, Dec 10	N Savannah State	W 87-64
Sat, Dec 14	Columbus *	W 90-65
Wisconsin-Ea	u Claire Classic (3rd)	
Fri, Dec 27	N Winona State	L 80-85
Sat, Dec 28	at Wisconsin-Eau Claire	W 96-94 2ot
Sat, Jan 4	South Carolina State	W 86-84
Sixth Savanna	h Kiwanis Basket Bowl	
Tues, Jan 7	Valdosta State *	W 71-68
Sat, Jan 11	West Georgia *	W 84-78
Mon, Jan 13	at Columbus *	W 88-72
Sat, Jan 18	at USC Spartanburg	W 72-58
Tues, Jan 21	at Valdosta State	L 70-83
Tues, Jan 28	N Savannah State	W 108-81
Wed, Jan 29	Augusta *	W 80-73
Fri, Jan 31	at Southern Tech *	W 87-85
Sat, Feb 8	at West Georgia *	L 86-97
Mon, Feb 10	at Kentucky Wesleyan	L 77-92
Wed, Feb 12	at SUNY Buffalo	W 78-76
Sat, Feb 15	at Augusta *	W 74-71
Mon, Feb 17	at South Carolina State	L 96-99
SAC Tournam	ent (at Savannah) 1st	
Fri, Feb 21	Augusta	W 74-52
Sat, Feb 22	West Georgia	W 74-72 ot

		w 110-78 C (1st)
13 -1	1975-1976 13 Overall • 8-2 SA	C (1st)
	13 Overall • 8-2 SA	; (1st)
		C (1st)
4th Annual Sh	riner's Classic (2nd)	· · · · · · · · · · · · · · · · · · ·
Fri, Nov 28	N Savannah State	W 106-81
Sat, Nov 29	Wisconsin-Eau Claire	L 58-59
Tues, Dec 2	at West Florida	L 66-77
Thurs, Dec 4	at Austin Peay	L 63-101
Sat, Dec 13		L 77-80 2ot
Tues, Dec 16		W 87-69
	u Claire Classic (4th)	
Mon, Dec 29		L 76-85
Tues, Dec 30	N Valparaiso	L 59-75
Sat, Jan 3	Wright State	L 85-89 ot
Thurs, Jan 8	SUNY Stonybrook	W 68-48
Sat, Jan 10	at West Georgia *	W 58-48
Sat, Jan 17	at Valdosta State *	W 68-58
Tues, Jan 20	SUNY Buffalo	W 92-84 ot
Thurs, Jan 22	West Florida	L 59-64
	ınah Kiwanis Basket Bowl	W 72 (1
Sat, Jan 24	Southern Tech *	W 73-64
Wed, Jan 28	at Augusta *	W 58-57
Mon, Feb 2	Georgia College	W 99-78
Mon, Feb 9	West Georgia *	L 97-101 20
Thrs, Feb 12	Georgia Southern	L 78-79
Sat, Feb 14	Augusta *	W 84-83 ot
Wed, Feb 18	Valdosta State *	W 87-86 2c
Sat, Feb 21	at Southern Tech *	W 47-43 ot
Mon, Feb 23		W 96-67
Sat, Feb 28		L 75-97
	ent (at Savannah) 4th	1 22 22
Fri, Mar 5		L 72-75
Sat, Mar 6	West Georgia	L 91-105
* South Atlant	ic Conference	
	<i>1976-1977</i>	
15-1	5 Overall • 8-2 SAC	(T-1st)
5th Annual Sh	nriners Classic (4th)	
Fri, Nov 26	South Carolina State	L 71-73

wed, reb 18	valuosta State	W 87-80 201	Thrs, rec				
Sat, Feb 21	at Southern Tech *	W 47-43 ot	* South A				
Mon, Feb 23	Columbus *	W 96-67					
Sat, Feb 28	at UT Chattanooga	L 75-97					
SAC Tournament (at Savannah) 4th							
Fri, Mar 5	Augusta	L 72-75	2				
Sat, Mar 6	West Georgia	L 91-105					
* South Atlant			Big A To				
			Fri, Nov				
	<i>1976-1977</i>		Sat, Nov				
1E 1		0 (T 10+)	Mon, No Wed, No				
1 0-1 8	5 Overali • 8-2 SA	G (I - ISU	Fri, Dec				
5th Annual Sh	riners Classic (4th)		Mon, Dec				
Fri, Nov 26	South Carolina State	L 71-73	Sat, Dec				
Sat, Nov 27	N Savannah State	L 53-56	Wed, Dee				
Mon, Nov 29	South Carolina State	W 93-63	Thrs, Dec				
Wed, Dec 1	Piedmont	W 90-60	Inauguro				
Fri, Dec 3	St. Paul's	W 86-75	Thrs, Dec				
Wed, Dec 8	Columbus *	W 84-64	Fri, Dec				
Sat, Dec 11	at Austin Peay	L 79-82	Shriner's				
Tues, Dec 14	at UT Chattanooga	L 88-124	Thrs, Dec				
Thrs, Dec 16	at Maine	L 64-73	Fri, Dec				
Sat, Dec 18	Austin Peay	L 60-71	Thurs, Ja				
Wed, Dec 22	USC Aiken	W 79-78	Sat, Jan 6				
Thurs, Jan 6	at Tennessee Tech	L 69-71	Wed, Jan				
Sat, Jan 8	at West Georgia *	L 73-80	Sat, Jan 1				
Tues, Jan 11	at Augusta *	W 75-74	Mon, Jan				
Thrs, Jan 13	at Gannon	L 65-73	Wed, Jan				
Sat, Jan 15	at Wright State	L 81-83	Sat, Jan 2				
Mon, Jan 17	at Eastern Illinois	L 69-97	Mon, Jan				
Wed, Jan 26	Augusta *	W 86-68	Sat, Jan 2				
Fri, Jan 28	Georgia College	W 103-76	Mon, Jan				
Sat, Jan 29	Valdosta State	W 95-86	Sat, Feb				
Tues, Feb 1	at Southern Tech	W 71-55	Sat, Feb				
Sat, Feb 5	West Georgia *	W 95-80	Wed, Feb				
Fri, Feb 11	UT Chattanooga	L 70-79	SAC Tou				
Mon, Feb 14	at Columbus *	W 80-74	Fri, Feb 2				
Wed, Feb 16	at Valdosta State *	L 91-94 ot	* South A				
Sat, Feb 19	Southern Tech *	W 2-0					
SAC Tournam	ent (at Valdosta) 1st						
Fri, Feb 25	N West Georgia	W 85-73					
Sat, Feb 26	at Valdosta State	W 77-74					
NCAA II Sout	h Regional (Chattanooga) 4	th					
Fri, Mar 4	N Florida Tech	L 82-91					
Sat, Mar 5	N Valdosta State	L 73-83					
* South Atlant	ic Conference						
			1				

All-Time Results



1977-1978 11-15 Overall • 1-7 SAC (5th)

6th Annual Shriners Classic (2nd)						
Fri, Nov 25	Mars Hill	W 85-79				
Sat, Nov 26	South Carolina State	L 107-109				
	at South Carolina State	L 90-104				
Fri, Dec 2	Georgia College	W 107-81				
Sat, Dec 10	Clearwater	W 123-84				
Dec	at Florida Memorial	W 105-104				
Sat, Dec 17	at Florida Southern	L 89-104				
Youngstown (C	OH) Classic (3rd)					
Wed, Dec 28	N University of Baltimore	L 62-85				
Thrs, Dec 29	N Buffalo State	W 98-92				
Mon, Jan 2	Morris Harvey	W 106-95				
Thurs, Jan 5	USC Spartanburg	W 94-78				
Sat, Jan 7	at West Georgia *	L 112-129				
Wed, Jan 11	Florida Southern	L 74-81				
Thrs, Jan 12	Augusta *	L 77-87				
Mon, Jan 16	Wright State	L 74-85				
Wed, Jan 18	at Flagler	W 116-89				
Mon, Jan 23	Columbus *	L 107-123				
Sat, Jan 28	at Valdosta State *	L 88-107				
Mon, Jan 30	at Augusta *	W 72-69				
Wed, Feb 1	USC Aiken	W 78-72				
Sat, Feb 4	West Georgia *	L 69-71				
Mon, Feb 6	Flagler	W 88-78				
Sat, Feb 11	at Columbus *	L 78-105				
Wed, Feb 15	Valdosta State *	L 90-101				
Sat, Feb 18	Tennessee Temple	L 86-103				
SAC Tournament (at Carrollton, GA)						
Thrs, Feb 23	8	L 90-102				
* South Atlantic Conference						

1978-1979 21-6 Overall • 4-4 SAC (T-3rd)

Big A Tournament (1st)						
Fri, Nov 24	Georgia College	W 121-77				
Sat, Nov 25	Flagler	W 116-107				
Mon, Nov 27	Florida Memorial	W 98-74				
Wed, Nov 29	at Georgia Southern	L 94-97				
Fri, Dec 1	Piedmont	W 109-67				
Mon, Dec 4	at Georgia College	W 103-85				
Sat, Dec 9	King College	W 95-66				
Wed, Dec 13	at Florida Memorial	W 118-98				
Thrs, Dec 14	at Clearwater	W 129-69				
Inaugural Pira	te Holiday Classic (1st)					
Thrs, Dec 21	Webber	W 129-59				
Fri, Dec 22	UNC Greensboro	W 107-68				
Shriner's Class	sic (1st)					
Thrs, Dec 28	Georgia Southwestern	W 103-56				
Fri, Dec 29	Northern Iowa	W 107-101 ot				
Thurs, Jan 4	Upper Iowa	W 97-79				
Sat, Jan 6	West Georgia *	W 100-93				
Wed, Jan 10	at Augusta *	L 68-96				
Sat, Jan 13	IU Southeast	W 81-68				
Mon, Jan 15	Glenville State	W 68-59				
Wed, Jan 17	Valdosta State *	L 83-92				
Sat, Jan 20	at Flagler	W 102-79				
Mon, Jan 22	Columbus *	W 98-96				
Sat, Jan 27	Lee	W 80-74				
Mon, Jan 29	at Valdosta State *	L 90-132				
Sat, Feb 3	at West Georgia *	L 69-84				
Sat, Feb 10	at Columbus *	W 94-83				
Wed, Feb 14	Augusta *	W 68-62				
SAC Tournam	ent (at Valdosta)					
Fri, Feb 23	Valdosta State	L 89-96				
* South Atlanti	c Conference					





1979-1980 18-11 Overall • 2-6 SAC (4th)

Fri, Nov 30	at Indiana State	W 66-63					
Mon, Dec 3	Otterbein	W 84-75					
Wed, Dec 5	Claflin	W 120-76					
Sat, Dec 9	Berry	W 103-69					
Tues, Dec 11	at Wittenberg	L 61-75					
Thrs, Dec 13	at Wright State	L 85-99					
Sat, Dec 15	at Indiana State-Evansville	L 68-71					
Mon, Dec 17	at Eastern Illinois	L 75-84					
2nd Annual Pir	rate Holiday Classic (1st)						
Fri, Dec 21	Earlham	W 93-59					
Sat, Dec 22	Randolph-Macon	W 58-50					
Shriner's Class	sic (1st)						
Fri, Dec 28	Florida Tech	W 74-52					
Sat, Dec 29	Paine	W 97-73					
Thurs, Jan 3	Dominican (NY)	W 70-56					
Sat, Jan 5	at West Georgia *	L 98-109					
Mon, Jan 7	USC Aiken	W 95-89					
Thrs, Jan 10	Augusta *	L 79-90					
Mon, Jan 14	Lee	W 91-89					
Thrs, Jan 17	at Valdosta State *	L 72-85					
Mon, Jan 21	at Columbus *	L 89-92					
Wed, Jan 23	Georgia College	W 98-77					
Sat, Jan 26	Flagler	W 95-60					
Tues, Jan 29	Valdosta State *	L 95-98					
Sat, Feb 2	West Georgia *	L 92-98					
Sat, Feb 9	Columbus *	W 90-77					
Mon, Feb 11	Edward Waters	W 104-79					
Wed, Feb 13	at Augusta *	W 63-55					
SAC Tourname	ent (at Augusta) 2nd						
Thrs, Feb 21	N Columbus	W 63-62					
Fri, Feb 22	N Valdosta State	W 81-61					
Sat, Feb 23	N West Georgia	L 82-83					
* South Atlantic Conference							

1980-1981 12-14 Overall • 2-6 SAC (T-4th)

Sat, Nov 22	Claflin	W 99-78				
Tues, Nov 25	Paine	L 59-70				
Big A Tournament (1st)						
Fri, Nov 28	Florida Memorial	W 94-73				
Sat, Nov 29	Newberry	W 99-80				
Wed, Dec 3	Piedmont	L 79-83				
Sat, Dec 6	at Auburn	L 70-79				
Mon, Dec 15	Georgia Southern	W 87-81				
Thrs, Dec 18	North Park	L 66-69				
3rd Annual Pi	rate Holiday Classic (2nd)					
Mon, Dec 29	St. Leo	W 85-83				
Tues, Dec 30	Thomas Moore	L 85-86 ot				
Sat, Jan 3	Vassar	W 94-50				
Tues, Jan 6	Winthrop	L 60-64				
Sat, Jan 10	West Georgia *	L 87-94				
Mon, Jan 12	SUNY-New Paultz	W 83-81				
Thrs, Jan 15	Clinch Valley	W 61-60				
Sat, Jan 17	at Augusta *	L 66-77				
Wed, Jan 21	Valdosta State	L 77-101				
Sat, Jan 24	Flagler	L 63-64				
Sat, Jan 31	at Georgia Southern	W 65-60				
Wed, Feb 4	Augusta *	W 64-61				
Sat, Feb 7	at West Georgia *	L 74-89				
Wed, Feb 11	Edward Waters	W 93-73				
Sat, Feb 14	at Columbus *	W 57-50				
Wed, Feb 18	at Valdosta State *	L 80-95				
Sat, Feb 21	Columbus *	L 71-81				
South Atlantic	Conference Tournament					
Tues, Feb 24	at Columbus	L 55-57				
* South Atlanti	c Conference					

1981-1982 17-13 Overall • 3-5 SAC 10-4 NAIA District 25

North Georgia	TipOff Doubleheader						
Fri, Nov 13	N Georgia Southwestern +	L 92-99					
Sat, Nov 14	at North Georgia +	L 76-91					
Georgia Southwestern Doubleheader							
Fri, Nov 20	at Georgia Southwestern +	L 80-83					
Sat, Nov 21	N Georgia College +	W 85-76					
Mon, Nov 23	Florida International	L 84-85					
Wed, Nov 25	Florida Memorial +	W 95-70					
Mon, Nov 30	at Marshall	L 91-100					
Thurs, Dec 3	at Georgia Southern	L 59-83					
Mon, Dec 7	Friendship +	W 125-8					
Thrs, Dec 10	Flagler +	W 102-7					
Thrs, Dec 17	Urbana +	W 92-85					
Sat, Dec 19	Augusta *	W 88-79					
4th Annual Pir	ate Holiday Classic (2nd)						
Mon, Dec 21	Edward Waters	W 124-8.					
Tues, Dec 22	Longwood	L 83-87					
Mon, Jan 4	California State (PA)	W 77-72					
Thurs, Jan 7	Claflin +	W 84-71					
Wed, Jan 13	at Augusta *	W 83-78					
Sat, Jan 16	Piedmont +	W 135-105					
Mon, Jan 18	Valdosta State *	L 79-81					
Wed, Jan 20	at Florida Memorial +	W 86-82					
Fri, Jan 22	at Edward Waters +	W 2-0					
Thrs, Jan 28	at West Georgia *	L 85-91					
Mon, Feb 1	Hartwick	W 89-77					
Wed, Feb 3	West Georgia *	L 86-90					
Sat, Feb 6	at Piedmont +	W 101-8					
Wed, Feb 10	Columbus *	W 69-65					
Mon, Feb 15	Georgia Southern	W 64-62					
Thrs, Feb 18	at Valdosta State *	L 79-99					
Sat, Feb 20	North Georgia +	L 66-79					
Mon, Feb 22	at Columbus *	L 60-63					
+ NAIA Distric	et 25						
* South Atlanti	c Conference						

Sat, Nov 92-99 Fri, Nov Sat, Nov 76-91 Fri, Nov Sat, Nov 80-83 85-76 Tues, No 84-85 Fri, Dec 95-70 Fri, Dec 91-100 Mon, De 59-83 Thrs, De 125-81 Wed, Jan 102-77 Sat, Jan 92-85 Mon, Jar 88-79 Wed, Jan Sat, Jan 124-83 Wed. Jar 83-87 Sat, Jan 77-72 Mon, Jar 84-71 Thurs, F 83-78 Sat, Feb 135-105 Mon, Fel 79-81 Sat, Feb 86-82 Tues, Fe 2-0 Sat, Feb 85-91 Mon, Fel 89-77 Sat, Feb 86-90 Tues, Fel 101-87 NAIA Di 69-65 Sat, Mar 64-62 Mon, Ma

Sat, Nov 12	Edward Waters +	W 94-81				
Fri, Nov 18	at Berry +*	W 96-75				
Sat, Nov 19	at Piedmont +*	W 116-71				
Fri, Nov 25	Augusta	W 90-85				
Sat, Nov 26	Newberry	W 95-86				
Tues, Nov 29	Piedmont +*	W 121-75				
Fri, Dec 2	Georgia College +*	W 120-95				
Fri, Dec 9	Nova	W 93-72				
Mon, Dec 12	at Southern Tech +*	W 75-65				
Thrs, Dec 15	Urbana	W 107-81				
Wed, Jan 4	Blackburn	W 88-85				
Sat, Jan 7	N Savannah State	L 71-76				
Mon, Jan 9	at Georgia Southwestern +*	L 83-97				
Wed, Jan 11	Oglethorpe +*	W 67-48				
Sat, Jan 21	at LaGrange +*	W 96-84				
Wed, Jan 25	at Stetson	L 72-103				
Sat, Jan 28	North Georgia +*	W 74-72				
Mon, Jan 30	Georgia Southwestern +*	L 64-75				
Thurs, Feb 2	Berry +*	W 92-82				
Sat, Feb 4	Shorter +*	W 112-72				
Mon, Feb 6	N Savannah State	W 88-72				
Sat, Feb 11	LaGrange	W 96-79				
Tues, Feb 14	at Augusta	W 79-74				
Sat, Feb 18	at North Georgia +*	W 70-69				
Mon, Feb 20	at Georgia College +*	W 92-71				
Sat, Feb 25	Southern Tech +*	W 75-57				
Tues, Feb 28	at Oglethorpe +*	W 79-63				
NAIA District 2	25 Playoffs					
Sat, Mar 3	Oglethorpe	W 77-59				
Mon, Mar 5	N North Georgia	L 73-90				
+ NAIA District 25						
* Georgia Intere	collegiate Conference					

1983-1984

25-6 Overall • 16-2 GIAC (2nd)

17-2 NAIA District 25 (2nd)

1984-1985 12-16 Overall

1982-1983 12-14 Overall • 10-5 NAIA Dist. 25					
Georgia Colle	ge TipOff Tournament (1st)				
Fri, Nov 12	N Georgia Southwestern +	W 71-69			
Sat, Nov 13	at Georgia College +	W 100-78			
Fri, Nov 19	Edward Waters +	W 103-77			
Sat, Nov 20	Florida Memorial +	W 91-88			
Sat, Nov 27	at South Carolina	L 68-86			
Wed, Dec 1	Piedmont +	W 108-73			
Sat, Dec 4	North Georgia +	W 63-62			
Fri, Dec 10	N Savannah State	L 55-61			
Augusta Invite	ational (3rd)				
Wed, Dec 29	N Cumberland (TN)	L 47-64			
Thrs, Dec 30	N Atlanta Christian	W 73-70 ot			
Thurs, Jan 6	at Nova	W 79-68			
Sat, Jan 8	at Florida Memorial +	L 84-91			
Mon, Jan 10	at Edward Waters +	W 89-79			
Sat, Jan 15	at Piedmont +	W 85-74			
Wed, Jan 19	at Flagler +	L 79-80			
Sat, Jan 22	at Georgia State	L 69-75			
Fri, Jan 28	Paine +	W 68-66			
Wed, Feb 2	Augusta	L 62-82			
Sat, Feb 5	Knoxville	L 65-69 ot			
Wed, Feb 9	Flagler +	L 77-79			
Sat, Feb 12	at Knoxville	L 53-69			
Wed, Feb 16	at Paine +	L NA			
Sat, Feb 19	at North Georgia +	L 48-61			
Wed, Feb 23	at Augusta	L 56-58			
Sat, Feb 26	Berry +	W 63-57			
NAIA District	25 Playoffs				
Mon, Feb 28	at North Georgia	L 41-45			
+ NAIA Distri	ct 25				

Thrs, Nov 15		W 115-107
	a-Cola Tipoff Tmt (4th)	
Fri, Nov 23	Webber	L 84-87
Sat, Nov 24	Jacksonville State	L 79-90
Tues, Nov 27	at Florida A&M	L 62-65
Mon, Dec 3	at Auburn	L 47-80
Sat, Dec 8	at Alabama State	L 66-77
Mon, Dec 10	at Morris Brown	L 68-78
Tues, Dec 11	at Berry	W 89-85
Sat, Dec 15	at Jacksonville State	L 74-90
Holiday Classi	c of Savannah (1st)	
Thrs, Dec 27	Nova	W 70-55
Fri, Dec 28	Indiana State-Evansville	W 78-71
Wed, Jan 2	Augustana	W 72-64
Sat, Jan 5	Longwood	W 72-56
Mon, Jan 7	Edward Waters	W 99-74
Thrs, Jan 10	Winthrop	W 75-60
Sat, Jan 12	at Columbus	L 60-78
Mon, Jan 14	at Fort Valley State	L 73-75
Sat, Jan 19	Coastal Carolina	W 59-56
Wed, Jan 23	at Stetson	L 64-74
Sat, Jan 26	at Nova	W 83-80
Sun, Jan 27	at Barry	W 88-60
Tues, Jan 29	at Webber	L 79-82
Sat, Feb 2	Columbus	L 55-84
Sat, Feb 9	at Coastal Carolina	L 83-89
Mon, Feb 11	at Winthrop	L 68-87
Mon, Feb 18	Fort Valley State	W 90-87
Wed, Feb 20	at UNC Asheville	L 67-69
Fri, Feb 22	at Augusta	L 55-58
Mon, Feb 25	UNC Asheville	W 73-72







1985-1986 15-12 Overall • 4-3 Big South (4th)			<i>1987-1988 6-22 Overall</i>		<i>1989-1990 19-9 Overall</i>			
Mon, Nov 25	at Georgia State	W 68-59	E N 20		1 00 02	T	at St. Thomas	W 86-53
	ac Georgia State	W 08-39	Fri, Nov 20 St. Thomas Inv	Cheyney State	L 89-92	Tues, Nov 21 Wed, Nov 22	at Florida Atlantic	W 59-55
Fri, Nov 29	Shorter	W 102-84	Fri. Nov 27	N Spring Hill	L 75-85	Sat, Nov 25	Fayetteville State	W 73-72
Sat, Nov 30	Auburn-Montgomery	W 73-68	Sat. Nov 28	N Webber	L 89-93 2ot	Wed, Nov 29	at Pfeiffer	L 77-91
Sat, Dec 7	at Austin Peay	L 76-91		Invitational (4th)	£ 07-75 201	,	oca-Cola Classic (1st)	27791
Tues, Dec 10	Berry	W 77-75 ot	Sat, Dec 5	N Columbus	L 56-74	Fri, Dec 1	Embry-Riddle	W 122-47
at, Dec 14	at Middle Tennessee State	L 54-71	Sun, Dec 6	at Valdosta State	L 55-68	Sat, Dec 2	Lincoln Memorial	W 98-79
Tues, Dec 17	Urbana	W 94-71	Tues, Dec 8	at West Georgia	L 74-89	Sat, Dec 9	at UNC Greensboro	W 89-86
VJCL-TV Clas	ssic (2nd)			a-Cola Classic (2nd)		Tues, Dec 12	Valdosta State	W 95-82
Ion, Dec 30	Barry	W 113-58	Fri, Dec 11	Savannah State	W 57-53	Thrs, Dec 14	Florida Tech	L 73-77
Tues, Dec 31	Birmingham Southern	L 67-77	Sat. Dec 12	St. Thomas	L 69-70	Sat, Dec 16	Earl Paulk	W 88-77
Sat, Jan 4	at Birmingham Southern	L 53-61	Sat, Dec 19	at Georgia Southern	L 55-75	Thrs, Dec 28	University of New England	W 88-68
Wed, Jan 8	Fort Valley State	L 54-55	Mon, Jan 4	Glassboro State	W 78-70	Thurs, Jan 4	UNC Greensboro	W 67-60
Sat, Jan 11	Winthrop *	W 76-75	Thurs, Jan 7	Paine	L 72-77	Sat, Jan 6	at Fayetteville State	L 65-67
Thrs, Jan 16	at Central Florida	L 62-79	Wed, Jan 13	Longwood	L 74-83	Sat, Jan 13	at West Georgia	L 60-63
Sat, Jan 18	at Flagler	W 76-75	Sat, Jan 16	at Wofford	W 74-62	Wed, Jan 17	Claflin	W 85-78
Sat, Jan 25	Coastal Carolina *	W 94-84	Sat, Jan 23	at Columbus	L 61-78	Sat, Jan 20	at Columbus	L 75-78
Aon, Jan 27	at Fort Valley State	W 89-81	Wed, Jan 27	Edward Waters	W 85-71	Wed, Jan 24	USC Spartanburg	W 66-61
Thrs, Jan 30	Flagler	W 85-68	Sat, Jan 30	Georgia College	L 59-65	Sat, Jan 27	at Georgia College	W 73-70
Sat, Feb 1	UNC Asheville *	W 93-73	Tues, Feb 2	at Baptist	L 58-77	Wed, Jan 31	USC Aiken	W 89-78
Fues, Feb 4	Edward Waters	W 97-79	Sat, Feb 6	Columbus	L 73-74	Sat, Feb 3	at Lincoln Memorial	W 78-61
Sat, Feb 8	at Coastal Carolina *	W 80-72	Mon, Feb 8	Wofford	L 78-79	Thurs, Feb 8	at USC Aiken	L 94-95 o
Tues, Feb 11	North Carolina Methodist	W 103-78	Thrs, Feb 11	N Savannah State	L 63-67	Mon, Feb 12	at Valdosta State	L 68-71
Thrs, Feb 13	Webber	L 97-107	Sat, Feb 13	at Augusta	L 54-68	Thrs, Feb 15	Florida Atlantic	W 81-67
Sat, Feb 15	at UNC Asheville *	L 60-71	Tues, Feb 16	Fort Valley State	W 92-81	Sat, Feb 17	Georgia College	L 65-83
Mon, Feb 17	at Winthrop *	L 81-98	Thrs, Feb 18	at Paine	L 69-81	Thrs, Feb 22	West Georgia	W 71-66
Sat, Feb 22	at Augusta *	L 63-74	Sat, Feb 20	at Georgia College	L 56-71	Sat, Feb 24	Columbus	W 100-75
Mon, Feb 24	at Longwood	L 65-67	Mon, Feb 22	N Savannah State	L 55-59	Tues, Feb 27	at USC Spartanburg	L 64-106
Dia Couth Tour			Thrs, Feb 25	at Nova	L 77-78	Sat, Mar 3	Ferris State	W 101-75
0	rnament (at Savannah)							
Mon, Mar 3	Winthrop	L 72-76 ot	Sat, Feb 27	at Flagler	W 70-69		1000 1001	
Mon, Mar 3 * Big South Con	Winthrop	L 72-76 ot			W 70-69 L 80-83	18_10	1990-1991 Nyarali e 6-6 PBC (T_2rd)
Mon, Mar 3 * Big South Co	Winthrop nference 1986-1987		Sat, Feb 27	at Flagler at Central Florida 1988-1989			Overall • 6-6 PBC ((T-3rd)
Mon, Mar 3 * Big South Co	Winthrop nference		Sat, Feb 27	at Flagler at Central Florida		4th Annual Co Fri, Nov 16	Overall • 6-6 PBC (cca-Cola Classic (1st) St. Thomas	W 100-90
<i>Mon, Mar 3</i> * Big South Cor 6-22 O	Winthrop nference 1986-1987 Verall • 2-6 Big So	uth (7th)	Sat, Feb 27	at Flagler at Central Florida 1988-1989		4th Annual Co Fri, Nov 16 Sat, Nov 17	Overall • 6-6 PBC (bea-Cola Classic (1st) St. Thomas Claflin	W 100-90 W 82-69
Mon, Mar 3 * Big South Cor 6-22 Ol Wed, Nov 19	Winthrop nference 1986-1987 Verall • 2-6 Big Sol Irish National (exh)	uth (7th) L 72-76	Sat, Feb 27 Wed, Mar 2 Fri, Nov 18	at Flagler at Central Florida 1988-1989 16-12 Overall Edward Waters ic Invitational (3rd)	L 80-83	<i>4th Annual Co</i> Fri, Nov 16 Sat, Nov 17 Fri, Nov 23	Overall • 6-6 PBC (bca-Cola Classic (1st) St. Thomas Claflin DeVry Institute	W 100-90 W 82-69 W 99-77
Mon, Mar 3 * Big South Cor 6-22 Ol Wed, Nov 19 Fri, Nov 28	Winthrop nference 1986-1987 Verall • 2-6 Big Sol Irish National (exh) Middle Tennessee State	uth (7th) L 72-76 L 70-92	Sat, Feb 27 Wed, Mar 2 Fri, Nov 18	at Flagler at Central Florida 1988-1989 16-12 Overall Edward Waters	L 80-83 W 114-83 L 65-72	<i>4th Annual Co</i> <i>Fri, Nov 16</i> <i>Sat, Nov 17</i> Fri, Nov 23 Sat, Nov 24	Overall • 6-6 PBC sca-Cola Classic (1st) St. Thomas Claflin DeVry Institute Brewton-Parker	W 100-90 W 82-69 W 99-77 W 96-68
<i>Mon, Mar 3</i> ⁴ Big South Cor 6-22 Ol 6-22 Ol Wed, Nov 19 Sri, Nov 28 Sat, Nov 29	Winthrop nference 1986-1987 Verall • 2-6 Big Sol Irish National (exh) Middle Tennessee State at UT Chattanooga	uth (7th) L 72-76 L 70-92 L 58-99	Sat, Feb 27 Wed, Mar 2 Fri, Nov 18 Florida Atlanti	at Flagler at Central Florida 1988-1989 16-12 Overall Edward Waters ic Invitational (3rd)	L 80-83 W 114-83	4th Annual Co Fri, Nov 16 Sat, Nov 17 Fri, Nov 23 Sat, Nov 24 Fri, Nov 30	Overall • 6-6 PBC tra-Cola Classic (1st) St. Thomas Claflin DeVry Institute Brewton-Parker at Georgia	<i>W 100-90</i> <i>W 82-69</i> W 99-77 W 96-68 L 54-70
Mon, Mar 3 ⁵ Big South Co. 6-22 Ol Wed, Nov 19 Fri, Nov 28 Sat, Nov 29 Sun, Nov 30	Winthrop nference 1986-1987 Verall • 2-6 Big Sol Irish National (exh) Middle Tennessee State at UT Chattanooga Georgia	L 72-76 L 70-92 L 58-99 L 62-79	Sat, Feb 27 Wed, Mar 2 Fri, Nov 18 Florida Atlanti Fri, Nov 25 Sat, Nov 26	at Flagler at Central Florida 1988-1989 16-12 Overall Edward Waters ic Invitational (3rd) N USC Spartanburg	L 80-83 W 114-83 L 65-72	4th Annual Co Fri, Nov 16 Sat, Nov 17 Fri, Nov 23 Sat, Nov 24 Fri, Nov 30 Mon, Dec 3	Overall - 6-6 PBC sca-Cola Classic (1st) St. Thomas Claflin DeVry Institute Brewton-Parker at Georgia Lincoln Memorial	<i>W 100-90</i> <i>W 82-69</i> W 99-77 W 96-68 L 54-70 W 88-64
Mon, Mar 3 ⁶ Big South Co 6-22 Ol 7 7 7 7 7 7 7 7	Winthrop nference 1986-1987 verall • 2-6 Big So Irish National (exh) Middle Tennessee State at UT Chattanooga Georgia at Auburn	L 72-76 L 70-92 L 58-99 L 62-79 L 54-94	Sat, Feb 27 Wed, Mar 2 Fri, Nov 18 Florida Atlanti Fri, Nov 25 Sat, Nov 26	at Flagler at Central Florida 1988-1989 16-12 Overall Edward Waters ic Invitational (3rd) N USC Spartanburg N Palm Beach Atlantic	L 80-83 W 114-83 L 65-72 W 109-72 W 100-97	4th Annual Co Fri, Nov 16 Sat, Nov 17 Fri, Nov 23 Sat, Nov 24 Fri, Nov 30 Mon, Dec 3 Wed, Dec 5	Overall - 6-6 PBC sca-Cola Classic (1st) St. Thomas Claflin DeVry Institute Brewton-Parker at Georgia Lincoln Memorial Saint Leo	W 100-90 W 82-69 W 99-77 W 96-68 L 54-70 W 88-64 W 91-81
<i>Mon, Mar 3</i> ⁴ Big South Co 6-22 Ol 6-22 Ol <i>Fri</i> , Nov 28 Sat, Nov 29 Sun, Nov 30 <i>Mon</i> , Dec 1 Thurs, Dec 4	Winthrop nference 1986-1987 verall • 2-6 Big Sol Irish National (exh) Middle Tennessee State at UT Chattanooga Georgia at Auburn at South Alabama	L 72-76 L 70-92 L 58-99 L 62-79 L 54-94 L 41-82	Sat, Feb 27 Wed, Mar 2 Fri, Nov 18 Florida Atlanti Fri, Nov 25 Sat, Nov 26 2nd Annual Co	at Flagler at Central Florida 1988-1989 16-12 Overall Edward Waters ic Invitational (3rd) N USC Spartanburg N Palm Beach Atlantic pea-Cola Classic (1st)	L 80-83 W 114-83 L 65-72 W 109-72	4th Annual Co Fri, Nov 16 Sat, Nov 17 Fri, Nov 23 Sat, Nov 24 Fri, Nov 30 Mon, Dec 3 Wed, Dec 5 Sat, Dec 8	Overall - 6-6 PBC St. Thomas Claflin DeVry Institute Brewton-Parker at Georgia Lincoln Memorial Saint Leo at Florida Atlantic	<i>W</i> 100-90 <i>W</i> 82-69 W 99-77 W 96-68 L 54-70 W 88-64 W 91-81 W 93-81
<i>Mon, Mar 3</i> ⁵ Big South Co 6-22 OI <i>Wed, Nov 19</i> <i>Tri, Nov 28</i> <i>Sat, Nov 29</i> <i>Sun, Nov 30</i> <i>Mon, Dec 1</i> <i>Churs, Dec 4</i> <i>Mon, Dec 8</i>	Winthrop nference 1986-1987 Verall • 2-6 Big Sol Irish National (exh) Middle Tennessee State at UT Chattanooga Georgia at Auburn at South Alabama at Jacksonville	L 72-76 L 70-92 L 58-99 L 62-79 L 54-94 L 41-82 W 54-53	Sat, Feb 27 Wed, Mar 2 Fri, Nov 18 Florida Atlanti Fri, Nov 25 Sat, Nov 26 2nd Annual Co Fri, Dec 2	at Flagler at Central Florida 1988-1989 16-12 Overall Edward Waters ic Invitational (3rd) N USC Spartanburg N Palm Beach Atlantic ica-Cola Classic (1st) Saint Leo	L 80-83 W 114-83 L 65-72 W 109-72 W 100-97 W 86-84 2ot L 64-83	4th Annual Co Fri, Nov 16 Sat, Nov 27 Fri, Nov 23 Sat, Nov 24 Fri, Nov 30 Mon, Dec 3 Wed, Dec 5 Sat, Dec 8 Wed, Dec 12	Overall - 6-6 PBC <i>ist. Thomas</i> <i>Claflin</i> DeVry Institute Brewton-Parker at Georgia Lincoln Memorial Saint Leo at Florida Atlantic at Florida Tech	<i>W 100-90</i> <i>W 82-69</i> W 99-77 W 96-68 L 54-70 W 88-64 W 91-81 W 93-81 L 64-71
<i>Aon, Mar 3</i> ⁵ Big South Co <i>6-22 Ol</i> <i>6-22 Ol</i> <i>6-25 </i>	Winthrop nference 1986-1987 Verall • 2-6 Big Sol Irish National (exh) Middle Tennessee State at UT Chattanooga Georgia at Auburn at South Alabama at Jacksonville Tennessee Tech	L 72-76 L 70-92 L 58-99 L 54-94 L 54-94 L 41-82 W 54-53 W 80-67	Sat, Feb 27 Wed, Mar 2 Fri, Nov 18 Florida Atlanti Fri, Nov 25 Sat, Nov 26 2nd Annual Ca Fri, Dec 2 Sat, Dec 3	at Flagler at Central Florida 1988-1989 16-12 OVERALI Edward Waters ic Invitational (3rd) N USC Spartanburg N Palm Beach Atlantic Cea-Cola Classic (1st) Saint Leo Florida Tech	L 80-83 W 114-83 L 65-72 W 109-72 W 100-97 W 86-84 20t	4th Annual Co Fri, Nov 16 Sat, Nov 17 Fri, Nov 23 Sat, Nov 24 Fri, Nov 30 Mon, Dec 3 Wed, Dec 5 Sat, Dec 5 Sat, Dec 12 Sat, Dec 15	Overall - 6-6 PBC St. Thomas Claflin DeVry Institute Brewton-Parker at Georgia Lincoln Memorial Saint Leo at Florida Atlantic at Florida Tech at Lincoln Memorial	W 100-90 W 82-69 W 99-77 W 96-68 L 54-70 W 88-64 W 91-81 W 93-81 L 64-71 W 77-52
<i>Aon, Mar 3</i> ⁵ Big South Co. 6-22 01 <i>Ved</i> , Nov 19 <i>Tri</i> , Nov 28 <i>Sun</i> , Nov 28 <i>Sun</i> , Nov 30 <i>Mon</i> , Dec 1 <i>Churs</i> , Dec 4 <i>Mon</i> , Dec 8 <i>Ved</i> , Dec 10 <i>Mon</i> , Dec 15	Winthrop nference 1986-1987 verall • 2-6 Big So Irish National (exh) Middle Tennessee State at UT Chattanooga Georgia at Auburn at South Alabama at Jacksonville Tennessee Tech at Illinois State	L 72-76 L 70-92 L 58-99 L 62-79 L 54-94 L 41-82 W 54-53 W 80-67 L 69-90	Sat, Feb 27 Wed, Mar 2 Fri, Nov 18 Florida Atlanti Fri, Nov 25 Sat, Nov 26 2nd Annual Co Fri, Dec 2 Sat, Dec 3 Tues, Dec 6 Sat, Dec 10 Mon, Dec 12	at Flagler at Central Florida 1988-1989 16-12 Overall Edward Waters ic Invitational (3rd) N USC Spartanburg N Palm Beach Atlantic Dea-Cola Classic (1st) Saint Leo Florida Tech at Georgia State Flagler at UNC Greensboro	L 80-83 W 114-83 L 65-72 W 109-72 W 100-97 W 86-84 20t L 64-83 W 83-65 L 63-84	4th Annual Co Fri, Nov 16 Sat, Nov 17 Fri, Nov 23 Sat, Nov 24 Fri, Nov 30 Mon, Dec 3 Wed, Dec 5 Sat, Dec 8 Wed, Dec 12 Sat, Dec 15 Sat, Dec 29	Overall - 6-6 PBC 1 rea-Cola Classic (1st) St. Thomas Claflin DeVry Institute Brewton-Parker at Georgia Lincoln Memorial Saint Leo at Florida Atlantic at Florida Tech at Lincoln Memorial at Georgia College *	W 100-90 W 82-69 W 99-77 W 96-68 L 54-70 W 88-64 W 91-81 U 93-81 L 64-71 W 77-52 W 73-62
<i>Aon, Mar 3</i> ⁵ Big South Co. 6-22 Ol <i>Ved</i> , Nov 19 ⁷ ri, Nov 28 siat, Nov 29 siun, Nov 30 <i>Mon</i> , Dec 1 <i>Thurs</i> , Dec 4 <i>Mon</i> , Dec 10 <i>Mon</i> , Dec 15 <i>Ved</i> , Dec 17	Winthrop nference 1986-1987 verall • 2-6 Big Sol Irish National (exh) Middle Tennessee State at UT Chattanooga Georgia at Auburn at South Alabama at Jacksonville Tennessee Tech at Illinois State at Clemson	L 72-76 L 70-92 L 58-99 L 62-79 L 54-94 L 41-82 W 54-53 W 80-67 L 69-90 L 39-112	Sat, Feb 27 Wed, Mar 2 Fri, Nov 18 Florida Atlanti Fri, Nov 25 Sat, Nov 26 2nd Annual Ca Fri, Dec 2 Sat, Dec 3 Tues, Dec 6 Sat, Dec 10 Mon, Dec 12 Thrs, Dec 15	at Flagler at Central Florida 1988-1989 16-12 Overall Edward Waters ic Invitational (3rd) N USC Spartanburg N Valm Beach Atlantic Dea-Cola Classic (1st) Saint Leo Florida Tech at Georgia State Flagler at UNC Greensboro West Georgia	L 80-83 W 114-83 L 65-72 W 109-72 W 100-97 W 86-84 2ot L 64-83 W 83-65 L 63-84 W 93-82	4th Annual Co Fri, Nov 16 Sat, Nov 17 Fri, Nov 23 Sat, Nov 24 Fri, Nov 30 Mon, Dec 3 Wed, Dec 5 Sat, Dec 8 Wed, Dec 12 Sat, Dec 15 Sat, Dec 29 Wed, Jan 2	Overall - 6-6 PBC <i>St. Thomas</i> <i>Claflin</i> DeVry Institute Brewton-Parker at Georgia Lincoln Memorial Saint Leo at Florida Atlantic at Florida Tech at Lincoln Memorial at Georgia College * at West Georgia	W 100-90 W 82-69 W 99-77 W 96-68 L 54-70 W 88-64 W 91-81 W 93-81 L 64-71 W 77-52 W 73-62 W 67-63
<i>Aon, Mar 3</i> ⁵ Big South Co 6-22 Ot <i>G</i> -22 Ot <i>G</i> -22	Winthrop nference 1986-1987 verall • 2-6 Big Sol Irish National (exh) Middle Tennessee State at UT Chattanooga Georgia at Auburn at South Alabama at Jacksonville Tennessee Tech at Illinois State at Clemson at Western Kentucky	L 72-76 L 70-92 L 58-99 L 62-79 L 54-94 L 41-82 W 54-53 W 80-67 L 69-90 L 39-112 L 48-68	Sat, Feb 27 Wed, Mar 2 Fri, Nov 18 Florida Atlanti Fri, Nov 25 Sat, Nov 26 2nd Annual Ca Fri, Dec 2 Sat, Dec 3 Tues, Dec 6 Sat, Dec 10 Mon, Dec 12 Thrs, Dec 15 Sat, Dec 17	at Flagler at Central Florida	L 80-83 W 114-83 L 65-72 W 109-72 W 100-97 W 86-84 20t L 64-83 W 83-65 L 63-84	4th Annual Co Fri, Nov 16 Sat, Nov 17 Fri, Nov 23 Sat, Nov 24 Fri, Nov 30 Mon, Dec 3 Wed, Dec 5 Sat, Dec 8 Wed, Dec 15 Sat, Dec 15 Sat, Dec 15 Sat, Dec 29 Wed, Jan 2 Fri, Jan 4	Overall - 6-6 PBC St. Thomas Claflin DeVry Institute Brewton-Parker at Georgia Lincoln Memorial Saint Leo at Florida Atlantic at Florida Tech at Lincoln Memorial at Georgia College * at West Georgia LeMoyne Owen	W 100-90 W 82-69 W 99-77 W 96-68 L 54-70 W 88-64 W 91-81 W 93-81 L 64-71 W 77-52 W 73-62 W 67-63 W 93-68
<i>Aon, Mar 3</i> ⁴ Big South Co 6-22 Ot 6-22 Ot <i>Contemposed</i> <i>Contemposed</i> <i>Contemposed</i> <i>Contemposed</i> <i>Contemposed</i> <i>Contemposed</i> <i>Contemposed</i> <i>Contemposed</i> <i>Contemposed</i> <i>Contemposed</i> <i>Contemposed</i> <i>Contemposed</i> <i>Contemposed</i> <i>Contemposed</i> <i>Contemposed</i> <i>Contemposed</i> <i>Contemposed</i> <i>Contemposed</i> <i>Contemposed</i> <i>Contemposed</i> <i>Contemposed</i> <i>Contemposed</i> <i>Contemposed</i> <i>Contemposed</i> <i>Contemposed</i> <i>Contemposed</i> <i>Contemposed</i> <i>Contemposed</i> <i>Contemposed</i> <i>Contemposed</i> <i>Contemposed</i> <i>Contemposed</i> <i>Contemposed</i> <i>Contemposed</i> <i>Contemposed</i> <i>Contemposed</i> <i>Contemposed</i> <i>Contemposed</i> <i>Contemposed</i> <i>Contemposed</i> <i>Contemposed</i> <i>Contemposed</i> <i>Contemposed</i> <i>Contemposed</i> <i>Contemposed</i> <i>Contemposed</i> <i>Contemposed</i> <i>Contemposed</i> <i>Contemposed</i> <i>Contemposed</i> <i>Contemposed</i> <i>Contemposed</i> <i>Contemposed</i> <i>Contemposed</i> <i>Contemposed</i> <i>Contemposed</i> <i>Contemposed</i> <i>Contemposed</i> <i>Contemposed</i> <i>Contemposed</i> <i>Contemposed</i> <i>Contemposed</i> <i>Contemposed</i> <i>Contemposed</i> <i>Contemposed</i> <i>Contemposed</i> <i>Contemposed</i> <i>Contemposed</i> <i>Contemposed</i> <i>Contemposed</i> <i>Contemposed</i> <i>Contemposed</i> <i>Contemposed</i> <i>Contemposed</i> <i>Contemposed</i> <i>Contemposed</i> <i>Contemposed</i> <i>Contemposed</i> <i>Contemposed</i> <i>Contemposed</i> <i>Contemposed</i> <i>Contemposed</i> <i>Contemposed</i> <i>Contemposed</i> <i>Contemposed</i> <i>Contemposed</i> <i>Contemposed</i> <i>Contemposed</i> <i>Contemposed</i> <i>Contemposed</i> <i>Contemposed</i> <i>Contemposed</i> <i>Contemposed</i> <i>Contemposed</i> <i>Contemposed</i> <i>Contemposed</i> <i>Contemposed</i> <i>Contemposed</i> <i>Contemposed</i> <i>Contemposed</i> <i>Contemposed</i> <i>Contemposed</i> <i>Contemposed</i> <i>Contemposed</i> <i>Contemposed</i> <i>Contemposed</i> <i>Contemposed</i> <i>Contemposed</i> <i>Contemposed</i> <i>Contemposed</i> <i>Contemposed</i> <i>Contemposed</i> <i>Contemposed</i> <i>Contemposed</i> <i>Contemposed</i> <i>Contemposed</i> <i>Contemposed</i> <i>Contemposed</i> <i>Contemposed</i> <i>Contemposed</i> <i>Contemposed</i> <i>Contemposed</i> <i>Contemposed</i> <i>Contemposed</i> <i>Contemposed</i> <i>Contemposed</i> <i>Contemposed</i> <i>Contemposed</i> <i>Contemposed</i> <i>Contemposed</i> <i>Contemposed</i> <i>Contemposed</i> <i>Contemposed</i> <i>Contemposed</i> <i>Contemposed</i> <i>Contemposed</i> <i>Contemposed</i> <i>Contemposed</i> <i>Contemposed</i> <i>Contemposed</i> <i>Contemposed</i> <i>Contemposed</i> <i>Contemp</i>	Winthrop nference 1986-1987 verall • 2-6 Big Sol Irish National (exh) Middle Tennessee State at UT Chattanooga Georgia at Auburn at South Alabama at Jacksonville Tennessee Tech at Illinois State at Clemson at Western Kentucky Radford *	L 72-76 L 70-92 L 58-99 L 62-79 L 54-94 L 41-82 W 54-53 W 80-67 L 69-90 L 39-112 L 48-68 W 67-63	Sat, Feb 27 Wed, Mar 2 Fri, Nov 18 Florida Atlanti Fri, Nov 25 Sat, Nov 26 2nd Annual Ca Fri, Dec 2 Sat, Dec 3 Tues, Dec 6 Sat, Dec 10 Mon, Dec 12 Thrs, Dec 15 Sat, Dec 17 Columbus Invi	at Flagler at Central Florida	L 80-83 W 114-83 L 65-72 W 109-72 W 100-97 W 86-84 2ot L 64-83 W 83-65 L 63-84 W 93-82 W 95-82	4th Annual Co Fri, Nov 16 Sat, Nov 23 Sat, Nov 24 Fri, Nov 30 Mon, Dec 3 Wed, Dec 5 Sat, Dec 8 Wed, Dec 15 Sat, Dec 15 Sat, Dec 29 Wed, Jan 2 Fri, Jan 4 Sat, Jan 5	Overall • 6-6 PBC 1 ca-Cola Classic (1st) St. Thomas Claflin DeVry Institute Brewton-Parker at Georgia Lincoln Memorial Saint Leo at Florida Atlantic at Florida Tech at Lincoln Memorial at Georgia College * at West Georgia LeMoyne Owen at Lander *	W 100-90 W 82-69 W 99-77 W 96-68 L 54-70 W 88-64 W 91-81 W 93-81 L 64-71 W 77-52 W 73-62 W 67-63 W 93-68 L 65-68
<i>Aon, Mar 3</i> Big South Co <i>6-22 01</i> <i>6-22 01</i> <i>6-22 01</i> <i>7</i> <i>7</i> <i>7</i> <i>7</i> <i>8</i> <i>8</i> <i>8</i> <i>8</i> <i>8</i> <i>8</i> <i>9</i> <i>9</i> <i>9</i> <i>9</i> <i>9</i> <i>9</i> <i>9</i> <i>9</i> <i>9</i> <i>9</i>	Winthrop nference 1986-1987 Verall • 2-6 Big Sol Irish National (exh) Middle Tennessee State at UT Chattanooga Georgia at Auburn at South Alabama at Jacksonville Tennessee Tech at Ilinois State at Clemson at Western Kentucky Radford * Bethune-Cookman	L 72-76 L 70-92 L 58-99 L 62-79 L 54-94 L 41-82 W 54-53 W 80-67 L 69-90 L 39-112 L 48-68 W 67-63 W 61-59	Sat, Feb 27 Wed, Mar 2 Fri, Nov 18 Florida Atlanti Fri, Nov 25 Sat, Nov 26 2nd Annual Ca Fri, Dec 2 Sat, Dec 3 Tues, Dec 6 Sat, Dec 10 Mon, Dec 12 Thrs, Dec 15 Sat, Dec 17	at Flagler at Central Florida	L 80-83 W 114-83 L 65-72 W 109-72 W 100-97 W 86-84 2ot L 64-83 W 83-65 L 63-84 W 93-82 W 95-82 L 93-106	4th Annual Co Fri, Nov 16 Sat, Nov 27 Fri, Nov 23 Sat, Nov 24 Fri, Nov 30 Mon, Dec 3 Wed, Dec 5 Sat, Dec 8 Wed, Dec 15 Sat, Dec 8 Wed, Jan 2 Fri, Jan 4 Sat, Jan 5 Mon, Jan 7	Overall - 6-6 PBC St. Thomas Claflin DeVry Institute Brewton-Parker at Georgia Lincoln Memorial Saint Leo at Florida Atlantic at Florida Tech at Lincoln Memorial at Georgia College * at West Georgia LeMoyne Owen at Lander * USC Spartanburg *	W 100-90 W 82-69 W 99-77 W 96-68 L 54-70 W 88-64 W 91-81 W 93-81 L 64-71 W 77-52 W 73-62 W 73-62 W 93-68 L 65-68 L 74-79
<i>Aon, Mar 3</i> Big South Co. 6-22 01 Ved, Nov 19 Viri, Nov 28 iat, Nov 29 iau, Nov 30 <i>Aon, Dec 1</i> <i>Thurs, Dec 4</i> <i>Mon, Dec 10</i> <i>Aon, Dec 10</i> <i>Aon, Dec 10</i> <i>Aon, Dec 15</i> Ved, Dec 17 Viri, Dec 19 iat, Jan 3 <i>Aon, Jan 5</i> Ved, Jan 7	Winthrop nference 1986-1987 verall • 2-6 Big So Irish National (exh) Middle Tennessee State at UT Chattanooga Georgia at Auburn at South Alabama at Jacksonville Tennessee Tech at Illinois State at Clemson at Western Kentucky Radford * Bethune-Cookman Florida A&M	L 72-76 L 70-92 L 58-99 L 62-79 L 54-94 L 41-82 W 54-53 W 80-67 L 69-90 L 39-112 L 48-68 W 67-63 W 61-59 L 58-80	Sat, Feb 27 Wed, Mar 2 Fri, Nov 18 Florida Atlanti Fri, Nov 25 Sat, Nov 26 2nd Annual Co Fri, Dec 2 Sat, Dec 3 Tues, Dec 6 Sat, Dec 10 Mon, Dec 12 Thrs, Dec 17 Columbus Invit Thrs, Dec 29 Fri, Dec 30	at Flagler at Central Florida	L 80-83 W 114-83 L 65-72 W 109-72 W 100-97 W 86-84 20t L 64-83 W 83-65 L 63-84 W 93-82 W 95-82 L 93-106 W 90-65	4th Annual Co Fri, Nov 16 Sat, Nov 27 Fri, Nov 23 Sat, Nov 24 Fri, Nov 30 Mon, Dec 3 Wed, Dec 5 Sat, Dec 5 Sat, Dec 5 Sat, Dec 15 Sat, Dec 15 Sat, Dec 29 Wed, Jan 2 Fri, Jan 4 Sat, Jan 5 Mon, Jan 7 Thrs, Jan 10	Overall - 6-6 PBC (st. Thomas Claflin DeVry Institute Brewton-Parker at Georgia Lincoln Memorial Saint Leo at Florida Atlantic at Florida Tech at Lincoln Memorial at Georgia College * at West Georgia LeMoyne Owen at Lander * USC Spartanburg * at Saint Leo	W 100-90 W 82-69 W 99-77 W 96-68 L 54-70 W 88-64 W 91-81 W 93-81 L 64-71 W 77-52 W 73-62 W 73-62 W 67-63 W 93-68 L 65-68 L 74-79 L 67-77
<i>don, Mar 3</i> Big South Co. 6-22 01 Yed, Nov 19 Yri, Nov 28 iat, Nov 29 iau, Nov 30 Aon, Dec 1 hurs, Dec 4 Aon, Dec 10 Aon, Dec 10 Aon, Dec 15 Ved, Dec 10 Aon, Dec 15 Ved, Dec 17 Tri, Dec 19 iat, Jan 3 Aon, Jan 5 Ved, Jan 7 'hrs, Jan 15	Winthrop nference 1986-1987 verall • 2-6 Big Sol Irish National (exh) Middle Tennessee State at UT Chattanooga Georgia at Auburn at South Alabama at Jacksonville Tennessee Tech at Illinois State at Clemson at Western Kentucky Radford * Bethune-Cookman Florida A&M at Central Florida	L 72-76 L 70-92 L 58-99 L 62-79 L 54-94 L 41-82 W 54-53 W 80-67 L 69-90 L 39-112 L 48-68 W 67-63 W 61-59 L 58-80 L 75-89	Sat, Feb 27 Wed, Mar 2 Fri, Nov 18 Florida Atlanti Fri, Nov 25 Sat, Nov 26 2nd Annual Ce Fri, Dec 2 Sat, Dec 10 Mon, Dec 12 Thrs, Dec 15 Sat, Dec 17 Columbus Invi Thrs, Dec 29 Fri, Dec 30 Tues, Jan 3	at Flagler at Central Florida	L 80-83 W 114-83 L 65-72 W 100-97 W 86-84 201 L 64-83 W 83-65 L 63-84 W 93-82 W 95-82 L 93-106 W 90-65 W 92-71	4th Annual Co Fri, Nov 16 Sat, Nov 17 Fri, Nov 23 Sat, Nov 24 Fri, Nov 30 Mon, Dec 3 Wed, Dec 5 Sat, Dec 8 Wed, Dec 12 Sat, Dec 15 Sat, Dec 29 Wed, Jan 2 Fri, Jan 4 Sat, Jan 5 Mon, Jan 7 Thrs, Jan 10 Sat, Jan 12	Overall • 6-6 PBC (vea-Cola Classic (1st) St. Thomas Claflin DeVry Institute Brewton-Parker at Georgia Lincoln Memorial Saint Leo at Florida Atlantic at Florida Atlantic at Florida Tech at Lincoln Memorial at Georgia College * at West Georgia LeMoyne Owen at Lander * USC Spartanburg * at Saint Leo USC Aiken *	W 100-90 W 82-69 W 99-77 W 96-68 L 54-70 W 88-64 W 91-81 W 93-81 L 64-71 W 77-52 W 73-62 W 67-63 W 93-68 L 65-68 L 74-79 L 67-77 W 80-78
<i>Aon, Mar 3</i> Big South Co 6-22 O Ved, Nov 19 Yri, Nov 28 iat, Nov 29 iun, Nov 30 Aon, Dec 1 'hurs, Dec 4 Aon, Dec 10 Aon, Dec 10 Aon, Dec 15 Ved, Dec 17 'ri, Dec 19 iat, Jan 3 Aon, Jan 5 Ved, Jan 7 'hrs, Jan 15 Aon, Jan 19	Winthrop nference 1986-1987 verall • 2-6 Big Sol Irish National (exh) Middle Tennessee State at UT Chattanooga Georgia at Auburn at South Alabama at Jacksonville Tennessee Tech at Illinois State at Clemson at Western Kentucky Radford * Bethune-Cookman Florida A&M	L 72-76 L 70-92 L 58-99 L 62-79 L 54-94 L 41-82 W 54-53 W 80-67 L 69-90 L 39-112 L 48-68 W 67-63 W 61-59 L 58-80	Sat, Feb 27 Wed, Mar 2 Fri, Nov 18 Florida Atlanti Fri, Nov 25 Sat, Nov 26 2nd Annual Ca Fri, Dec 2 Sat, Dec 3 Tues, Dec 6 Sat, Dec 10 Mon, Dec 12 Thrs, Dec 29 Fri, Dec 30 Tues, Jan 3 Thurs, Jan 5	at Flagler at Central Florida	L 80-83 W 114-83 L 65-72 W 109-72 W 100-97 W 86-84 2ot L 64-83 W 83-65 L 63-84 W 93-82 W 95-82 L 93-106 W 90-65 W 92-71 W 76-73	4th Annual Co Fri, Nov 16 Sat, Nov 27 Fri, Nov 23 Sat, Nov 24 Fri, Nov 30 Mon, Dec 3 Wed, Dec 5 Sat, Dec 8 Wed, Dec 12 Sat, Dec 15 Sat, Dec 15 Sat, Dec 15 Sat, Dec 15 Sat, Dec 29 Wed, Jan 2 Fri, Jan 4 Sat, Jan 5 Mon, Jan 7 Thrs, Jan 10 Sat, Jan 12 Sat, Jan 19	Overall • 6-6 PBC (vea-Cola Classic (1st) St. Thomas Claflin DeVry Institute Brewton-Parker at Georgia Lincoln Memorial Saint Leo at Florida Atlantic at Florida Tech at Lincoln Memorial at Georgia College * at West Georgia LeMoyne Owen at Lander * USC Spartanburg * at Saint Leo USC Aiken * Columbus *	W 100-90 W 82-69 W 99-77 W 96-68 L 54-70 W 88-64 W 91-81 W 93-81 L 64-71 W 77-52 W 73-62 W 67-63 W 93-68 L 65-68 L 65-68 L 74-79 L 67-77 W 80-78 W 87-62
<i>Aon, Mar 3</i> Big South Co 6-22 OI Ved, Nov 19 Yri, Nov 28 Sat, Nov 29 Jun, Nov 30 Aon, Dec 1 Thurs, Dec 4 Aon, Dec 10 Thurs, Dec 4 Aon, Dec 10 Yed, Dec 10 Aon, Dec 15 Ved, Dec 10 Yri, Dec 19 Stri, Jan 3 Aon, Jan 5 Ved, Jan 7 Thrs, Jan 15 Aon, Jan 22	Winthrop nference 1986-1987 verall • 2-6 Big Sol Irish National (exh) Middle Tennessee State at UT Chattanooga Georgia at Auburn at South Alabama at Jacksonville Tennessee Tech at Illinois State at Clemson at Western Kentucky Radford * Bethune-Cookman Florida A&M at Central Florida at Campbell *	L 72-76 L 70-92 L 58-99 L 62-79 L 54-94 L 41-82 W 54-53 W 80-67 L 69-90 L 39-112 L 48-68 W 67-63 W 61-59 L 58-80 L 75-89 L 74-87 L 81-103	Sat, Feb 27 Wed, Mar 2 Fri, Nov 18 Florida Atlanti Fri, Nov 25 Sat, Nov 26 2nd Annual Ca Fri, Dec 2 Sat, Dec 3 Tues, Dec 6 Sat, Dec 10 Mon, Dec 12 Thrs, Dec 19 Sat, Dec 17 Columbus Invi Thrs, Dec 29 Fri, Dec 30 Tues, Jan 3 Thurs, Jan 5 Sat, Jan 7	at Flagler at Central Florida	L 80-83 W 114-83 L 65-72 W 109-72 W 100-97 W 86-84 2ot L 64-83 W 83-65 L 63-84 W 93-82 W 95-82 L 93-106 W 90-65 W 92-71 W 76-73 W 114-91	4th Annual Co Fri, Nov 16 Sat, Nov 17 Fri, Nov 23 Sat, Nov 24 Fri, Nov 30 Mon, Dec 3 Wed, Dec 5 Sat, Dec 8 Wed, Dec 15 Sat, Dec 8 Wed, Dec 12 Sat, Dec 15 Sat, Dec 29 Wed, Jan 2 Fri, Jan 4 Sat, Jan 5 Mon, Jan 7 Thrs, Jan 10 Sat, Jan 12 Sat, Jan 19 Wed, Jan 23	Overall • 6-6 PBC 1 st. Thomas Claflin DeVry Institute Brewton-Parker at Georgia Lincoln Memorial Saint Leo at Florida Atlantic at Florida Tech at Lincoln Memorial at Georgia College * at West Georgia LeMoyne Owen at Lander * USC Spartanburg * at Saint Leo USC Aiken * Columbus * at Valdosta State	W 100-90 W 82-69 W 99-77 W 96-68 L 54-70 W 88-64 W 91-81 W 93-81 L 64-71 W 77-52 W 67-63 W 93-68 L 65-68 L 74-79 L 67-77 W 80-78 W 87-62 W 74-59
<i>Aon, Mar 3</i> ⁵ Big South Co 6-22 Ot <i>G</i> -22 Ot <i>G</i> -22	Winthrop nference 1986-1987 verall • 2-6 Big Sol Irish National (exh) Middle Tennessee State at UT Chattanooga Georgia at Auburn at South Alabama at Jacksonville Tennessee Tech at Illinois State at Clemson at Western Kentucky Radford * Bethune-Cookman Florida A&M at Central Florida at Campbell * Baptist *	L 72-76 L 70-92 L 58-99 L 62-79 L 54-94 L 41-82 W 54-53 W 80-67 L 69-90 L 39-112 L 48-68 W 67-63 W 61-59 L 58-80 L 75-89 L 74-87	Sat, Feb 27 Wed, Mar 2 Fri, Nov 18 Florida Atlanti Fri, Nov 25 Sat, Nov 26 2nd Annual Co Fri, Dec 2 Sat, Dec 3 Tues, Dec 6 Sat, Dec 10 Mon, Dec 12 Thrs, Dec 12 Thrs, Dec 17 Columbus Invi Thrs, Dec 29 Fri, Dec 30 Tues, Jan 3 Thurs, Jan 5 Sat, Jan 7 Wed, Jan 11	at Flagler at Central Florida	L 80-83 W 114-83 L 65-72 W 109-72 W 100-97 W 86-84 2ot L 64-83 W 83-65 L 63-84 W 93-82 W 95-82 L 93-106 W 90-65 W 92-71 W 76-73 W 114-91 L 65-88	4th Annual Co Fri, Nov 16 Sat, Nov 23 Sat, Nov 24 Fri, Nov 30 Mon, Dec 3 Wed, Dec 5 Sat, Dec 8 Wed, Dec 12 Sat, Dec 15 Sat, Dec 29 Wed, Jan 2 Fri, Jan 4 Sat, Jan 5 Mon, Jan 7 Thrs, Jan 10 Sat, Jan 12 Sat, Jan 19 Wed, Jan 23 Sat, Jan 26	Overall • 6-6 PBC I st. Thomas Claflin DeVry Institute Brewton-Parker at Georgia Lincoln Memorial Saint Leo at Florida Atlantic at Florida Atlantic at Florida Tech at Lincoln Memorial at Georgia College * at West Georgia LeMoyne Owen at Lander * USC Spartanburg * at Saint Leo USC Aiken * Columbus * at Valdosta State at Francis Marion *	W 100-90 W 82-69 W 99-77 W 96-68 L 54-70 W 88-64 W 91-81 W 93-81 L 64-71 W 77-52 W 73-62 W 73-62 W 93-68 L 65-68 L 74-79 L 67-77 W 80-78 W 87-62 W 74-59 L 61-71
<i>Mon, Mar 3</i> ⁴ Big South Co ⁵ Big South Co <i>6-22 Ol</i> <i>6-22 Ol</i> <i>6-22 Ol</i> <i>7</i> <i>7</i> <i>7</i> <i>7</i> <i>7</i> <i>7</i> <i>7</i> <i>7</i> <i>7</i> <i>7</i>	Winthrop nference 1986-1987 verall • 2-6 Big Sol Irish National (exh) Middle Tennessee State at UT Chattanooga Georgia at Auburn at South Alabama at Jacksonville Tennessee Tech at Ilinois State at Clemson at Western Kentucky Radford * Bethune-Cookman Florida A&M at Central Florida at Campbell * Baptist * at Radford *	L 72-76 L 70-92 L 58-99 L 62-79 L 54-94 L 41-82 W 54-53 W 80-67 L 69-90 L 39-112 L 48-68 W 67-63 W 61-59 L 58-80 L 75-89 L 74-87 L 81-103 L 66-84	Sat, Feb 27 Wed, Mar 2 Fri, Nov 18 Florida Atlanti Fri, Nov 25 Sat, Nov 26 2nd Annual Co Fri, Dec 3 Tues, Dec 6 Sat, Dec 10 Mon, Dec 12 Thrs, Dec 15 Sat, Dec 17 Columbus Invi Thrs, Dec 29 Fri, Dec 30 Tues, Jan 3 Thurs, Jan 5 Sat, Jan 7 Wed, Jan 11 Sat, Jan 14	at Flagler at Central Florida	L 80-83 W 114-83 <i>L 65-72</i> <i>W 109-72</i> <i>W 100-97</i> <i>W 86-84 201</i> L 64-83 W 83-65 L 63-84 W 93-82 W 95-82 <i>L 93-106</i> <i>W 90-65</i> W 92-71 W 76-73 W 114-91 L 65-88 W 91-70	4th Annual Co Fri, Nov 16 Sat, Nov 27 Fri, Nov 23 Sat, Nov 24 Fri, Nov 30 Mon, Dec 3 Wed, Dec 5 Sat, Dec 8 Wed, Dec 12 Sat, Dec 15 Sat, Dec 8 Wed, Jan 2 Fri, Jan 4 Sat, Jan 5 Mon, Jan 7 Thrs, Jan 10 Sat, Jan 12 Sat, Jan 26 Wed, Jan 30	Overall - 6-6 PBC (st. Thomas Claflin DeVry Institute Brewton-Parker at Georgia Lincoln Memorial Saint Leo at Florida Atlantic at Florida Tech at Lincoln Memorial at Georgia College * at West Georgia LeMoyne Owen at Lander * USC Spartanburg * at Valdosta State at Valdosta State at Flaricis Marion * at USC Spartanburg *	W 100-90 W 82-69 W 99-77 W 96-68 L 54-70 W 88-64 W 91-81 W 93-81 L 64-71 W 77-52 W 73-62 W 73-62 W 73-62 W 73-62 W 93-68 L 65-68 L 74-79 L 67-77 W 80-78 W 87-62 W 74-59 L 61-71 L 61-86
Gon, Mar 3 Big South Co. G-22 OI Ved, Nov 19 ri, Nov 28 at, Nov 29 un, Nov 30 Aon, Dec 1 hurs, Dec 4 Aon, Dec 8 Ved, Dec 10 Aon, Dec 15 Ved, Dec 10 Aon, Jec 15 Ved, Dec 17 ri, Dec 19 at, Jan 3 Aon, Jan 5 Ved, Jan 7 hrs, Jan 15 Aon, Jan 19 Thrs, Jan 22 Ved, Jan 24 Ved, Jan 28 at, Jan 31	Winthrop nference 1986-1987 verall • 2-6 Big Sol Irish National (exh) Middle Tennessee State at UT Chattanooga Georgia at Auburn at South Alabama at Jacksonville Tennessee Tech at Illinois State at Clemson at Western Kentucky Radford * Bethune-Cookman Florida A&M at Central Florida at Campbell * Baptist * at Radford * Augusta *	L 72-76 L 70-92 L 58-99 L 62-79 L 54-94 L 41-82 W 54-53 W 80-67 L 69-90 L 39-112 L 48-68 W 67-63 W 61-59 L 58-80 L 75-89 L 74-87 L 81-103 L 66-84 L 78-81	Sat, Feb 27 Wed, Mar 2 Fri, Nov 18 Florida Atlanti Fri, Nov 25 Sat, Nov 26 2nd Annual Co Fri, Dec 2 Sat, Dec 3 Tues, Dec 6 Sat, Dec 10 Mon, Dec 12 Thrs, Dec 17 Columbus Invit Thrs, Dec 29 Fri, Dec 30 Tues, Jan 3 Thurs, Jan 5 Sat, Jan 7 Wed, Jan 11 Sat, Jan 14 Mon, Jan 16	at Flagler at Central Florida	L 80-83 W 114-83 <i>L 65-72</i> <i>W 100-97</i> <i>W 86-84 20t</i> L 64-83 W 83-65 L 63-84 W 93-82 W 95-82 <i>L 93-106</i> <i>W 90-65</i> W 92-71 W 76-73 W 114-91 L 65-88 W 91-70 L 78-90	4th Annual Co Fri, Nov 16 Sat, Nov 27 Fri, Nov 23 Sat, Nov 24 Fri, Nov 30 Mon, Dec 3 Wed, Dec 5 Sat, Dec 5 Sat, Dec 5 Sat, Dec 5 Sat, Dec 12 Sat, Dec 12 Sat, Dec 12 Sat, Dec 12 Sat, Dec 29 Wed, Jan 2 Fri, Jan 4 Sat, Jan 5 Mon, Jan 7 Thrs, Jan 10 Sat, Jan 12 Sat, Jan 26 Wed, Jan 30 Sat, Feb 2	Overall • 6-6 PBC (st. Thomas Claflin DeVry Institute Brewton-Parker at Georgia Lincoln Memorial Saint Leo at Florida Atlantic at Florida Tech at Lincoln Memorial at Georgia College * at West Georgia LeMoyne Owen at Lander * USC Spartanburg * at Saint Leo USC Aiken * Columbus * at Valdosta State at Francis Marion * at USC Spartanburg * Lander *	W 100-90 W 82-69 W 99-77 W 96-68 L 54-70 W 88-64 W 91-81 W 93-81 L 64-71 W 77-52 W 73-62 W 73-62 W 67-63 W 93-68 L 65-68 L 74-79 L 67-77 W 80-78 W 87-62 W 74-59 L 61-71 L 61-86 W 84-68
Gon, Mar 3 Big South Co. G-22 OI Ved, Nov 19 Tri, Nov 28 at, Nov 29 un, Nov 30 Aon, Dec 1 hurs, Dec 4 Aon, Dec 15 Ved, Dec 10 Aon, Dec 15 Ved, Dec 17 Tri, Dec 19 at, Jan 3 Aon, Jan 5 Ved, Jan 7 Thrs, Jan 15 Aon, Jan 19 Thrs, Jan 22 at, Jan 24 Ved, Jan 28 at, Jan 31 'ues, Feb 3	Winthrop nference 1986-1987 verall • 2-6 Big Sol Irish National (exh) Middle Tennessee State at UT Chattanooga Georgia at Auburn at South Alabama at Jacksonville Tennessee Tech at Illinois State at Clemson at Western Kentucky Radford * Bethune-Cookman Florida A&M at Central Florida at Campbell * Baptist * at Radford * Augusta * at Tennessee Tech	L 72-76 L 70-92 L 58-99 L 52-79 L 54-94 L 41-82 W 54-53 W 80-67 L 69-90 L 39-112 L 48-68 W 67-63 W 61-59 L 58-80 L 75-89 L 74-87 L 81-103 L 66-84 L 78-81 L 61-75	Sat, Feb 27 Wed, Mar 2 Fri, Nov 18 Florida Atlanti Fri, Nov 25 Sat, Nov 26 2nd Annual Ca Fri, Dec 2 Sat, Dec 6 Sat, Dec 10 Mon, Dec 12 Thrs, Dec 15 Sat, Dec 17 Columbus Invi Thrs, Dec 29 Fri, Dec 30 Tues, Jan 3 Thurs, Jan 5 Sat, Jan 7 Wed, Jan 11 Sat, Jan 14 Mon, Jan 16 Tues, Jan 17	at Flagler at Central Florida	L 80-83 W 114-83 L 65-72 W 109-72 W 100-97 W 86-84 20t L 63-84 W 93-82 W 95-82 L 93-106 W 90-65 W 92-71 W 76-73 W 114-91 L 65-88 W 91-70 L 78-90 W 79-67	4th Annual Co Fri, Nov 16 Sat, Nov 17 Fri, Nov 23 Sat, Nov 24 Fri, Nov 30 Mon, Dec 3 Wed, Dec 5 Sat, Dec 8 Wed, Dec 12 Sat, Dec 12 Sat, Dec 29 Wed, Jan 2 Fri, Jan 4 Sat, Jan 5 Mon, Jan 7 Thrs, Jan 10 Sat, Jan 12 Sat, Jan 23 Sat, Jan 26 Wed, Jan 30 Sat, Feb 2 Thurs, Feb 7	Overall • 6-6 PBC (st. Thomas Claflin DeVry Institute Brewton-Parker at Georgia Lincoln Memorial Saint Leo at Florida Atlantic at Florida Atlantic at Florida Tech at Lincoln Memorial at Georgia College * at West Georgia LeMoyne Owen at Lander * USC Spartanburg * at Saint Leo USC Aiken * Columbus * at Valdosta State at Francis Marion * at USC Spartanburg * Lander * Valdosta State	W 100-90 W 82-69 W 99-77 W 96-68 L 54-70 W 88-64 W 91-81 W 93-81 L 64-71 W 77-52 W 73-62 W 67-63 W 93-68 L 65-68 L 65-68 L 67-77 W 80-78 W 87-62 W 74-59 L 61-71 L 61-86 W 84-68 W 92-90
Gon, Mar 3 Big South Co. G-22 OI Yed, Nov 19 Yri, Nov 28 at, Nov 29 un, Nov 30 Aon, Dec 1 'hurs, Dec 4 Aon, Dec 10 Aon, Jec 10 Aon, Jac 10 Yed, Jan 7 hrs, Jan 15 Aon, Jan 15 Aon, Jan 22 at, Jan 24 At, Jan 24 Yed, Jan 28 At, Jan 31 'ues, Feb 3	Winthrop nference 1986-1987 verall • 2-6 Big Sol Irish National (exh) Middle Tennessee State at UT Chattanooga Georgia at Auburn at South Alabama at Jacksonville Tennessee Tech at Ulinois State at Clemson at Western Kentucky Radford * Bethune-Cookman Florida A&M at Central Florida at Campbell * Baptist * at Radford * Augusta * at Tennessee Tech Central Florida	L 72-76 L 70-92 L 58-99 L 62-79 L 54-94 L 41-82 W 54-53 W 80-67 L 69-90 L 39-112 L 48-68 W 67-63 W 61-59 L 58-80 L 75-89 L 74-87 L 81-103 L 66-84 L 78-81 L 61-75 W 62-61	Sat, Feb 27 Wed, Mar 2 Fri, Nov 18 Florida Atlanti Fri, Nov 25 Sat, Nov 26 2nd Annual Ca Fri, Dec 2 Sat, Dec 3 Tues, Dec 6 Sat, Dec 10 Mon, Dec 12 Thrs, Dec 12 Thrs, Dec 12 Thrs, Dec 17 Columbus Invi Thrs, Dec 29 Fri, Dec 30 Tues, Jan 3 Thurs, Jan 5 Sat, Jan 7 Wed, Jan 11 Sat, Jan 14 Mon, Jan 16 Tues, Jan 21	at Flagler at Central Florida	L 80-83 W 114-83 L 65-72 W 109-72 W 100-97 W 86-84 2ot L 64-83 W 83-65 L 63-84 W 93-82 W 95-82 L 93-106 W 90-65 W 92-71 W 76-73 W 114-91 L 65-88 W 91-70 L 78-90 W 79-67 L 74-82	4th Annual Co Fri, Nov 16 Sat, Nov 17 Fri, Nov 23 Sat, Nov 24 Fri, Nov 30 Mon, Dec 3 Wed, Dec 5 Sat, Dec 4 Wed, Dec 12 Sat, Dec 15 Sat, Dec 29 Wed, Jan 2 Fri, Jan 4 Sat, Jan 5 Mon, Jan 7 Thrs, Jan 10 Sat, Jan 12 Sat, Jan 23 Sat, Jan 26 Wed, Jan 30 Sat, Feb 2 Thurs, Feb 7 Sat, Feb 9	Overall - 6-6 PBC (st. Thomas Claflin DeVry Institute Brewton-Parker at Georgia Lincoln Memorial Saint Leo at Florida Atlantic at Florida Atlantic at Florida Tech at Lincoln Memorial at Georgia College * at West Georgia LeMoyne Owen at Lander * USC Spartanburg * at Saint Leo USC Aiken * Columbus * at Valdosta State at Francis Marion * at USC Spartanburg * Lander * Valdosta State at USC Aiken *	W 100-90 W 82-69 W 99-77 W 96-68 L 54-70 W 88-64 W 91-81 W 93-81 L 64-71 W 77-52 W 67-63 W 93-68 L 65-68 L 74-79 L 67-77 W 80-78 W 87-62 W 74-59 L 61-71 L 61-86 W 84-68 W 92-90 W 57-50
Gon, Mar 3 Big South Co G-22 OI Yed, Nov 19 Yri, Nov 28 iat, Nov 29 un, Nov 30 Aon, Dec 1 'hurs, Dec 4 Aon, Dec 8 Ved, Dec 10 Aon, Dec 15 Ved, Dec 10 Aon, Jan 5 Ved, Dec 17 'ri, Dec 19 iat, Jan 3 Aon, Jan 5 Ved, Jan 7 'hrs, Jan 15 Aon, Jan 15 Aon, Jan 7 'hrs, Jan 15 Aon, Jan 19 'hrs, Jan 22 iat, Jan 24 Ved, Jan 28 iat, Jan 31 'ues, Feb 3 Ved, Feb 4 Aon, Feb 9	Winthrop nference 1986-1987 verall • 2-6 Big Sol Irish National (exh) Middle Tennessee State at UT Chattanooga Georgia at Auburn at South Alabama at Jacksonville Tennessee Tech at Illinois State at Clemson at Western Kentucky Radford * Bethune-Cookman Florida A&M at Central Florida at Campbell * Baptist * at Radford * Augusta * at Tennessee Tech Central Florida at South Carolina	L 72-76 L 70-92 L 58-99 L 62-79 L 54-94 L 41-82 W 54-53 W 80-67 L 69-90 L 39-112 L 48-68 W 67-63 W 61-59 L 58-80 L 75-89 L 74-87 L 81-103 L 66-84 L 78-81 L 61-75 W 62-61 L 46-76	Sat, Feb 27 Wed, Mar 2 Fri, Nov 18 Florida Atlanti Fri, Nov 25 Sat, Nov 26 2nd Annual Ca Fri, Dec 2 Sat, Dec 3 Tues, Dec 6 Sat, Dec 10 Mon, Dec 12 Thrs, Dec 12 Thrs, Dec 15 Sat, Dec 17 Columbus Invi Thrs, Dec 29 Fri, Dec 30 Tues, Jan 3 Thurs, Jan 5 Sat, Jan 7 Wed, Jan 11 Sat, Jan 14 Mon, Jan 16 Tues, Jan 17 Sat, Jan 21 Wed, Feb 1	at Flagler at Central Florida	L 80-83 W 114-83 L 65-72 W 109-72 W 100-97 W 86-84 2ot L 64-83 W 83-65 L 63-84 W 93-82 W 95-82 L 93-106 W 90-65 W 92-71 W 76-73 W 114-91 L 65-88 W 91-70 L 78-90 W 79-67 L 74-82 L 72-89	4th Annual Co Fri, Nov 16 Sat, Nov 27 Fri, Nov 23 Sat, Nov 24 Fri, Nov 30 Mon, Dec 3 Wed, Dec 5 Sat, Dec 8 Wed, Dec 12 Sat, Dec 15 Sat, Dec 8 Wed, Jan 2 Fri, Jan 4 Sat, Jan 5 Mon, Jan 7 Thrs, Jan 10 Sat, Jan 12 Sat, Jan 2 Sat, Jan 2 Wed, Jan 23 Sat, Jan 26 Wed, Jan 30 Sat, Feb 2 Thurs, Feb 7 Sat, Feb 9 Wed, Feb 13	Overall • 6-6 PBC (st. Thomas Claflin DeVry Institute Brewton-Parker at Georgia Lincoln Memorial Saint Leo at Florida Atlantic at Florida Atlantic at Florida Tech at Lincoln Memorial at Georgia College * at West Georgia LeMoyne Owen at Lander * USC Spartanburg * at Saint Leo USC Aiken * Columbus * at Valdosta State at Francis Marion * at USC Spartanburg * Lander * Valdosta State at USC Aiken * Florida Atlantic	W 100-90 W 82-69 W 99-77 W 96-68 L 54-70 W 88-64 W 91-81 W 93-81 L 64-71 W 77-52 W 77-52 W 67-63 W 93-68 L 65-68 L 74-79 L 67-77 W 80-78 W 87-62 W 74-59 L 61-71 L 61-86 W 87-62 W 74-59 L 61-71 L 61-86 W 92-90 U 57-50 L 76-78 o
<i>Gon, Mar 3</i> Big South Co. <i>G-22 Ol</i> Ved, Nov 19 Viri, Nov 28 at, Nov 29 un, Nov 30 Aon, Dec 1 'hurs, Dec 4 Ved, Dec 10 Aon, Dec 15 Ved, Dec 10 Aon, Dec 15 Ved, Dec 10 Aon, Dec 15 Ved, Dec 10 Aon, Jan 5 Ved, Jan 7 'hrs, Jan 15 Aon, Jan 5 Ved, Jan 7 'hrs, Jan 15 Aon, Jan 9 Yed, Jan 22 at, Jan 24 Ved, Jan 28 at, Jan 31 'ues, Feb 3 Ved, Feb 4 Aon, Feb 9 Ved, Feb 11	Winthrop nference 1986-1987 verall • 2-6 Big Sol Irish National (exh) Middle Tennessee State at UT Chattanooga Georgia at Auburn at South Alabama at Jacksonville Tennessee Tech at Illinois State at Clemson at Western Kentucky Radford * Bethune-Cookman Florida A&M at Central Florida at Campbell * Baptist * at Radford * Augusta * at Tennessee Tech Central Florida at South Carolina at Baptist *	L 72-76 L 70-92 L 58-99 L 62-79 L 54-94 L 41-82 W 54-53 W 80-67 L 69-90 L 39-112 L 48-68 W 67-63 W 61-59 L 58-80 L 75-89 L 74-87 L 81-103 L 66-84 L 78-81 L 61-75 W 62-61 L 46-76 L 82-93	Sat, Feb 27 Wed, Mar 2 Fri, Nov 18 Florida Atlanti Fri, Nov 25 Sat, Nov 26 2nd Annual Co Fri, Dec 2 Sat, Dec 3 Tues, Dec 6 Sat, Dec 10 Mon, Dec 12 Thrs, Dec 12 Thrs, Dec 15 Sat, Dec 17 Columbus Invi Thrs, Dec 29 Fri, Dec 30 Tues, Jan 3 Thurs, Jan 5 Sat, Jan 7 Wed, Jan 11 Sat, Jan 14 Mon, Jan 16 Tues, Jan 17 Sat, Jan 21 Wed, Feb 1 Sat, Feb 4	at Flagler at Central Florida	L 80-83 W 114-83 L 65-72 W 109-72 W 100-97 W 86-84 201 L 64-83 W 83-65 L 63-84 W 93-82 W 95-82 L 93-106 W 90-65 W 92-71 W 76-73 W 114-91 L 65-88 W 91-70 L 78-90 W 79-67 L 74-82 L 72-89 L 66-74	4th Annual Co Fri, Nov 16 Sat, Nov 27 Fri, Nov 23 Sat, Nov 24 Fri, Nov 30 Mon, Dec 3 Wed, Dec 5 Sat, Dec 8 Wed, Dec 12 Sat, Dec 8 Wed, Dec 12 Sat, Dec 8 Wed, Jan 2 Fri, Jan 4 Sat, Jan 5 Mon, Jan 7 Thrs, Jan 10 Sat, Jan 12 Sat, Jan 12 Sat, Jan 26 Wed, Jan 23 Sat, Feb 2 Thurs, Feb 7 Sat, Feb 9 Wed, Feb 13 Sat, Feb 16	Overall - 6-6 PBC (st. Thomas Claflin DeVry Institute Brewton-Parker at Georgia Lincoln Memorial Saint Leo at Florida Atlantic at Florida Tech at Lincoln Memorial at Georgia College * at West Georgia LeMoyne Owen at Lander * USC Spartanburg * at Saint Leo USC Aiken * Columbus * at Valdosta State at Fancis Marion * at USC Spartanburg * Lander * Valdosta State at USC Spartanburg * Lander * Valdosta State at USC Spartanburg * Lander * Valdosta State at USC Aiken * Florida Atlantic Francis Marion *	W 100-90 W 82-69 W 99-77 W 96-68 L 54-70 W 88-64 W 91-81 W 93-81 L 64-71 W 77-52 W 73-62 W 73-62 W 73-62 W 93-68 L 65-68 L 74-79 L 67-77 W 80-78 W 87-62 W 74-59 L 61-71 L 61-86 W 84-68 W 92-90 W 57-50 L 76-78 o L 65-68 2
<i>Aon, Mar 3</i> ⁶ Big South Co. 6-22 01 Ved, Nov 19 ⁷ ri, Nov 28 Sat, Nov 29 Sun, Nov 30 <i>Mon, Dec 1</i> ⁷ hurs, Dec 4 <i>Mon, Dec 10</i> <i>Mon, Dec 15</i> <i>Ned, Dec 10</i> <i>Mon, Dec 15</i> <i>Ned, Dec 10</i> <i>Mon, Dec 15</i> <i>Ned, Dec 10</i> <i>Mon, Dec 15</i> <i>Ned, Dec 17</i> ⁷ ri, Dec 19 Sat, Jan 3 <i>Mon, Jan 5</i> <i>Ned, Jan 7</i> ⁷ hrs, Jan 15 <i>Mon, Jan 15</i> <i>Mon, Jan 22</i> Sat, Jan 24 <i>Ned, Jan 28</i>	Winthrop nference 1986-1987 verall - 2-6 Big So Irish National (exh) Middle Tennessee State at UT Chattanooga Georgia at Auburn at South Alabama at Jacksonville Tennessee Tech at Illinois State at Clemson at Western Kentucky Radford * Bethune-Cookman Florida A&M at Central Florida at Campbell * Baptist * at Radford * Augusta * at Tennessee Tech Central Florida at Campbell * Baptist * at Radford * Augusta * at South Carolina at South Carolina at Augusta *	L 72-76 L 70-92 L 58-99 L 62-79 L 54-94 L 41-82 W 54-53 W 80-67 L 69-90 L 39-112 L 48-68 W 67-63 W 61-59 L 58-80 L 75-89 L 74-87 L 81-103 L 66-84 L 78-81 L 61-75 W 62-61 L 46-76 L 82-93 W 75-66	Sat, Feb 27 Wed, Mar 2 Fri, Nov 18 Florida Atlanti Fri, Nov 25 Sat, Nov 26 2nd Annual CC Fri, Dec 2 Sat, Dec 3 Tues, Dec 6 Sat, Dec 10 Mon, Dec 12 Thrs, Dec 15 Sat, Dec 17 Columbus Invi Thrs, Dec 29 Fri, Dec 30 Tues, Jan 3 Thurs, Jan 5 Sat, Jan 7 Wed, Jan 11 Sat, Jan 14 Mon, Jan 16 Tues, Jan 17 Sat, Jan 21 Wed, Feb 1 Sat, Feb 4 Sat, Feb 4	at Flagler at Central Florida	L 80-83 W 114-83 L 65-72 W 109-72 W 100-97 W 86-84 20t L 64-83 W 83-65 L 63-84 W 93-82 W 95-82 L 93-106 W 90-65 W 92-71 W 76-73 W 114-91 L 65-88 W 91-70 L 78-90 W 79-67 L 74-82 L 72-89 L 66-74 L 80-82 ot	4th Annual Co Fri, Nov 16 Sat, Nov 27 Fri, Nov 23 Sat, Nov 24 Fri, Nov 30 Mon, Dec 3 Wed, Dec 5 Sat, Dec 8 Wed, Dec 12 Sat, Dec 8 Wed, Dec 12 Sat, Dec 8 Wed, Dec 12 Sat, Dec 29 Wed, Jan 2 Fri, Jan 4 Sat, Jan 5 Mon, Jan 7 Thrs, Jan 10 Sat, Jan 10 Sat, Jan 19 Wed, Jan 23 Sat, Jan 26 Wed, Jan 30 Sat, Feb 2 Thurs, Feb 7 Sat, Feb 16 Wed, Feb 13 Sat, Feb 16	Overall • 6-6 PBC (st. Thomas Claflin DeVry Institute Brewton-Parker at Georgia Lincoln Memorial Saint Leo at Florida Atlantic at Florida Atlantic at Florida Tech at Lincoln Memorial at Georgia College * at West Georgia LeMoyne Owen at Lander * USC Spartanburg * at Saint Leo USC Aiken * Columbus * at Valdosta State at Francis Marion * at USC Spartanburg * Lander * Valdosta State at USC Spartanburg * Lander * Valdosta State at USC Aiken * Florida Atlantic Francis Marion * Georgia College *	W 100-90 W 82-69 W 99-77 W 96-68 L 54-70 W 88-64 W 91-81 W 93-81 L 64-71 W 77-52 W 73-62 W 74-59 L 61-71 L 61-86 W 84-68 W 92-90 U 57-50 L 76-78 o L 65-68 2 L 80-83
<i>don, Mar 3</i> Big South Co. 6-22 01 Yed, Nov 19 Yri, Nov 28 iat, Nov 29 jun, Nov 30 Aon, Dec 1 hurs, Dec 4 Ved, Dec 10 Aon, Jan 20 Yed, Dec 10 Aon, Jan 3 Aon, Jan 5 Ved, Jan 7 'hrs, Jan 25 Ved, Jan 24 Ved, Jan 28 iat, Jan 31 'ues, Feb 3 Ved, Feb 4 Aon, Feb 9 Ved, Feb 11 ait, Feb 14 Aon, Feb 16	Winthrop nference 1986-1987 verall • 2-6 Big Sol Irish National (exh) Middle Tennessee State at UT Chattanooga Georgia at Auburn at South Alabama at Jacksonville Tennessee Tech at Illinois State at Clemson at Western Kentucky Radford * Bethune-Cookman Florida A&M at Central Florida at Campbell * Baptist * at Radford * Augusta * at Tennessee Tech Central Florida at South Carolina at Baptist * at Augusta * Campbell *	L 72-76 L 70-92 L 58-99 L 52-79 L 54-94 L 41-82 W 54-53 W 80-67 L 69-90 L 39-112 L 48-68 W 67-63 W 61-59 L 58-80 L 75-89 L 74-87 L 81-103 L 66-84 L 78-81 L 61-75 W 62-61 L 46-76 L 82-93 W 75-66 L 79-82	Sat, Feb 27 Wed, Mar 2 Fri, Nov 18 Florida Atlanti Fri, Nov 25 Sat, Nov 26 2nd Annual Ca Fri, Dec 2 Sat, Dec 3 Tues, Dec 6 Sat, Dec 10 Mon, Dec 12 Thrs, Dec 29 Fri, Dec 30 Tues, Jan 5 Sat, Jan 7 Wed, Jan 11 Sat, Jan 14 Mon, Jan 16 Tues, Jan 21 Wed, Feb 1 Sat, Feb 11 Sat, Feb 11 Sat, Feb 18	at Flagler at Central Florida	L 80-83 W 114-83 L 65-72 W 100-97 W 86-84 20t L 64-83 W 83-65 L 63-84 W 93-82 W 95-82 L 93-106 W 90-65 W 92-71 W 76-73 W 114-91 L 65-88 W 91-70 L 78-90 W 79-67 L 74-82 L 72-89 L 66-74 L 80-82 0t W 96-59	4th Annual Co Fri, Nov 16 Sat, Nov 17 Fri, Nov 23 Sat, Nov 24 Fri, Nov 30 Mon, Dec 3 Wed, Dec 5 Sat, Dec 8 Wed, Dec 12 Sat, Dec 12 Sat, Dec 12 Sat, Dec 29 Wed, Jan 2 Fri, Jan 4 Sat, Jan 5 Mon, Jan 7 Thrs, Jan 10 Sat, Jan 12 Sat, Jan 26 Wed, Jan 30 Sat, Feb 2 Thurs, Feb 7 Sat, Feb 9 Wed, Feb 13 Sat, Feb 16 Wed, Feb 20 Sat, Feb 23	Overall • 6-6 PBC (vera-Cola Classic (1st) St. Thomas Claflin DeVry Institute Brewton-Parker at Georgia Lincoln Memorial Saint Leo at Florida Atlantic at Florida Atlantic at Florida Tech at Lincoln Memorial at Georgia College * at West Georgia LeMoyne Owen at Lander * USC Spartanburg * at Saint Leo USC Aiken * Columbus * at Valdosta State at Francis Marion * at USC Spartanburg * Lander * Valdosta State at USC Aiken * Florida Atlantic Francis Marion * Georgia College * at Columbus *	W 100-90 W 82-69 W 99-77 W 96-68 L 54-70 W 88-64 W 91-81 W 93-81 L 64-71 W 77-52 W 73-62 W 73-62 W 73-63 W 93-68 L 65-68 L 74-79 L 67-77 W 80-78 W 87-62 W 74-59 L 61-71 L 61-86 W 84-68 W 92-90 W 57-50 L 76-78 o L 65-68 2
<i>Aon, Mar 3</i> ⁶ Big South Co. ⁶ Big South Co. <i>6-22 01</i> Ved, Nov 19 ⁷ ri, Nov 28 Sat, Nov 29 Sun, Nov 30 <i>Mon, Dec 1</i> <i>Churs, Dec 4</i> <i>Mon, Dec 10</i> <i>Mon, Jan 10</i> <i>Chrs, Jan 12</i> <i>Mon, Jan 10</i> <i>Chrs, Jan 24</i> <i>Wed, Jeb 3</i> <i>Wed, Feb 3</i> <i>Wed, Feb 11</i> <i>Sat, Feb 14</i>	Winthrop nference 1986-1987 verall • 2-6 Big Sol Irish National (exh) Middle Tennessee State at UT Chattanooga Georgia at Auburn at South Alabama at Jacksonville Tennessee Tech at Ulinois State at Clemson at Western Kentucky Radford * Bethune-Cookman Florida A&M at Central Florida at Central Florida at Campbell * Baptist * at Radford * Augusta * at Tennessee Tech Central Florida at South Carolina at Baptist * at Augusta * Campbell * Baptist * at Augusta * Campbell * at Miami (FL)	L 72-76 L 70-92 L 58-99 L 62-79 L 54-94 L 41-82 W 54-53 W 80-67 L 69-90 L 39-112 L 48-68 W 67-63 W 61-59 L 58-80 L 75-89 L 74-87 L 81-103 L 66-84 L 78-81 L 61-75 W 62-61 L 46-76 L 82-93 W 75-66 L 79-82 L 47-97	Sat, Feb 27 Wed, Mar 2 Fri, Nov 18 Florida Atlanti Fri, Nov 25 Sat, Nov 26 2nd Annual Ca Fri, Dec 2 Sat, Dec 3 Tues, Dec 6 Sat, Dec 10 Mon, Dec 12 Thrs, Dec 12 Thrs, Dec 15 Sat, Dec 17 Columbus Invi Thrs, Dec 29 Fri, Dec 30 Tues, Jan 3 Thurs, Jan 5 Sat, Jan 7 Wed, Jan 11 Sat, Jan 14 Mon, Jan 16 Tues, Jan 21 Wed, Feb 1 Sat, Feb 4 Sat, Feb 18 Mon, Feb 20	at Flagler at Central Florida	L 80-83 W 114-83 L 65-72 W 100-97 W 86-84 20t L 63-84 W 93-82 W 95-82 L 93-106 W 90-65 W 92-71 W 76-73 W 114-91 L 65-88 W 91-70 L 78-90 W 79-67 L 74-82 L 72-89 L 66-74 L 80-82 ot W 96-59 L 82-100	4th Annual Co Fri, Nov 16 Sat, Nov 27 Fri, Nov 23 Sat, Nov 24 Fri, Nov 30 Mon, Dec 3 Wed, Dec 5 Sat, Dec 8 Wed, Dec 12 Sat, Dec 8 Wed, Dec 12 Sat, Dec 8 Wed, Dec 12 Sat, Dec 29 Wed, Jan 2 Fri, Jan 4 Sat, Jan 5 Mon, Jan 7 Thrs, Jan 10 Sat, Jan 10 Sat, Jan 19 Wed, Jan 23 Sat, Jan 26 Wed, Jan 30 Sat, Feb 2 Thurs, Feb 7 Sat, Feb 16 Wed, Feb 13 Sat, Feb 16	Overall • 6-6 PBC (vera-Cola Classic (1st) St. Thomas Claflin DeVry Institute Brewton-Parker at Georgia Lincoln Memorial Saint Leo at Florida Atlantic at Florida Atlantic at Florida Tech at Lincoln Memorial at Georgia College * at West Georgia LeMoyne Owen at Lander * USC Spartanburg * at Saint Leo USC Aiken * Columbus * at Valdosta State at Francis Marion * at USC Spartanburg * Lander * Valdosta State at USC Aiken * Florida Atlantic Francis Marion * Georgia College * at Columbus *	W 100-90 W 82-69 W 99-77 W 96-68 L 54-70 W 88-64 W 91-81 W 93-81 L 64-71 W 77-52 W 73-62 W 74-59 L 61-71 L 61-86 W 84-68 W 92-90 U 57-50 L 76-78 o L 65-68 2 L 80-83
Aon, Mar 3 * Big South Co * Big South Co • Big South Co • G-22 OI Wed, Nov 19 Sat, Nov 28 Sat, Nov 29 Sun, Nov 30 Mon, Dec 1 Thurs, Dec 4 Mon, Dec 10 Mon, Dec 15 Wed, Dec 10 Mon, Jan 5 Wed, Dec 17 Firi, Jan 21 Sat, Jan 3 Mon, Jan 5 Wed, Jan 7 Firs, Jan 15 Mon, Jan 5 Wed, Jan 28 Sat, Jan 24 Wed, Jan 28 Sat, Jan 31 Ures, Feb 3 Wed, Feb 4 Mon, Feb 9 Wed, Feb 11 Sat, Feb 14 Mon, Feb 16 Firs, Feb 19 Mon, Feb 16 Mon, Feb 16	Winthrop nference 1986-1987 verall • 2-6 Big Sol Irish National (exh) Middle Tennessee State at UT Chattanooga Georgia at Auburn at South Alabama at Jacksonville Tennessee Tech at Illinois State at Clemson at Western Kentucky Radford * Bethune-Cookman Florida A&M at Central Florida at Campbell * Baptist * at Tennessee Tech Central Florida at South Carolina at Baptist * at Augusta * Campbell * Baptist * at Augusta * at Miami (FL) at Bethune-Cookman	L 72-76 L 70-92 L 58-99 L 62-79 L 54-94 L 41-82 W 54-53 W 80-67 L 69-90 L 39-112 L 48-68 W 67-63 W 61-59 L 58-80 L 75-89 L 74-87 L 81-103 L 66-84 L 78-81 L 61-75 W 62-61 L 46-76 L 82-93 W 75-66 L 79-82 L 47-97 L 74-77	Sat, Feb 27 Wed, Mar 2 Fri, Nov 18 Florida Atlanti Fri, Nov 25 Sat, Nov 26 2nd Annual Ca Fri, Dec 2 Sat, Dec 3 Tues, Dec 6 Sat, Dec 10 Mon, Dec 12 Thrs, Dec 15 Sat, Dec 17 Columbus Invi Thrs, Dec 29 Fri, Dec 30 Tues, Jan 3 Thurs, Jan 5 Sat, Jan 7 Wed, Jan 11 Sat, Jan 14 Mon, Jan 16 Tues, Jan 17 Sat, Jan 21 Wed, Feb 1 Sat, Feb 18 Mon, Feb 20 Sat, Feb 25	at Flagler at Central Florida	L 80-83 W 114-83 L 65-72 W 109-72 W 109-72 W 100-97 W 86-84 2ot L 64-83 W 83-65 L 63-84 W 93-82 W 95-82 L 93-106 W 90-65 W 92-71 W 76-73 W 114-91 L 65-88 W 91-70 L 78-90 W 79-67 L 74-82 L 72-89 L 66-74 L 80-82 ot W 96-59 L 82-100 W 2-0	4th Annual Co Fri, Nov 16 Sat, Nov 17 Fri, Nov 23 Sat, Nov 24 Fri, Nov 30 Mon, Dec 3 Wed, Dec 5 Sat, Dec 8 Wed, Dec 12 Sat, Dec 12 Sat, Dec 12 Sat, Dec 29 Wed, Jan 2 Fri, Jan 4 Sat, Jan 5 Mon, Jan 7 Thrs, Jan 10 Sat, Jan 12 Sat, Jan 26 Wed, Jan 30 Sat, Feb 2 Thurs, Feb 7 Sat, Feb 9 Wed, Feb 13 Sat, Feb 16 Wed, Feb 20 Sat, Feb 23	Overall • 6-6 PBC (vera-Cola Classic (1st) St. Thomas Claflin DeVry Institute Brewton-Parker at Georgia Lincoln Memorial Saint Leo at Florida Atlantic at Florida Atlantic at Florida Tech at Lincoln Memorial at Georgia College * at West Georgia LeMoyne Owen at Lander * USC Spartanburg * at Saint Leo USC Aiken * Columbus * at Valdosta State at Francis Marion * at USC Spartanburg * Lander * Valdosta State at USC Aiken * Florida Atlantic Francis Marion * Georgia College * at Columbus *	W 100-90 W 82-69 W 99-77 W 96-68 L 54-70 W 88-64 W 91-81 W 93-81 L 64-71 W 77-52 W 73-62 W 74-59 L 61-71 L 61-86 W 84-68 W 92-90 U 57-50 L 76-78 o L 65-68 2 L 80-83
<i>Aon, Mar 3</i> Big South Co 6-22 O Fri, Nov 28 iat, Nov 29 iun, Nov 30 <i>Aon, Dec 1</i> Thurs, Dec 4 <i>Aon, Dec 8</i> Ved, Dec 10 <i>Aon, Dec 15</i> Ved, Dec 10 <i>Aon, Dec 15</i> Ved, Dec 10 <i>Aon, Dec 15</i> Ved, Dec 10 <i>Aon, Dec 15</i> Ved, Dec 10 <i>Aon, Jan 5</i> Ved, Dec 17 Tri, Dec 19 iat, Jan 3 <i>Aon, Jan 5</i> Ved, Jac 11 Thrs, Jan 15 <i>Aon, Jan 5</i> Ved, Jan 28 iat, Jan 31 Ues, Feb 3 Ved, Feb 4 <i>Aon, Feb 9</i> Ved, Feb 11 iat, Feb 14 <i>Aon, Feb 16</i> Thrs, Feb 19 <i>Aon, Feb 23</i>	Winthrop nference 1986-1987 verall • 2-6 Big Sol Irish National (exh) Middle Tennessee State at UT Chattanooga Georgia at Auburn at South Alabama at Jacksonville Tennessee Tech at Illinois State at Clemson at Western Kentucky Radford * Bethune-Cookman Florida A&M at Central Florida at Campbell * Baptist * at Radford * Augusta * at Tennessee Tech Central Florida at South Carolina at Baptist * at Augusta * Campbell * at Miami (FL) at Bethune-Cookman N Savannah State	L 72-76 L 70-92 L 58-99 L 62-79 L 54-94 L 41-82 W 54-53 W 80-67 L 69-90 L 39-112 L 48-68 W 67-63 W 61-59 L 58-80 L 75-89 L 74-87 L 81-103 L 66-84 L 78-81 L 61-75 W 62-61 L 46-76 L 82-93 W 75-66 L 79-82 L 47-97 L 74-77	Sat, Feb 27 Wed, Mar 2 Fri, Nov 18 Florida Atlanti Fri, Nov 25 Sat, Nov 26 2nd Annual Ca Fri, Dec 2 Sat, Dec 3 Tues, Dec 6 Sat, Dec 10 Mon, Dec 12 Thrs, Dec 12 Thrs, Dec 15 Sat, Dec 17 Columbus Invi Thrs, Dec 29 Fri, Dec 30 Tues, Jan 3 Thurs, Jan 5 Sat, Jan 7 Wed, Jan 11 Sat, Jan 14 Mon, Jan 16 Tues, Jan 21 Wed, Feb 1 Sat, Feb 4 Sat, Feb 18 Mon, Feb 20	at Flagler at Central Florida	L 80-83 W 114-83 L 65-72 W 100-97 W 86-84 20t L 63-84 W 93-82 W 95-82 L 93-106 W 90-65 W 92-71 W 76-73 W 114-91 L 65-88 W 91-70 L 78-90 W 79-67 L 74-82 L 72-89 L 66-74 L 80-82 ot W 96-59 L 82-100	4th Annual Co Fri, Nov 16 Sat, Nov 17 Fri, Nov 23 Sat, Nov 24 Fri, Nov 30 Mon, Dec 3 Wed, Dec 5 Sat, Dec 8 Wed, Dec 12 Sat, Dec 12 Sat, Dec 12 Sat, Dec 29 Wed, Jan 2 Fri, Jan 4 Sat, Jan 5 Mon, Jan 7 Thrs, Jan 10 Sat, Jan 12 Sat, Jan 26 Wed, Jan 30 Sat, Feb 2 Thurs, Feb 7 Sat, Feb 9 Wed, Feb 13 Sat, Feb 16 Wed, Feb 20 Sat, Feb 23	Overall • 6-6 PBC (vera-Cola Classic (1st) St. Thomas Claflin DeVry Institute Brewton-Parker at Georgia Lincoln Memorial Saint Leo at Florida Atlantic at Florida Atlantic at Florida Tech at Lincoln Memorial at Georgia College * at West Georgia LeMoyne Owen at Lander * USC Spartanburg * at Saint Leo USC Aiken * Columbus * at Valdosta State at Francis Marion * at USC Spartanburg * Lander * Valdosta State at USC Aiken * Florida Atlantic Francis Marion * Georgia College * at Columbus *	W 100-90 W 82-69 W 99-77 W 96-68 L 54-70 W 88-64 W 91-81 W 93-81 L 64-71 W 77-52 W 73-62 W 74-59 L 61-71 L 61-86 W 84-68 W 92-90 U 57-50 L 76-78 o L 65-68 2 L 80-83





L 75-84 W 74-71 ot

1991-1992 16-12 Overall • 5-9 PBC (T-6th)							
Tues, Nov 19		W 77-69					
	oca-Cola Classic (1st)						
Fri, Nov 22	Lincoln Memorial	W 67-58					
Sat, Nov 23	Rollins	W 57-51					
ASC Classic (1							
Fri, Nov 29	DeVry Institute	W 143-71					
Sat, Nov 30	Carson-Newman	W 85-80					
Sat, Dec 7	Florida Tech	W 81-72					
Tues, Dec 10	Claflin	W 78-62					
Sat, Dec 14	at Lincoln Memorial	L 68-70					
Thrs, Dec 19	at Florida Tech	W 81-76					
	Kiwanis Classic (1st)						
Fri, Dec 27	N Alabama-Huntsville	W 81-65					
Sat, Dec 28	at West Georgia	W 97-85					
Mon, Dec 30	DeVry Institute	W 107-72					
Sat, Jan 4	Georgia College *	W 92-88					
Wed, Jan 8	Francis Marion *	L 56-59					
Sat, Jan 11	at Lander *	W 81-51					
Wed, Jan 15	at Augusta *	L 72-88					
Sat, Jan 18	USC Aiken *	L 75-90					
Wed, Jan 22	at Columbus *	L 97-99					
Sat, Jan 25	USC Spartanburg *	W 72-71					
Wed, Jan 29	at Georgia College *	L 70-90					
Sat, Feb 1	at USC Spartanburg *	L 68-78					
Mon, Feb 3	Valdosta State	W 91-76					
Wed, Feb 5	Columbus *	L 92-93					
Sat, Feb 8	Lander *	W 112-45					
Wed, Feb 12	Augusta *	W 86-72					
Sat, Feb 15	at Francis Marion *	L 70-91					
Wed, Feb 19	at Valdosta State	L 86-90					
Sat, Feb 22	at USC Aiken *	L 80-82					
Peach Belt To	urnament (at Augusta)						
Thrs, Feb 27	N Columbus	L 92-105					
* Peach Belt Conference							

1992-1993 15-12 Overall • 8-8 PBC (T-5th)

Volna All-Stars (exh) W 56-50 Mon. Nov 16 Rivermont Classic (Owensboro, Ky) 4th Fri, Nov 20 N Missouri Southern State L 58-73 Sat. Nov 21 N Wingate L 85-89 Savannah News-Press Holiday Classic W 67-59 Tues. Dec 1 N Savannah State 6th Annual Coca-Cola Classic (1st) W 95-61 Fri, Dec 4 Newberrv W 117-106 Sat, Dec 5 Troy State W 79-70 Sat. Dec 12 Coker Tues Dec 15 at Valdosta State L 54-74 Hilton Head (SC) Super Slam (1st) W 86-70 Fri. Dec 18 N Kennesaw State Sat, Dec 19 N East Stroudsburg (PA) W 79-72 Thurs, Jan 7 Georgia College W 70-59 Sat, Jan 9 at USC Spartanburg * L 45-71 Mon Jan 11 at Lander W 71-56 W 68-65 Sat. Jan 16 at Columbus * Mon, Jan 18 Augusta * W 86-75 Sat, Jan 23 UNC Pembroke * W 67-63 Mon, Jan 25 at Francis Marion * L 60-63 Wed, Jan 27 W 92-73 Valdosta State at USC Aiken * W 57-56 Sat Jan 30 Mon. Feb 1 at Augusta * L 65-71 Sat. Feb 6 USC Spartanburg * W 89-76 Mon, Feb 8 Columbus * L 82-86 Thrs, Feb 11 Francis Marion * L 59-70 Mon Feb 15 Lander * W 87-66 at UNC Pembroke * Sat. Feb 20 L 87-94 3ot Mon. Feb 22 USC Aiken * L 60-77 at Georgia College * Sat, Feb 27 L 68-74 Peach Belt Tournament (at Augusta) N USC Spartanburg L 58-65 Fri. Mar 5 * Peach Belt Conference

1993-1994 12-16 Overall • 6-10 PBC (8th) 2nd Savannah News-Press Holiday Classic L 67-69 Mon. Nov 22 N Savannah State Wed. Nov 24 Edward Waters W 69-66 UNF Sea Turtle Inn Shoot-Out (3rd) Fri, Nov 26 N Queens (NC) L 58-60 Sat. Nov 27 N Valdosta State W 86-72 **Rollins Tangerine Tournament (2nd)** N Kentucky State W 73-69 Fri, Dec 3 N Bluefield (WV) State Sat, Dec 4 L 62-69 Wed, Dec 8 at Coker Fri, Dec 10 Kennesaw S Wed, Dec 15 at Edward V Mon. Jan 3 at Kennesay Thurs, Jan 6 at Georgia Sat, Jan 8 USC Sparta Mon, Jan 10 Lander * Sat, Jan 15 Columbus 3 Mon. Jan 17 Augusta * at Pembrok Sat. Jan 22 Mon. Jan 24 at Francis N Sat, Jan 29 USC Aiken Mon. Jan 31 at Augusta Sat, Feb 5 at USC Spa Mon. Feb 7 at Columbu Thrs. Feb 10 Francis Ma Mon, Feb 14 at Lander * Sat, Feb 19 UNC Pemb Mon, Feb 21 at USC Aik Sat, Feb 26 Georgia Co Peach Belt Tournament (at Augusta) Wed Mar 2 N Georgia College W 68-60 Fri. Mar 4 N Columbus L 63-80 * Peach Belt Conference

1994-1995

20-11 Overall • 14-4 PBC (1st)

Augusta Metros (exh)

Southern Wesleyan

N Savannah State

Florida Memorial

Nova Southeastern

3rd Savannah News-Press Holiday Classic

Lvnn

Voorhees

at Tampa

Augusta *

Lander *

at USC Aiken *

Kennesaw State *

at Francis Marion *

Georgia College *

USC Spartanburg *

at UNC Pembroke *

at Kennesaw State *

at Georgia College *

at USC Spartanburg *

at Columbus

USC Aiken *

at Augusta *

Columbus *

at Lander *

N Columbus

Morehouse

NCAA II South Regional (Huntsville, AL)

N Tampa

N Eckerd

Peach Belt Tournament (at Augusta)

NCAA II Regional First Round

* Peach Belt Conference

Francis Marion *

Pembroke State *

N Kennesaw State

at Lynn

Sat. Nov 12

Sat. Nov 19

Wed, Nov 23

Sat, Nov 26

Sat, Dec 3

Mon. Dec 5

Sat. Dec 10

Fri, Dec 30

Wed, Jan 4

Wed Jan 11

Sat. Jan 14

Mon, Jan 16

Wed, Jan 18

Wed Jan 25

Sat, Jan 21

Sat. Jan 28

Wed, Feb 1

Sat, Feb 4

Wed, Feb 8

Sat. Feb 11

Mon Feb 13

Wed, Feb 15

Sat, Feb 18

Wed, Feb 22

Thurs, Mar 2

Fri, Mar 3

Tues, Mar 7

Fri. Mar 10

Sat, Mar 11

Sat, Feb 25

Sat. Jan 7

Wed, Dec 21

	L 57-60 ot
State	W 71-69
Waters	W 83-74
w State	L 69-76
College *	W 71-67
anburg *	L 63-79
	L 73-76
4	L 72-79
	L 64-70
e State *	L 55-65
Marion *	W 70-63
*	L 80-83 ot
*	L 60-74
rtanburg	W 95-88
IS *	L 63-76
rion *	W 60-58
	L 61-66
roke *	W 82-67
ten *	L 50-65
llege *	W 74-63

L 67-73

W 60-56

W 68-46

W 66-45

W 61-43

L 61-66

L 61-68

L 92-96

W 53-50

W 62-60

W 77-54

W 52-47

W 89-66

W 68-61

W 63-52

W 54-47

W 71-60

W 75-56

L 51-57

L 65-68

W 72-65

L 65-76

W 75-65

W 101-85

W 79-65

L 50-56

W 63-59

L 74-79

W 78-70

L 59-65

L 70-72

L 66-74 2ot

Thurs, Nov 9	Primero Agosto-Angola (Exh)	W 62-39				
Fri, Nov 17	Florida Memorial	W 70-64				
,	4th Savannah News-Press Holiday Classic					
Wed, Nov 22	N Savannah State	W 59-49				
Sat, Nov 25	Southern Wesleyan	W 60-55				
,	Claflin	L 57-63				
Mon, Nov 27						
Fri, Dec 1	Warner Southern	W 76-54				
Sat, Dec 2	Clayton State	W 74-57				
Mon, Dec 11	at Clayton State	W 60-59				
Thurs, Dec 21	Tampa	W 80-66				
Wed, Jan 3	USC Aiken *	W 68-61				
Sat, Jan 6	at Kennesaw State *	L 49-55				
Wed, Jan 10	at Augusta *	L 60-78				
Sat, Jan 13	Francis Marion *	L 51-59				
Mon, Jan 15	at Georgia College *	L 72-92				
Wed, Jan 17	Columbus *	W 70-67				
Sat, Jan 20	at USC Spartanburg *	L 73-82				
Wed, Jan 24	UNC Pembroke *	L 53-56				
Sat, Jan 27	at Lander *	L 66-83				
Wed, Jan 31	at USC Aiken *	L 58-72				
Sat, Feb 3	Kennesaw State *	L 72-77				
Wed, Feb 7	Augusta *	W 64-61				
Sat, Feb 10	at Francis Marion *	L 52-59				
Mon, Feb 12	Georgia College *	W 83-77				
Wed, Feb 14	at Columbus *	L 61-79				
Sat, Feb 17	USC Spartanburg *	L 72-84				
Wed, Feb 21	at UNC Pembroke *	L 75-84				
Sat, Feb 24	Lander *	W 74-71				

* Peach Belt Conference

1995-1996

12-14 Overall • 5-13 PBC (8th)

1996-1997 16-12 Overall • 11-9 PBC (5th)

Mon, Nov 18	Southern Wesleyan	L 62-70		
Sat, Nov 23	Savannah State	W 78-63		
Mon, Nov 25	Florida Memorial	W 76-56		
Fri, Nov 29	at Lenoir-Rhyne	W 76-62		
Sat, Nov 30	at Newberry	W 76-62		
Tues, Dec 10	at Clayton State	L 74-79		
Tues, Dec 17	Clayton State	W 69-56		
Sat, Dec 28	at East Carolina	L 44-64		
Thurs, Jan 2	at USC-Aiken *	L 67-71 ot		
Sat, Jan 4	Kennesaw State *	W 75-54		
Wed, Jan 8	Augusta State *	W 65-53		
Sat, Jan 11	at Francis Marion *	W 60-58		
Mon, Jan 13	Georgia College & State *	L 63-65		
Wed, Jan 15	at Columbus State *	L 62-68		
Sat, Jan 18	USC-Spartanburg *	L 51-71		
Wed, Jan 22	at UNC Pembroke *	L 61-64		
Sat, Jan 25	Lander *	W 56-55		
Wed, Jan 29	USC-Aiken *	W 75-65		
Sat, Feb 1	at Kennesaw State *	L 74-84		
Wed, Feb 5	at Augusta State *	W 72-52		
Sat, Feb 8	Francis Marion *	W 73-59		
Mon, Feb 10	at Georgia College & State *	W 66-64		
Wed, Feb 12	Columbus State *	L 67-74		
Sat, Feb 15	at USC-Spartanburg *	L 75-76		
Wed, Feb 19	UNC-Pembroke *	W 67-57		
Sat, Feb 22	at Lander *	W 75-68		
Peach Belt Tournament (Milledgeville)				
Thurs, Feb 27	Kennesaw State	W 70-66		
Fri, Feb 28	Georgia College & State	L 70-80		
*Peach Belt Conference				







1997-1998 18-11 Overall • 11-5 PBC (3rd)		1998-1999 17-11 Overall • 9-7 PBC (T-2nd)		1999-2000 16-13 Overall • 11-5 PBC (2nd)				
Fri, Nov 14 Sat, Nov 15 Mon, Nov 17 Sat, Nov 22 Mon, Nov 24 Wed, Nov 26 Sat, Nov 29 Wed, Dec 10 Sat, Dec 13 Mon, Dec 15 Fri, Dec 19 Sat, Dec 20 Sat, Jan 3 Thur, Jan 8 Sat, Jan 10 Sat, Jan 17 Wed, Jan 21 Sat, Jan 24 Wed, Jan 28 Sat, Jan 31 Mon, Feb 2 Wed, Feb 4 Sat, Feb 7 Wed, Feb 11 Sat, Feb 14 Tucs, Feb 17	Indianapolis Oakland University Shaw University Shaw University Savannah State Florida Memorial Lake Superior State Southern Wesleyan Kennesaw State * Clayton State * Edward Waters Lenoir-Rhyne Elon College Georgia College & State * Francis Marion * Lander * Columbus State * North Florida * Georgia College & State * UNC Pembroke * Augusta State * UNC Pembroke * Augusta State * UNC Pembroke * Augusta State * USC-Spartanburg * North Florida * Columbus State * USC-Aiken * Clayton State * USC-Aiken <i>Georgia College & State</i>	L 59-67 W 66-63 L 62-84 L 84-87 W 63-47 W 60-50 L 58-69 L 70-91 W 83-72 W 96-57 L 48-49 W 83-60 L 65-67 L 77-83 W 59-53 L 57-71 W 73-63 W 73-71 W 72-59 W 78-67 W 71-50 W 71-50 W 79-61 W 77-72	Fri., Nov. 13 Sat., Nov. 14 <i>Kenny Kent Ta</i> <i>Fri., Nov. 20</i> <i>Sat., Nov. 21</i> Wed., Nov. 25 Sat., Nov. 28 Wed., Dec. 2 Sat., Dec. 5 Wed., Dec. 9 Sat., Dec. 12 Fri., Dec. 18 Sat., Jac. 2 Wed., Jan. 6 Sat., Jan. 2 Wed., Jan. 6 Sat., Jan. 23 Wed., Jan. 23 Wed., Jan. 23 Wed., Jan. 27 Sat., Jan. 23 Wed., Jan. 27 Sat., Jan. 23 Wed., Feb. 1 Wed., Feb. 13 Tues., Feb. 16	at Carson-Newman at Bryan yota National Shootout (Evan vs. North Alabama at Southern Indiana	L 66-71 W 86-71	<i>GW Rotary Di</i> <i>Fri., Nov. 19</i> <i>Sat., Nov. 20</i> Tues., Nov. 23 Wed., Dec. 1 Sat., Dec. 4 Mon., Dec. 6 Sat., Dec. 11 Fri., Dec. 17 Sat., Dec. 18 Tues., Dec. 18 Tues., Dec. 18 Tues., Dec. 18 Tues., Dec. 10 Sat., Jan. 20 Wed., Jan. 5 Sat., Jan. 20 Wed., Jan. 29 Wed., Feb. 2 Sat., Feb. 12 Wed., Feb. 26 Peach Belt Tool	xie Classic (Boiling Springs, No vs. Livingstone at Gardner-Webb Valdosta State at Fort Valley State at Savannah State Fort Valley State at Kennesaw State * Belmont-Abbey Lenoir-Rhyne	-
Wed, Feb 25 * Peach Belt C	Columbus State onference	L 60-74	Mon., Feb. 22 * Peach Belt C		L 54-65	Fri., Mar. 3 Sat., Mar. 4 * Peach Belt C	vs. Augusta State vs. Columbus State onference	W 69-46 L 67-95





Historic Savannah, Georgia, is located on the Atlantic Coast, at the confluence of the Savannah River and the Atlantic Ocean. Throughout its history, there has been one adjective consistently used to describe Savannah: beautiful.

The reason? There's something about the unique beauty of Savannah that cannot be forgotten. Streets with canopies of mossladen trees are honored venues for scores of historic homes. The town squares that Savannah's founding father, James Oglethorpe, laid out as public meeting places are now treasured "pocket parks" located throughout the downtown area.


A renovated waterfront area serves as the hub for shopping and entertainment. Nearby sandy beaches draw streams of visitors with persistent cool breezes and the endless lure of the rolling sea. Finally,

there's an indescribable - but readily discernible - feeling in the air that pervades Savannah, a kind of "laid back" approach to the world, a "rootedness" that makes living or working in Savannah an experience second to none.

By way of affirmation, *Le Monde*, the leading French newspaper, called Savannah "the most beautiful city in North America."

Savannah has recently captured the imagination of a nation through its history and its appearance in several feature films, including "Glory," "Forrest Gump," "Something to Talk About," "Midnight In The Garden of Good and Evil" and the upcoming fall film "The Legend of Bagger Vance" starring Will Smith and Matt Damon. Also, Savannah hosted the yachting events of the 1996 Summer Olympics. As a result, tourism has become one of the leading industries in the area.

Savannah hosts over six million tourists each year. Tourism impacts the Savannah area by over \$634 million. The city boasts over 7,000 rooms and more than 100 restaurants as folks have



learned that Savannah is more than just a convenient rest stop on the interstate to Florida.

The climate of Savannah features warm, and sometimes hot, weather for most of the year. There are seven months in which the average temperature is 70 degrees or higher. The lowest average high is in January at 60.3 degrees.

The population in Savannah is roughly 130,000 and Chatham County is the fifth most populous county in the state of Georgia.

Savannah also sits centrally located to some of the southeast's finest beaches. Tybee Island, located less than 30 minutes from Armstrong Atlantic State's campus, offers six miles of unspoiled sands, tempting seafood and gracious accommodations. Resort areas such as Hilton Head, South Carolina, are less than one hour away and provide even more

relaxing getaway options.

Whether it's the lure of historical settings, the friendliness of a southern community or the beautiful climate of southeast Georgia, Savannah is the place for you.







2000-2001 Armstrong Atlantic State University Men's Basketball Schedule

Date	Day	Opponent	Time
Nov. 10-12	FriSun.	at Disney Division II Tip-Off Classic (Orlando, H	Fla.)
Nov. 10	Fri.	vs. Bentley	ĺ:00 p.m.
Nov. 11	Sat.	vs. Wayne State/Northern Kentucky	TBA
Nov. 12	Sun.	vs. Pittsburg St./Rollins/St. Josephs/SW State	TBA
Nov. 18	Sat.	Claflin (TV-7)	4:00 p.m.
Nov. 21	Tues.	at Valdosta State	8:00 p.m.
Nov. 24	Fri.	Clark Atlanta (TV-7)	7:30 p.m.
Nov. 29	Wed.	Presbyterian (TV-7)	7:30 p.m.
Dec. 2	Sat.	Savannah State (TV-7)	7:30 p.m.
Dec. 6	Wed.	at Clark Atlanta	7:30 p.m.
Dec. 9	Sat.	Kennesaw State * (TV-7)	4:00 p.m.
Dec. 22	Fri.	Lenoir-Rhyne	8:00 p.m.
Dec. 23	Sat.	Wingate	8:00 p.m.
Dec. 30	Sat.	Valdosta State	3:00 p.m.
Jan. 3	Wed.	Francis Marion *	7:30 p.m.
Jan. 6	Sat.	at Lander *	7:30 p.m.
Jan. 10	Wed.	at Savannah State	7:30 p.m.
Jan. 13	Sat.	Columbus State * (TV-7)	4:00 p.m.
Jan. 17	Wed.	at North Florida *	7:30 p.m.
Jan. 20	Sat.	at Georgia College & State *	7:30 p.m.
Jan. 24	Wed.	at UNC Pembroke *	7:30 p.m.
Jan. 27	Sat.	at Kennesaw State *	4:00 p.m.
Jan. 31	Wed.	North Florida * (TV-7)	7:30 p.m.
Feb. 3	Sat.	at Columbus State *	4:00 p.m.
Feb. 5	Mon.	Georgia College & State * (TV-7)	7:30 p.m.
Feb. 10	Sat.	USC Aiken * (HOMECOMING TV-7)	7:30 p.m.
Feb. 14	Wed.	Clayton College & State * (TV-7)	7:30 p.m.
Feb. 17	Sat.	at USC Spartanburg *	4:00 p.m.
Feb. 21	Wed.	Augusta State * (TV-7)	7:30 p.m.
Feb. 24	Sat.	at Clayton College & State *	7:30 p.m.
Feb. 28-Mar. 3	WedSat.	PBC Tournament (Greenwood, S.C.)	TBA
Bold denotes h	ome game.	* - Peach Belt Conference game- TV7 - Comca	ast Cable 7