Georgia Southern University

Georgia Southern Commons

Armstrong Women's Volleyball Team Archives

Armstrong Women's Volleyball Archives

2005

2005 AASU Volleyball Guide

Armstrong State University

Follow this and additional works at: https://digitalcommons.georgiasouthern.edu/armstrong-volley-wmn-team

Recommended Citation

Armstrong State University, "2005 AASU Volleyball Guide" (2005). *Armstrong Women's Volleyball Team Archives*. 31.

https://digitalcommons.georgiasouthern.edu/armstrong-volley-wmn-team/31

This media guide is brought to you for free and open access by the Armstrong Women's Volleyball Archives at Georgia Southern Commons. It has been accepted for inclusion in Armstrong Women's Volleyball Team Archives by an authorized administrator of Georgia Southern Commons. For more information, please contact digitalcommons@georgiasouthern.edu.



2005 Armstrong Atlantic State University Volleyball Media Guide





2005 AASU Volleyball Squad Kneeling (l-r): Christina Flores, Stacy Yates, Kassi Kixmiller, Stacia McCoy, Adrian Miller, Nicole Ciapponi, Margaret Thornton. Standing (l-r): Traci Knuth, Rindy Vidovich, Shari Hicks, Rachel Falco, Ranay Dato, Lauren Good, Leah Schmiedge.

2005 Armstrong Atlantic State University Pirate Volleyball Roster

#	Name	Yr.	Pos.	Ht.	Hometown/School
1	Lauren Good	6-0	Jr.	MH/OP	Richmond, Va. / Mills E. Godwin HS
2	Stacy Yates	5-7	Jr.	S	Shorewood, Ill. / Joliet (Ill.) JC
3	Leah Schmiedge	5-11	Jr.	MH	Regina, Saskatchewan / Pasco Hernando (Fla.) CC
5	Ranay Dato	6-1	Sr.	MH	Huntington Beach, Calif. / Golden West CC
6	Kassi Kixmiller	5-10	Soph.	MH	Bloomington, Ind. / Bloomington North HS
9	Stacia McCoy	5-10	Soph.	OH	Eagan, Minn. / Eastview HS
10	Shari Hicks	6-1	Jr.	OH/OP	Round Rock, Texas / Lamar University
11	Traci Knuth	5-11	Jr.	MH	Columbus, Neb. / Columbus HS
12	Rindy Vidovich	5-11	Soph.	OH/OP	San Pedro, Calif. / Mary Star of the Sea HS
13	Christina Flores	5-10	Jr.	OH	Addison, Ill. / Addison HS
15	Adriana Miller	5-11	Jr.	OH	Rocklin, Calif. / American River (Calif.) CC
16	Margaret Thornton	5-8	Soph.	S	Hesperia, Calif. / Sultana HS
18	Nikki Ciapponi	5-11	Jr.	OF	Fresno, Calif. / Fresno (Calif.) City College
19	Rachel Falco	6-3	Jr.	MH/OP	Long Beach, Calif. / Golden West (Calif.) CC

Head Coach: Alan Segal (Cal State Sacramento, '82) **Assistant Coach:** Jenni Holste (Florida Southern, '04)

Pronunciation Guide

#3 - Leah schmih-GEE #5 - ruh-NAY DAH-toe #9 - STAY-sha McCoy #11 - Traci kuh-NOOTH #12 - Rindy VIDD-oh-vich #18 - Nikki chuh-PONY

Table of Contents



912-927-5336 912-921-5571

Contents

Armstrong Atlantic State University	2
Administration	3
Head Coach Alan Segal	
Assistant Coach Jenni Holste	
2005 Season Preview	6
2005 Player Profiles	
2004 Season Review	
2004 Season Results / Statistics	17
2004 Peach Belt Conference In Review	
2005 Opponents	19-20
AASU in the NCAA Tournament	
AASU Records	22-26
AASU Honors	27-28
All-Time Results	29-31
Athletic Facilities / Athletic Training	32
2005 Schedule	

Quick Facts

Location	Savannah, Ga. 31419
Founded	
Enrollment	
Nickname	
Colors	
Athletics Webpage	www.athletics.armstrong.edu
Affiliation	
Conference	
Home Gym	
Capacity	1.000
President	
Athletic Director	
Volleyball Head Coach	
Record at AASU (Years)	
Overall Coaching Record (Years)	
2004 Overall Volleyball Record	
2004 PBC Record (Finish)	
Assistant Coach	

On the Cover

The 2005 AASU volleyball squad poses on the grounds of the Alamo in San Antonio during their opening-season trip to Texas in August.

Credits

The 2005 Armstrong Atlantic State University media guide was published by the AASU Office of Sports Communications, Chad Jackson, director. AASU head coach Alan Segal, assistant coache Jenni Holste and sports information assistant Jay Carmichael also contributed to this publication. Action photos from the 2004 NCAA South Regional provided by JC Ridley photos (www.jcridley.com). For more information regarding the AASU volleyball program, please contact:

Chad Jackson Director of Sports Communications Phone: 912-961-3255

Fax: 912-921-5571

Alan Segal **Head Volleyball Coach** Phone: 912-921-3785

Fax: 912-921-5571 E-Mail: jacksoch@mail.armstrong.edu E-Mail: segalala@mail.armstrong.edu



AASU Athletic Department Phone Directory

Main Numbers Athletic Department

Athletics FAX

Other Numbers

Press Table (Basketball)

AASU Training Room

Sports Center Weight Room

Attricues FAA	912-921-5852
Administration	
Dr. Eddie Aenchbacher, A.D.	912-921-5854
Dr. Donald Anderson, Asst. A.D.	912-921-5863
Chad Jackson, Sports Communications	912-961-3255
Stacey Foust, Athletic Trainer	912-927-5200
Dianne Lane, Athletic Secretary	912-921-5849
Coaching Staff	
Joe Roberts, Baseball	912-921-5686
Calvain Culberson, Asst. Baseball	912-921-5687
Jeff Burkhamer, Basketball (Men's)	912-921-5683
G.G. Smith, Asst. Men's Basketball	912-921-5684
Jason Helton, Asst. Men's Basketball	912-921-7311
Roger Hodge, Basketball (Women's)	912-921-5861
Elizabeth Lyons, Asst. Wm. Basketball	912-921-5862
Veronica Campbell, Grad Asst. WBKB	912-921-7310
Michael Butler, Men's Golf	912-921-5841
Simon Earnshaw, Tennis	912-921-5842
Zsofi Golopencza, Asst. Tennis	912-921-5842
Eric Faulconer, Women's Soccer	912-921-2081
Ted Evans Softball	912-921-2391
Valeria Silvestrini, Asst. Softball	912-921-2391
Alan Segal, Volleyball	912-921-3785
Jenni Holste, Asst. Volleyball	912-921-3786

912-921-5473

912-921-5572

912-921-5860



Armstrong Atlantic State University

ince its founding in 1935, Armstrong Atlantic State University has continued to develop to meet the Savannah community's educational needs. From its first location in Armstrong House in downtown Savannah to its current home on a scenic 250-acre lot off of Abercorn, the university has become one of the finest educational institutions in the Southeastern United States.

Armstrong Junior College was established by the Mayor of Savannah and other public officials in 1935. Housed in the beautiful and historic Armstrong House, a gift to the city from the family of George F. Armstrong, Armstrong Junior College grew over the years to occupy eight additional buildings in the Forsyth Park and Monterey Square areas.

In 1959, as Armstrong College of Savannah, it became a two-year unit of the University System.

The Board of Regents conferred four-year status on Armstrong in 1964 and the college moved to its present 250-acre location, a gift from Donald Livingston and the Mills B. Lane Foundation, in December of 1965. Additional buildings joined the eight original structures as Armstrong added professional and graduate programs and tripled in size.

In July of 1996, the Board of Regents voted to rename the college to Armstrong Atlantic State University to reflect its mission and identity. The university's reputation of excellence is still evident in its dedication to students, with a supportive environment.

Armstrong Atlantic State University was fully accredited as a senior institution by the Southern Association of Colleges and Schools in December, 1968, with accreditation retroactive to January 1, 1968, and was last reaccredited in December, 2001.

The university offers more than seventy-five academic programs and majors in its School of Arts and Sciences, School of Health Professions and School of Education.

The academic community includes approximately 7,000 students and more than 250 faculty members. Enrollment has nearly doubled in the last 15 years, from 3,700 students in 1990 to its current number.

Across campus, evidence of the university's growth can be





found in its facilities. Recently completed buildings include a 115,000 square foot, \$28 million dollar science building opened in 2002; the brand new Student Recreation Facility, which is the temporary home of the Lane Library while the Library undergoes an 11-month renovation project and phases one and two of Compass Point, the school's first dormitory buildings which opened in 2003. Phase two provides an additional 300 beds to the already existing 275 beds from phase one and campus leaders are in talks for a planned phase three addition to Compass Point.

The athletic department of Armstrong Atlantic State University is housed in the Armstrong Sports Center, completed in 1995. The Sports Center includes offices for the physical education department, training room and weight room areas, basketball courts, indoor track and offices for coaches and athletic department personnel. The building played host to the Peach Belt Conference's basketball tournament in 1998 and 1999 and hosts several in-season tournaments each year. In 2004-05, Armstrong Atlantic State hosted Peach Belt Conference Championships in volleyball and golf, while also hosting the 2005 NCAA Division II Men's Golf National Championships.

AASU sponsors ten intercollegiate sports and is a charter member of the Peach Belt Conference, formed in 1991. Women's soccer and women's golf debut in 2004-05, joining men's and women's basketball, volleyball, baseball, men's and women's tennis, men's golf and softball as sports that AASU sponsors.

Continuing a mission begun in 1935, Armstrong Atlantic State University today serves a rich gamut of traditional and non-traditional students. Sixty percent of AASU's student body are from the Savannah-Chatham area, while others come from around the state, nation and world. All have come to Savannah to experience and thrive on the campus of one of the fastest developing higher learning institutions in the nation - to be a part of Armstrong Atlantic State University.




Dr. Thomas Z. Jones *University President*

Thomas Z. Jones, the sixth president to serve at Armstrong Atlantic State University, begins his fifth year at AASU. Hired on August 1, 2000, Jones was selected by the Board of Regents and University System of Georgia Chancellor Stephen R. Portch after an exhaustive national search.

Dr. Jones served on the faculty and administration at Columbus State University, as its vice president for academic affairs from 1988-2000, prior to coming to Armstrong Atlantic State. A 30-year veteran of university teaching and administration, Dr. Jones has taught at Indiana State University, Emory and Henry College and the West Virginia Institute of Technology. While at West Virginia Tech, Dr. Jones served as the Westmoreland Professor of Mining, an endowed professorship, and vice president of academic affairs.

Dr. Jones received his bachelor's degree in physics from Fairmont State College, his master of arts degree in geology from West Virginia University and his Ph.D in Geology from Miami (Ohio) University.



Dr. Jones and his wife, Joyce, have two sons, Matthew and Michael.



Dr. Eddie Aenchbacher Athletic Director

Dr. Eddie Aenchbacher begins his tenth full year as the athletic director for Armstrong Atlantic State University.

Dr. Aenchbacher's responsibilities include overseeing the entire athletic department and promoting Armstrong Atlantic State athletics in the community of Savannah.

Dr. Aenchbacher received his bachelor's degree in physical education from Armstrong Atlantic State in 1979, where he was a standout student-athlete for the baseball team as a pitcher. He received his Master's degree and Doctorate of Education from the University of Georgia.

Along with his student-athlete experience at AASU, Dr. Aenchbacher also coached the Pirate cross country teams for five years and started the first AASU men's soccer team, which he coached for seven years.

During Dr. Aenchbacher's tenure as athletic director, AASU's athletic programs have had tremendous success in the classroom and on the playing field. Student-athletes at

AASU have excelled in academics with 51 percent earning a 3.0 grade point average or better. The overall grade point average of AASU student-athletes is 2.83, higher than the overall institutional GPA. In 2004-05, the AASU athletic department captured the school's third NCAA Division II National Championship in women's tennis and successfully hosted the 2005 NCAA Division II Men's Golf Championships, the first NCAA national championship event ever hosted in Savannah. The Pirates also collected the fifthmost points per sport sponsored in the annual NACDA Director's Cup competition, which tracks the performance of Division II schools in all sports.

Dr. Aenchbacher has been married for 13 years to Michele and together they are the proud parents of two children, Jesse and Lainey.







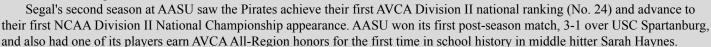
Alan Segal Head Volleyball Coach

Alan Segal begins his seventh season as head coach of the Armstrong Atlantic State University volleyball squad after leading the Pirates to their fifth straight NCAA Championships berth in 2004. The five straight years of NCAA postseason play represent the third-longest postseason streak at AASU, behind only men's and women's tennis.

The 1999 and 2000 Peach Belt Conference Coach of the Year, Segal and the Pirates compiled a 29-8 record in 2004 and finished the season ranked No. 21 in the final AVCA/Division II national rankings, the highest ranking ever received by the AASU program.

In six seasons, Segal has compiled a 175-57 overall record at AASU and has a 215-89 overall head coaching record in seven seasons.

In his first season as the Pirates' head coach, Segal directed the Pirates to 29 consecutive victories to start the season and finished the year with a school-record 36 wins. Segal also directed a 23 and a half-game turnaround from a team that finished 8-24 the year before, the best single-season turnaround in the NCAA that season.



The Pirates matched their 29-10 record in Segal's third season and made their second-straight trip to the NCAAs, while the 2002 season saw AASU capture its first Peach Belt Conference tournament championship and automatic berth to the NCAAs. In 2003, AASU overcame a 1-5 start to finish the 2003 season witha 22-14 record, the fifth straight year of 20 or more wins for AASU - withat team that included no seniors.

Prior to joining the AASU coaching ranks, Segal coached for two years at Michigan Tech, where he led the Huskies to a 40-32 record over two seasons and a No. 23 national ranking at the end of the 1997 season. Before his inaugural collegiate head coaching position, Segal was an assistant coach at Florida Southern College from 1994-96, where the Mocs advanced to NCAA Tournament play two of three seasons.

Segal has also accumulated coaching experience as head girls' volleyball coach at Agoura High School (1989-92), where he led the team to the Division 3A finals in the California Interscholastic Federation in 1989; assistant men's coach for Pierce Junior College in Woodland Hills, Calif. (1989-91); assistant women's coach at Western Illinois University in Macomb, Ill. (1988-89); assistant women's coach at Delta Junior College in Stockton, Calif. (1983-84); assistant women's coach at Cosummes River College in Sacramento, Calif. (1982); and assistant girls' coach at Cordova High School in Rancho Cordova, Calif. (1980).

Segal is a 1982 graduate of California State University at Sacramento, where he earned a bachelor of science degree in recreation administration. An active member of the American Volleyball Coaches Association, Segal is on the 40-member coaches panel that determines the AVCA Division II Top 25 each week.


Segal is also a veteran volleyball official. He officiated the National Junior College Championships in both 1994 and 1995 and the NCAA Women's Indoor Championships from 1984-1988. For the past 19 years has also been one of the top-rated officials on the AVP Professional Beach Tour.

Born March 16, 1959, Segal is single and resides in Savannah, Ga.

The Alan Segal Ledger

Year	Team	Overall	Conference	Highlights
1997	Michigan Tech	23-13	14-4 / 2nd GLIAC North	NCAA Great Lakes Region participant
1998	Michigan Tech	17-19	11-8 / 4th GLIAC North	
1999	Armstrong Atlantic State	36-5	11-3 / 2nd PBC	Began season 29-0, school record in wins
2000	Armstrong Atlantic State	29-10	12-2 / 2nd PBC	No. 24 AVCA DII Ranking / NCAA South Region
2001	Armstrong Atlantic State	29-10	11-3 / 2nd PBC	NCAA South Region semifinals
2002	Armstrong Atlantic State	30-10	12-2 / 2nd PBC	PBC Tournament Champions / NCAA South Region
2003	Armstrong Atlantic State	22-14	11-3 / 2nd PBC	NCAA South Region participants
2004	Armstrong Atlantic State	29-8	12-2 / 2nd PBC	NCAA South Region participants
Total	8 Years	215-89		







Jenni Holste Assistant Volleyball Coach

Jenni Holste begins her second season as Armstrong Atlantic State's assistant volleyball coach in 2005.

Last year, she helped the Lady Pirates accumulate a 29-8 record, their fifth-straight NCAA Championships appearance and a No. 21 final AVCA DII national ranking.

A two-time AVCA All-South Region honoree, Holste is Florida Southern College's career record holder in blocks with 493. A three-time All-Sunshine State Conference honoree, Holste also ranks third all-time in Moccasin history in kills with 1,496. She was an honorable mention AVCA All-America honoree in 2003 and was named the FSC team MVP as a senior.

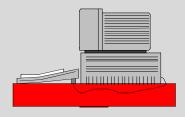
Holste graduated from Florida Southern in 2004 with a bachelor's of science degree in sociology and criminology. The Orange Park, Fla., native graduated from Middleburg HS and was a two-time All-Conference player for the Broncos.

Holste, 23, will be working on her master's degree in criminal justice from Armstrong Atlantic State in addition to her coaching duties.



AASU Volleyball Live On The Web!





The Armstrong Atlantic State athletic department will continue to bring home all of the exciting volleyball action in 2005 right to your computer as the Pirates stream live audio and video of all 11 home matches over the Internet.

Fans will be able to catch all of the action from the official Website of AASU Athletics, www.athletics.armstrong.edu, using the power of Windows Media Player.

AASU debuted its Internet broadcasting system in 2001 with incredible success as every home men's and women's basketball game, volleyball match, the majority of the Pirates' baseball and softball games and the NCAA Mid-Atlantic Women's Tennis Regional were available last season.

For more information about the AASU Web broadcast, visit the AASU Athletics Web Site or contact Director of Sports Communications Chad Jackson at jacksoch@mail.armstrong.edu





Pirates Become "Team To Beat" In Peach Belt Conference Aim To Make Sixth Straight Trip To NCAAs

The Armstrong Atlantic State volleyball squad has had an amazing run under the tutelage of head coach Alan Segal. Since taking over the program in 1999, the Pirates have won 175 matches in six seasons - more impressive when you take into consideration that in the 13 years of AASU volleyball prior to 1999, the Pirates won 151 matches total.

The last five seasons have seen the Pirates advance to NCAA Championship play and at the end of the 2004 season, AASU finished the year ranked No. 21 in the final CSTV/AVCA Division II Top 25 Poll.

With the exit of North Florida from the Peach Belt Conference, it is clear who now inherits the bullseye at the top of the league as the 2005 season begins - preseason No. 21-ranked Armstrong Atlantic State.



Traci Knuth (I) and Christina Flores (r) each earned PBC weekly honors in 2004 and return to lead the Pirates in 2005.

AASU was a clear selection by the league's coaches to capture the 2005 Peach Belt Conference championship, and they'll try to accomplish the feat with eight returnees and six newcomers that make up a deep and experienced squad. The Pirates feature no freshman and just one senior on this season's club, giving them a core of juniors and sophomores that will be together for the next two seasons.

The middle sees four returnees, including twotime All-PBC selection junior Traci Knuth, junior Lauren Good, senior Ranay Dato and sophomore Kassi Kixmiller. Joining these four are incoming juniors Leah Schmiedge (Regina, Saskatchewan / Pasco Hernando CC) and Rachel Falco (Long Beach, Calif. / Golden West CC).

Three returning outside hitters - juniors Christina Flores and sophomores Stacia McCoy and Rindy Vidovich - will be pushed for time from incoming juniors Shari Hicks (Round Rock, Texas / Lamar University), Nikki Ciapponi (Fresno, Calif. / Fresno City College) and Adriana Miller (Rocklin, Calif. / American River College).

Competition for the starting rightside spot will be fierce as well between returners Good and Vidovich, as well as newcomers Falco and Hicks.

Sophomore Margaret Thornton returns at the setting position, and will be joined by incoming

junior Stacy Yates (Shorewood, Ill. / Joliet JC). Last year the Pirates ran an effective 6-2 offense utilising two setters per rotation, and coach Segal has indicated that is again a possibility for 2005.

The 2005 schedule features five matches against teams ranked in the CSTV/AVCA Division II preseason rankings, including No. 3-ranked and defending DII National Champion Barry University. The Pirates will again host the Chatham Orthopaedics Volleyball Classic on Sept. 9-10, featuring 32 matches over two days and including top teams such as Florida Southern, Florida Gulf Coast, Puerto Rico-Rio Pedras and Rollins. AASU will also take part in tournaments in Texas (St. Mary's) and Illinois (Lewis University) as well as taking on non-conference foes Tampa, Flagler, Valdosta State, Florida Tech and West Georgia.

2005 CSTV/AVCA Division II Preseason Coaches Poll

School	Points
1. Nebraska - Kearney (15)	845
2. Truman State (6)	803
3. Barry (13)	767
4. Minnesota - Duluth	746
5. CS San Bernandino	722
6. Concordia - St. Paul	673
7. Central Missouri State	614
8. Hawaii Pacific	577
9. Tampa	573
10. Fort Hays State	550
11. Northern Michigan (1)	513
12. Central Washington	509
13. UC San Diego	489
14. Grand Valley State	410
15. Florida Southern	373
16. Northwood (Mich.)	366
17. Ferris State	295
18. Washburn	261
19. Rockhurst	186
20. Chaminade	165
21. AASU	149
Augustana (S.D.)	149
23. North Alabama	129
24. Lock Haven	102
25. Ashland	81

Also receiving votes: Abilene Christian 39, Cal State L.A. 36, Florida Gulf Coast 35, Minnesota State Moorhead 30, Nebraska Omaha 29, Metro State 28, Hillsdale 19, Findlay 14, Mesa State 14, Queens (N.Y.) 12, Dowling 7, SIU Edwardsville 6, SW Minnesota State 6, Cal State Bakersfield 4. *Italics* represent 2005 opponents

2005 Peach Belt Preseason Poll

(Coaches could not vote for own team)

School	Total
1. Armstrong Atlantic	42 (1)
3. USC Upstate	36
4. USC Aiken	27
5. Lander	23
6. Augusta State	19
Francis Marion	19
8. UNC Pembroke	8





Ranay Dato

Senior Middle Hitter

Huntington Beach, Calif. • Golden West CC

2004

Played in 24 matches and 55 games as a junior for the Pirates ... Registered 65 kills and 46 blocks ... Averaged 0.84 blocks per game, fourth on the squad ... Collected a season-high 10 kills in AASU's 3-1 win over Florida Gulf Coast on 9/11 ... Blocked a season-high nine balls in AASU's 3-0 win over USC Aiken on 10/2 ... Also played in 10 games for the AASU women's basketball team in 2004-05, seeing 27 minutes of action.



PREVIOUS COLLEGE

Played one season at Golden West Community College ... Also played freshman season at Austin Peay State University.

HIGH SCHOOL

Played basketball and volleyball for four years at La Habra HS in La Habra, Calif. ... Earned All-League honors twice ... La Habra captured the Southern California region and CIF championship in her senior season ... Presidential scholarship recipient who was also a four-time All-League honoree in basketball.



Dato's Match Highs

Kills:

10 vs. Florida Gulf Coast, 9/11/04 Hitting Percentage:

.308 (6-2-13) at Coker, 9/8/04

Blocks:

9 at USC Aiken, 10/2/04

Dias:

9 at USC Aiken, 10/2/04

Service Aces:

2 at UNC Pembroke, 10/5/04

PERSONAL

Born Ranay Nichole Dato on December 21, 1983, in Anaheim, Calif. ... Hometown is Huntington Beach, Calif. ... Daughter of Pattie and Jim Dato ... Mother, Pattie, played volleyball at San Diego State University, while father, Jim, played football at Long Beach State ... Majoring in English ... Enjoys all sports, especially surfing ... Will also be a member of the AASU women's basketball squad in 2005-06 ... Kobe Bryant is a favorite sports personality.

Ranay Dato's Career Statistics

Year	MP/GP	Kills	Errors	Attacks	Pct.	Assists	SA	SE	Digs	BS	BA	BE	BHE
2004	24/55	65	52	198	.066	10	3	7	21	4	42	12	1
1 Year	24/55	65	52	198	.066	10	3	7	21	4	42	12	1





#12 Christina Flores

Junior Outside Hitter

5-10 ● Addison, III. ● Addison Trail HS

2004

Played in 36 matches and 122 games as a sophomore for the Pirates ... Hit .170 with 294 kills ... Set a new AASU single-season digs record by recording 440, breaking the previous record of 428 set by Sofie Hakansson in 2001 ... Was the Peach Belt Conference's first-ever Specialist of the Week on 9/7 ... Collected 32 kills and 28 digs en route to earning Peach Belt Conference All-Tournament honors ... Became first AASU player to record 30+ digs in a game since Micah Roman on 9/1/00 when she recorded 30 in AASU's 3-2 win at Francis Marion on 11/2 ... Reached double-digit kills in 15 matches and recorded double-figure digs in 23 matches ... Notched a career-high 17 kills in AASU's 3-1 win over Florida Gulf Coast on 9/11 ... Tallied 16 kills and 25 digs in AASU's 3-1 win over Queens (NY) on 9/3.



2003

Played in all 36 matches and 113 games as a freshman ... Hit .159 with 197 kills ... Led the team in digs with 350 and ranked 11th in the PBC, averaging 3.10 per game ... Named the PBC Player of the Week on 11/11 ... Collected careerhigh 15 kills in AASU's 3-2 win over USC Spartanburg on 10/25.

HIGH SCHOOL

Played for three seasons at Addison Trail HS ...

Two-time All-Conference honoree for the Blazers ... Earned All-Area and All-Academic honors as a senior, as well as Senior Athlete of the Year honors at Addison Trail in 2003 ...

Team captain in junior and senior years.

PERSONAL

Born Christina Marie Flores on August 7, 1985, in Arlington Heights, Ill. ... Hometown is Addison ... Daughter of Bari and Ernie Flores ... Bari was a gymnast at the University of Kentucky, while Ernie played intercollegiate basketball at North Park University ... Majoring in speech pathology and would like to pursue a career in that field after college ... Enjoys beach volleyball, shopping and hanging out with friends ... Alex Rodriguez is a favorite sports personality.

Flores' Match Highs

Kills:

17 vs. Florida Gulf Coast, 9/11/04 *Hitting Percentage:*

.600 (6-0-10) vs. Tusculum, 9/13/02 .455 (12-2-22) at Fla. Southern, 10/15/01

Blocks:

4 at USC Aiken, 10/2/04

Digs:

30 at Francis Marion, 11/2/04

Service Aces:

4 vs. UNC Pembroke, 11/12/04

Christina Flores' Career Statistics

Year	MP/GP	Kills	Errors	Attacks	Pct.	Assists	SA	SE	Digs	BS	BA	\mathbf{BE}	BHE
2003	36/113	197	93	655	.159	12	30	21	350	6	23	7	0
2004	36/122	294	139	913	.170	9	28	42	440	8	43	9	2
2 Years	72/235	491	232	1568	.165	21	58	63	790	14	66	16	2





#1 Lauren Good

Junior Middle/Opposite Hitter

6-0 ● Richmond, Va. ● Mills E. Godwin HS

2004

Played in 34 matches and 109 games as a sophomore for the Pirates ... Hit .123 with 134 kills and 70 blocks, both new career highs ... Hit .421 with season-high 10 kills in AASU's 3-0 win over Converse on 9/18 ... Ended the season strongly, recording 22 blocks in her last five games, or 1.28 blocks per game ... Recorded eight kills and six blocks in AASU's 3-0 win over Francis Marion in the PBC Semifinals on 11/12.



2003

Played in 20 matches and 24 games as a freshman for the Pirates ... Registered seasonhigh eight blocks against Hillsdale on 9/30 ... Collected 10 kills, 12 digs and 11 blocks on the season.

HIGH SCHOOL

Played for three seasons at Mills E. Godwin HS in Richmond, Va. ... Earned All-District honors for the Eagles ... Mills E. Godwin advanced to the Virginia State Quarterfinals in both 2001 and 2002.



Kills:

10 vs. Converse, 9/18/04

Hitting Percentage:

.421 (10-2-19) vs. Converse, 9/18/04

Blocks:

8 vs. Hillsdale, 9/30/03

PERSONAL

Born Lauren Ashley Good on April 7, 1985, in Richmond, Va., her hometown ... Daughter of Rick and Ginny Good ... Majoring in health science ... Enjoys swimming ... Logan Tom is a favorite sports personality.

Lauren Good's Career Statistics

Year	MP/GP	Kills	Errors	Attacks	Pct.	Assists	SA	SE	Digs	BS	BA	BE	BHE
2003	20/24	10	16	61	098	6	2	1	12	2	9	10	1
2004	34/109	134	78	454	.123	39	1	2	29	8	62	29	9
2 Years	54/133	144	94	515	.097	45	3	3	41	10	71	39	10





#1 1 Traci Knuth

Junior Middle Hitter

5-11 ● Columbus, Neb. ● Columbus HS

2004

Played in all 37 matches and all 131 games as a sophomore for the Pirates ... Followed up on an oustanding debut season with a strong sophomore campaign, leading the team in kills (368) and blocks (139) while ranking second in hitting percentage (.303) ... Earned All-PBC honors for the second straight season ... Named Peach Belt Conference Player of the Week on three occasions (9/20, 10/4 and 11/8), the first AASU player ever to earn the honor three times in one season ... Reached double figures in kills 19 times ... Recorded career-high 21 kills in AASU's 3-2 win at USC Upstate on 11/6 ... Collected career-high 12 blocks in AASU's 3-0 win at Eckerd on 10/18 ... Earned All-Tournament honors at the Quincy Invitational in August ... Hit .316 in Peach Belt contests.



Played in all 36 matches and 121 games as a freshman for the Pirates ... Named the AVCA's South Region Freshman of the Year, the first player in AASU history to earn that honor ... Also earned All-PBC honors ... Recorded 304 kills, 300 digs and 127 total blocks ... Had 13 matches with 10+ kills, as well as 13 matches with 10+ digs ... Hit .298 in PBC-only matches, tops on the squad ... Ranked 11th in the PBC in hitting percentage, and 5th in blocks.

HIGH SCHOOL

Four-year starter for Columbus HS in Columbus, Neb. ... Two-time Class A second-team All-State honoree for the Discoverers, as well as a two-time All-Conference honoree ...

Named team MVP in 2001 and 2002 and was selected to the Columbus Area and N standout hoops player for Columbus HS



Knuth's Match Highs

Kills:

21 at USC Upstate, 11/6/04

Hitting Percentage:

.632 (13-1-19) at Converse, 9/18/04 .600 (14-2-20) vs. CBU, 9/5/03

Blocks:

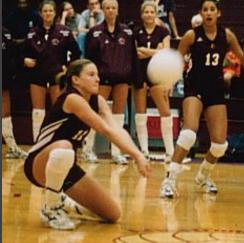
12 at Eckerd, 10/18/04

Dias:

19 vs. Francis Marion, 10/23/04

Service Aces:

3, Five times. Last vs. USCA, 10/29/04



was selected to the Columbus Area and Nebraska All-Star teams as a senior \dots Also a standout hoops player for Columbus HS.

PERSONAL

Born Traci Ann Knuth on June 27, 1985, in Lexington, Neb. ... Hometown is Columbus, Neb. ... Daughter of Lyle and Jane Knuth ... Lyle played intercollegiate football for Nebraska-Kearney ... Majoring in physical therapy ... Enjoys snow and water skiing and playing all sports.

Traci Knuth's Career Statistics

Year	MP/GP	Kills	Errors	Attacks	Pct.	Assists	SA	SE	Digs	BS	BA	BE	BHE
2003	36/121	304	111	763	.253	15	29	45	300	27	100	25	5
2004	37/131	368	102	878	.303	14	35	37	281	15	124	17	5
2 Years	73/252	672	213	1641	.280	29	64	82	581	42	224	42	10



Juniors Nikki Ciapponi and Rachel Falco



#18 Nikki Ciapponi

Junior Outside Hitter

5-11 ● Fresno, Calif. ● Fresno City College

PREVIOUS SCHOOL

Played for two seasons at Fresno City College in her hometown of Fresno, Calif. ... Earned first-team All-Conference honors for the Rams after hitting .211 with 258 kills ... Ranked third in the Central Valley Conference in kills and 14th in the state, averaging 4.10 per game, and ranked 13th in the league in digs with 208 (3.30 per game) ... Named the team's MVP as well.

HIGH SCHOOL

Played for two years at Bullard High School in Fresno, Calif. ... Named team MVP and earned first-team All-Conference honors as a senior for the Knights.

PERSONAL

Born Nicole Diane Ciapponi on February 3, 1985, in Fresno, Calif., her hometown ... Daughter of Dave Ciapponi ... Majoring in history ... Would like to enter law school after graduating ... Enjoys watching baseball, working out and hanging out with friends ... Oakland A's pitcher Huston Street is a favorite sports personality.

#19 Rachel Falco

Junior Middle/Opposite Hitter

6-3 ● Long Beach, Calif. ● Golden West CC

PREVIOUS SCHOOL

Played two years at Golden West College and helped the Rustlers to a 25-1 record and a 12th straight California State Championship in 2004 ... Collected 238 kills and led the Rustlers with a .368 hitting percentage as a sophomore ... Head coach Albert Gasparian said Falco was "our most improved player in 19 years."

HIGH SCHOOL

Played for two years at Millikan High School in Long Beach, Calif.

PERSONAL

Born Rachel Suzanne Falco on July 19, 1985, in Long Beach, Calif., her hometown ... Daughter of Del Black ... Majoring in psychology ... Enjoys swimming and playing beach volleyball ... Andy Roddick is a favorite sports personality.







Juniors Shari Hicks and Adriana Miller

#10 Shari Hicks

Junior Outside/Opposite Hitter

6-1 ● Round Rock, Texas ● Lamar University

AT LAMAR

Played in 14 matches and 42 games for Lamar University as a sophomore in 2004 ... Hit .238 with 69 kills and 71 digs for the Cardinals ... As a freshman, hit .112 with 64 kills in 25 matches and 63 games played. ... Two-time Academic All-Conference honoree.

HIGH SCHOOL

Played for four years at Round Rock HS in Round Rock, Texas ...Four-time District 14-5A All-Academic honoree and led Round Rock HS to three consecutive playoff appearances ... Collected 214 kills, 188 digs and 92 blocks in her senior season for the Dragons and was named the team's MVP ... Earned first-team All-District honors as a senior.

PERSONAL

Born Shari Lena Hicks on April 20, 1985, in Round Rock, Texas, her hometown ... Daughter of Julie and Everett Hicks ... Julie played volleyball and Everett played football collegiately at Ferris State University ... Sister, Holly, is an incoming freshman for Texas Tech's volleyball squad in 2005 ... Majoring in speech pathology ... Enjoys water sports, working out and going to church ... Tayshaun Prince is a favorite sports personality.

#15 Adriana Miller

Junior Outside Hitter

5-11 ● Rocklin, Calif. ● American River College

PREVIOUS SCHOOL

Played two years at American River College ... Earned All-Conference honors as a sophomore in 2004, ranking eighth in the state of California in kills (303, 4.46 per game) and registering 352 digs (3.72 per game) ... Recorded 216 kills (2.96 per game) as a freshman in 2003 for the Beavers.

HIGH SCHOOL

Played for four years at Rocklin HS in Rocklin, Calif. ... Member of the Rocklin HS Hall of Fame who holds school records for most kills (324) and digs (151) in a season ... Two-time All-League honoree who also played three years of basketball for the Thunder ... Led Rocklin HS to a conference championship in 2002 ... Made Optimist All-Star game as a senior.

PERSONAL

Born Adriana Lynette Miller on May 24, 1984, in Roseville, Calif. ... Hometown is Rocklin, Calif. ... Daughter of Ken and Lynette Miller ... Majoring in nursing ... Enjoys watching movies, listening to music and hanging out with friends ... Kerri Walsh is a favorite sports personality.





Juniors Leah Schmiedge and Stacy Yates



Leah Schmiedge

Junior Middle Hitter

5-11 ● Regina, Saskatchewan ● Pasco Hernando (Fla.) CC

PREVIOUS SCHOOL

Played two years at Pasco Hernando CC in New Port Richey, Fla. ... Two-time All-Conference honoree who also earned All-Tournament honors at the FCCAA Championships as a sophomore ... Also honored on the FCCAA All-Academic squad as a sophomore.

HIGH SCHOOL

Played for four years at Riffel HS in Regina, Saskatchewan ... Named MVP of her squad as a senior and Riffel captured the Regina city championship that year ... Participated for the RVC volleyball club and was a part of the Saskatchewan Winter Games team in 2002.



PERSONAL

Born Leah Schmiedge on September 10, 1985, in Regina, Saskatchewan, her hometown ... Daughter of Margot and Dean Schmiedge ... Enjoys camping, traveling, swimming and playing ultimate frisbee ... Also enjoys the music of Tim McGraw.

Stacy Yates Junior Setter

5-7 ● Shorewood, III. ● Joliet JC

PREVIOUS SCHOOL

Played two years at Joliet JC ... NJCAA Division III honorable mention All-America selection in 2004 ... Recorded 846 assists as a sophomore in 2004, ranking 12th in NJCAA Division III in assists per game (7.83) ... Two-time All-Conference and All-Region IV Tournament honoree ... All-Region IV honors in 2004 as well.

HIGH SCHOOL

Played for four years at Minooka Community HS in Minooka, Ill. ... All-Conference honoree as a junior and senior for the Indians, as well as a two-time All-Area honoree ... Team captain as a senior who also played

club volleyball for UNO and Unlimited volleyball club.

PERSONAL

Born Stacy Ann Yates on February 21, 1985, in Joliet, Ill. ... Hometown is Shorewood, Ill. ... Daughter of Jean and Steven Yates ... Majoring in elementary education ... Enjoys both jet skiing and water skiing ... Kerri Walsh is a favorite sports personality.





Sophomores Kassi Kixmiller and Stacia McCoy

#6 Kassi Kixmiller

Sophomore Middle Hitter

5-10 ● Bloomington, Ind. ● Bloomington North HS

2004

Played in 21 matches and 36 games as a freshman for the Pirates in 2004 ... Registered 13 kills and 17 blocks on the season ... Notched a season-high seven blocks in AASU's 3-1 win at Augusta State on 10/1 ... Also notched a career-high five kills in that match.

HIGH SCHOOL

Played for four years at Bloomington North HS in Bloomington, Ind. ... Graduated with honors from Bloomington North HS and also competed in basketball, track and cheerleading for the Cougars.

PERSONAL

Born Kassandra Lauren Kixmiller on May 16, 1986, in Bloomington, Ind., her hometown ... Daughter of Kim and Kim Kixmiller ... Brother, Kyle, plays basketball for Bethel College ... Majoring in economics ... Enjoys shopping, hanging out with friends and boating.



Kixmiller's Match Highs

Kills:

5 at Augusta State, 10/1/04

Hitting Percentage:

.231 (5-2-13) at Augusta State, 10/1/04 **Blocks:**

7 at Augusta State, 10/1/04

Kassi Kixmiller's Career Statistics

Year	MP/GP	Kills	Errors	Attacks	Pct.	Assists	SA	SE	Digs	BS	BA	BE	BHE
2004	21/36	13	15	44	045	2	1	2	4	1	16	2	2
1 Year	21/36	13	15	44	045	2	1	2	4	1	16	2	2

#9 Stacia McCoy

Sophomore Outside Hitter

5-10 ● Eagan, Minn. ● Eastview HS

2004

Played in 32 matches and 84 games as a freshman for the Pirates in 2004 ... Registered 28 kills and 142 digs on the season ... Notched a season-high five kills and 14 digs in AASU's 3-2 win over New York Tech on 9/4 ... Also collected 10 digs at Augusta State (10/1) and USC Aiken (10/2).

HIGH SCHOOL

Played for four seasons at Eastview HS in Apple Valley, Minn. ... Academic All-America nominee who also earned the Lake Conference academic achievement award ... Played club volleyball for M1 of Minnesota.

PERSONAL

Born Stacia McCoy on June 19, 1986, in Beaumont, Texas ... Hometown is Eagan, Minn. ... Daughter of Kim and Robb McCoy ... Majoring in nursing ... Enjoys singing and shopping ... Her brother Adam is an influential personality.



McCoy's Match Highs

Kills:

5 vs. New York Tech, 9/4/04 **Service Aces:**

3, twice. Last vs. UNCP, 11/12/04 **Dias**

14 vs. New York Tech, 9/4/04

Stacia McCoy's Career Statistics

Year	MP/GP	Kills	Errors	Attacks	Pct.	Assists	SA	SE	Digs	BS	BA	BE	BHE
2004	32/84	28	21	113	.062	3	20	20	142	1	6	0	5
1 Year	32/84	28	21	113	.062	3	20	20	142	1	6	0	5



McCoy's five kills and 14 digs helped the Pirates knock off NY Tech in five games on 9/4

Sophomores Margaret Thornton and Rindy Vidovich



Margaret Thornton

Sophomore Setter

Hesperia, Calif. • Sultana HS

2004

Played in all 37 matches and all 131 games as a freshman for the Pirates in 2004 ... Led the team in assists with 850 and ranked eighth in the Peach Belt with 6.49 assists per game ... Tied Koreena Kaminski's school record with nine service aces in AASU's 3-0 win over Converse on 9/18 ... Registered double-figure assists in every match but one ... Notched 30+ assists in six matches.

HIGH SCHOOL

Played for four seasons at Sultana HS in Hesperia, Calif. ... Three-time team MVP for the Sultans and twotime school Athlete of the Year.

PERSONAL

Born Margaret Mae Thornton on August 17, 1986, in Fontana, Calif. ... Hometown is Hesperia, Calif. ... Daughter of Jimmy and Renee Thornton ... Majoring in Education ... Sisters, Mary and Marla, played volleyball for CS San Bernandino. Mary recorded the third-most career kills in CSUSB history (1,211) from 1996-99 ... Enjoys playing beach volleyball.

Thornton's Match Highs

Assists:

38 vs. New York Tech, 9/4/04

Service Aces:

9 vs. Converse, 9/18/04

Dias:

14 at UNC Pembroke, 10/5/04

Margaret Thornton's Career Statistics

Year	MP/GP	Kills	Errors	Attacks	Pct.	Assists	SA	SE	Digs	BS	BA	BE	BHE
2004	37/131	7	3	18	.222	850	45	41	251	0	1	0	22
1 Year	37/131	7	3	18	.222	850	45	41	251	0	1	0	22

Rindy Vidovich

Sophomore Outside/Opposite Hitter

5-11 ● San Pedro, Calif. ● Mary Star of the Sea HS

2004

Played in 34 matches and 80 games as a freshman for the Pirates in 2004 ... Hit .225 with 131 kills, 133 digs and 46 blocks ... Notched season-high 16 kills and 14 digs in AASU's 3-1 loss to Florida Southern on 9/10 ... Recorded 12 kills and 10 digs at No. 8 North Florida on 10/27 ... Blocked a season-high six balls at Eckerd on 10/18 ... Notched 10 or more digs in six matches and 10 or more kills in three matches.

HIGH SCHOOL

Played for four years at Mary Star of the Sea HS in San Pedro, Calif. ... Earned league MVP and team MVP honors as a senior, leading the Stars to the CIF Finals ... Two-time first-team All-CIF honoree ... Also a fouryear honor roll honoree.

Born Rindy Lyn Vidovich on July 9, 1986, in San Pedro, Calif., her hometown ... Daughter of Andrew and Lori Vidovich ... Majoring in health science ... Enjoys shopping and going to the beach.



Vidovich's Match Highs

Kills:

16 vs. Florida Southern, 9/10/04 Hitting Percentage:

.400 (10-2-20) at USC Upstate, 11/6/04 Digs:

14 vs. Florida Southern, 9/10/04

Rindy Vidovich's Career Statistics

Year	MP/GP	Kills	Errors	Attacks	Pct.	Assists	SA	SE	Digs	BS	BA	BE	BHE
2004	34/80	131	49	364	.225	13	17	18	133	8	38	3	1
1 Year	34/80	131	49	364	.225	13	17	18	133	8	38	3	1

Thornton tied a school record with nine service aces vs. Converse on 9/18





AASU Earns Fifth Straight Trip To NCAAs Finishes Season With No. 21 AVCA National Ranking



Senior Candice Modlinski became the fourth AASU player to record 1,000 career kills and also finished her career as AASU's all-time blocks leader with 425.

The Armstrong Atlantic State volleyball squad made its fifth straight appearance in the NCAA Championships in 2005, finishing the season ranked No. 21 in the final AVCA/DII Top 25 rankings, only the second time in school history that the Pirates have finished the season in the national rankings. AASU advanced to the Peach Belt Conference tournament championship game for the sixth straight season and also hosted the PBC Championships for the first time since 1996.

AASU finished second in the Peach Belt regular season standings and earned an atlarge berth to the NCAA Championships, extending their streak of postseason play. The Pirates began the season with two undefeated performances at the Quincy

University/McDonald's Invitational in Quincy, Ill. and the LIU-C.W. Post Classic in Brookville, N.Y., en route to a 10-0 start. In late October, the Pirates cracked the AVCA Division II Top 25 poll for the first time since the 2001 season, entering the poll at No. 25 and staying in the rankings throughout the rest of the season.


A 12-2 mark in the Peach Belt Conference set the Pirates up as the No. 2 seed in the PBC Tournament, which AASU hosted for the first time since 1996. AASU breezed through the first two rounds, matching up with nemesis North Florida in the final. A tightly-contested match went to the Ospreys, but the Pirates held their own with UNF during the season, taking games from the Ospreys in each of their three meetings and even pushing them to five games on their home court on Oct. 27 in Jacksonville.

Three seniors had a huge part in the Pirates' success in 2004 as Darcey Krug, Ashley Lavender and Candice Modlinski each capped their four-year careers with outstanding seasons. Krug hit .255 and ranked eighth in the PBC in blocks with 1.01 per game, earning All-PBC honors for a second-straight season. Krug finished her career with 371 blocks, fourth all-time in AASU history. Lavender hit a career-high .243 and ended her career ranked seventh all-time in kills with 826 and fifth all-time in digs with 879, earning All-PBC honors for the first time in her career.

Modlinski hit a career-high .335 and earned AVCA All-South Region honors, becoming just the fourth player in AASU history to record more than 1,000 kills in her career. She also became AASU's all-time blocking leader with 425 career blocks.

Sophomores Traci Knuth and Christina Flores continued to excel as well. Knuth was named the Peach Belt Conference's Player of the Week three times in 2004, the first AASU player to accomplish that feat in one season, as well as earning earning All-PBC honors for a second straight season. Flores was the league's first-ever Peach Belt Conference Specialist of the Week honoree on Sept. 7 and fashioned an oustanding defensive season, setting the single-season AASU dig record with 440.

Freshmen Margaret Thornton and Karla Readshaw split the setting duties during the year and combined to help AASU average 13.47 assists per game, second-best in the league.



Seniors Darcey Krug and Ashley Lavender each earned All-PBC honors in 2004 in their final seasons as Pirates.





2004 Armstrong Atlantic State Volleyball Results

Overall: 29-8 • Home: 10-4 • Away: 12-3 • Neutral: 7-1

Date	Opponent	Result	Kills	Assists	Digs	Blocks
8/27	vs. Saginaw Valley St. !	W 3-0 (30-17, 30-17, 30-21)	Knuth (12)	Thornton (24)	Two with 8	Modlinski (2)
	vs. Arkansas Tech!	W 3-0 (30-26, 30-24, 30-19)	Krug (12)	Thornton (20)	Flores (16)	Modlinski (4)
8/28	vs. Missouri-St. Louis!	W 3-0 (30-19, 30-20, 30-14)	Lavender (9)	Thornton (18)	Flores (14)	Three with 2
	at Quincy!	W 3-0 (30-19, 30-24, 30-24)	Lavender (15)	Thornton (17)	Flores (16)	Knuth (6)
8/31	at Flagler	W 3-0 (33-31, 30-27, 30-19)	Lavender (12)	Thornton (26)	Three with 8	Modlinski (8)
9/3	vs. Queens (NY) #	W 3-1 (25-30, 30-25, 30-23, 30-27)	Flores (16)	Thornton (30)	Flores (25)	Modlinski (7)
9/4	vs. New York Tech #	W 3-2 (26-30, 30-30-18, 30-22, 25-30, 15-11)	Modlinski (16)	Thornton (38)	Two with 14	Modlinski (10)
	vs. Bentley #	W 3-0 (30-24, 30-26, 30-21)	Two with 10	Thornton (24)	Flores (17)	Modlinski (6)
	at LIU-C.W. Post #	W 3-0 (30-19, 30-19, 30-24)	Knuth (11)	Thornton (17)	Flores (6)	Modlinski (4)
9/10	Saint Leo %	W 3-0 (30-24, 30-13, 30-20)	Flores (13)	Thornton (18)	Flores (13)	Knuth (5)
	Florida Southern %	L 3-1 (34-36 19-31, 30-19, 26-30)	Vidovich (16)	Readshaw (28)	Flores (21)	Knuth (6)
9/11	Florida Gulf Coast %	W 3-1 (25-30, 31-29, 30-27, 30-20)	Flores (17)	Thornton (36)	Two with 15	Dato (5)
	Barry %	L 3-1 (31-29, 21-30, 26-30, 15-30)	Flores (10)	Two with 19	Three wth 9	Krug (5)
9/18	vs. Converse	W 3-0 (30-20, 30-22, 30-11)	Knuth (13)	Readshaw (18)	Lavender (11)	Knuth (3)
	at Coker	W 3-0 (30-13, 30-22, 30-19)	Krug (12)	Thornton (29)	Knuth (13)	Two with 4
9/29	North Florida	L 3-1 (30-28, 21-30, 27-30, 28-30)	Knuth (16)	Thornton (25)	Lavender (11)	Dato (7)
10/1	at Augusta State	W 3-1 (30-17, 30-15, 21-30, 30-19)	Knuth (12)	Two with 22	Flores (12)	Kixmiller (7)
10/2	at USC Aiken	W 3-1 (30-21, 30-26, 24-30, 30-27)	Lavender (19)	Readshaw (27)	Lavender (14)	Dato (9)
10/5	at UNC Pembroke	W 3-1 (31-29, 30-26, 23-30, 30-27)	Krug (17)	Thornton (34)	Thornton (14)	Dato (6)
10/8	USC Upstate	W 3-0 (30-21, 30-20, 30-24)	Two with 12	Thornton (26)	Flores (13)	Krug (4)
10/9	Lander	W 3-0 (30-28, 30-27, 30-23)	Lavender (15)	Readshaw (21)	Flores (12)	Two with 3
10/15	at Saint Leo	W 3-1 (30-28, 28-30, 30-27, 30-23)	Modlinski (14)	Thornton (26)	Flores (18)	Knuth (7)
10/16	at Tampa	L 3-1 (24-30, 26-30, 33-31, 25-30)	Modlinski (16)	Readshaw (24)	Two with 16	Modlinski (3)
10/18	at Eckerd	W 3-0 (30-26, 30-20, 30-22)	Flores (12)	Two with 16	Two with 9	Knuth (12)
10/22	UNC Pembroke	W 3-0 (30-18, 30-12, 30-9)	Modlinski (11)	Thornton (24)	Thornton (9)	Two with 4
10/23	Francis Marion	W 3-1 (31-29, 27-30, 30-22, 30-20)	Modlinski (20)	Readshaw (35)	Knuth (19)	Modlinski (6)
10/24	at Florida Southern	L 3-0 (28-30, 16-30, 18-30)	Lavender (7)		Flores (14)	Modlinski (3)
10/27	at North Florida	L 3-2 (31-29, 25-30, 25-30, 38-36, 11-15)	Krug (14)	Thornton (28)	Lavender (15)	Modlinski (7)
10/29	USC Aiken	W 3-0 (30-24, 30-19, 33-31)	Lavender (11)	Thornton (18)	Flores (11)	Knuth (6)
10/30	Augusta State	W 3-0 (30-13, 30-21, 30-12)	Modlinski (14)	Two with 19	Lavender (11)	Two with 2
11/2	at Francis Marion	W 3-2 (19-30, 30-22, 25-30, 30-22, 15-9)	Lavender (17)	Thornton (34)	Flores (30)	Two with 6
11/5	at Lander	W 3-0 (30-21, 30-19, 30-20)	Two with 12	Thornton (23)	Flores (18)	Krug (5)
11/6	at USC Upstate	W 3-2 (27-30, 31-29, 26-30, 30-14, 15-9)	Knuth (21)	Thornton (36)	Flores (20)	Two with 6
11/12	UNC Pembroke @	W 3-0 (30-11, 30-23, 30-20)	Knuth (11)		Flores (12)	Two with 4
	Francis Marion @	W 3-0 (30-16, 30-18, 30-28)	Flores (15)	Thornton (22)	Modlinski (11)	Knuth (7)
11/13	North Florida @	L 3-1 (28-30, 30-22, 24-30, 24-30)	Modlinski (12)	()	Three with 8	Modlinski (8)
11/18	vs. Florida Southern \$	L 3-0 (24-30, 24-30, 24-30)	Modlinski (14)	Thornton (17)	Modlinski (9)	Modlinski (6)
LOuin	ov University/MeDenel	d'a Invietional (Ouinav. III.) # LIII.C.W. D.	ost Classia (Proplet	illo NV)		

2004 Pirate Season Statistics

Player	MP/GP	Kills	Errors	Attacks	Pct.	Assists	SA	SE	Digs	BS	BA	BE	BHE
Candice Modlinski	27/90	262	76	556	.335	9	34	31	204	8	106	13	0
Traci Knuth	37/131	368	102	878	.303	14	35	37	281	15	124	17	5
Darcey Krug	37/128	296	94	793	.255	64	2	5	89	24	105	26	16
Ashley Lavender	36/113	310	108	830	.243	6	32	30	314	5	44	2	1
Rindy Vidovich	34/80	131	49	364	.225	13	17	18	133	8	38	3	1
Margaret Thornton	37/131	7	3	18	.222	850	45	41	251	0	1	0	22
Christina Flores	36/122	294	139	913	.170	9	28	42	440	8	43	9	2
Lauren Good	34/109	134	78	454	.123	39	1	2	29	8	62	29	9
Ranay Dato	24/55	65	52	198	.066	10	3	7	21	4	42	12	1
Stacia McCoy	32/84	28	21	113	.062	3	20	20	142	1	6	0	5
Kassi Kixmiller	21/36	13	15	44	045	2	1	2	4	1	16	2	2
Karla Readshaw	37/131	6	11	31	161	744	40	29	243	0	0	4	11
TOTALS	37/131	1914	748	5192	.225	1763	258	264	2151	82	587	117	75
Opponents	37/131	1703	904	5152	.155	1531	198	297	2073	55	354	77	118



[!] Quincy University/McDonald's Inviational (Quincy, Ill.) # LIU-C.W. Post Classic (Brookville, N.Y.) % Chatham Orthopaedics Pirate Volleyball Classic ^ PBC Tournament \$ NCAA South Regional (Miami Shores, Fla.)







2004 Peach Belt Conference Standings

School	PBC Games	Home	Away	All Games	Home	Away	Neut
North Florida	14-0 1.000	7-0	7-0	30-6 .833	14-2	11-2	5-2
Armstrong Atl.	State 12-2 .857	6-1	6-1	29-8 .784	10-4	12-3	7-1
Francis Marion	9-5 .643	4-3	5-2	21-14 .600	8-7	10-4	3-3
USC Aiken	8-6 .571	4-3	4-3	21-13 .618	9-4	9-5	6-4
USC Upstate	7-7 .500	4-3	3-4	16-15 .516	6-6	4-4	6-5
Lander	3-11 .214	2-5	1-6	13-21 .382	6-8	4-8	3-5
UNC Pembroke	3-11 .214	2-5	1-6	9-22 .290	5-8	1-11	3-3
Augusta State	0-14 .000	0-7	0-7	2-29 .065	1-8	0-13	1-8

2004 PBC Statistical Leaders

Hitting Percentage									
Player/School	GP	K-E-Att.	Pct.						
Jackie Struck, UNF	119	541-131/983	.417 (5th NCAA)						
Emily Kohler, UNF	120	417-84/804	.414 (7th NCAA)						
Laura Williams, USCA	109	232-60/501	.343						
Candice Modlinski, AASU	90	262-76/556	.307						
Jennifer King, UNF	122	270-90/586	.303						

	Kills Per	Game	
Player/School	GP	Κ	K/Game
Jenny Lloyd, USCA	117	597	5.10 (14th NCAA)
Jackie Struck, UNF	119	541	4.55 (37th NCAA)
Lezlie Logan, FMU	133	546	4.11
Mandy Rupert, SCUP	108	410	3.80
Stephanie Coff, SCUP	110	390	3.55

Assists Per Game									
Player/School	GP	AST	AST/Game						
Valerie Martinez, UNF	126	1774	14.08 (2nd NCAA)						
Rachel Dalitz, USCA	115	1389	12.08						
Melissa Hennessy, LU	117	1398	11.95						
Shannon Pallardy, SCUP	115	1284	11.17						
Jenn Paroda, UNCP	105	1061	10.10						

Blocks Per Game								
Player/School	GP	BS-BA-TB	Blk/Gm					
Jackie Struck, UNF	119	24-139-163	1.37 (23rd NCAA)					
Candice Modlinski, AASU	90	8-106-114	1.27 (39th NCAA)					
Christy Plecha, LU	115	66-75-141	1.23 (44th NCAA)					
Amber Glass, SCUP	93	45-59-104	1.12					
Traci Knuth, AASU	131	15-124-139	1.06					

	Digs Per	Game	
Player/School	GP	DIG	DIG/Game
Melissa Trippany, LU	118	651	5.52 (30th NCAA)
Brittany Harry, USCP	64	344	5.38
Jessica Strader, FMU	132	663	5.02
Natalie Niesborella, UNCP	103	468	4.54
Stacy Norton, UNCP	102	434	4.25

Service Aces Per Game									
Player/School	GP	Aces	Aces/Game						
Mandy Rupert, SCUP	108	65	0.60 (42nd NCAA)						
Rachel Dalitz, USCA	115	64	0.56						
Jenny Lloyd, USCA	117	65	0.56						
Kelly Parker, UNCP	95	49	0.52						
Claire Damon, LU	115	54	0.47						

2004 All-Peach Belt Team

Player/School	Ht.	Yr.	Pos.	Hometown
Amber Glass, USCS	6-2	Sr.	MH	Spartanburg, S.C.
Traci Knuth, AASU	5-11	Soph.	MH	Columbus, Neb.
Emily Kohler, UNF	5-11	Soph.	ОН	Tallahassee, Fla.
Darcey Krug, AASU	6-0	Sr.	RS	Owings, Md.
Ashley Lavender, AASU	5-11	Sr.	OH	Leawood, Kan.
Jenny Lloyd, USCA	5-11	Sr.	ОН	Fife, Wash.
Lezlie Logan, FMU	5-10	Soph.	MH	Cleburne, Texas
Valerie Martinez, UNF	5-9	Sr.	S	Ft. Lauderdale, Fla.
Mandy Rupert, SCUP	5-10	Soph.	ОН	League City, Texas
Jessica Strader, FMU	5-4	Soph.	Lib	Kettering, Ohio
Jackie Struck, UNF	6-0	Sr.	MB	Spring, Texas

Freshmen of the Year: Michelle Settergren, Francis Marion Player of the Year: Valerie Martinez, North Florida Coaches of the Year: Sonny Kirkpatrick, Francis Marion

2004 PBC Tournament Team

Stephanie Coff, USC Upstate
Christina Flores, Armstrong Atlantic State
Valerie Martinez, North Florida
Candice Modlinski, Armstrong Atlantic State
Michelle Settergren, Francis Marion

Most Valuable Player: Jackie Struck, North Florida

2004 PBC Weekly Honors

Date	Player of the Week	Specialist of the Week
9/7	Jenny Lloyd, USCA	Christina Flores, AASU
9/13	Lezlie Logan, FMU	Melissa Trippany, Lander
9/20	Traci Knuth, AASU	Valerie Martinez, UNF
9/27	Emily Kohler, UNF	Valerie Martinez, UNF
10/4	Traci Knuth, AASU	Melissa Trippany, Lander
10/11	Jenny Lloyd, USCA	Jessica Strader, FMU
10/18	Mandy Rupert, SCUP	Shannon Pallardy, SCUP
10/25	Jackie Struck, UNF	Rachel Dalitz, USCA
11/1	Jackie Struck, UNF	Valerie Martinez, UNF
11/8	Traci Knuth AASII	Valerie Martinez UNF

AASU In PBC/NCAA Statistics

Blocks per Game: 2.87, 1st (13th NCAA)

Kills per Game: 14.59, 4th

Service Aces per Game: 1.98, 4th



2005 PBC Opponents



Augusta State

Sat., Oct. 1 7:00 p.m. @Fri., Oct. 28 7:00 p.m.

Location: Augusta, GA Enrollment: 5,500 Nickname: Jaguars Colors: Royal Blue, White 2004 Record: 2-29 Peach Belt: 0-14 / 8th Series: AASU leads 30-13

Head Coach: Amber Glass Phone: (706) 667-4766 SID: Joey Warren Phone: (706) 731-7925 Fax: (706) 737-1782 Web: www.aug.edu

Francis Marion

Fri., Oct. 23 7:00 p.m. @Fri., Oct. 21 7:00 p.m.

Location: Florence, SC Enrollment: 3,684 Nickname: Patriots Colors: Red, White & Blue 2004 Record: 21-14

2004 Record: 21-14 Peach Belt: 9-5 / 3rd Series: FMU leads 17-16

Head Coach: Sonny Kirkpatrick Phone: (843) 661-1246 SID: Michael Hawkins Phone: (843) 661-1222 Fax: (843) 661-1219 Web: www.fmarion.edu

Lander

@Fri., Oct. 7 7:00 p.m.Sat., Nov. 5 4:00 p.m.

Location: Greenwood, SC Enrollment: 2,900 Nickname: Bearcats Colors: Royal Blue & Gold

2004 Record: 13-21 Peach Belt: 3-11 / t6th Series: AASU leads 15-0

Head Coach: Doug Spears Phone: (864) 388-8963 SID: Bob Stoner Phone: (864) 388-8962 Fax: (864) 388-8889 Web: www.lander.edu

UNC Pembroke

Sat., Sept. 24 4:00 p.m. @Sat., Oct. 22 3:00 p.m.

Location: Pembroke, NC Enrollment: 5,000 Nickname: Braves Colors: Black and Gold 2004 Record: 9-22 Peach Belt: 3-11 / t6th Series: AASU leads 21-8

Head Coach: Beverly Justice Phone: (910) 521-6273 SID: Kevin Rhodes Phone: (910) 521-6371 Fax: (910) 521-6551 Web: www.uncp.edu

USC Aiken

Fri., Sept. 30 7:00 p.m. @Sat., Oct. 29 3:00 p.m.

Location: Aiken, SC Enrollment: 3,390 Nickname: Pacers

Colors: Cardinal, Navy & White 2004 Record: 21-13 Peach Belt: 8-6 / 4th Series: AASU leads 18-17

Head Coach: Will Condon Phone: (803) 641-3373 SID: Brad Fields Phone: (803) 641-3252 Fax: (803) 641-3759 Web: www.pacersports.com

USC Upstate

@Sat., Oct. 8 3:00 p.m. Fri., Nov. 4 6:00 p.m.

Location: Spartanburg, SC **Enrollment:** 3.700

Nickname: Rifles

Colors: Green, Black, White 2004 Record: 16-15
Peach Belt: 7-7 / 5th
Series: USCS leads 20-17

Head Coach: Jennifer Calloway

Phone: (864) 503-5161 SID: Bill English Phone: (864) 503-5129 Fax: (864) 503-5127 Web: www.uscupstate.edu



Composite Peach Belt W-L Records

USC Upstate	100-54	.649
AASU	93-61	.604
USC Aiken	91-63	.591
Francis Marion 8	80-74	.519
Augusta State	38-116	.247
UNC Pembroke 3	36-114	.233
Lander	18-80	.184

Flagler

Tues, Aug. 30 7:00 p.m.

Location: St. Augustine, FL Enrollment: 2,100 Nickname: Saints Colors: Red and Gold 2004 Record: 32-3 Florida Sun: 12-2 / t1st Series: AASU leads 8-1

Head Coach: Taylor Mott Phone: (904) 819-6376 SID: John Jordan Phone: (904) 819-6252 Fax: (904) 810-2369 Web: www.flagler.edu

Valdosta State

@Tues, Sept. 13 6:00 p.m.

Location: Valdosta, Ga. Enrollment: 11,200 Nickname: Blazers Colors: Red and Black 2004 Record: 3-23 Gulf South: 0-12 / 7th East Series: AASU leads 6-4

Head Coach: Sia Poyer Phone: (229) 333-5894 SID: Steve Roberts Phone: (229) 333-5903 Fax: (229) 333-5972 Web: www.valdosta.edu

Barry

@Fri, Oct. 14 7:00 p.m.

Location: Miami Shores, FL Enrollment: 8,469 Nickname: Buccaneers Colors: Red, Black & Silver 2004 Record: 34-1

Sunshine State: 14-0 / 1st Series: Barry leads 8-1

Head Coach: Dave Nichols Phone: (305) 899-3563 SID Contact: Keith Smith Phone: (305) 899-3897 Fax: (305) 899-3556 Web: www.gobarrybucs.com

Florida Southern

Fri, Sept. 9 7:00 p.m. @Tues., Oct. 25 7:00 p.m.

Location: Lakeland, FL
Enrollment: 1,800
Nickname: Moccasins
Colors: Scarlet and White
2004 Record: 28-9
Sunshine State: 11-5 / 3rd
Series: Fla. Southern leads 9-4

Head Coach: Jill Stephens Phone: (863) 680-4474 SID: Bill Turnage Phone: (863) 680-4256 Fax: (863) 680-3953 Web: www.flsouthern.edu

Florida Tech

@Sat., Oct. 15 7:00 p.m. (Brevard C.C.)

Location: Melbourne, FL Enrollment: 4,200 Nickname: Panthers Colors: Crimson and Gray 2004 Record: 4-23 Sunshine State: 3-13 / 8th Series: Florida Tech leads 4-3

Head Coach: Pat Barrett Phone: (321) 674-7333 SID: Christina Parulis-Kaye Phone: (321) 674-7484 Fax: (321) 674-7502 Web: www.fit.edu





Tampa

@Mon., Oct. 17 7:00 p.m.

Location: Tampa, FL Enrollment: 4,548 Nickname: Spartans Colors: Red, Gold & Black 2004 Record: 24-6 Sunshine State: 14-2 / 2nd Series: Tampa leads 9-1

Head Coach: Chris Catanach Phone: (813) 253-6240 SID: Paul Martello Phone: (813) 253-6241 Fax: (813) 253-6288 Web: www.ut.edu

2005 AASU Volleyball Clash

Friday, September 17 - Saturday, September 18 • Savannah, Ga.

Friday, September 17

11 a.m. West Georgia vs. Francis Marion

1 p.m. USC Aiken vs. Tampa

5 p.m. USC Aiken vs. West Georgia

7 p.m. AASU vs. Tampa

Saturday, September 18

Noon Francis Marion vs. Tampa 2 p.m. AASU vs. West Georgia



2005 AASU Volleyball Clash

2005 AASU/Chatham Orthopaedics Volleyball Classic

Friday, September 9 - Saturday, September 10 • Savannah, Ga.

Friday, September 9

9 a.m. Lenoir-Rhyne vs. PR-Rio Pedras (Court 2) Catawba vs. USC Aiken (Court 3)

10 a.m. Presbyterian vs. Florida Tech (Court 1)

11 a.m. Francis Marion vs. Florida Gulf Coast (Court 2) Eckerd vs. USC Upstate (Court 3)

1 p.m. AASU vs. Catawba (Court 1)
Florida Southern vs. USC Aiken (Court 2)
Augusta State vs. Rollins (Court 3)

3 p.m. Fla. Tech vs. Wingate (Court 1) Lenoir-Rhyne vs. Valdosta State (Court 2)

5 p.m. Eckerd vs. Francis Marion (Court 3)
USC Upstate vs. PR-Rio Pedras (Court 1)
Florida Gulf Coast vs. Presbyterian (Court 2)

6 p.m. Augusta State vs. Valdosta State (Court 3) 7 p.m. AASU vs. Fla. Southern (Court 1)

p.m. AASU vs. Fla. Southern (Court Rollins vs. Wingate (Court 2)

Saturday, September 10

9 a.m. Rollins vs. Presbyterian (Court 1) Lenoir-Rhyne vs. Augusta State (Court 2)

Eckerd vs. Wingate (Court 3)

11 a.m. Florida Gulf Coast vs. PR-Rio Pedras (Court 1)

Fla. Southern vs. Catawba (Court 2) USC Upstate vs. Valdosta State (Court 3)

1 p.m. AASU vs. Lenoir-Rhyne (Court 1)
Francis Marion vs. Rollins (Court 2)
Florida Tech vs. USC Aiken (Court 3)

3 p.m. Presbyterian vs. Valdosta State (Court 1)
Florida Gulf Coast vs. Wingate (Court 2)
Catawba vs. Augusta State (Court 3)

5 p.m. Florida Southern vs. USC Upstate (Court 1)

Eckerd vs. USC Aiken (Court 2) Florida Tech vs. Francis Marion (Court 3)

7 p.m. AASU vs. PR-Rio Pedras (Court 1)

Court 1:

Aquatics & Recreation Center.

Courts 2 & 3: Alumni Arena @ Armstrong Sports Center

2005 St. Mary's (Texas) Invitational

Friday, August 26- Saturday, August 27 San Antonio, Texas

Ashland

Location: Ashland, OH Nickname: Eagles Affiliation: NCAA II 2004 Record: 26-6 GLIAC: 14-3 / 1st South

Harding

Location: Searcy, AR
Nickname: Bison
Affiliation: NCAA II
2004 Record: 18-11
Gulf South: 12-0 / 1st West

St. Mary's

Location: San Antonio, TX Nickname: Rattlers Affiliation: NCAA II 2004 Record: 21-15 Heartland: 6-4/3rd

Western State

Location: Gunnison, CO Nickname: Mountaineers Affiliation: NCAA II 2004 Record: 7-20 RMAC: 4-15 / 6th South

2005 Lewis Flyer Invitational

Thursday, September 1 - Saturday, September 3 Romeoville, Ill.

Lewis

Location: Romeoville, IL Nickname: Flyers Affiliation: NCAA II 2004 Record: 18-10 GLVC: 10-6 / 5th

Winona State

Location: Winona, MN Nickname: Warriors Affiliation: NCAA II 2004 Record: 10-22 Northern Sun: 4-10 / 6th

Saginaw Valley St.

Location: Saginaw, MI Nickname: Cardinals Affiliation: NCAA II 2004 Record: 2-29 GLIAC: 0-18 / 7th South

Wisconsin-Parkside

Location: Kenosha, WI Nickname: Rangers Affiliation: NCAA II 2004 Record: 12-17 GLVC: 6-10 / 7th



AASU in the NCAA Tournament - 2000-05




2000 (NCAA South Regional - Tampa, Fla.)

In head coach Alan Segal's second season with the Pirates, and on the heels of a school-record 36-5 debut campaign, AASU finished the regular season with a 28-9 record and a second-place finish in the PBC and the PBC Championships.

AASU earned its first-ever bid to the NCAA Champion-ships, capping off a season of firsts that included the program's first national ranking and first wins over nationally-ranked squads and advanced to the 2000 South Regional as the No. 3 seed, where it met up with fellow PBC foe and No. 6 seed USC Spartanburg. The Pirates knocked off the Rifles in four games, 15-10, 15-5, 8-15, 15-10, behind PBC Player of the Year and sophomore Sarah Haynes' career-high 23 kills and sophomore Erin Melius' career high-tying 67 assists to earn the school's first-ever NCAA postseason win.

In the semifinals of the South Region, AASU fell to No. 2-seed North Florida in three games.



2001 (NCAA South Regional - Tampa, Fla.)

A second-straight 28-9 regular season record for the Pirates earned the program's second-straight NCAA Championships berth, again sending the Pirates to the University of Tampa for the 2001 NCAA South Region.

The No. 4-seeded Pirates matched up with a familiar foe in the postseason, No. 5-seeded USC Spartanburg, and again the Pirates were victorious, knocking off the Rifles in three games, 30-28, 33-31, 30-27, behind 15 kills from junior Sofie Hakansson, 14 kills from AVCA South Region middle hitter and junior Sarah Haynes and 44 assists from junior Erin Melius.

In the semifinals of the South Region, AASU fell to top-seeded and host Tampa in three games.



2002 (NCAA South Regional - Tampa, Fla.)

AASU's two previous NCAA Championships bids in 2000 and 2001 were of the at-large variety. In 2002, however, the Pirates took matters into their own hands, earning the program's first automatic bid by capturing the 2002 Peach Belt Conference tournament title.

After facing USC Spartanburg in each of its two previous first-round matchups, the No. 4-seeded Pirates battled No. 5-seeded Florida Southern in the first round of the 2002 South Regional. The two teams had split their two meetings during the regular season with each team winning on its home court, but Florida Southern won the battle in the regional, defeating the Pirates in three games, 30-22, 30-27, 30-15.

2003 (NCAA South Regional - Miami Shores, Fla.)

With the loss of five seniors from the 2002 squad and an imposing eight newcomers, early prospects for the NCAA Championships in 2003 seemed bleak, especially after a rough 1-7 start to the season.

The Pirates rebounded, however, to fashion a 22-13 overall record and again earn an at-large berth in the NCAA Championships. Barry University served as the host for the 2003 South Regional, ending Tampa's three straight years of hosting, and the Pirates entered the regional as the No. 5 seed.

A second-straight matchup with Florida Southern, seeded No. 4, loomed for the Pirates and the result was a closer match than the previous season, but the Mocs came out on top, winning in four games by scores of 31-33, 30-25, 30-16, 30-26. AVCA Region Freshman of the Year Traci Knuth collected 13 kills and 16 digs in the match to lead AASU.



2004 (NCAA South Regional - Miami Shores, Fla.)

Three seniors became the first AASU volleyball players to advance to the NCAA postseason in all four years as Ashley Lavender, Darcey Krug and Candice Modlinski helped the Pirates to the 2004 South Regional, compiling a 29-7 record during the regular season.

AASU regained a national ranking in 2004 and found themselves as the No. 5 seed in the expanded NCAA field of 64. Florida Southern again presented itself as the Pirates' first-round opponent as the No. 4 seed and the Mocs prevailed in a three-game match, 30-24, 30-24, 30-24. Modlinski, playing in her final game, hit .542 with 14 kills and six blocks to lead the Pirates.

The loss was AASU's eighth against nationally-ranked competition in 2004 - the Pirates finished the season 0-8 against teams ranked in the AVCA's Top 25, but 29-0 against unranked competition.



AASU Individual Records - Peach Belt Conference



Peach Belt Conference Volleyball Records

Career Highs

KIIIS	Assists
1. Jackie Struck (UNF), 2001-04 1906	1. Roxanna Rivera (USCA), 1994-97 6845
2. Kim Merrill (USCA), 1994-97 1778	2. Valerie Martinez (UNF), 2001-04 6230
3. Jenny Lloyd (USCA), 2001-04 1714	3. Erin Melius (AASU), 1999-2002 5582
4. Kristin Korte (SCUP), 1998-2001 1407	4. Erin Kopec (SCUP), 2000-04 5162
5. Sarah Haynes (AASU), 1999-2002 1383	5. Alysia Kern (UNF), 1997-2000 4945
6. Sarah Heinrichs (SCUP), 1996-98 1367	6. Nicole Swaback (SCUP), 1996-99 4846
7. Sofie Hakansson (AASU), 1999-2002 1265	7. Candice Anderson (USCA), 1998-2001. 3795
8. Jayme Hodges (USCA), 1994-97 1237	8. Rachel Dalitz (USCA), 2002 3637
9. Lauren Westervelt (UNF), 2000-02 . 1137	9. Amanda Parker (LU), 1998-2001 2784
10. Lindsay Richardson (SCUP), 1994-97 1093	10. Beth Peterson (UNCP), 1994-95 2609

Hitting Percentage Digs 1. Roxanna Rivera (USCA), 1994-97... 1753 Kristin Korte (SCUP), 1998-2001 1688 Jayme Hodges (USCA), 1994-97 1387 4. Kim Abercrombie (LU), 1998-2001. 1373 5. Tracy Fowler (AASU), 1994-97 1360 6. Stephanie Coff (SCUP), 2001-04 1355 6. Alysia Kern (UNF), 1997-2000352 Nancy Luebbers (USCA), 1995-96 .. .352 7. Sofie Hakansson (AASU), 1999-2002 .. 1301 Kari Weber (UNF), 1998-99......348 8. Jenny Lloyd (USCA), 2001-04...... 1297 9. Nicole Smith (AASU), 1993-94347 9. Andrea Cox (UNCP), 1995-97 1261 10. Kris Bringewatt (AASU), 1999-2000 ...319 10. Traci Till (UNF), 1997-99 1207

	(- ,),
Service Aces	Blocks
1. Roxanna Rivera (USCA), 1994-97 280 2. Sofie Hakansson (AASU), 1999-2002 244 3. Jayme Hodges (USCA), 1994-97 224 4. Amanda Parker (LU), 1999-2001 205 5. Erin Melius (AASU), 1999-2002 201 6. Kristin Korte (SCUP), 1998-2001 196 7. Erin Kopec (SCUP), 2001-04 191 8. Angela Hornish (USCA), 1991-93 186 9. Kim Merrill (USCA), 1994-97 185 10. Jenny Lloyd (USCA), 2001-04 183	1. Kim Merrill (USCA), 1994-97

Single Season Highs Kills

1. Nicole Smith (AASU), 1994	620
2. Kristi Jardine (UNCP), 1994	610
3. Jenny Lloyd (USCA), 2004	597
4. Jenny Lloyd (USCA), 2003	583
5. Lezlie Logan (FMU), 2004	546

Hitting Percentage

	_	_
1. Kim Merrill (USCA), 1997	
2. Jackie Struck	(UNF), 2003	
3. Andrea Jany	(AASU), 19	96444
4. Jan Chapman	(SCUP), 199	3
Jackie Struck	(UNF), 2001	

Service Aces

1.	Jennifer Jones (SCUP), 1993	85
	Sofie Hakansson (AASU), 2001	
3.	Koreena Kaminski (AASU), 1992	83
4.	Jessica Lane (USCA), 2003	80
	Katie Baker (UNCP), 2001	80

Assists

 Roxanna Rivera (USCA), 1997 Roxanna Rivera (USCA), 1995 	
3. Valerie Martinez (UNF), 2004	
4. Roxanna Rivera (USCA), 1994	
5. Erin Melius (AASU), 2002	1708

Digs

1. Jessica Strader (FMU), 2004	663
2. Melissa Trippany (LU), 2004	65
3. Andrea Cox (UNCP), 1995	532
4. Brittany Harry (SCUP), 2003	528
5. Roxanna Rivera (USCA), 1995	510

Blocks

1. Christy Johansen (AASU), 1992	. 220
2. Trina Beaty (SCUP), 1991	
3. Kim Merrill (USCA), 1994	
4. Kim Merrill (USCA), 1995	. 201
5. Kim Merrill (USCA), 1997	. 194

Single Game Highs

Kills

- 44, Andrea Jany (AASU) at SCAD, 9/17/96
- 39, Kierstan Jakowitz (UNF) vs. Northwood, 9/5/98
- 36, Jenny Lloyd (USCA) vs. Augusta State, 10/1/93
- 35, Nicole Smith (AASU) vs. Francis Marion, 9/30/94
- 33, Angie Chervestad (USCA) vs. USC Spartanburg, 11/4/00
- 33, Nicole Smith (AASU) vs. UNC Pembroke, 10/1/94
- 33, Sherrene Benedict (AASU) at Francis Marion, 11/14/94
- 32, Jenny Lloyd (USCA) vs. Nova Southeastern, 10/17/03
- 32, Jenny Lloyd (USCA) vs. Lincoln Memorial, 9/6/03
- 31, Jenny Lloyd (USCA) vs. Francis Marion, 10/9/04
- 31, Jenny Lloyd (USCA) vs. Wingate, 8/28/04

Service Aces

- 11, Katie Baker (UNCP) vs. North Carolina Central, 9/12/01
- 9, Margaret Thornton (AASU) vs. Converse, 9/18/04
- 9, Koreena Kaminski (AASU) vs. Troy State, 9/26/92
- 9, Roxanna Rivera (USCA) vs. Saint Leo, 10/18/96 9, Vicki Elliott (USCA) vs. Wingate, 10/4/96
- 8, Many times.

Assists

- 93, Roxanna Rivera (USCA) vs. Presbyterian, 10/6/94
- 81, Candice Anderson (USCA) vs. USC Spartanburg, 11/4/00
- 76, Amanda Shelton (AASU) vs. USC Spartanburg, 9/14/96
- 75, Valerie Martinez (UNF) vs. Tampa, 9/23/04
- 75, Alysia Kern (UNF) vs. Northern Colorado, 8/26/00

Digs

- 46, Paige Champy (FMU) vs. Central Wesleyan, 10/22/94
- 43, Christen Halberstadt (LU) vs. Francis Marion, 10/11/03
- 39, Koreena Kaminski (AASU) at Francis Marion, 9/25/91
- 38, Traci Till (UNF) vs. Armstrong Atlantic State, 11/13/99
- 37, Melissa Trippany (LU) vs. Mars Hill, 9/11/04

Blocks

- 22, Christy Johansen (AASU) vs. Francis Marion, 9/25/91
- 14, Christy Plecha (LU) vs. USC Upstate, 9/29/04
- 13, Jackie Struck (UNF) vs. Florida Tech, 10/31/01
- 12, Four times. Last: Traci Knuth (AASU) at Eckerd, 10/18/04



AASU Individual Records - Career



Games Played	Assists	Service Aces
1. Sarah Haynes, 1999-2002 496 2. Erin Melius, 1999-2002 485 3. Sofie Hakansson, 1999-2002 483 4. Tracy Fowler, 1994-97 429 5. Candice Modlinski, 2001-04 421 6. Darcey Krug, 2001-04 389 7. Jennifer Grundy, 1991-94 388 8. Ashley Lavender, 2001-04 363 9. Betsy Richardson, 1994-96 313 10. Nicole Pappas, 1996-98 298	1. Erin Melius, 1999-2002 5582 2. Amanda Shelton, 1995-97 2582 3. Christine Ladewski, 1997-98 1715 4. Hui Gibbs, 1992, 1994 1653 5. Jennifer Grundy, 1991-94 1073 6. Margaret Thornton, 2004- 850 7. Kelly Asbury, 2003 812 8. Shannon Tracey, 2001-03 791 9. Karla Readshaw, 2004 744 10. Ellen Sipes, 1991 626	1. Sofie Hakansson, 1999-2002 244 2. Erin Melius, 1999-2002 201 3. Tracy Fowler, 1994-97 177 4. Candice Modlinski, 2001-04 175 5. Koreena Kaminski, 1991-92 136 6. Sarah Haynes, 1999-2002 131 7. Amanda Shelton, 1995-97 122 8. Jennifer Grundy, 1991-94 106 9. Micah Roman, 1999-2000 105 10. Dionne Benito, 1995-97 101
Kills 1. Sarah Haynes, 1999-2002 1383 2. Sofie Hakansson, 1999-2002 1265 3. Tracy Fowler, 1994-97 1087 4. Candice Modlinski, 2001-04 1063 5. Sherrene Benedict, 1992-93 939 6. Darcey Krug, 2001-04 888 7. Ashley Lavender, 2001-04 826 8. Nicole Smith, 1993-94 822 9. Koreena Kaminski, 1991-92 769 10. Betsy Richardson, 1994-96 727	Erin Tracy Fowler	Total Blocks 1. Candice Modlinski, 2001-04 425 2. Sarah Haynes, 1999-2002 420 3. Christy Johansen, 1991-1992 403 4. Darcey Krug, 2001-04 371 5. Traci Knuth, 2003- 266 6. Christy Spires, 1997-98 258 7. Sofie Hakansson, 1999-2002 229 8. Mylene Ray, 1992, 1994-96 202 9. Nicole Smith, 1993-94 200 10. Kris Bringewatt, 1999-2000 195
Kills Per Game (min. 150 GP)	Digs	Total Blocks Per Game (Min. 150 GF
1. Nicole Smith, 1993-94 4.47 2. Sherrene Benedict, 1992-93 3.68 3. Koreena Kaminski, 1991-92 3.51 4. Lindsay Ehlers, 1999-2000 3.32 5. Sarah Haynes, 1999-2002 2.78 6. Micah Roman, 1999-2000 2.72 7. Traci Knuth, 2003- 2.67 8. Sofie Hakansson, 1999-2002 2.62 9. Kris Bringewatt, 1999-2000 2.57 10. Tracy Fowler, 1994-97 2.53	1. Tracy Fowler, 1994-97 1360 2. Sofie Hakansson, 1999-2002 1301 3. Erin Melius, 1999-2002 1054 4. Sarah Haynes, 1999-2002 985 5. Ashley Lavender, 2001-04 879 6. Candice Modlinski, 2001-04 863 7. Sherrene Benedict, 1992-93 791 8. Christina Flores, 2003- 790 9. Micah Roman, 1999-2000 776 10. Nicole Pappas, 1996-98 727	1. Christy Johansen, 1991-92 1.77 2. Christy Spires, 1997-98 1.15 3. Nicole Smith, 1993-94 1.09 4. Traci Knuth, 2003- 1.06 5. Candice Modlinski, 2001-04 1.01 6. Darcey Krug, 2001-04 0.95 7. Kris Bringewatt, 1999-2000 0.90 8. Sarah Haynes, 1999-2002 0.85 9. Koreena Kaminski, 1991-92 0.78 10. Sherrene Benedict, 1992-93 0.71
Candice Modlinski, 2001-04 2.53	Digs Per Game (min. 150 GP)	
Hitting Percentage (Min. 500 Kills) 1. Nicole Smith, 1993-94	1. Christina Flores, 2003	

3. Sherrene Benedict, 1992-93 3.10

7. Colleen Fitzsimons, 1999-2000 2.74

9. Christine Ladewski, 1997-98.......... 2.52

10. Nicole Pappas, 1996-98 2.44

Sofie Hakansson, 1999-2002 2.69

Micah Roman, 1999-2000 3.10

All-Time AASU Coaching Records

Coach	Years	W-L	Pct.
Roger Hansen	1986-88	10-41	.196
William Buckley	1989-90	6-27	.182
Carol Wilson	1991-92	42-25	.627
Alvin Jones	1993	17-19	.472
Carol Meegan	1994-98	69-69	.500
B.J. Ford	1998	7-22	.241
Alan Segal	1999-	175-57	.754
OVERALL	19 Years	326-260	.556


Most Wins, Single Season: 36, Alan Segal (1999)

10. Micah Roman, 1999-2000242

Best Winning Percentage, Single Season: 36-5, .878, Alan Segal (1999)

Most Losses, Single Season: 27, Carol Meegan (1995)

Lowest Winning Percentage, Single Season: 2-22, .083, Roger Hansen (1986)







AASU Records - Season

Games Played	Assists
1. Sarah Haynes, 2000 136 2. Christy Johansen, 1992 133 Jennifer Grundy, 1993 133 Sara Stroud, 1993 133 5. Erin Melius, 2002 132 Sofie Hakansson, 2000 132 7. Seven tied with 131	1. Erin Melius, 2002 1708 2. Erin Melius, 2000 1417 3. Erin Melius, 2001 1397 4. Amanda Shelton, 1996 1107 5. Erin Melius, 1999 1060 6. Amanda Shelton, 1995 991 7. Hui Gibbs, 1992 964 8. Christine Ladewski, 1998 876 9. Margaret Thornton, 2004 850 10. Christine Ladewski, 1997 839
Kills	Digs
1. Nicole Smith, 1994 620 2. Sherrene Benedict, 1992 494 3. Andrea Jany, 1996 483 4. Koreena Kaminski, 1992 452 5. Sherrene Benedict, 1993 445 6. Sofie Hakansson, 2002 440 7. Meike Behrensen, 1997 430 8. Sofie Hakansson, 2001 415 9. Sarah Haynes, 2001 406 10. Lindsay Ehlers, 1999 380	1. Christina Flores, 2004 440 2. Sofie Hakansson, 2001 428 3. Koreena Kaminski, 1992 422 4. Sherrene Benedict, 1993 404 5. Micah Roman, 2000 400 6. Andrea Jany, 1996 388 Tracy Fowler, 1997 388 8. Sherrene Benedict, 1992 387 9. Sofie Hakansson, 2002 377 10. Sandra Gluchy, 1997 376 Micals Benegat 1000 276
Kills Per Game	Micah Roman, 1999 376 Digs Per Game
1. Nicole Smith, 1994 5.49 2. Andrea Jany, 1996 4.51 3. Sherrene Benedict, 1992 3.86 4. Meike Behrensen, 1997 3.77 5. Lindsay Ehlers, 1999 3.58 6. Koreena Kaminski, 1991 3.52 7. Koreena Kaminski, 1992 3.50 Sherrene Benedict, 1993 3.50 9. Betsy Richardson, 1996 3.46 10. Sofie Hakansson, 2002 3.44	1. Andrea Jany, 1996 3.63 2. Christina Flores, 2004 3.61 3. Sandra Gluchy, 1997 3.42 4. Tracy Fowler, 1997 3.40 5. Tracy Fowler, 1995 3.37 6. Tracy Fowler, 1996 3.29 7. Koreena Kaminski, 1992 3.27 Sofie Hakansson, 2001 3.27 9. Sherrene Benedict, 1993 3.18 10. Micah Roman, 2000 3.13
Hitting Percentage	Service Aces
1. Andrea Jany, 1996 .444 2. Nicole Smith, 1994 .381 3. Kris Bringewatt, 1999 .337 4. Candice Modlinski, 2004 .335 5. Sarah Haynes, 2000 .333 6. Monika Beldzinska, 1998 .314 7. Sandra Gluchy, 1997 .307 8. Christy Johansen, 1992 .304 9. Traci Knuth, 2004 .303 10. Candice Modlinski, 2002 .301	1. Sofie Hakansson, 2001 84 2. Koreena Kaminski, 1992 83 3. Erin Melius, 2002 79 4. Sofie Hakansson, 2002 67 Amanda Shelton, 1995 67 6. Tracy Fowler, 1996 59 7. Micah Roman, 2000 58 8. Andrea Jany, 1996 56 9. Candice Modlinski, 2003 55 10. Koreena Kaminski, 1991 53
AASU Team Sing	le-Season Records
Kills 2,101, 2002	Total Blocks 542, 1992
Total Attacks	Assists

Total Blocks

1.	Christy Johansen, 1992	226
2.	Christy Johansen, 1991	177
3.	Monika Beldzinska, 1998	154
4.	Candice Modlinski, 2003	152
5.	Andrea Jany, 1996	148
6.	Traci Knuth, 2003	144
	Traci Knuth, 2003 Traci Knuth, 2004	
7.		139
7 . 8.	Traci Knuth, 2004	139 134




Amanda Shelton



Total Blocks Per Game

	Total Brooks For Gaillo	
1.	Christy Johansen, 1991	1.86
2.	Christy Johansen, 1992	1.70
3.	Kate Schuchardt, 1991	1.42
4.	Andrea Jany, 1996	1.38
5.	Monika Beldzinska, 1998	1.36
6.	Nicole Smith, 1993	1.34
7.	Candice Modlinski, 2004	1.27
8.	Candice Modlinski, 2003	1.26
9.	Christy Spires, 1997	1.16
	Traci Knuth, 2003	





5,192, 2004

Attack Percentage

.259, 2002

Service Aces

355, 1992

1,911, 2002

Digs 2,224, 1999

Victories

36, 1999

AASU Individual Match Records



Most Kills - 3 Game Match

- 41, Andrea Jany at SCAD, 9/17/96
- 27, Nicole Smith at West Georgia, 10/9/94
- 22, Koreena Kaminski at Augusta State, 10/5/91
- 22, Nicole Smith vs. Mars Hill, 10/8/94
- 21, Nicole Smith vs. Augusta State, 10/1/94
- 21, Lindsay Ehlers vs. Mars Hill, 9/10/99
- 21, Nicole Smith vs. Columbia, 10/30/94
- 20, Koreena Kaminski at Augusta State, 11/8/91
- 20, Micah Roman vs. Saginaw Valley St., 9/1/00
- 20, Andrea Jany vs. USC Aiken, 10/15/96

Best Hitting % - Min. 10 Att.

.818 (9-0/11) Cindy Pound at Voorhees, 9/14/92 .769 (10-0/13) Sarah Haynes vs. Rollins, 10/14/00 .769 (10-0/13) Sarah Haynes vs. USCA, 11/10/00 .750 (9-0/12) Sherrene Benedict at Voorhees, 9/14/92 .737 (16-2/19) Nicole Smith vs. FVSU, 10/21/94 .733 (12-1/15) Darcey Krug at Coker, 9/18/04 .722 (14-1/18) Kris Bringewatt vs. FMU, 11/12/99 .706 (14-2/17) K. Kaminski vs. Voorhees, 10/1/91 .700 (7-0-10) Sarah Haynes at USC Aiken, 9/23/00 .700 (7-0-10) Sarah Haynes vs. Tusculum, 9/13/02

Service Aces - 3 Game Match

- 9, Margaret Thornton vs. Converse, 9/18/04
- 8, Erin Melius vs. Pfeiffer, 8/30/02
- 8, Erin Melius vs. Georgia Southwestern, 9/4/02
- 7, Candice Modlinski vs. Augusta State, 10/30/04
- 7, Angie Michel vs. Augusta State, 9/25/93
- 6, Koreena Kaminski at Wesleyan, 9/28/91
- 6, Koreena Kaminski vs. B-CC, 9/26/92
- 6. Mylene Benito at Francis Marion, 9/24/94
- 6, Emily Vent vs. Augusta State, 9/29/95
- 6, Keila Nelson vs. Oglethorpe, 10/28/95
- 6, Sofie Hakansson vs. Seton Hill, 8/27/99
- 6, Shelley Weekes vs. Savannah State, 9/4/99
- 6, Sofie Hakansson vs. USC Aiken, 10/16/99
- 6, Sofie Hakansson vs. Lander, 11/9/01
- 6, Cindy Haynes vs. West Georgia, 9/20/02

Most Kills - 4 Game Match

- 35, Nicole Smith vs. Francis Marion, 9/30/94
- 33, Nicole Smith vs. UNC Pembroke, 10/1/94
- 31, Betsy Richardson vs. Elon, 9/28/96
- 30, Nicole Smith vs. High Point, 9/24/94 29, Sherrene Benedict vs. Augusta State, 11/14/92
- 28, Nicole Smith at USC Aiken, 10/11/94
- 28, Koreena Kaminski vs. Bentley, 9/26/92
- 28, Tracy Fowler vs. Elon, 9/28/96
- 27, Nicole Smith vs. USC Aiken, 9/30/94
- 26, Nicole Smith vs. Francis Marion, 11/12/94

Best Hitting % - Min. 20 Att.

.727 (16-0/22) Sarah Haynes vs. W. Georgia, 9/9/00 .708 (17-0/24) Sarah Haynes vs. ASU, 10/21/00 .700 (16-2/20) Sherrene Benedict vs. ASU, 9/25/93 .679 (21-2/28) Nicole Smith vs. Columbia, 10/30/94 .679 (19-0/28) Nicole Smith vs. West Ga., 9/25/94 .607 (18-1/28) Sofie Hakansson vs. Lander, 9/28/02 .600 (14-2/20) Traci Knuth vs. Christian Bros., 9/5/03 .577 (18-3/26) Koreena Kaminski vs. Lee, 10/3/92 .571 (17-2/26) Sarah Haynes vs. Harding, 9/20/02 .571 (13-1/22) Christina Flores at ASU, 11/8/03 .571 (12-0/21) Kris Bringewatt at UNCP, 10/7/00

Service Aces - 4 Game Match

- 9, Koreena Kaminski vs. Trov State, 9/26/92
- 8, Koreena Kaminski vs. SCAD, 9/23/92
- 8, Erin Melius vs. North Florida, 11/13/99
- 7, Michelle Cope vs. Francis Marion, 11/12/94
- 7, Amanda Shelton vs. Flagler, 10/3/95
- 6, Koreena Kaminski vs. LaGrange, 10/25/91
- 6, Sara Stroud at Albany State, 9/28/93
- 6, Tracy Fowler vs. Wofford, 9/24/94
- 6, Kelly Wertz at Fort Valley State, 9/25/95
- 6, Sarah Haynes at West Georgia, 8/25/01
- 6, Candice Modlinski at Catawba, 10/19/01 6, Sofie Hakansson at Catawba, 10/19/01

Most Kills - 5 Game Match

- 33, Sherrene Benedict at FMU, 11/14/92
- 29, Sherrene Benedict vs. USC Aiken, 11/6/93
- 28, Tracy Fowler vs. Francis Marion, 9/29/95
- 28, Nicole Smith vs. UNC Pembroke, 9/24/94
- 27, Lindsay Ehlers vs. Western State, 8/25/00
- 26, Koreena Kaminski vs. Paine, 9/23/91
- 26, Sherrene Benedict vs. Tusculum, 10/29/93 26, Betsy Richardson at Augusta St., 9/26/96
- 25, Andrea Jany at Augusta St., 9/26/96
- 24, Betsy Richardson vs. UNCP, 9/30/95

Best Hitting % - Min. 30 Att.

.645 (20-0/31) Sofie Hakansson vs. FT, 10/15/01 .545 (28-4/44) K. Kaminski vs. Bentley, 9/26/92 .543 (21-2/35) Lindsay Ehlers vs. MHC, 9/10/99 .500 (23-2/42) Nicole Smith vs. SAPC, 9/10/94 .500 (18-2/32) Lindsay Ehlers at ASU, 10/13/99 .489 (27-5/45) Nicole Smith vs. USCA, 9/30/94 .474 (19-1/38) Shelley Weekes vs. FSC, 9/13/02 .472 (18-1/36) Nicole Smith vs. FMU, 11/5/93 .471 (19-3/34) Lindsay Ehlers vs. SCUP, 10/17/99 .452 (15-1/31) Emily Vent vs. Erskine, 9/22/95

Service Aces - 5 Game Match

- 6, Koreena Kaminski vs. PBAC, 10/16/92
- 6, Koreena Kaminski vs. FMU, 11/14/92
- 6, Nicole Smith vs. PBAC, 9/16/93
- 5, Nicole Smith vs. Alabama State, 10/1/93
- 5, Keila Nelson vs. North Alabama, 9/22/95
- 5, Sarah Haynes vs. Western State, 8/25/00
- 5, Micah Roman vs. North Florida, 10/25/00
- 5, Micah Roman at USC Upstate, 10/28/00
- 4, several times

Assists - 3 Game Match

- 60, Kelly Asbury vs. Colorado Christian, 9/6/03
- 59, Erin Melius vs. Mars Hill, 9/10/99
- 58, Erin Melius vs. Harding, 9/20/02
- 56, Erin Melius vs. Saginaw Valley St., 9/1/00
- 48, Colleen Fitzsimons vs. SCAD, 9/28/99
- 48, Erin Melius at North Florida, 11/10/99 48, Erin Melius vs. USC Upstate, 9/28/01
- 47, Kelly Asbury vs. Catawba, 9/13/03
- 46, Erin Melius vs. Presbyterian, 9/5/99

Digs - 3 Game Match

29, Micah Roman vs. Mars Hill, 9/10/99

21, Tracy Fowler vs. Saint Leo, 9/15/95 21, Micah Roman vs. Saint Leo, 9/10/99

21, Sofie Hakansson vs. Harding, 9/20/02

20, Koreena Kaminski at FMU, 11/14/92

20, Colleen Fitzsimons vs. SVSU, 9/1/00

25, Andrea Jany at North Florida, 9/11/96

23, Hui Gibbs vs. Francis Marion, 11/14/92

21, Angie Michel at Charleston Sthrn., 10/5/93

20, Christina Flores vs. Colorado Christian, 9/6/03

46, Colleen Fitzsimons at Augusta St., 10/13/99

Assists - 4 Game Match

- 76, Amanda Shelton vs. SCUP, 9/14/96
- 70, Erin Melius at Catawba, 10/19/01
- 69, Christine Ladewski at SCUP, 9/13/97 67, Christine Ladewski vs. Augusta St., 10/28/97
- 67, Erin Melius vs. USC Upstate, 11/16/00
- 65, Shannon Tracey at USC Upstate, 11/14/03
- 64, Hui Gibbs vs. Francis Marion, 9/30/94
- 64, Erin Melius vs. Augusta State, 11/15/02
- 63, Erin Melius at USC Upstate, 10/26/02
- 62, Erin Melius vs. Florida Tech, 10/15/01
- 59, Erin Melius vs. West Georgia, 9/18/99
- 59, Erin Melius vs. Catawba, 9/14/02

Digs - 4 Game Match

- 31, Micah Roman vs. Barry, 9/1/00
- 30, Tracy Fowler vs. USC Upstate, 9/14/96
- 29, Andrea Jany vs. USCS, 9/14/96
- 28, Kinsey Ross vs. Florida Tech, 10/15/01
- 27, Tracy Fowler vs. Elon, 9/29/96
- 26, Sherrene Benedict vs. North Florida, 10/9/92
- 26, Colleen Fitzsimons vs. North Fla., 11/13/99
- 25. Kris Bringewatt vs. North Florida, 11/13/99
- 25, Christina Flores vs. Queens (NY), 9/3/04
- 23, Sara Stroud vs. North Alabama, 10/30/93
- 23, Sandra Gluchy at SCUP, 9/13/97

Assists - 5 Game Match

- 73, Amanda Shelton vs. UNCP, 9/30/95
- 67, Erin Melius vs. Western State, 8/25/00
- 63, Amanda Shelton vs. FMU, 9/29/95
- 63, Kelly Asbury vs. Fla. Southern, 9/12/03
- 61, Erin Melius vs. Florida Tech, 9/18/99 59, Amanda Shelton at Augusta State, 9/26/96
- 56, Erin Melius vs. North Florida, 10/25/00
- 56, Erin Melius at Bryant, 9/7/02
- 54, Erin Melius at SCUP, 10/28/00 54, Erin Melius vs. Fla. Southern, 10/15/01

Digs - 5 Game Match

- 39, Koreena Kaminski at FMU, 9/25/91
- 33, Sara Stroud vs. Tusculum, 10/29/93
- 33, Sara Stroud vs. Tusculum, 10/29/93
- 32, Melanie Methe vs. Tusculum, 10/29/93
- **30, Christina Flores at Francis Marion, 11/2/04** 29, Melanie Methe vs. USC Aiken, 10/30/93
- 29, Sara Stroud vs. USC Aiken, 10/30/93
- 28, Melanie Methe vs. USC Aiken, 11/6/93
- 27, Angie Michel vs. Tusculum, 10/29/93
- 27, Meike Behrensen vs. USCA, 10/24/97
- 26, Micah Roman vs. Western State, 8/25/00



AASU Team Match Records

Most Kills - 3 Game Match Most Kills - 4 Game Match Most Kills - 5 Game Match 68 vs. Colorado Christian, 9/6/03 89 vs. UNC Pembroke, 9/30/95 81 at Catawba, 10/19/01 64 vs. Harding, 9/20/02 79 vs. Augusta State, 11/14/92 78 vs. Francis Marion, 9/29/95 63 vs. Mars Hill, 9/10/99 77 vs. Francis Marion, 9/30/94 76 vs. USC Aiken, 11/6/93 61 vs. Saginaw Valley State, 9/1/00 77 at USC Upstate, 11/14/03 75 vs. SCAD, 11/3/93 76 vs. USC Upstate, 11/16/00 60 vs. USC Upstate, 10/17/99 75 at Francis Marion, 11/14/92 59 vs. SCAD, 9/28/99 74 vs. High Point 9/24/94 74 vs. Tusculum, 10/29/93 58 vs. Tusculum, 10/20/01 73 vs. Catawba, 9/14/02 74 vs. Florida Southern, 9/12/03 56 at North Florida, 11/10/99 73 vs. Augusta State, 11/15/02 73 vs. Western State, 8/25/00 56 at UNC Pembroke, 10/5/02 72 vs. Lander, 9/28/02 72 vs. USC Upstate, 10/25/03 71 at USC Upstate, 11/6/04 56 vs. Catawba, 9/13/03 70 vs. Bentley, 9/26/92 56 vs. USC Upstate, 10/8/04 70 vs. West Georgia, 9/18/99 Best Hitting % - 3 Game Match Best Hitting % - 4-Game Match Best Hitting % - 5 Game Match .581 (20-2/31) at Voorhees, 10/14/91 .448 (52-9/96) at Paine, 10/1/93 .344 (62-40/128) vs. PBAC, 10/16/92 .508 (37-6/61) at Voorhees, 9/14/92 .419 (70-13/136) vs. Bentley, 9/26/92 .309 (44-14/97) vs. SCAD, 9/21/94 .492 (41-10/63) vs. Augusta State, 9/25/93 .289 (75-25/173) vs. SCAD, 11/3/93 .389 (58-14/113) vs. Cal State Chico, 8/26/00 .288 (68-22/160) vs. Georgia Southern, 10/6/92 .253 (69-28/162) vs. New York Tech, 9/4/04 .486 (23-5/37) vs. Millsaps, 10/3/92 .363 (79-21/160) vs. Augusta State, 11/14/92 .464 (55-10/97) at Coker, 9/18/04 .321 (74-24/156) vs. High Point, 9/24/94 .247 (57-19/154) vs. USC Aiken, 10/9/92 .454 (50-10/88) vs. Rollins, 10/14/00 .318 (72-23/154) vs. Lander, 9/28/02 .452 (38-10/62) at Albany State, 9/28/93 .316 (76-21/174) vs. USC Upstate, 11/16/00 .246 (66-24/171) at Florida Southern, 10/15/01 .447 (48-10/85) vs. Augusta State, 10/30/04 .314 (58-15/137) vs. North Florida, 10/9/92 .241 (58-23/145) vs. UNC Pembroke, 11/10/92 .308 (68-19/159) at USC Upstate, 10/26/02 240 (71-25/192) at USC Upstate, 11/6/04 .446 (42-13/65) vs. Voorhees, 10/1/91 .426 (35-6/68) vs. Columbia, 10/30/94 .305 (56-16/131) vs. West Alabama, 9/17/99 .237 (58-21/156) vs. Alabama State, 10/1/93 Service Aces - 3 Game Match Service Aces - 4 Game Match Service Aces - 5 Game Match 20 at Savannah State, 9/23/91 21 vs. LaGrange, 10/25/91 18 vs. Paine, 9/23/91 20 vs. Savannah State, 9/4/99 17 vs. SCAD, 9/23/92 17 vs. SCAD, 10/9/91 18 vs. NC Central, 8/31/02 17 vs. Troy State, 9/26/92 16 vs. Presbyterian, 9/12/03 16 at Voorhees, 9/14/92 17 vs. Francis Marion, 10/5/01 15 vs. North Alabama, 9/22/95 16 vs. Savannah State, 10/23/92 16 vs. Valdosta State, 8/24/01 15 vs. USC Upstate, 9/30/95 16 vs. Milligan, 8/30/02 15 vs. Albany State, 10/1/93 15 vs. Angelo State, 9/1/01 15 at Paine, 10/1/93 14 vs. Palm Beach Atlantic, 10/16/92 16 vs. Pfeiffer, 8/30/02 16 vs. Georgia Southwestern, 9/4/02 15 vs. Augusta State, 11/12/94 14 vs. Palm Beach Atlantic, 9/16/93 16 vs. East Stroudsburg, 9/6/02 15 vs. Saint Leo, 9/8/01 12 vs. SCAD, 11/3/93 16 vs. Converse, 9/18/04 14 vs. Francis Marion, 11/12/94 12 vs. UNC Pembroke, 9/30/95 14 at UNC Pembroke, 10/19/95 12 vs. New York Tech, 9/4/04 14 at Augusta State, 10/1/04 Assists - 3 Game Match Assists - 4 Game Match Assists - 5 Game Match 65 vs. Colorado Christian, 9/6/03 76 vs. USC Upstate, 9/14/96 81 vs. UNC Pembroke, 9/30/95 62 vs. Mars Hill, 9/10/99 75 vs. Francis Marion, 9/30/94 71 vs. Western State, 8/25/00 59 vs. Saginaw Valley State, 9/1/00 74 at Catawba, 10/19/01 69 vs. Florida Southern, 9/12/03 58 vs. Harding, 9/20/02 69 at USC Upstate, 9/13/97 68 vs. Francis Marion, 9/29/95 54 at North Florida, 11/10/99 69 vs. Lander, 9/28/02 68 vs. USC Upstate, 10/25/03 54 vs. Fort Valley State, 8/24/01 69 vs. Augusta State, 11/15/02 66 vs. Florida Tech, 9/18/99 54 vs. USC Upstate, 10/8/04 69 at USC Upstate, 11/14/03 64 vs. North Florida, 10/25/00 68 vs. USC Upstate, 11/16/00 53 vs. USC Upstate, 10/17/99 64 at New York Tech, 9/4/04 53 vs. Catawba, 9/13/03 67 vs. Augusta State, 10/28/97 63 at USC Upstate, 11/6/04 53 at Coker, 9/18/04 67 vs. Florida Tech, 10/15/01 62 at Bryant, 9/7/02 62 at Francis Marion, 11/2/04 67 vs. Catawba, 9/14/02 Digs - 3 Game Match Digs - 4 Game Match Digs - 5 Game Match 91 vs. Colorado Christian, 9/6/03 123 vs. North Florida, 11/13/99 163 vs. Tusculum, 10/29/93 83 vs. Francis Marion, 11/14/92 136 vs. USC Aiken, 10/30/93 110 vs. North Alabama, 10/30/93 81 vs. Harding, 9/20/02 107 vs. Florida Tech, 10/15/01 116 at Francis Marion, 9/25/91 81 at Lander, 9/26/03 104 vs. Augusta State, 11/14/92 108 vs. UNC Pembroke, 9/30/95 81 at Lander, 11/5/04 102 vs. USC Upstate, 10/27/01 106 at Francis Marion, 11/14/92 106 vs. USC Aiken, 11/6/93 78 at Augusta State, 10/27/93 99 vs. Barry, 9/8/00 106 vs. Western State, 8/25/00 76 at Charleston Southern, 10/5/93 95 vs. Jacksonville State, 10/30/93

94 vs. AU-Rio Pedras, 10/14/00

92 vs. Arkansas Tech, 9/5/03

91 vs. North Florida, 10/9/92



75 vs. Saint Leo, 9/10/99

75 vs. UNC Pembroke, 10/6/01

69 at Christian Brothers, 9/5/03

69 vs. Saginaw Valley State, 9/1/00

106 vs. Angelo State, 9/1/01

103 vs. Francis Marion, 9/29/95

101 at Francis Marion, 11/2/04





All-Peach Belt Conference

1991	Koreena Kaminski
1992	Koreena Kaminski
	Sherrene Benedict
1993	Sherrene Benedict
1994	Nicole Smith
1996	Andrea Jany
1997	Meike Behrensen
	Sandra Gluchy
1999	Kris Bringewatt
	Lindsay Ehlers
	Colleen Fitzsimons
	Micah Roman
2000	Lindsay Ehlers
	Sarah Haynes
	Micah Roman
2001	Sofie Hakansson
	Sarah Haynes
	Erin Melius
2002	Sofie Hakansson
	Sarah Haynes
	Erin Melius
2003	Traci Knuth
	Darcey Krug
	Candice Modlinski
2004	Ashley Lavender
	Traci Knuth
	Darcey Krug


All-PBC Tournament Team

1992	Sherrene Benedict
1996	Andrea Jany
1999	Lindsay Ehlers
	Erin Melius
2000	Sarah Haynes
	Micah Roman
2001	Sofie Hakansson
	Erin Melius
2002	Alexia Piche-Hatch (MVP)
	Sofie Hakansson
2003	Shannon Tracey
2004	Christina Flores
	Candice Modlinski

Peach Belt Conference Awards PBC Player of the Year



2000



Kris Bringewatt 1999

PBC Coach of the Year

1997	Caroi Meegan
1999	Alan Segal
2000	Alan Segal (Co-Winner)

PBC Freshman of the Year

1996 Andrea Jany (Co-Winner) 1999 Lindsay Ehlers



Traci Knuth (left) and Darcey Krug (right) each earned All-Peach Belt Conference honors in 2004 for the second straight season.

PBC Player of the Week

1991	Koreena Kaminski (Sept. 29)
	Ellen Sipes (Oct. 13)
	Koreena Kaminski (Oct. 20)
	Christy Johansen (Oct. 27)
1992	Koreena Kaminski (Sept. 21)
	Sherrene Benedict (Oct. 5)
1993	Sherrene Benedict (Oct. 3 & 31)
1994	Nicole Smith (Sept. 7 & Oct. 11
1996	Andrea Jany (Sept. 17 & Oct. 1)
1997	Sandra Gluchy (Oct. 14)
1999	Lindsay Ehlers (Oct. 19)
2000	Sarah Haynes (Oct. 24)
2001	Sofie Hakansson (Oct. 16)
2002	Candice Modlinski (Oct. 29)
	Sarah Haynes (Sept. 10)
2003	Darcey Krug (Sept. 16)
	Christina Flores (Nov. 11)
2004	Traci Knuth
	(Sept. 20, Oct. 4 & Nov. 8)

PBC Specialist of the Week

2004 Christina Flores (Sept. 7)






AVCA All-South Region Awards



ESPN/CoSIDA Academic All-District III Volleyball Team





Daktronics All-South Region Volleyball Team


2001 Sarah Haynes2002 Erin MeliusSofie Hakansson











Traci Knuth 2003 Region Freshman of the Year

AVCA All-Region Honorable Mention

2003 Darcey Krug, Candice Modlinski

Other All-Tournament Honors

1992 Eckerd College Invitational 2001 Texas Woman's Labor Day Classic Koreena Kaminski, Sherrene Benedict Erin Melius 1993 Paine Invitational Catawba adidas Invitational Sherrene Benedict (MVP), Marcia Morgan Sarah Haynes (MVP) 1994 FMU Lady Patriot Festival 2002 Catawba adidas Invitational Sarah Havnes, Erin Melius Nicole Smith 1999 California (Pa.) Invitational **Bryant College Invitational** Erin Melius, Sarah Haynes (MVP) Erin Melius, Colleen Fitzsimons, Sarah Haynes Valdosta State Days Innvitational St. Edward's Hilltopper Classic Colleen Fitzsimons Erin Melius, Sofie Hakansson 2003 Nebraska-Omaha Classic Fayetteville State Invitational Kris Bringewatt (MVP), Colleen Fitzsimons Darcey Krug 2000 Mesa State Coca-Cola Invitational 2004 Quincy Invitational Christina Flores, Traci Knuth Kris Bringewatt, Colleen Fitzsimons GVSU/Amerihost Invitational Darcey Krug, Candice Modlinski LIU-C.W. Post Invitational Micah Roman 2001 AASU/Chatham Orthopaedics VB Classic Christina Flores



Sarah Haynes, Sofie Hakansson

All-Time Results



	1986 (2-22)		10/1	SCAD	W 3-0		1993 (17-19, 1-4 P		0/10	% at Florida Tech	L 3-0
9/19 9/20	UNC Asheville Radford	L 3-0 L 3-0	10/1	Jacksonville Georgia Southern	L 3-0 L 3-1	9/14	Flagler at North Florida	W 3-0 L 3-0	9/19 9/22	SCAD ! vs. North Alabama	L 3-1 L 3-2
10/4	at Campbell	L 2-0	10/2 10/3	at USC Aiken at Coker	L 3-0 L 2-0	9/16	Palm Beach Atlantic	L 3-2	9/23	! vs. Erskine ! at USC Aiken	W 3-1 L 3-0
10/7	North Carolina A&T Paine	L 2-0 L 2-0	10/4	North Greenville SCAD	L 2-0 L 3-1	9/18 9/23	at Emory West Georgia	W 3-2 W 3-0	9/25	! vs. Erskine at Fort Valley State	W 3-1 L 3-1
10/10	* at UNC Asheville * vs. Baptist	L 2-0 L 2-0		Savannah State	L 2-0	9/25	Georgia Southern Augusta	L 3-0 W 3-0	9/23	* Augusta	W 3-0
10/11	* vs. UNC Charlotte * vs. UNC Wilmington	L 2-0 L 2-0	10/8	at Savannah State Paine	W 2-0 L 2-1	9/28 9/30	at Albany State at USC Aiken	W 3-0 L 3-0	9/30	* Francis Marion * USC Aiken	W 3-2 L 1-3
10/13	Savannah State	W 3-0	10/9 10/10	USC Aiken Florida CC	L 3-0 L 3-0	10/1	* vs. Albany State	W 3-1		* USC Spartanburg * UNC Pembroke	L 2-3 L 2-3
	at Paine Augusta	L 2-0 L 3-0		1991 (15-13, 1-3 PL			* at Paine * vs. Alabama State	W 3-1 W 3-2	10/3 10/7	Flagler USC Aiken	W 3-1 L 3-0
10/17 10/18	Campbell Jacksonville	L 3-1 L 2-0	9/19	Charleston Southern	L 3-0	10/2	* vs. Benedict * vs. Alabama State	W 3-0 W 3-1	10/10	Francis Marion	L 3-1
10/20 10/22	Savannah State at Savannah State	W 3-0 L	9/20	SCAD Wesleyan	W 3-1 W 3-0	10/5 10/7	at Charleston Southern Savannah State	L 3-0 W 3-0	10/12 10/13	Florida Tech @ Savannah State	L 3-0 W 3-0
10/24 10/28	Savannah State Georgia Southern	L 2-1 L 3-0	9/23	Paine	W 3-2	10/12	at Mercer	L 3-0 L 3-1	10/14		W 3-0 L 3-0
10/28	% at Jacksonville	L 3-0	9/25	at Savannah State at Francis Marion	W 3-0 L 3-2		Florida A&M at Converse	L 3-1	10/16	@ Valdosta State at Augusta	L 3-1 L 3-0
11/1	% vs. Mississippi State % vs. Long Island	L 3-0 L 3-0	9/28 9/30	at Wesleyan Jacksonville	W 3-0 L 3-0	10/16 10/19	Charleston Southern	L 3-0 L 3-0	10/19 10/21	at UNC Pembroke	W 3-1 L 3-0
11/4	% vs. Fla. International at Georgia Southern	L 3-0 L 3-0	10/1	Georgia Southern Savannah State	L 3-2 W 3-0	10/22 10/23		L 3-1 L 3-0	10/21	at USC Spartanburg at SCAD	L 3-0
11/7	\$ Baptist IC Asheville Tournament	L 3-0		Voorhees	W 3-0	10/27 10/29	at Augusta % vs. Miss. Univ. Wmn	W 3-0	11/3	vs. Oglethorpe at Flagler	W 3-0 L 3-0
% - Ja	cksonville Tournament	o.m. =	10/4	USC Spartanburg at USC Aiken	L 3-1 L 3-0	10/29	% at West Georgia	W 3-1	11/4	^ vs. Tampa ^ vs. Rollins	L 3-0 L 3-0
\$ - R18	South Conference Tourn	ament	10/5 10/7	at Augusta at Emory	W 3-0 L 3-0	10/30		L 3-2 W 3-2	11/5 11/11	^ at North Florida \$ vs. UNC Pembroke	L 3-0 L 3-1
0/26	1987 (4-10)	1.2.0	10/9	Florida CC SCAD	L 3-1 W 3-2		% vs. Jacksonville State % vs. North Alabama	L 3-1 L 3-1	# - Lad	y Patriot Invitational (Fl	
9/26	Winthrop at Augusta	L 3-0 L 3-1	10/14 10/15	at Voorhees	W 3-0 L 3-2	11/2 11/3	at Georgia Southern SCAD	L 3-0 W 3-2	! - USC	rida Tech Invitational A Invitational	1)
9/29 9/30	Augusta at Georgia Southern	L 3-0 L 3-0	10/13	at Georgia Southern Augusta	W 3-1	11/5	\$ vs. Francis Marion	L 3-1	@ - Arr	C Round Robin (Savanna Instrong Invitational	in)
10/6	at Paine Jacksonville	L 3-1 L 3-0	10/25		W 3-0 W 3-0	11/6 * - Pa	\$ vs. USC Aiken ine Invitational	L 3-2	^ - Sout \$ - PBC	nstrong Invitational th Region Classic (Jacks Tournament (Spartanbu	onville) urg)
10/8	Georgia Southern at Savannah State	L 3-0 W 3-0	10/28	LaGrange at Coker	W 3-1 L 3-1	% - W \$ - PB	est Georgia Invitational C Tournament (Pembroke	, N.C.)		996 (15-16, 4-6 Pl	
10/8	Savannah State	W 2-0	10/30	Coker \$ at Augusta	L 3-0 W 3-0		1994 (18-14, 4-6 P	BC)	9/7	% vs. Oglethorpe	W 3-0
10/15	at Paine Sayannah State	L 2-0 W 2-1	11/9	\$ vs. USC Aiken	L 3-0	9/10	* vs. Presbyterian	L 3-0	9/8	% vs. Ga. Southwestern % at Valdosta State	n W 3-0 W 3-1
10/20 10/24	at Savannah State Benedict	L 2-1 L 2-1	\$ - PR	\$ vs. USC Spartanburg C Tournament (Augusta,	L 3-0		* vs. St. Andrews	L 3-1	9/11	at North Florida	L 3-0
		L 2-1	ΨΙΔ	C Tournament (Augusta,	Ga.)		* vs. USC Spartanburg	L 3-0			
	Savannah State	W 2-0		1992 (27-12, 2-3 PL		9/14 9/20	at Flagler		9/13 9/14	UNC Pembroke USC Spartanburg	W 3-0 W 3-1
	Savannah State 1988 (4-9)	W 2-0		1992 (27-12, 2-3 PL at Voorhees	B C) W 3-0	9/20 9/21	at Flagler Georgia Southern SCAD	L 3-0 W 3-0 L 3-0 W 3-2	9/13 9/14 9/17 9/18	UNC Pembroke USC Spartanburg at SCAD at USC Aiken	W 3-0 W 3-1 L 3-0 L 3-0
9/27	Savannah State 1988 (4-9) at Augusta		9/14 9/16	1992 (27-12, 2-3 PE at Voorhees Barber Scotia at Georgia Southern	W 3-0 W L 3-1	9/20	at Flagler Georgia Southern SCAD % vs. Wofford % at Francis Marion	L 3-0 W 3-0 L 3-0 W 3-2 W 3-1 W 3-0	9/13 9/14 9/17	UNC Pembroke USC Spartanburg at SCAD at USC Aiken at Augusta State ! Rollins	W 3-0 W 3-1 L 3-0 L 3-0 L 3-2 W 3-0
	Savannah State 1988 (4-9) at Augusta USC Aiken Jacksonville	L 3-0 L 2-0 L 3-0	9/14 9/16 9/17	1992 (27-12, 2-3 PE at Voorhees Barber Scotia	W 3-0 W	9/20 9/21 9/24	at Flagler Georgia Southern SCAD % vs. Wofford % at Francis Marion % vs. High Point % vs. UNC Pembroke	L 3-0 W 3-0 L 3-0 W 3-2 W 3-1 W 3-0 W 3-1 L 3-2	9/13 9/14 9/17 9/18 9/26	UNC Pembroke USC Spartanburg at SCAD at USC Aiken at Augusta State	W 3-0 W 3-1 L 3-0 L 3-0 L 3-2
9/27	Savannah State 1988 (4-9) at Augusta USC Aiken Jacksonville Savannah State at Georgia Southern	L 3-0 L 2-0 L 3-0 W 3-0 L 3-1	9/14 9/16	at Voorhees Barber Scotia at Georgia Southern Columbia at SCAD Converse	W 3-0 W L 3-1 W 3-0 W 3-0 L 3-1	9/20 9/21 9/24 9/25 9/27	at Flagler Georgia Southern SCAD % vs. Wofford % at Francis Marion % vs. High Point % vs. UNC Pembroke West Georgia at Georgia Southern	L 3-0 W 3-0 L 3-0 W 3-2 W 3-1 W 3-0 W 3-1 L 3-2 W 3-0 L 3-1	9/13 9/14 9/17 9/18 9/26 9/28 9/29 10/1	UNC Pembroke USC Spartanburg at SCAD at USC Aiken at Augusta State ! Rollins ! Elon ! Presbyterian Flagler	W 3-0 W 3-1 L 3-0 L 3-0 L 3-2 W 3-0 L 3-1 L 3-0 W 3-0
9/27 9/29	Savannah State 1988 (4-9) at Augusta USC Aiken Jacksonville Savannah State at Georgia Southern Paine Coker	L 3-0 L 2-0 L 3-0 W 3-0	9/14 9/16 9/17	at Voorhees Barber Scotia at Georgia Southern Columbia at SCAD Converse SCAD * vs. Saint Leo	W 3-0 W L 3-1 W 3-0 W 3-0 U 3-1 W 3-1 W 3-0	9/20 9/21 9/24 9/25	at Flagler Georgia Southern SCAD % vs. Wofford % at Francis Marion % vs. High Point % vs. UNC Pembroke West Georgia at Georgia Southern & vs. USC Aiken	L 3-0 W 3-0 L 3-0 W 3-2 W 3-1 W 3-0 W 3-1 L 3-2 W 3-0 L 3-1 W 3-1	9/13 9/14 9/17 9/18 9/26 9/28 9/29 10/1 10/4 10/5	UNC Pembroke USC Spartanburg at SCAD at USC Aiken at Augusta State ! Rollins ! Elon ! Presbyterian Flagler at UNC Pembroke at Francis Marion	W 3-0 W 3-1 L 3-0 L 3-0 L 3-2 W 3-0 L 3-1 L 3-0 W 3-0 W 3-0 L 3-2
9/27 9/29 10/4	Savannah State 1988 (4-9) at Augusta USC Aiken Jacksonville Savannah State at Georgia Southern Paine Coker at Benedict Savannah State	W 2-0 L 3-0 L 2-0 L 3-0 W 3-0 L 3-1 L 3-0 L W 3-0	9/14 9/16 9/17 9/23	at Voorhees Barber Scotia at Georgia Southern Columbia at SCAD Converse SCAD * vs. Saint Leo * vs. AlaHuntsville * vs. Troy State	W 3-0 W L 3-1 W 3-0 W 3-0 L 3-1 W 3-1 W 3-0 L 3-0 W 3-1	9/20 9/21 9/24 9/25 9/27	at Flagler Georgia Southern SCAD % vs. Wofford % at Francis Marion % vs. High Point % vs. UNC Pembroke West Georgia at Georgia Southern & vs. USC Aiken & vs. Francis Marion & vs. UNC Pembroke	L 3-0 W 3-0 L 3-0 W 3-2 W 3-1 W 3-0 W 3-1 L 3-2 W 3-0 L 3-1 W 3-1 L 3-1	9/13 9/14 9/17 9/18 9/26 9/28 9/29 10/1 10/4 10/5 10/8 10/12	UNC Pembroke USC Spartanburg at SCAD at USC Aiken at Augusta State ! Rollins ! Elon ! Presbyterian Flagler at UNC Pembroke at Francis Marion at Fort Valley State Albany State	W 3-0 W 3-1 L 3-0 L 3-0 L 3-2 W 3-0 L 3-1 L 3-0 W 3-0 W 3-0 W 3-0 W 3-0 W 3-0
9/27 9/29 10/4 10/7 10/10	Savannah State 1988 (4-9) at Augusta USC Aiken Jacksonville Savannah State at Georgia Southern Paine Coker at Benedict Savannah State Augusta	W 2-0 L 3-0 L 2-0 L 3-0 W 3-0 L 3-1 L 3-0 L W 3-0 L 3-0	9/14 9/16 9/17 9/23 9/25 9/26	at Voorhees Barber Scotia at Georgia Southern Columbia at SCAD Converse SCAD * vs. Saint Leo * vs. AlaHuntsville * vs. Troy State * vs. Bethune-Cookman * vs. Bentley	W 3-0 W 3-0 W 3-0 W 3-0 L 3-1 W 3-0 L 3-0 W 3-1 W 3-0 W 3-1	9/20 9/21 9/24 9/25 9/27 9/30 10/1	at Flagler Georgia Southern SCAD % vs. Wofford % at Francis Marion % vs. High Point % vs. UNC Pembroke West Georgia at Georgia Southern & vs. USC Aiken & vs. Francis Marion & vs. UNC Pembroke & vs. Augusta & at USC Spartanburg	L 3-0 W 3-0 L 3-0 W 3-2 W 3-1 W 3-0 W 3-1 L 3-2 W 3-0 L 3-1 W 3-1 L 3-1 L 3-1 L 3-0	9/13 9/14 9/17 9/18 9/26 9/28 9/29 10/1 10/4 10/5 10/8 10/12 10/15	UNC Pembroke USC Spartanburg at SCAD at USC Aiken at Augusta State ! Rollins ! Elon ! Presbyterian Flagler at UNC Pembroke at Francis Marion at Fort Valley State Albany State USC Aiken & Coker	W 3-0 W 3-1 L 3-0 L 3-0 L 3-2 W 3-0 W 3-0 W 3-0 W 3-0 U 3-2 W 3-0 W 3-0 W 3-0
9/27 9/29 10/4 10/7 10/10 10/12	Savannah State 1988 (4-9) at Augusta USC Aiken Jacksonville Savannah State at Georgia Southern Paine Coker at Benedict Savannah State Augusta at Savannah State Paine	L 3-0 L 2-0 L 3-0 W 3-0 L 3-1 L 3-0 L W 3-0 L 3-0 W 3-0	9/14 9/16 9/17 9/23 9/25	at Voorhees Barber Scotia at Georgia Southern Columbia at SCAD Converse SCAD * vs. Saint Leo * vs. AlaHuntsville * vs. Troy State * vs. Bethune-Cookman * vs. Bentley at Wesleyan	W 3-0 W 3-0 W 3-0 W 3-0 L 3-1 W 3-1 W 3-0 L 3-0 W 3-1 W 3-0 W 3-1 W 3-0	9/20 9/21 9/24 9/25 9/27 9/30 10/1	at Flagler Georgia Southern SCAD % vs. Wofford % at Francis Marion % vs. High Point % vs. UNC Pembroke West Georgia at Georgia Southern & vs. USC Aiken & vs. Francis Marion & vs. UNC Pembroke & vs. Augusta & at USC Spartanburg Mars Hill at West Georgia	L 3-0 W 3-0 L 3-0 W 3-2 W 3-1 W 3-0 W 3-1 L 3-1 W 3-0 L 3-1 W 3-0 W 3-0 W 3-0	9/13 9/14 9/17 9/18 9/26 9/28 9/29 10/1 10/4 10/5 10/8 10/12 10/15	UNC Pembroke USC Spartanburg at SCAD at USC Aiken at Augusta State ! Rollins ! Elon ! Presbyterian Flagler at UNC Pembroke at Francis Marion at Fort Valley State Albany State USC Aiken & Coker & USC Spartanburg	W 3-0 W 3-1 L 3-0 L 3-0 L 3-2 W 3-0 W 3-0 W 3-0 U 3-2 W 3-0 W 3-0 U 3-0
9/27 9/29 10/4 10/7 10/10 10/12	Savannah State 1988 (4-9) at Augusta USC Aiken Jacksonville Savannah State at Georgia Southern Paine Coker at Benedict Savannah State Augusta at Savannah State Paine Savannah State	L 3-0 L 2-0 L 3-0 W 3-0 L 3-1 L 3-0 L U W 3-0 U 3-0 W	9/14 9/16 9/17 9/23 9/25 9/26	at Voorhees Barber Scotia at Georgia Southern Columbia at SCAD Converse SCAD * vs. Saint Leo * vs. AlaHuntsville * vs. Bethune-Cookman * vs. Bentley at Wesleyan Lee at LaGrange	W 3-0 W L3-1 W 3-0 W 3-0 U 3-1 W 3-1 W 3-0 L 3-0 W 3-1 W 3-0 W 3-1 W 3-0 W 3-0 W 3-0 W 3-0	9/20 9/21 9/24 9/25 9/27 9/30 10/1	at Flagler Georgia Southern SCAD % vs. Wofford % at Francis Marion % vs. High Point % vs. UNC Pembroke West Georgia at Georgia Southern & vs. USC Aiken & vs. Francis Marion & vs. UNC Pembroke & vs. Francis Marion & vs. UNC Pembroke & vs. Augusta & at USC Spartanburg Mars Hill at West Georgia at USC Aiken USC Spartanburg	L 3-0 W 3-0 L 3-0 W 3-2 W 3-1 W 3-0 W 3-1 L 3-2 W 3-0 L 3-1 L 3-1 L 3-1 L 3-1 L 3-0 W 3-0 W 3-0 W 3-0	9/13 9/14 9/17 9/17 9/18 9/26 9/28 9/29 10/1 10/4 10/5 10/8 10/12 10/15 10/19 10/20	UNC Pembroke USC Spartanburg at SCAD at USC Aiken at Augusta State ! Rollins ! Elon ! Presbyterian Flagler at UNC Pembroke at Francis Marion at Fort Valley State Albany State USC Aiken & Coker & USC Spartanburg & Valdosta State SCAD	W 3-0 W 3-1 L 3-0 L 3-2 W 3-0 W 3-0 W 3-0 W 3-0 L 3-2 W 3-0 W 3-0 L 3-1
9/27 9/29 10/4 10/7 10/10 10/12 10/14	Savannah State 1988 (4-9) at Augusta USC Aiken Jacksonville Savannah State at Georgia Southern Paine Coker at Benedict Savannah State Augusta at Savannah State Paine Savannah State Paine Savannah State	L 3-0 L 2-0 L 3-0 W 3-0 L 3-1 L 3-0 L 3-0 W 3-0 W 3-0 W 3-1	9/14 9/16 9/17 9/23 9/25 9/26 10/2 10/3	at Voorhees Barber Scotia at Georgia Southern Columbia at SCAD Converse SCAD * vs. Saint Leo * vs. AlaHuntsville * vs. Troy State * vs. Bethune-Cookman * vs. Bethune-Mana * vs. Bethune-Gookman * vs. Bethune-Gookman * vs. Bethune-Cookman	W 3-0 W L 3-1 W 3-0 W 3-0 L 3-1 W 3-1 W 3-1 W 3-0 W 3-1 W 3-0 W 3-1 W 3-0 W 3-0 W 3-0 L 3-0	9/20 9/21 9/24 9/25 9/27 9/30 10/1 10/8 10/11 10/15 10/18	at Flagler Georgia Southern SCAD % vs. Wofford % at Francis Marion % vs. High Point % vs. UNC Pembroke West Georgia at Georgia Southern & vs. USC Aiken & vs. Francis Marion & vs. UNC Pembroke & vs. Augusta & at USC Spartanburg Mars Hill at West Georgia at USC Aiken USC Spartanburg at USC Spartanburg at USC Spartanburg at Francis Marion	L 3-0 W 3-0 L 3-0 W 3-2 W 3-1 W 3-0 W 3-1 L 3-1 W 3-0 L 3-1 L 3-1 W 3-0 W 3-0 W 3-0 W 3-0 W 3-1 L 3-1	9/13 9/14 9/17 9/18 9/26 9/28 9/29 10/1 10/4 10/5 10/12 10/15 10/19 10/20	UNC Pembroke USC Spartanburg at SCAD at USC Aiken at Augusta State ! Rollins ! Elon ! Presbyterian Flagler at UNC Pembroke at Francis Marion at Fort Valley State Albany State USC Aiken & Coker & USC Spartanburg & Valdosta State SCAD Francis Marion USC Spartanburg	W 3-0 W 3-1 L 3-0 L 3-2 W 3-0 L 3-1 L 3-0 W 3-0 W 3-0 W 3-0 U 3-2 L 3-1 L 3-2 L 3-2
9/27 9/29 10/4 10/7 10/10 10/12 10/14	Savannah State 1988 (4-9) at Augusta USC Aiken Jacksonville Savannah State at Georgia Southern Paine Coker at Benedict Savannah State Augusta at Savannah State Paine Savannah State Paine Savannah State Paine Savannah State	L 3-0 L 2-0 L 3-0 W 3-0 L 3-1 L 3-0 L 3-0 L 3-0 W 3-0 L 3-1	9/14 9/16 9/17 9/23 9/25 9/26 10/2 10/3	at Voorhees Barber Scotia at Georgia Southern Columbia at SCAD Converse SCAD * vs. Saint Leo * vs. AlaHuntsville * vs. Bethune-Cookman * vs. Bentley at Wesleyan Lee at LaGrange Millsaps Georgia Southern Augusta USC Aiken	W 3-0 W 1.3-1 W 3-0 W 3-0 W 3-0 L 3-1 W 3-0 L 3-0 W 3-1 W 3-0 W 3-1 W 3-0 W 3-0 W 3-0 W 3-0 W 3-0 L 3-2	9/20 9/21 9/24 9/25 9/27 9/30 10/1 10/8 10/11 10/15 10/18 10/21 10/26	at Flagler Georgia Southern SCAD % vs. Wofford % at Francis Marion % vs. High Point % vs. UNC Pembroke West Georgia at Georgia Southern & vs. USC Aiken & vs. Francis Marion & vs. UNC Pembroke & vs. Francis Marion & vs. UNC Pembroke & vs. Augusta & at USC Spartanburg Mars Hill at West Georgia at USC Aiken USC Spartanburg at Francis Marion Fort Valley State Augusta	L 3-0 W 3-0 L 3-0 W 3-2 W 3-1 W 3-0 W 3-1 L 3-2 W 3-0 L 3-1 L 3-1 L 3-0 W 3-0 W 3-0 W 3-0 W 3-0 W 3-1 L 3-1 W 3-0 W 3-1 U 3-1 W 3-0 W 3-1 U 3-0 W 3-0 W 3-1	9/13 9/14 9/17 9/18 9/26 9/28 9/29 10/1 10/4 10/5 10/8 10/12 10/15 10/19 10/20 10/23 10/26 10/29	UNC Pembroke USC Spartanburg at SCAD at USC Aiken at Augusta State ! Rollins ! Elon ! Presbyterian Flagler at UNC Pembroke at Francis Marion at Fort Valley State Albany State USC Aiken & Coker & USC Spartanburg & Valdosta State SCAD Francis Marion USC Spartanburg Augusta State at Flagler	W 3-0 W 3-1 L 3-0 L 3-2 W 3-0 L 3-1 L 3-0 W 3-0 W 3-0 W 3-0 L 3-2 L 3-0 W 3-0
9/27 9/29 10/4 10/7 10/10 10/12 10/14 9/26 9/30 10/2	Savannah State 1988 (4-9) at Augusta USC Aiken Jacksonville Savannah State at Georgia Southern Paine Coker at Benedict Savannah State Augusta at Savannah State Paine Savannah State 1989 (2-13) Georgia Southern Mercer at Augusta Anderson	L 2-0 L 3-0 L 2-0 L 3-0 W 3-0 L 3-1 L 3-0 W 3-0 W 3-0 W 2-0 L 2-0 L 2-0 L 2-0 L 2-0 L 2-0	9/14 9/16 9/17 9/23 9/25 9/26 10/2 10/3	at Voorhees Barber Scotia at Georgia Southern Columbia at SCAD Converse SCAD * vs. Saint Leo * vs. AlaHuntsville * vs. Troy State * vs. Bethune-Cookman * vs. Bentley at Wesleyan Lee at LaGrange Millsaps Georgia Southern Augusta	W 3-0 W L 3-1 W 3-0 W 3-0 L 3-1 W 3-1 W 3-0 W 3-1 W 3-0 W 3-1 W 3-0 W 3-0 W 3-0 W 3-0 L 3-2 L 3-2 L 3-1 W 3-0	9/20 9/21 9/24 9/25 9/27 9/30 10/1 10/8 10/11 10/15 10/18 10/21	at Flagler Georgia Southern SCAD % vs. Wofford % at Francis Marion % vs. High Point % vs. UNC Pembroke West Georgia at Georgia Southern & vs. USC Aiken & vs. Francis Marion & vs. UNC Pembroke & vs. Augusta & at USC Spartanburg Mars Hill at West Georgia at USC Aiken USC Spartanburg at USC Aiken USC Spartanburg at Francis Marion Fort Valley State Augusta UNC Pembroke Columbia	L 3-0 W 3-0 L 3-0 W 3-2 W 3-1 W 3-0 W 3-1 L 3-1 W 3-0 L 3-1 L 3-1 W 3-0 W 3-0 W 3-0 W 3-1 L 3-1 L 3-1 U 3-0 W 3-1 U 3-0 W 3-0 W 3-0 W 3-0 W 3-1 U 3-0 W 3-0 W 3-0 W 3-0 W 3-0 W 3-1 U 3-0 W 3-0 W 3-1 U 3-0 W 3-0 W 3-1 U 3-0 W 3-0	9/13 9/14 9/17 9/18 9/26 9/28 9/29 10/1 10/4 10/5 10/19 10/19 10/20 10/22 10/23 10/29	UNC Pembroke USC Spartanburg at SCAD at USC Aiken at Augusta State ! Rollins ! Elon ! Presbyterian Flagler at UNC Pembroke at Francis Marion at Fort Valley State Albany State USC Aiken & Coker & USC Spartanburg & Valdosta State SCAD Francis Marion USC Spartanburg Augusta State at Flagler * vs. Barry * vs. Florida Southern	W 3-0 W 3-1 L 3-0 L 3-2 W 3-0 L 3-1 L 3-0 W 3-0 W 3-0 W 3-0 W 3-0 L 3-0 W 3-0
9/27 9/29 10/4 10/7 10/10 10/12 10/14	Savannah State 1988 (4-9) at Augusta USC Aiken Jacksonville Savannah State at Georgia Southern Paine Coker at Benedict Savannah State Augusta at Savannah State Paine Savannah State 1989 (2-13) Georgia Southern Mercer at Augusta	W 2-0 L 3-0 L 2-0 L 3-0 W 3-0 L 3-1 L 3-0 W 3-0 L 3-0 W 2-0 L 2-0 L 2-0 L 2-0 L 2-0 L 2-0	9/14 9/16 9/17 9/23 9/25 9/26 10/2 10/3 10/6 10/7 10/9	at Voorhees Barber Scotia at Georgia Southern Columbia at SCAD Converse SCAD * vs. Saint Leo * vs. Saint Leo * vs. Bethune-Cookman * vs. Bethune-Cookman * vs. Bentley at Wesleyan Lee at LaGrange Millsaps Georgia Southern Augusta USC Aiken North Florida at Savannah State Francis Marion	W 3-0 W L 3-1 W 3-0 W 3-0 L 3-1 W 3-0 W 3-1 W 3-0 W 3-1 W 3-0 W 3-1 W 3-0 W 3-0 W 3-0 W 3-0 W 3-0 U 3-2 U 3-2 U 3-2	9/20 9/21 9/24 9/25 9/27 9/30 10/1 10/8 10/11 10/15 10/18 10/21 10/26 10/28 10/30 11/2	at Flagler Georgia Southern SCAD % vs. Wofford % at Francis Marion % vs. High Point % vs. UNC Pembroke West Georgia at Georgia Southern & vs. USC Aiken & vs. Francis Marion & vs. UNC Pembroke & vs. Francis Marion & vs. UNC Pembroke at USC Aiken USC Spartanburg Mars Hill at West Georgia at USC Aiken USC Spartanburg at Francis Marion Fort Valley State Augusta UNC Pembroke Columbia at SCAD at Newberry	L 3-0 W 3-0 L 3-0 W 3-2 W 3-1 W 3-0 W 3-0 L 3-1 W 3-0 L 3-1 L 3-1 L 3-1 L 3-0 W 3-0	9/13 9/14 9/17 9/18 9/26 9/28 9/29 10/1 10/4 10/5 10/8 10/15 10/19 10/20 10/22 10/23 10/26 10/29 11/1 11/9	UNC Pembroke USC Spartanburg at SCAD at USC Aiken at Augusta State ! Rollins ! Elon ! Presbyterian Flagler at UNC Pembroke at Francis Marion at Fort Valley State Albany State USC Aiken & Coker & USC Spartanburg & Valdosta State SCAD Francis Marion USC Spartanburg at Valdosta State SCAD Francis Marion USC Spartanburg Valdosta State SCAD Francis Marion USC Spartanburg Augusta State at Flagler * vs. Barry * vs. Florida Southern * at North Florida	W 3-0 W 3-1 L 3-0 L 3-2 W 3-0 L 3-1 L 3-0 W 3-0 W 3-0 U 3-0 W 3-0 L 3-0 W 3-0 L 3-1 L 3-2 L 3-0 U 3-0 L 3-0
9/27 9/29 10/4 10/7 10/10 10/12 10/14 9/26 9/30 10/2	Savannah State 1988 (4-9) at Augusta USC Aiken Jacksonville Savannah State at Georgia Southern Paine Coker at Benedict Savannah State Augusta at Savannah State Paine Savannah State 1989 (2-13) Georgia Southern Mercer at Augusta Anderson Paine at Savannah State Augusta Anderson Paine at Savannah State Augusta	W 2-0 L 3-0 L 2-0 L 3-0 W 3-0 L 3-1 L 3-0 W 3-0 L 3-0 W 3-0 L 3-0 W 1 L 2-0 L 2-0 L 2-0 L 2-0 L 2-1 L	9/14 9/16 9/17 9/23 9/25 9/26 10/2 10/3 10/6 10/7 10/9 10/12 10/14 10/16	at Voorhees Barber Scotia at Georgia Southern Columbia at SCAD Converse SCAD * vs. Saint Leo * vs. AlaHuntsville * vs. Troy State * vs. Bethune-Cookman * vs. Bethune-Cookman * vs. Bethune-Cookman Company Cookman * vs. Bethune-Cookman * vs.	W 3-0 W 1-3-1 W 3-0 W 3-0 L 3-1 W 3-1 W 3-1 W 3-0 W 3-1 W 3-0 W 3-0 W 3-0 W 3-0 L 3-2 W 3-0 W 3-	9/20 9/21 9/24 9/25 9/27 9/30 10/1 10/8 10/11 10/15 10/18 10/21 10/26 10/28 10/30	at Flagler Georgia Southern SCAD % vs. Wofford % at Francis Marion % vs. High Point % vs. UNC Pembroke West Georgia at Georgia Southern & vs. USC Aiken & vs. Francis Marion & vs. UNC Pembroke & vs. Francis Marion & vs. UNC Pembroke & vs. Augusta & at USC Spartanburg Mars Hill at West Georgia at USC Aiken USC Spartanburg at Francis Marion Fort Valley State Augusta UNC Pembroke Columbia at SCAD at Newberry \$ vs. Francis Marion \$ vs. USC Spartanburg	L 3-0 W 3-0 L 3-0 W 3-2 W 3-1 W 3-0 W 3-1 L 3-2 W 3-0 L 3-1 W 3-0 W 3-0 W 3-0 W 3-1 L 3-1 W 3-0 W 3-0 W 3-0 W 3-1 U 3-0 W 3-1	9/13 9/14 9/17 9/18 9/26 9/28 9/29 10/1 10/4 10/5 10/12 10/15 10/19 10/20 10/22 11/2 11/9 11/10 11/16	UNC Pembroke USC Spartanburg at SCAD at USC Aiken at Augusta State ! Rollins ! Elon ! Presbyterian Flagler at UNC Pembroke at Francis Marion at Fort Valley State Albany State USC Aiken & Coker & USC Spartanburg & Valdosta State SCAD Francis Marion USC Spartanburg Augusta State at Flagler * vs. Barry * vs. Florida Southern * at North Florida \$ Augusta State \$ Augusta State \$ Francis Marion	W 3-0 W 3-1 L 3-0 L 3-2 W 3-0 L 3-1 L 3-0 W 3-0 W 3-0 L 3-0 U 3-0 U 3-0 U 3-0 L 3-1 L 3-2 L 3-0 U 3-0 L 3-1 L 3-2 L 3-0 U 3-0 U 3-0 U 3-1 L 3-2 L 3-0 U 3-1 U 3-1 L 3-2 L 3-1 U 3-1
9/27 9/29 10/4 10/7 10/10 10/12 10/14 9/26 9/30 10/2 10/4	Savannah State 1988 (4-9) at Augusta USC Aiken Jacksonville Savannah State at Georgia Southern Paine Coker at Benedict Savannah State Augusta at Savannah State Paine Savannah State Paine Savannah State Paine Savannah State Augusta at Savannah State Augusta Anderson Paine at Savannah State Augusta Anderson Paine at Savannah State Augusta Lorent Savannah State Aug	L 2-0 L 3-0 L 3-0 W 3-0 L 3-1 L 3-0 W 3-0 L 3-0 W L W 3-1 L 2-0 L	9/14 9/16 9/17 9/23 9/25 9/26 10/2 10/3 10/6 10/7 10/9	at Voorhees Barber Scotia at Georgia Southern Columbia at SCAD Converse SCAD * vs. Saint Leo * vs. Saint Leo * vs. Saint Leo * vs. Bethune-Cookman * vs. Bethune-Cookman * vs. Bentley at Wesleyan Lee at LaGrange Millsaps Georgia Southern Augusta USC Aiken North Florida at Savannah State Francis Marion Palm Beach Atlantic Palm Beach Atlantic Palm Beach Atlantic Palm Beach CC Savannah State	W 3-0 W 3-0 W 3-0 W 3-0 L 3-1 W 3-0 W 3-1 W 3-0 W 3-1 W 3-0 W 3-1 W 3-0 W 3-0 W 3-0 W 3-0 W 3-2 W 3-2 W 3-2 W 3-0 W 3-2 W 3-0 W 3-2 W 3-0 W 3-0	9/20 9/21 9/24 9/25 9/27 9/30 10/1 10/8 10/11 10/15 10/18 10/21 10/26 10/28 10/30 11/2 11/12	at Flagler Georgia Southern SCAD % vs. Wofford % at Francis Marion % vs. High Point % vs. UNC Pembroke West Georgia at Georgia Southern & vs. USC Aiken & vs. Francis Marion & vs. UNC Pembroke & vs. Francis Marion & vs. UNC Pembroke & vs. Augusta & at USC Spartanburg Mars Hill at West Georgia at USC Aiken USC Spartanburg at Francis Marion Fort Valley State Augusta UNC Pembroke Columbia at SCAD at Newberry \$ vs. Francis Marion \$ vs. USC Spartanburg \$ vs. Augusta \$ vs. UNC Pembroke	L 3-0 W 3-0 L 3-0 W 3-2 W 3-1 W 3-0 W 3-0 L 3-1 W 3-1 L 3-1 L 3-1 L 3-0 W 3-0 W 3-0 W 3-0 W 3-0 W 3-0 W 3-0 W 3-1 L 3-1 W 3-1 U 3-1	9/13 9/14 9/17 9/18 9/26 9/28 9/29 10/1 10/5 10/8 10/12 10/15 10/19 10/20 10/23 10/26 10/29 11/1 11/9 11/16 % - All- ! - Tri-C	UNC Pembroke USC Spartanburg at SCAD at USC Aiken at Augusta State ! Rollins ! Elon ! Presbyterian Flagler at UNC Pembroke at Francis Marion at Fort Valley State Albany State USC Aiken & Coker & USC Spartanburg & Valdosta State SCAD Francis Marion USC Spartanburg at Flagler * vs. Barry * vs. Florida Southern * at North Florida \$ Augusta State \$ Francis Marion Georgia Invitational (Vaconf. Invitational (Savar	W 3-0 W 3-1 L 3-0 L 3-2 W 3-0 L 3-1 L 3-0 W 3-0 W 3-0 L 3-2 L 3-0 W 3-0 L 3-1 L 3-2 L 3-0 W 3-1 L 3-2 L 3-0 W 3-1 L 3-1 aldosta)
9/27 9/29 10/4 10/7 10/10 10/12 10/14 9/26 9/30 10/2 10/4 10/5 10/10 10/11	Savannah State 1988 (4-9) at Augusta USC Aiken Jacksonville Savannah State at Georgia Southern Paine Coker at Benedict Savannah State Augusta at Savannah State Paine Savannah State Paine Savannah State 1989 (2-13) Georgia Southern Mercer at Augusta Anderson Paine at Savannah State Augusta Jacksonville Emory at Georgia Southern at Baptist	W 2-0 L 3-0 L 2-0 L 3-0 W 3-0 L 3-1 L 3-0 W 3-0 L 3-0 W 1 W 3-1 L 2-0 L 3-0	9/14 9/16 9/17 9/23 9/25 9/26 10/2 10/3 10/6 10/7 10/9 10/12 10/14 10/16 10/20 10/23 10/24	at Voorhees Barber Scotia at Georgia Southern Columbia at SCAD Converse SCAD * vs. Saint Leo * vs. AlaHuntsville * vs. Troy State * vs. Bethune-Cookman * vs. Bentley at Wesleyan Lee at LaGrange Millsaps Georgia Southern Augusta USC Aiken North Florida at Savannah State Francis Marion Palm Beach Atlantic at Florida CC Savannah State Flagler Voorhees	W 3-0 W 1-3-1 W 3-0 W 3-0 L 3-1 W 3-1 W 3-0 W 3-1 W 3-0 W 3-1 W 3-0 W 3-0 W 3-0 W 3-0 L 3-2 L 3-2 L 3-1 W 3-0 L 3-2 W 3-0 U 3-0 W 3-0 U 3-0 W 3-0 U 3-0 W 3-0 U 3-0 W 3-0 W 3-0 U 3-0 W 3-	9/20 9/21 9/24 9/25 9/27 9/30 10/1 10/8 10/11 10/15 10/18 10/21 10/26 10/28 10/30 11/2 11/12 * - Ca	at Flagler Georgia Southern SCAD % vs. Wofford % at Francis Marion % vs. High Point % vs. UNC Pembroke West Georgia at Georgia Southern & vs. USC Aiken & vs. Francis Marion & vs. UNC Pembroke & vs. Augusta & at USC Spartanburg Mars Hill at West Georgia at USC Aiken USC Spartanburg at Francis Marion Fort Valley State Augusta UNC Pembroke Columbia at SCAD at Newberry \$ vs. Francis Marion \$ vs. USC Spartanburg \$ vs. Augusta \$ vs. UNC Pembroke tawba Classic	L 3-0 W 3-0 L 3-0 W 3-2 W 3-1 W 3-0 W 3-1 L 3-1 W 3-0 L 3-1 L 3-1 L 3-1 W 3-0 W 3-0 W 3-0 W 3-0 W 3-0 W 3-0 W 3-0 W 3-1 L 3-1	9/13 9/14 9/17 9/18 9/26 9/28 9/29 10/1 10/4 10/5 10/8 10/15 10/19 10/20 10/22 10/23 10/26 10/29 11/1 11/9 11/16 % - All: !- Tri-C & - Lac	UNC Pembroke USC Spartanburg at SCAD at USC Aiken at Augusta State ! Rollins ! Elon ! Presbyterian Flagler at UNC Pembroke at Francis Marion at Fort Valley State Albany State USC Aiken & Coker & USC Spartanburg & Valdosta State SCAD Francis Marion USC Spartanburg Augusta State at Flagler * vs. Barry * vs. Florida Southern * at North Florida \$ Augusta State \$ Francis Marion	W 3-0 W 3-1 L 3-0 L 3-2 W 3-0 L 3-1 L 3-0 W 3-0 W 3-0 L 3-0 W 3-0 L 3-0 W 3-0 L 3-0 U 3-0 L 3-0 U 3-0 L 3-0 L 3-0 L 3-0 L 3-0 U 3-0 L 3-0 U 3-1 L 3-0 U 3-1 L 3-0 U 3-1 U 3-0 U 3-0
9/27 9/29 10/4 10/7 10/10 10/12 10/14 9/26 9/30 10/2 10/4 10/5 10/10 10/11	Savannah State 1988 (4-9) at Augusta USC Aiken Jacksonville Savannah State at Georgia Southern Paine Coker at Benedict Savannah State Augusta at Savannah State Paine Savannah State Paine Savannah State Paine Savannah State Augusta Anderson Paine at Savannah State Light (2-13) Georgia Southern Mercer at Augusta Anderson Paine at Savannah State Augusta Jacksonville Emory at Georgia Southern at Baptist Coker Savannah State	W 2-0 L 3-0 L 2-0 L 3-0 W 3-0 L 3-1 L 3-0 L 3-0 W L 3-0 L 2-0 L 2	9/14 9/16 9/17 9/23 9/25 9/26 10/2 10/3 10/6 10/7 10/9 10/12 10/14 10/16 10/20 10/23 10/24	at Voorhees Barber Scotia at Georgia Southern Columbia at SCAD Converse SCAD * vs. Saint Leo * vs. AlaHuntsville * vs. Troy State * vs. Berthune-Cookman * vs. Bethune-Cookman	W 3-0 W 3-0 W 3-0 W 3-0 L 3-1 W 3-0 L 3-0 W 3-0 W 3-1 W 3-0 W 3-0 W 3-0 W 3-0 W 3-0 L 3-2 L 3-2 W 3-0 U 3-2 W 3-0 U 3-0 W 3-1 W 3-0	9/20 9/21 9/24 9/25 9/27 9/30 10/1 10/8 10/11 10/25 10/28 10/30 11/2 11/12 * - Ca % - Fi & - Pi	at Flagler Georgia Southern SCAD % vs. Wofford % at Francis Marion % vs. High Point % vs. UNC Pembroke West Georgia at Georgia Southern & vs. USC Aiken & vs. Francis Marion & vs. UNC Pembroke de vs. Francis Marion & vs. UNC Pembroke % vs. Augusta at USC Spartanburg Mars Hill at West Georgia at USC Aiken USC Spartanburg at Francis Marion Fort Valley State Augusta UNC Pembroke Columbia at SCAD at Newberry \$ vs. Francis Marion \$ vs. USC Spartanburg \$ vs. USC Spartanburg \$ vs. USC Spartanburg \$ vs. UNC Pembroke tawba Classic ancis Marion Invitational 3C Round Robin (Spartanl	L 3-0 W 3-0 L 3-0 W 3-2 W 3-1 W 3-0 W 3-1 L 3-2 W 3-0 L 3-1 W 3-0 L 3-1 L 3-1 L 3-1 L 3-1 L 3-0 W 3-0 W 3-0 W 3-0 W 3-0 W 3-0 W 3-1 L 3-0 W 3-0 W 3-1 L 3-0 L 3-1 U 3-0 U 3-1 U 3-0 U 3-1 U 3-0 U 3-0 U 3-1 U 3-0 U 3-0 U 3-1 U 3-0 U 3-0 U 3-0 U 3-1 U 3-0 U 3-0 U 3-1 U 3-0 U 3-1 U 3-1 U 3-1 U 3-1 U 3-1 U 3-1	9/13 9/14 9/17 9/18 9/26 9/28 9/29 10/1 10/4 10/5 10/12 10/15 10/19 10/20 10/22 10/23 10/26 10/29 11/1 11/10 11/16 % - All- !- Tri-C & - Lack * - South	UNC Pembroke USC Spartanburg at SCAD at USC Aiken at Augusta State ! Rollins ! Elon ! Presbyterian Flagler at UNC Pembroke at Francis Marion at Fort Valley State Albany State USC Aiken & Coker & USC Spartanburg & Valdosta State SCAD Francis Marion USC Spartanburg Augusta State at Flagler * vs. Barry * vs. Florida Southern * at North Florida \$ Augusta State \$ Francis Marion -Georgia Invitational (Savar ty Pirate Invitational (Savar ty Pirate Invitational (Savar ty Pirate Invitational (Savar th Region Classic (Jacks)	W 3-0 W 3-1 L 3-0 L 3-2 W 3-0 L 3-1 L 3-0 W 3-0 W 3-0 U 3-0 U 3-0 U 3-0 L 3-1 L 3-2 L 3-0 U 3-0 L 3-1 L 3-2 L 3-0 L 3-1 L 3-2 L 3-0 U 3-0
9/27 9/29 10/4 10/7 10/10 10/12 10/14 9/26 9/30 10/2 10/4 10/5 10/10 10/11	Savannah State 1988 (4-9) at Augusta USC Aiken Jacksonville Savannah State at Georgia Southern Paine Coker at Benedict Savannah State Augusta at Savannah State Paine Savannah State 1989 (2-13) Georgia Southern Mercer at Augusta Anderson Paine at Savannah State Augusta Anderson Paine at Savannah State Augusta Anderson Paine at Savannah State Augusta Jacksonville Emory at Georgia Southern at Baptist Coker Savannah State Alabama-Huntsville	L 3-0 L 2-0 L 3-0 W 3-0 L 3-1 L 3-0 W 3-0 W 2-1 L 2-0 L 2-0	9/14 9/16 9/17 9/23 9/25 9/26 10/2 10/3 10/6 10/7 10/9 10/12 10/14 10/16 10/20 10/23 10/24 10/27 10/30	at Voorhees Barber Scotia at Georgia Southern Columbia at SCAD Converse SCAD * vs. Saint Leo * vs. AlaHuntsville * vs. Troy State * vs. Bethune-Cookman * vs. Bentley at Wesleyan Lee at LaGrange Millsaps Georgia Southern Augusta USC Aiken North Florida at Savannah State Francis Marion Palm Beach Atlantic at Florida CC Savannah State Flagler Voorhees at Emory Augusta LaGrange	W 3-0 W 3-0 W 3-0 W 3-0 L 3-1 W 3-0 L 3-0 W 3-1 W 3-0 W 3-1 W 3-0 W 3-0 W 3-0 W 3-0 L 3-2 W 3-0 L 3-2 W 3-0 L 3-2 W 3-0 L 3-2 W 3-0 L 3-2 W 3-0 L 3-1 W 3-0 L 3-1 W 3-0 L 3-1 W 3-0 L 3-1 W 3-0 W 3-1 W 3-0 W 3-1 W 3-0 L 3-1 W 3-0 W 3-0 W 3-0 W 3-1 W 3-0 W 3-0	9/20 9/21 9/24 9/25 9/27 9/30 10/1 10/8 10/11 10/26 10/28 10/30 11/2 11/12 * - Ca % - Fr & - PB	at Flagler Georgia Southern SCAD % vs. Wofford % at Francis Marion % vs. High Point % vs. UNC Pembroke West Georgia at Georgia Southern & vs. USC Aiken & vs. Francis Marion & vs. UNC Pembroke & vs. Word Pembroke & vs. Word Pembroke & vs. Word Pembroke & vs. Augusta & at USC Spartanburg Mars Hill at West Georgia at USC Aiken USC Spartanburg at Francis Marion Fort Valley State Augusta UNC Pembroke Columbia at SCAD at Newberry \$ vs. Francis Marion \$ vs. USC Spartanburg \$ vs. Augusta \$ vs. UNC Pembroke tawba Classic ancis Marion Invitational BC Round Robin (Spartanl) C Tournament (Aiken, S.6	L 3-0 W 3-0 L 3-0 W 3-2 W 3-1 W 3-0 W 3-1 L 3-2 W 3-0 L 3-1 W 3-0 L 3-1 L 3-1 L 3-1 L 3-1 L 3-0 W 3-0 W 3-0 W 3-0 W 3-0 W 3-0 W 3-1 L 3-0 L 3-1 U 3-0	9/13 9/14 9/17 9/18 9/26 9/28 9/29 10/1 10/4 10/5 10/15 10/19 10/20 10/22 10/23 10/26 10/29 11/1 11/19 11/16 % - All- !- Tri-C & - Lac * - Sout	UNC Pembroke USC Spartanburg at SCAD at USC Aiken at Augusta State ! Rollins ! Elon ! Presbyterian Flagler at UNC Pembroke at Francis Marion at Fort Valley State Albany State USC Aiken & Coker & USC Spartanburg & Valdosta State SCAD Francis Marion USC Spartanburg at Flagler * vs. Barry * vs. Florida Southern * at North Florida \$ Augusta State at Flagler * tvs. Barry is a Kouthern * Trancis Marion USC Spartanburg Augusta State at Flagler * Jerick Spartanburg Augusta State at Flagler * to Spartanburg Augusta State \$ Francis Marion Georgia Invitational (Vaconf. Invitational (Savardy Pirate In	W 3-0 W 3-1 L 3-0 L 3-2 W 3-0 E 3-1 L 3-0 W 3-0 W 3-0 L 3-2 L 3-0 W 3-0 L 3-0 L 3-0 L 3-1 L 3-0 L 3-0 L 3-1 L 3-0 L 3-1 A-0 L 3-1 A-0 L 3-1 A-0 L 3-1 A-0 L 3-0 L 3-0 B
9/27 9/29 10/4 10/7 10/10 10/12 10/14 9/26 9/30 10/2 10/4 10/5 10/10 10/11	Savannah State 1988 (4-9) at Augusta USC Aiken Jacksonville Savannah State at Georgia Southern Paine Coker at Benedict Savannah State Augusta at Savannah State Paine Savannah State Paine Savannah State 1989 (2-13) Georgia Southern Mercer at Augusta Anderson Paine at Savannah State Augusta Jacksonville Emory at Georgia Southern at Baptist Coker Savannah State Alabama-Huntsville Georgia Southern	W 2-0 L 3-0 L 2-0 L 3-0 W 3-0 L 3-1 L 3-0 W L 3-0 W 3-1 L 2-0 L 2	9/14 9/16 9/17 9/23 9/25 9/26 10/2 10/3 10/6 10/7 10/9 10/12 10/14 10/16 10/20 10/23 10/24 10/27 10/30 10/31 11/3	at Voorhees Barber Scotia at Georgia Southern Columbia at SCAD Converse SCAD * vs. Saint Leo * vs. Saint Leo * vs. Saint Leo * vs. Bethune-Cookman * vs. Bethune-Cookman * vs. Bentley at Wesleyan Lee at LaGrange Millsaps Georgia Southern Augusta USC Aiken North Florida at Savannah State Francis Marion Palm Beach Atlantic Palm Beach Atlantic at Florida CC Savannah State Flagler Voorhees at Emory Augusta LaGrange USC Spartanburg Florida CC	W 3-0 W 3-0 W 3-0 W 3-0 L 3-1 W 3-0 W 3-1 W 3-0 W 3-1 W 3-0 W 3-1 W 3-0 W 3-0 W 3-0 W 3-0 W 3-0 W 3-0 W 3-0 W 3-0 W 3-1 W 3-0 W 3-1 W 3-1 W 3-1 W 3-1 W 3-0 W 3-0	9/20 9/21 9/24 9/25 9/27 9/30 10/1 10/8 10/11 10/15 10/18 10/21 11/2 11/12 * - Ca % - Fr & - PB \$ - PB	at Flagler Georgia Southern SCAD % vs. Wofford % at Francis Marion % vs. High Point % vs. UNC Pembroke West Georgia at Georgia Southern & vs. USC Aiken & vs. Francis Marion & vs. UNC Pembroke & vs. Augusta & at USC Spartanburg Mars Hill at West Georgia at USC Aiken USC Spartanburg at Francis Marion Fort Valley State Augusta UNC Pembroke Columbia at SCAD at Newberry \$ vs. Francis Marion \$ vs. USC Spartanburg \$ vs. USC Spartanburg at SCAD at Newberry \$ vs. Francis Marion \$ vs. USC Spartanburg \$ vs. USC	L 3-0 W 3-0 L 3-0 W 3-2 W 3-1 W 3-0 W 3-1 L 3-2 W 3-0 L 3-1 L 3-1 L 3-1 L 3-1 L 3-1 L 3-1 L 3-0 W 3-0 W 3-0 W 3-0 W 3-0 W 3-1 L 3-1 W 3-0 W 3-0 W 3-0 B 3-0 W 3-0 B 3-0	9/13 9/14 9/17 9/18 9/26 9/28 9/29 10/1 10/4 10/5 10/12 10/15 10/19 10/20 10/22 10/23 10/26 10/29 11/1 11/10 11/16 % - All- !- Tri-C & - Lack * - South	UNC Pembroke USC Spartanburg at SCAD at USC Aiken at Augusta State ! Rollins ! Elon ! Presbyterian Flagler at UNC Pembroke at Francis Marion at Fort Valley State Albany State USC Aiken & Coker & USC Spartanburg & Valdosta State SCAD Francis Marion USC Spartanburg Augusta State at Flagler * vs. Barry * vs. Florida Southern * at North Florida \$ Augusta State at Francis Marion USC Spartanburg Augusta State at Flagler * vs. Florida Southern * at North Florida \$ Augusta State \$ Francis Marion Georgia Invitational (Savar by Pirate Invitational (Savar)	W 3-0 W 3-1 L 3-0 L 3-2 W 3-0 L 3-1 L 3-0 W 3-0 W 3-0 L 3-0 W 3-0 L 3-0 W 3-0 L 3-0 W 3-0 L 3-0 L 3-0 L 3-0 L 3-0 L 3-0 L 3-0 W 3-0
9/27 9/29 10/4 10/7 10/10 10/12 10/14 9/26 9/30 10/2 10/4 10/5 10/10 10/11 10/13 10/20	Savannah State 1988 (4-9) at Augusta USC Aiken Jacksonville Savannah State at Georgia Southern Paine Coker at Benedict Savannah State Augusta at Savannah State Paine Savannah State Paine Savannah State 1989 (2-13) Georgia Southern Mercer at Augusta Anderson Paine at Savannah State Augusta Jacksonville Emory at Georgia Southern at Baptist Coker Savannah State Alabama-Huntsville Georgia Southern	L 2-0 L 3-0 L 3-0 L 3-1 L 3-0 L 3-1 L 3-0 W L 3-0 L 2-0 L 3-0 L 3-1 L 3-0 L 3-1 L 3-	9/14 9/16 9/17 9/23 9/25 9/26 10/2 10/3 10/6 10/7 10/9 10/12 10/14 10/16 10/20 10/23 10/24 10/27 10/30 10/31 11/3 11/7	at Voorhees Barber Scotia at Georgia Southern Columbia at SCAD Converse SCAD * vs. Saint Leo * vs. AlaHuntsville * vs. Troy State * vs. Bethune-Cookman * vs. Bentley at Wesleyan Lee at LaGrange Millsaps Georgia Southern Augusta USC Aiken North Florida at Savannah State Francis Marion Palm Beach Atlantic at Florida CC Savannah State Flagler Voorhees at Emory Augusta LaGrange USC Spartanburg Florida CC at Charleston Southern East Carolina	W 3-0 W 3-0 W 3-0 W 3-0 L 3-1 W 3-0 L 3-0 W 3-1 W 3-0 W 3-1 W 3-0 W 3-0 W 3-0 W 3-0 W 3-0 L 3-2 L 3-2 L 3-1 W 3-0 L 3-2 W 3-0 L 3-2 L 3-1 W 3-0 L 3-2 L 3-1 W 3-0 L 3-2 L 3-1 L 3-0 L 3-2 L 3-1 L 3-0 L 3-1 L 3-0 L 3-0 L 3-1 L 3-0 L 3-1 L 3-0 L 3-1 L 3-0 L 3-1 L 3-0 L 3-1 L 3-0 L 3-0 L 3-1 L 3-1 L 3-0 L 3-1 L 3-0 L 3-0 L 3-1 L 3-0 L 3-1 L 3-0 L 3-1 L 3-0 L 3-1 L 3-1 L 3-0 L 3-1 L 3-1 L 3-0 L 3-1 L 3-1	9/20 9/21 9/24 9/25 9/27 9/30 10/1 10/8 10/11 10/25 10/28 10/20 11/2 11/12 * - Ca % - Fr & - PB	at Flagler Georgia Southern SCAD % vs. Wofford % at Francis Marion % vs. High Point % vs. UNC Pembroke West Georgia Southern & vs. UNC Pembroke west Georgia Southern & vs. UNC Pembroke & vs. Francis Marion & vs. UNC Pembroke & vs. Francis Marion & vs. UNC Pembroke & vs. Augusta & at USC Spartanburg Mars Hill at West Georgia at USC Ajken USC Spartanburg at Francis Marion Fort Valley State Augusta UNC Pembroke Columbia at SCAD at Newberry \$ vs. Francis Marion \$ vs. USC Spartanburg \$ vs. UNC Pembroke tawba Classic rancis Marion Invitational BC Round Robin (Spartanl C Tournament (Aiken, S.C. 1995 (12-27, 3-7 P) # vs. North Alabama # vs. Carson-Newman	L 3-0 W 3-0 L 3-0 W 3-2 W 3-1 W 3-0 W 3-1 L 3-2 W 3-0 L 3-1 W 3-0 L 3-1 L 3-1 L 3-1 L 3-1 L 3-0 W 3-0 W 3-0 W 3-0 W 3-0 W 3-0 W 3-1 L 3-0 L 3-1 L 3-1 L 3-0	9/13 9/14 9/17 9/18 9/26 9/28 9/29 10/1 10/4 10/5 10/12 10/15 10/19 10/20 10/22 10/23 10/26 10/29 11/1 11/19 11/10 11/16 % - All: - Tri-C & - Lad: * - Sout \$ - PBC	UNC Pembroke USC Spartanburg at SCAD at USC Aiken at Augusta State ! Rollins ! Elon ! Presbyterian Flagler at UNC Pembroke at Francis Marion at Fort Valley State Albany State USC Aiken & Coker & USC Spartanburg & Valdosta State SCAD Francis Marion USC Spartanburg Augusta State at Flagler * vs. Barry * vs. Florida Southern * at North Florida \$ Augusta State s Francis Marion USC Spartanburg Augusta State at Flagler * vs. Barry * vs. Florida Southern * at North Florida \$ Augusta State s Francis Marion Georgia Invitational (Vaconf. Invitational (Savardy Pirate Invitational Pira	W 3-0 W 3-1 L 3-0 L 3-2 W 3-0 L 3-1 L 3-0 W 3-0 W 3-0 L 3-2 L 3-0 W 3-0 L 3-1 L 3-2 L 3-0 W 3-0 L 3-1 aldosta) mah) wannah) wannah) wannah) wandayanah
9/27 9/29 10/4 10/7 10/10 10/12 10/14 9/26 9/30 10/2 10/4 10/5 10/10 10/11 10/13 10/20	Savannah State 1988 (4-9) at Augusta USC Aiken Jacksonville Savannah State at Georgia Southern Paine Coker at Benedict Savannah State Augusta at Savannah State Paine Savannah State Paine Savannah State 1989 (2-13) Georgia Southern Mercer at Augusta Anderson Paine at Savannah State Augusta Jacksonville Emory at Georgia Southern at Baptist Coker Savannah State Alabama-Huntsville Georgia Southern 1990 (4-14) at Georgia Southern USC Spartanburg	L 2-0 L 2-0 L 3-0 L 3-1 L 3-0 L 3-1 L 3-0 L 3-0 L 2-0 L 2-0	9/14 9/16 9/17 9/23 9/25 9/26 10/2 10/3 10/6 10/7 10/9 10/12 10/14 10/16 10/20 10/23 10/24 10/27 10/30 11/3 11/3 11/10 11/14	at Voorhees Barber Scotia at Georgia Southern Columbia at SCAD Converse SCAD * vs. Saint Leo * vs. Saint Leo * vs. Saint Leo * vs. Bethune-Cookman * vs. Bethune-Cookman * vs. Bentley at Wesleyan Lee at LaGrange Millsaps Georgia Southern Augusta USC Aiken North Florida at Savannah State Francis Marion Palm Beach Atlantic Palm Beach Atlantic Palm Beach Atlantic Palm Beach Atlantic at Florida CC Savannah State Flagler Voorhees at Emory Augusta LaGrange USC Spartanburg Florida CC at Charleston Southern East Carolina UNC Pembroke \$ at Francis Marion	W 3-0 W 3-0 W 3-0 W 3-0 L 3-1 W 3-0 L 3-0 W 3-1 W 3-0 W 3-1 W 3-0 W 3-0 L 3-2 W 3-0 L 3-2 W 3-0 L 3-2 L 3-1 W 3-0 L 3-2 L 3-1 W 3-0 L 3-2 L 3-1 W 3-0 L 3-2 L 3-1 W 3-0 L 3-2 L 3-1 L 3-2 L 3-1 W 3-0 L 3-2 L 3-1 L 3-1 L 3-2 L 3-1 L 3-2 L 3-1 L 3-1 L 3-2 L 3-1 L 3-1 L 3-2 L 3-1 L 3-1 L 3-1 L 3-2 L 3-1 L 3-2 L 3-1 L 3-2 L 3-1	9/20 9/21 9/24 9/25 9/27 9/30 10/1 10/8 10/11 10/15 10/28 10/30 11/2 11/12 * - Ca % - Fr & - PI \$ - PB	at Flagler Georgia Southern SCAD % vs. Wofford % at Francis Marion % vs. High Point % vs. UNC Pembroke West Georgia at Georgia Southern & vs. USC Aiken & vs. Francis Marion & vs. UNC Pembroke & vs. Augusta & at USC Spartanburg Mars Hill at West Georgia at USC Aiken USC Spartanburg Mars Hill at West Georgia at USC Aiken USC Spartanburg at Francis Marion Fort Valley State Augusta UNC Pembroke Columbia at SCAD at Newberry \$ vs. Francis Marion \$ vs. USC Spartanburg \$ vs. Augusta \$ vs. UNC Pembroke Columbia at SCAD at Newberry \$ vs. Francis Marion \$ vs. USC Spartanburg \$ vs. Augusta \$ vs. UNC Pembroke tawba Classic tancis Marion Invitational BC Round Robin (Spartanl GC Tournament (Aiken, S.C. 1995 (12-27, 3-7 P) # vs. North Alabama # vs. Carson-Newman # vs. Anderson # vs. Lenoir-Rhyne	L 3-0 W 3-0 L 3-0 W 3-2 W 3-1 W 3-0 W 3-1 L 3-2 W 3-0 L 3-1 W 3-0 L 3-1 L 3-1 L 3-1 L 3-1 L 3-0 W 3-0 W 3-0 W 3-0 W 3-1 L 3-0 W 3-0 W 3-1 L 3-0 W 3-0	9/13 9/14 9/17 9/18 9/26 9/28 9/29 10/1 10/4 10/5 10/15 10/19 10/20 10/22 10/23 10/26 10/29 11/1 11/10 11/16 % - All: - Tri-C & - Lac * - Sout \$ - PBC	UNC Pembroke USC Spartanburg at SCAD at USC Aiken at Augusta State ! Rollins ! Elon ! Presbyterian Flagler at UNC Pembroke at Francis Marion at Fort Valley State Albany State USC Aiken & Coker & USC Spartanburg & Valdosta State SCAD Francis Marion USC Spartanburg Augusta State at Flagler * vs. Barry * vs. Florida Southern * at North Florida \$ Augusta State \$ Francis Marion USC Spartanburg Augusta State at Flagler * vs. Florida Southern * at North Florida Sugusta State \$ Tournament (Savarust) Tournament (Savarust) Sugusta State * Francis Marion Georgia Invitational (Valont) Tournament (Savarust) Sugusta State * Savannah State * vs. Ga. Southwestern * vs. Ga. Southwestern * vs. Brenau * at Valdosta State at Flagler	W 3-0 W 3-1 L 3-0 L 3-2 W 3-0 L 3-1 L 3-0 W 3-0 W 3-0 L 3-2 L 3-0 W 3-0 L 3-2 L 3-0 C 3-1 aldosta) mixahn bionville) L, Ga.)
9/27 9/29 10/4 10/7 10/10 10/12 10/14 10/2 10/4 10/5 10/10 10/11 10/13 10/20	Savannah State 1988 (4-9) at Augusta USC Aiken Jacksonville Savannah State at Georgia Southern Paine Coker at Benedict Savannah State Augusta at Savannah State Paine Savannah State Paine Savannah State 1989 (2-13) Georgia Southern Mercer at Augusta Anderson Paine at Savannah State Augusta Jacksonville Emory at Georgia Southern at Baptist Coker Savannah State Alabama-Huntsville Georgia Southern 1990 (4-14) at Georgia Southern USC Spartanburg Coker Savannah State	W 2-0 L 3-0 L 2-0 L 3-0 W 3-0 L 3-1 L 3-0 W 3-0 L 3-0 W 3-1 L 2-0 L 3-0 L 3-0 L 3-0 L 3-0 L 3-0 W 3-0 W 3-0	9/14 9/16 9/17 9/23 9/25 9/26 10/2 10/3 10/6 10/7 10/9 10/12 10/14 10/16 10/20 10/23 10/24 10/27 10/30 10/31 11/3 11/7 11/10 11/14	at Voorhees Barber Scotia at Georgia Southern Columbia at SCAD Converse SCAD * vs. Saint Leo * vs. AlaHuntsville * vs. Troy State * vs. Bethune-Cookman * vs. Bentley at Wesleyan Lee at LaGrange Millsaps Georgia Southern Augusta USC Aiken North Florida at Savannah State Francis Marion Palm Beach Atlantic at Florida CC Savannah State Flagler Voorhees at Emory Augusta LaGrange USC Spartanburg Florida CC at Charleston Southern East Carolina UNC Pembroke \$ at Francis Marion \$ vs. Augusta \$ usc. Augusta \$ usc. Spartanburg Florida CC \$ at Charleston Southern East Carolina UNC Pembroke \$ at Francis Marion \$ vs. Augusta \$ at Francis Marion	W 3-0 W 3-0 W 3-0 W 3-0 L 3-1 W 3-0 W 3-1 W 3-0 W 3-0 U 3-2 U 3-2 U 3-1 W 3-0 U 3-1 U 3-1 U 3-0 U 3-1 U 3-0 U 3-1 U 3-1 U 3-0 U 3-1 U 3-0 U 3-1 U 3-0 U 3-1 U 3-0 U 3-1 U 3-0 U 3-0 U 3-1 U 3-1 U 3-0 U 3-1 U 3-1	9/20 9/21 9/24 9/25 9/27 9/30 10/1 10/8 10/11 10/25 10/28 10/20 11/2 11/12 * - Ca % - Fr & - PB	at Flagler Georgia Southern SCAD % vs. Wofford % at Francis Marion % vs. High Point % vs. UNC Pembroke West Georgia Southern & vs. UNC Aiken & vs. Francis Marion & vs. UNC Pembroke & vs. Francis Marion & vs. UNC Pembroke & vs. Augusta & at USC Spartanburg Mars Hill at West Georgia at USC Aiken USC Spartanburg at Francis Marion Fort Valley State Augusta UNC Pembroke Columbia at SCAD at Newberry \$ vs. Francis Marion \$ vs. UNC Pembroke Columbia at SCAD at Newberry \$ vs. Francis Marion \$ vs. UNC Pembroke Columbia at SCAD at Newberry \$ vs. Francis Marion \$ vs. UNC Pembroke tawba Classic ancis Marion Invitational BC Round Robin (Spartanl C Tournament (Aiken, S.6) # vs. North Alabama # vs. Carson-Newman # vs. Anderson # vs. Lenoir-Rhyne at North Florida % vs. Valdosta State	L 3-0 W 3-0 L 3-0 W 3-2 W 3-1 W 3-0 W 3-1 L 3-2 W 3-0 L 3-1 L 3-1 L 3-1 L 3-1 L 3-1 L 3-0 W 3-0 C 3-1 L 3-1 C 3-1	9/13 9/14 9/17 9/18 9/26 9/28 9/29 10/1 10/4 10/5 10/8 10/15 10/19 10/20 10/22 10/23 10/26 10/29 11/1 11/10 11/16 % - All- !- Tri-C & - Lac * - Sout \$ - PBC 9/10 9/13 9/16	UNC Pembroke USC Spartanburg at SCAD at USC Aiken at Augusta State ! Rollins ! Elon ! Presbyterian Flagler at UNC Pembroke at Francis Marion at Fort Valley State Albany State USC Aiken & Coker & USC Spartanburg & Valdosta State SCAD Francis Marion USC Spartanburg * Vs. Barry * vs. Florida Southern * at North Florida \$ Augusta State at Flagler * tvs. Barry * vs. Florida Southern * at North Florida \$ Augusta State at Flagler * prirate Invitational (Savariy Pirate Invitational Pirate	W 3-0 W 3-1 L 3-0 L 3-2 W 3-0 L 3-1 L 3-0 W 3-0 W 3-0 L 3-0 W 3-0 L 3-1 L 3-2 L 3-0 W 3-0 L 3-1 M 3-0 L 3-1 M 3-0 E 3-1 M 3-0 W 3-0 E 3-1 M 3-0 M 3-1 M 3-1
9/27 9/29 10/4 10/7 10/10 10/12 10/14 9/26 9/30 10/2 10/4 10/5 10/10 10/11 10/13 10/20	Savannah State 1988 (4-9) at Augusta USC Aiken Jacksonville Savannah State at Georgia Southern Paine Coker at Benedict Savannah State Augusta at Savannah State Paine Savannah State 1989 (2-13) Georgia Southern Mercer at Augusta Anderson Paine at Savannah State Augusta Anderson Paine at Savannah State Augusta Anderson Paine at Georgia Southern at Baptist Coker Savannah State Alabama-Huntsville Georgia Southern 1990 (4-14) at Georgia Southern USC Spartanburg Coker	W 2-0 L 3-0 L 2-0 L 3-0 W 3-0 L 3-1 L 3-0 L 3-0 W 3-1 L 2-0 L 3-0 L 3-0 L 3-0 L 3-0 L 3-0 W 3-0 W 3-0	9/14 9/16 9/17 9/23 9/25 9/26 10/2 10/3 10/6 10/7 10/9 10/12 10/14 10/16 10/20 10/23 10/24 10/27 10/30 11/3 11/7 11/10 11/14 * - Ecl	at Voorhees Barber Scotia at Georgia Southern Columbia at SCAD Converse SCAD * vs. Saint Leo * vs. AlaHuntsville * vs. Troy State * vs. Berthune-Cookman * vs. Berthune-Cookman * vs. Bethune-Cookman * vs. Bethune-Mugusta Lee at LaGrange Millsaps Georgia Southern Augusta USC Aiken North Florida at Savannah State Francis Marion Palm Beach Atlantic Palm Beach Atlantic at Florida CC Savannah State Flagler Voorhees at Emory Augusta LaGrange USC Spartanburg Florida CC at Charleston Southern East Carolina UNC Pembroke \$ at Francis Marion \$ vs. Augusta	W 3-0 W 3-0 W 3-0 W 3-0 L 3-1 W 3-0 L 3-0 W 3-1 W 3-0 W 3-1 W 3-0 W 3-0 L 3-2 L 3-1 W 3-0 W 3-0 L 3-2 L 3-1 W 3-0 L 3-2 L 3-1 W 3-0 L 3-2 L 3-1 L 3-2 L 3-0 W 3-1 L 3-2 L 3-0 W 3-1 L 3-2 L 3-0 W 3-1 L 3-0 W 3-1 L 3-2 L 3-0 W 3-1 L 3-2 L 3-0 W 3-1 L 3-2 L 3-1 L 3-0 W 3-1 L 3-2 L 3-0 W 3-1 L 3-2 L 3-1 L 3-0 W 3-1 L 3-2 L 3-1 W 3-0 W 3-1 L 3-2 L 3-1 W 3-0 W 3-1 L 3-2 L 3-1 L 3-2 L 3-1 L 3-1 L 3-2 L 3-1 L 3-1 L 3-2 W 3-0 W 3-0 W 3-0 W 3-0 W 3-0 W 3-0 W 3-0 W 3-0 W 3-1 L 3-2 L 3-1 L 3-2 L 3-1 L 3-2 L 3-1 L 3-2 W 3-0 W 3-1 W 3-1 L 3-0 L 3-1 L 3-2 L 3-0 W 3-1 L 3-2 L 3-2 L 3-2 L 3-2 W 3-1 L 3-2 L 3-2 W 3-1 L 3-2 L 3-2 W 3-1 W 3-1	9/20 9/21 9/24 9/25 9/27 9/30 10/1 10/8 10/11 10/15 10/18 10/21 10/26 10/28 10/30 11/2 11/12 * - Ca % - Fr & - PI \$ - PB	at Flagler Georgia Southern SCAD % vs. Wofford % at Francis Marion % vs. High Point % vs. UNC Pembroke West Georgia at Georgia Southern & vs. UNC Pembroke West Georgia at Georgia Southern & vs. UNC Pembroke & vs. Francis Marion & vs. UNC Pembroke & vs. Augusta & at USC Spartanburg Mars Hill at West Georgia at USC Aiken USC Spartanburg at Francis Marion Fort Valley State Augusta UNC Pembroke Columbia at SCAD at Newberry \$ vs. Francis Marion \$ vs. USC Spartanburg \$ vs. Augusta UNC Pembroke Columbia at SCAD at Newberry \$ vs. Francis Marion \$ vs. USC Spartanburg \$ vs. Augusta \$ vs. UNC Pembroke tawba Classic ancis Marion Invitational BC Round Robin (Spartanl C Tournament (Aiken, S.C. 1995 (12-27, 3-7 P) # vs. North Alabama # vs. Carson-Newman # vs. Anderson # vs. Lenoir-Rhyne at North Florida	L 3-0 W 3-0 L 3-0 W 3-2 W 3-1 W 3-0 W 3-1 L 3-2 W 3-0 L 3-1 W 3-0 L 3-1 L 3-1 L 3-1 L 3-1 L 3-0 W 3-0 W 3-0 W 3-0 W 3-0 W 3-1 L 3-0 L 3-1 W 3-0 W 3-1 L 3-0 L 3-1 L 3-0 C 3-1	9/13 9/14 9/17 9/18 9/26 9/28 9/29 10/1 10/4 10/5 10/8 10/15 10/19 10/20 10/22 10/23 10/26 11/1 11/10 11/16 % - All- ! - Tri-C & - Lac * - South 9/3 9/6 9/10 9/13	UNC Pembroke USC Spartanburg at SCAD at USC Aiken at Augusta State ! Rollins ! Elon ! Presbyterian Flagler at UNC Pembroke at Francis Marion at Fort Valley State Albany State USC Aiken & Coker & USC Spartanburg & Valdosta State SCAD Francis Marion USC Spartanburg Augusta State at Flagler * vs. Barry * vs. Florida Southern * at North Florida \$ Augusta State at Flagler in the Spartanburg Augusta State at Flagler of Spartanburg Augusta State at Flagler tonic Invitational (Savar) priate Invitational (Savar)	W 3-0 W 3-1 L 3-0 L 3-2 W 3-0 L 3-1 L 3-0 W 3-0 W 3-0 L 3-0 W 3-0 L 3-0 W 3-0 L 3-1 L 3-2 L 3-0 W 3-0 L 3-0 W 3-0 L 3-0 W 3-0 E 3-1 L 3-0 E 3-1 E 3-0 E 3-1 E 3-0 E 3-1 E 3-0 E 3-0





9/26	at Francis Marion	L 3-0	9/25	Fort Valley State	W 3-0	0.17	% vs. Angelo State	W 3-2	20	03 (22-14, 11-3 P	BC)
9/27 9/30	at UNC Pembroke at SCAD	W 3-1 W 3-2	9/28 10/1	SCAD at Lander	W 3-0 W 3-0	9/7 9/8	\$ Florida Southern \$ Saint Leo	L 3-0 W 3-1	8/29	* at Lewis	L 3-0
10/1	Flagler	W 3-0	10/2	at USC Spartanburg	W 3-1		\$ North Alabama	L 3-0	8/30	* vs. Wheeling Jesuit * vs. WiscParkside	L 3-0 L 3-1
10/5	Valdosta State Savannah State	W 3-1 W 3-0	10/8	& vs. NC Central & vs. Mount Olive	W 3-0 W 3-0	9/21 9/22	Augusta State	W 3-0 W 3-0		* vs. Hillsdale	L 3-1
10/6	at Augusta State	W 3-0 W 3-0	10/9	& vs. St. Augustine's	W 3-0 W 3-0	9/22	USC Aiken North Florida	W 3-0 L 3-0	9/5	% vs. Arkansas Tech	W 3-1
10/10	Francis Marion	L 3-0		& vs. Benedict	W 3-0	9/28	at USC Spartanburg	L 3-0	9/6	% vs. Emporia State % vs. Christian Bros.	L 3-0 W 3-0
10/11 10/15	UNC Pembroke North Florida	W 3-0 L 3-0	10/13	& vs. Barton at Augusta State	W 3-0 W 3-0	9/29 10/3	at Lander Valdosta State	W 3-0 W 3-0		% vs. Colo. Christian	W 3-1
10/17	% vs. Paine	W 3-0	10/16	USC Aiken	W 3-0	10/5	Francis Marion	W 3-1	9/12	\$ Presbyterian \$ Florida Southern	W 3-2
10/18	% vs. Gardner-Webb % vs. NC Central	L 3-1 W 3-0	10/17 10/22	USC Spartanburg at Francis Marion	W 3-0 L 3-1	10/6 10/11	UNC Pembroke at Tampa	W 3-0 L 3-0	9/13	\$ Catawba	W 3-2 W 3-0
10/18	USC Aiken	L 3-2	10/23	at UNC Pembroke	W 3-0	10/11	^ vs. Florida Tech	W 3-1	0/10	\$ Tampa	L 3-0
10/25	USC Spartanburg	L 3-0	10/26	at SCAD	L 3-0	10/17	^ at Florida Southern	W 3-2	9/19 9/20	at Barry at Nova Southeastern	L 3-0 W 3-1
10/28 10/31	Augusta State ! vs. Gardner-Webb	W 3-1 W 3-2	10/27 10/30	North Florida Augusta State	L 3-0 W 3-1	10/17 10/19	at USC Aiken @ at Catawba	W 3-0 W 3-1	9/26	at Lander	W 3-0
	! at Presbyterian	W 3-1	10/31	Lander	W 3-0		@ vs. Slippery Rock	W 3-0	9/27 10/3	at USC Spartanburg UNC Pembroke	L 3-1 W 3-0
11/1 11/4	! vs. Augusta State SCAD	W 3-0 W 3-0	11/5 11/6	UNC Pembroke Francis Marion	W 3-0 W 3-0	10/20	@ vs. Converse @ vs. Tusculum	W 3-0 W 3-0	10/4	Francis Marion	W 3-1
11/5	at North Florida	L 3-0	11/10	at North Florida	L 3-0	10/24	at North Florida	L 3-0	10/7 10/10	at North Florida Augusta State	L 3-0 W 3-0
11/14 * - Ge	\$ vs. USC Spartanburg orgia Challenge (Valdosta,	L 3-1	11/12	! vs. USC Aiken ! vs. Francis Marion	W 3-0 W 3-1	10/26 10/27	Lander USC Spartanburg	W 3-0 W 3-1	10/10	USC Aiken	W 3-0
^ - Ka	leigh Challenge (Savannal SC Aiken Invitational	i, Ga.)		! vs. North Florida	L 3-1	10/27	at Augusta State	W 3-1	10/16	at Saint Leo	W 3-0
% - U	SC Aiken Invitational sbyterian Invitational		* Calif	ornia (Pa.) Tournament	vannah)	11/2	at UNC Pembroke	W 3-1	10/17 10/19	at Florida Southern at Tampa	L 3-0 L 3-0
	C Tournament (Augusta, C	Ga.)	% Lad	U Pirate Invitational (Say y Pacer Invitational (Aik	en, S.C.)	11/3 11/9	at Francis Marion! vs. Lander	W 3-0 W 3-0	10/24	Lander	W 3-0
	998 (9-24, 4-10 PE	3C)	$\perp \land VSU$	Days Innvitational (Valo	iosta) l		! vs. USC Spartanburg ! at North Florida	W 3-0	10/25 10/29	USC Spartanburg North Florida	W 3-2 L 3-0
9/4		W 3-1	! PBC	etteville State Invitationa Tournament (Greenwood	İ, S.C.)	11/10 11/15	! at North Florida & vs. USC Spartanburg	L 3-0 W 3-0	10/31	at UNC Pembroke	W 3-1
9/4 9/5	% vs. Albany State % vs. Piedmont	W 3-1 W 3-0	_	000 (29-10, 12-2 P		11/16	& at Tampa	L 3-0	11/1	at Francis Marion	W 3-1 L 3-1
	% at Valdosta State	L 3-0	8/25	* vs. Western State	W 3-2	* West	Georgia Invitational (Ca as Woman's Invitational (rrollton)	11/6 11/7	at North Florida USC Aiken	W 3-0
9/8 9/12	at Augusta State * vs. Central Oklahoma	L 3-0 L 3-0	8/23	* vs. Western State * vs. UC Davis	W 3-2 W 3-0	S AAS	U Invitational		11/8	Augusta State	W 3-0 W 3-1
	* at Rollins	L 3-1	8/26	* at Mesa State	W 3-1	^ Fla. S	Southern Invitational (Lalawba adidas Inv. (Salisbu	keland)	11/14	! vs. USC Aiken ! at USC Spartanburg	W 3-1 W 3-1
9/13 9/16	* vs. Valdosta State North Florida	L 3-0 L 3-0	9/1	* vs. CS Chico % vs. Saginaw Valley S	W 3-1 St W 3-0	! PBC	Tournament (Jacksonville	e, Fla.)	11/15	! vs. North Florida	L 3-0
9/18	! Florida Tech	L 3-2		% at Grand Valley St.	L 3-0		AA South Regional (Tam		11/20 * Lewis	& vs. Florida Southern s Flyer Festival (Romeov	: L 3-1 tille. III.)
9/19	! Catawba ! Newberry	L 3-0 W 3-0	9/2	% vs. MS Mankato % vs. Lake Superior St	W 3-0 W 3-0	20	002 (30-10, 12-2 P	BC)	% UNC	O Classic (Omaĥa, Nebra	
9/25	at Francis Marion	L 3-1	9/8	\$ Barry	W 3-1	8/30	* vs. Milligan	W 3-0	! PBC	U Invitational Fournament (Spartanbur	g, S.C.)
9/26 10/2	at UNC Pembroke	W 3-0 W 3-1	9/9	\$ West Georgia \$ Tampa	W 3-0 L 3-0	8/25	* vs. Pfeiffer * vs. NC Central	W 3-0 W 3-0	& NCA	AA South Regional (Mia	mi, Fla.)
10/3	at Lander at USC Spartanburg	L 3-0	9/10	\$ Florida Southern	W 3-1		* vs. Converse	W 3-0	20	004 (29-8, 12-2 PL	3C)
10/7 10/9	at North Florida	L 3-0 L 3-0	9/15 9/16	at North Alabama vs. Lincoln Memorial	L 3-0 W 3-1	9/4 9/6	Georgia Southwestern % vs. East Stroudsburg	W 3-0 W 3-0	8/27	! vs. Saginaw Valley S	
10/9	= vs. King College = vs. Newberry	W 3-1	9/22	at Augusta State	W 3-1	9/0	% vs. New York Tech	W 3-0		! vs. Arkansas Tech	W 3-0
	= at Wingate	L 3-0	9/23	at USC Aiken	W 3-0	9/7	% vs. Bentley	W 3-0	8/28	! vs. Missouri-St. Loui	s W 3-0 W 3-0
10/13	= vs. Bluefield Augusta State	L 3-0 L 3-2	9/27 9/29	at North Florida USC Spartanburg	L 3-1 W 3-0	9/13	% at Bryant \$ Tusculum	W 3-2 W 3-0	8/30	! at Quincy at Flagler	W 3-0
10/17	at ŬSC Aiken	L 3-0	9/30	Lander	W 3-0		\$ Florida Southern	W 3-1	9/5	# vs. Queens (NY)	W 3-1
10/18 10/23	Francis Marion # vs. Fayetteville State	L 3-0 L 3-0	10/2 10/6	Florida Tech at Francis Marion	W 3-0 W 3-0	9/14	\$ Catawba \$ Lewis	W 3-1 L 3-0	9/6	# vs. New York Tech # vs. Bentley	W 3-2 W 3-0
10/24	# vs. Catawba	L 3-2.	10/7	at UNC Pembroke	W 3-0	9/20	@ vs. West Georgia	W 3-0	0/10	# vs. LIU-C.W. Post	W 3-0
10/25	# vs. Gardner-Webb Lander	L 3-0 W 3-0	10/12 10/13	at Tampa ^ at Florida Southern	W 3-2 L 3-0	9/21	@ vs. Harding@ vs. Incarnate Word	W 3-0 L 3-1	9/10	\$ Saint Leo \$ Florida Southern	W 3-0 L 3-1
10/28	SCAD	L 3-0	10/14	^ vs. Rollins	W 3-0		@ at St. Edward's	L 3-0	9/11	\$ Florida Gulf Coast	W 3-1
11/3 11/6	USC Aiken	L 3-1 L 3-1	10/20	^ vs. AU Rio Pedras USC Aiken	L 3-1 W 3-0	9/25 9/27	at USC Aiken USC Spartanburg	W 3-0 W 3-0	9/18	\$ Barry vs. Converse	L 3-1 W 3-0
11/8	USC Spartanburg UNC Pembroke	W 3-0	10/21	Augusta State	W 3-0	9/28	Lander	W 3-1		at Coker	W 3-0
11/10	at Newberry	W 3-1	10/25 10/27	North Florida at Lander	W 3-2 W 3-0	10/2 10/4	North Florida at Francis Marion	L 3-0 W 3-0	9/29 10/1	North Florida at Augusta State	L 3-1 W 3-1
11/12 % - G	!! vs. USC Spartanburg eorgia Challenge (Valdosta llins Invitational (Winter P	a, Ga.)	10/27	at USC Spartanburg	L 3-2	10/4	at UNC Pembroke	W 3-0	10/2	at USC Aiken	W 3-1
* - Ro	llins Invitational (Winter P	ark, FL)	11/3	UNC Pembroke	W 3-0	10/10	at Tampa	L 3-0	10/5 10/8	at UNC Pembroke USC Upstate	W 3-1 W 3-0
= - Wi	eigh Klassic (Savannah, G ngate Invitational (Wingat C Aiken Halloween Invita	e, N.C.)	11/4 11/6	Francis Marion at Barry	W 3-1 L 3-0	10/12	^ vs. Nova Southeastern ^ at Florida Southern	1 W 3-0 L 3-0	10/8	Lander	W 3-0
# - US	CAiken Halloween Invita C Tournament (Florence,	tional (11/10	! at UNC Pembroke	W 3-0	10/16	at Augusta State	W 3-1	10/15	at Saint Leo	W 3-0 W 3-1
	, ,		11/11	! vs. USC Aiken ! vs. North Florida	W 3-0 L 3-1	10/19 10/20	Tampa Barry	L 3-1 L 3-0	10/16 10/18	at Tampa at Eckerd	L 3-1 W 3-0
	999 (36-5, 11-3 PE		11/16	& vs. USC Spartanburg	g W 3-1	10/25	at Lander	W 3-0	10/22	UNC Pembroke	W 3-0
8/27	* vs. Seton Hill	W 3-0	11/17 * Mesa	& vs. North Florida State (Colo.) Invitationa	L 3-0	10/26 11/1	at USC Spartanburg UNC Pembroke	W 3-1 W 3-0	10/23 10/24	Francis Marion at Florida Southern	W 3-1 L 3-0
8/28	* vs. Mercyhurst * vs. Shippensburg	W 3-0 W 3-0	% Gran	a State (Colo.) Invitationa nd Valley St. (Mich.) Inv	itational	11/2	Francis Marion	W 3-0	10/27	at North Florida	L 3-2
	* at California (Pa.)	W 3-1 W 3-0	^ Fla. S	U Pirate Classic Southern Invitational (La Tournament (Pembroke,	keland)	11/6 11/8	at North Florida USC Aiken	L 3-1 W 3-0	10/29 10/30	USC Aiken Augusta State	W 3-0 W 3-0
9/3	\$ Fayetteville State \$ Wingate	W 3-0 W 3-0	! PBC	Tournament (Pembroke,	N.C.)	11/9	Augusta State	W 3-0	11/2	at Francis Marion	W 3-2
9/4	\$ Savannah State	W 3-0 W 3-0		AA South Regional (Tam	1 / /	11/15	! vs. Augusta State	W 3-1	11/5 11/6	at Lander at USC Upstate	W 3-0 W 3-2
9/10	\$ Presbyterian % vs. Mars Hill	W 3-0 W 3-0		001 (29-10, 11-3 P	BC)	11/16	! vs. USC Spartanburg ! vs. North Florida	W 3-1 W 3-0	11/12	@ UNC Pembroke	W 3-0
	% vs. Saint Leo	W 3-0	8/24	* vs. Fort Valley State	W 3-0	11/22	& vs. Florida Southern	L 3-0	11/13	@ Francis Marion	W 3-0 L 3-1
9/11	% vs. Lenoir-Rhyne % vs. Carson-Newman	W 3-0 W 3-0	8/25	* vs. Valdosta State * at West Georgia	W 3-1 L 3-1	■ % Brva	wba Invitational (Salisbu ant Invitational (Bryant, I	ly, N.C.) R.I.)	11/13 11/18	@ North Florida\$ vs. Florida Southern	L 3-0
9/17	^ vs. West Alabama	W 3-1		* vs. Converse	W 3-0	\$ AAS	U Invitational		! Quinc	cy Invitational (Quincy, I	[]].)
9/18	^ vs. Montevallo ^ vs. Florida Tech	W 3-0 W 3-2	8/29 8/31	Georgia Southwestern % at Texas Woman's	W 3-0 W 3-2	^ Fla. S	Edward's Classic (Austin Southern Invitational (Lal	keland)	% AAS	Post Invitational (Brookvi U Invitational	nc, NY)
	^ vs. West Georgia			% vs. Central Oklahom	na L 3-0	! PBC	Tournament (Jacksonville AA South Regional (Tam)	e, Fla.)	@ PBC	Tournament A South Regional (Miar	ni Ela)
9/24	at USC Aiken	W 3-1 W 3-0	9/1	% vs. SE Okla. State	W 3-0	& NCF	AA South Regional (Tam)	oa, ria.)	φ IVCA.	A South Regional (Miar	ш, ГId.)



All-Time Records vs. Opponents



AASU All-Time Records vs. Opponents

Alabama-Huntsville	
Alabama State	
Albany State	
Anderson	
AU Rio Pedras	
Angelo State	
Arkansas Tech	
Ashland	
Augusta State	
Baptist	
Barber Scotia	
Barry	
Barton	
Benedict	
Bentley	
Bethune-Cookman	
Bluefield	
Brenau	
California (Pa.)	
Cal State Chico	
Campbell	
Carson-Newman	
Catawba	
Central Oklahoma	
Charleston Southern	
Christian Brothers	
Coker	
Colorado Christian	
Columbia	
Converse	
East Carolina	
East Stroudsburg	
Eckerd	
Emory	
Emporia State	
Fayetteville State	
Florida CC	
Florida A&M	
Florida Gulf Coast	
Florida Guir Coast	
Florida Southern	
Florida Tech	

Fort Valley State	4-1
Francis Marion	16-17
Gardner-Webb	1-2
Georgia Southern	0-18
Georgia Southwestern	4-0
Grand Valley State	
Greenville CC	
Harding	
Hillsdale	
High Point	
Incarnate Word	0-1
Jacksonville	0-7
Jacksonville State	0-1
King College	0-1
LaGrange	
Lake Superior State	1-0
Lander	15-0
Lee	1-0
Lenoir-Rhyne	3-0
Lewis	0-2
Lincoln Memorial	1-0
LIU - Brooklyn	0-1
LIU - C.W. Post	1-0
Mars Hill	2-0
Mercer	0-2
Mercyhurst	1-0
Mesa State	1-0
Milligan	1-0
Millsaps	1-0
Minnesota State Mankato	1-0
Mississippi College	0-1
Mississippi Univ. for Women	0-1
Missouri - St. Louis	1-0
Montevallo	1-0
Mount Olive	1-0
Newberry	4-0
New York Tech	2-0
North Alabama	0-5
North Carolina A&T	0-1
North Carolina Central	4-0
North Florida	2-27
Nova Southeastern	2-0
Oglethorpe	2-0
Paine	
Palm Beach Atlantic	2-1

Pfeiffer	1-0
Piedmont	1-0
Presbyterian	3-2
Puerto Rico-Rio Pedras	0-0
Queens (NY)	1-0
Quincy	1-0
Radford	0-1
Rollins	3-2
Saginaw Valley State	2-0
St. Andrews	0-1
St. Augustine's	1-0
St. Edward's	0-1
St. Mary's (Texas)	0-0
Saint Leo	6-1
Savannah Coll. A&D	12-7
Savannah State	24-4
Seton Hill	1-0
Shippensburg	1-0
Slippery Rock	1-0
Southeast Oklahoma State	1-0
Tampa	
Texas Woman's	1-0
Troy State	1-0
Tusculum	1-1
UC Davis	
UNC Asheville	
UNC Charlotte	0-1
UNC Pembroke	
UNC Wilmington	0-1
USC Aiken	
USC Upstate (Spartanburg)	
Valdosta State	
Voorhees	
Wesleyan	4-0
West Alabama	1-0
West Georgia	
Western State	
Wheeling Jesuit	
Wingate	
Winona State	
Winthrop	
Wisconsin-Parkside	
Wofford	1-0
Bold - 2005 Opponent	

AASU Facilities and Athletic Training

The Armstrong Atlantic State University's athletic department prides itself on having one of the finest athletic facilities not only in the conference, but in the region.


AASU's Sports Center, completed in July of 1995, immediately became a top basketball complex by hosting the 1998 and 1999 Peach Belt Athletic Conference basketball tournaments.

This 82,000-square-foot multipurpose building provides expanded academic offerings in spacious, modern surroundings. Students have a threestation computer lab, a 1,965-squarefoot weight training/fitness center with 21 Cybex machine exercise stations and a free weight area; four new classrooms, and two 3,535-square-foot activity areas.

AASU's athletic teams play home events in a 4,000-seat arena that contains theater-type seating for all spectators, and also plays host to a wide variety of social and sporting events.

Directly behind the Armstrong Sports Center sits the home fields for the baseball and softball teams.

Pirate Field seats 750 fans for the Armstrong Atlantic State University's highly successful baseball program. Generally regarded as one of the best playing surfaces in the conference, Pirate Field has seen the baseball squad advance to 10 NCAA regionals over the past 15 seasons.



To the west of Pirate Field sits the AASU Softball Complex, home to the Pirate softball squad.

The **Aquatics and Recreation Center** serves as the host of the AASU volleyball squad. The 1,000 seat arena features newly renovated bleacher seating and scoreboards and is the sole volleyball-only facility in the Peach Belt Conference. AASU will host the 2004 Peach Belt Conference Championships in the ARC on Nov. 12-14, the first time AASU has hosted the league tournament since 1996.

AASU Athletic Training



Dr. Spencer Wheeler



Stacey Foust, ATC

AASU athletic teams benefit from the fine athletic training staff, headed by medical director Dr. Spencer Wheeler and head athletic trainer Stacey Foust.

AASU's training room, part of the Armstrong Sports Center, sits adjacent to the fitness center and across the hall from the Pirate locker rooms. The room offers the most modern and advanced equipment to help players deal with injuries and rehabilitation.

One graduate assistant trainer aids Dr. Wheeler and Foust in helping treat and prevent injuries to AASU athletes - Rusty White.

Strength & Conditioning



Henry Meyers

The AASU volleyball team also benefits from a fine strength and conditioning program, headed by Olympic Weightlifting champion Team Savannah's head coach, Henry Meyers.

As the strength and conditioning coach of the volleyball squad, Meyers has been integral to the team's fitness and strength for the past two seasons.

Meyers, a native of Savannah and a


graduate of Jenkins HS in 1989, was named the 2000 USOC Coach of the Year for Weightlifting as five of Team Savannah's lifters represented the United States in the 2000 Olympic Games in Sydney. Three more represented the United States in the 2004 Olympic Games in Athens.

Myers, 34, is married to Michelle Powell-Meyers.






2005 AASU Schedule



Date	Day	Opponent	Time	
Aug. 26-27	FriSat.	at 2005 St. Mary's (Texas) Invitational (San Antonio, Texas)		
Aug. 26	Fri.	vs. Western State	12:30 p.m.	
C		vs. Harding	5:30 p.m.	
Aug. 27	Sat.	vs. Ashland	10:00 a.m.	
C		at St. Mary's (Texas)	3:00 p.m.	
Aug. 30	Tues.	Flagler	7:00 p.m.	
Sept. 1-3	ThursSat.	at 2005 Lewis U. Flyer Invitational (Romeoville, Ill.)	•	
Sept. 1	Thurs.	vs. Winona State	7:00 p.m.	
Sept. 2	Fri.	vs. Saginaw Valley State	3:00 p.m.	
•		vs. Wisconsin-Parkside	5:00 p.m.	
Sept. 3	Sat.	at Lewis	1:00 p.m.	
Sept. 9	FriSat.	2005 AASU/Chatham Orthopaedic Volleyball Classic		
Sept. 9	Fri.	Catawba	1:00 p.m.	
•		Florida Southern	7:00 p.m.	
Sept. 10	Sat.	Lenoir-Rhyne	1:00 p.m.	
•		Puerto Rico-Rio Pedras	7:00 p.m.	
Sept. 13	Tues.	at Valdosta State	6:00 p.m.	
Sept. 17-18	SatSun.	2005 AASU Volleyball Clash	•	
Sept. 17	Sat.	Tampa	7:00 p.m.	
Sept. 18	Sun.	West Georgia	2:00 p.m.	
Sept. 23	Fri.	Francis Marion *	7:00 p.m.	
Sept. 24	Sat.	UNC Pembroke *	4:00 p.m.	
Sept. 30	Fri.	USC Aiken *	7:00 p.m	
Oct. 1	Sat.	Augusta State *	4:00 p.m.	
Oct. 7	Fri.	at Lander *	7:00 p.m.	
Oct. 8	Sat.	at USC Upstate *	3:00 p.m.	
Oct. 14	Fri.	at Barry	7:00 p.m.	
Oct. 15	Sat.	at Florida Tech (@ Brevard CC)	7:00 p.m.	
Oct. 17	Mon.	at Tampa	7:00 p.m.	
Oct. 21	Fri.	at Francis Marion *	7:00 p.m.	
Oct. 22	Sat.	at UNC Pembroke *	3:00 p.m.	
Oct. 25	Tues.	at Florida Southern	7:00 p.m.	
Oct. 28	Fri.	at Augusta State *	7:00 p.m.	
Oct. 29	Sat.	at USC Aiken *	2:00 p.m.	
Nov. 4	Fri.	USC Upstate *	6:00 p.m.	
Nov. 5	Sat.	Lander *	4:00 p.m.	
Nov. 11-12	FriSat.	at 2005 Peach Belt Conference Championships (Augusta, Ga.	.)	
Nov. 17-19	ThursSat.	at NCAA Division II South Regional (Site TBA)		
Dec. 1-3	ThursSat.	at NCAA DII Elite Eight (Site TBA)		
* denotes Peach Belt Conference match Bold denotes home match				



AASU Volleyball • NCAA Participants 2001, 2002, 2003, 2004, 2005