# Georgia Southern University

# **Georgia Southern Commons**

Armstrong Women's Basketball Team Archives

Armstrong Women's Basketball Archives

2003

# 2003 AASU Women's Basketball Guide


Armstrong State University

Follow this and additional works at: https://digitalcommons.georgiasouthern.edu/armstrong-basket-wmnteam


### **Recommended Citation**

Armstrong State University, "2003 AASU Women's Basketball Guide" (2003). Armstrong Women's Basketball Team Archives. 28. https://digitalcommons.georgiasouthern.edu/armstrong-basket-wmn-team/28

This media guide is brought to you for free and open access by the Armstrong Women's Basketball Archives at Georgia Southern Commons. It has been accepted for inclusion in Armstrong Women's Basketball Team Archives by an authorized administrator of Georgia Southern Commons. For more information, please contact digitalcommons@georgiasouthern.edu.



# 2002 AASU Roster



2002-03 AASU Women's Basketball Squad. Seated (l-r): Carena Thomas, Briana Milam, Alicia Durham, Tasha Washington, Anita Griffin, Marloes Renskers, Shanetra Hodge. Standing (l-r): Assistant Coach Mandy Kinder, Assistant Coach Dawn Cason, Tishay Lewis, Pam Mayes, Zandrique Cason, Vandy Noldon, Emily Perpich, Lee Gloyd, Shaletra Hodge, Manager LaQuitia Crawford, Head Coach Roger Hodge.

# 2002-03 Armstrong Atlantic State Lady Pirate Basketball Roster

#	Name	Ht.	Yr.	Pos.	Hometown/School
10	Anita Griffin	5-5	Sr.	G	Savannah, Ga. / Fort Valley State
14	Tasha Washington	5-8	Jr.	G	Phoenix, Ariz. / Scottsdale CC
15	Briana Milam	5-8	Jr.	G	Wittmann, Ariz. / Yavapai College
20	Pam Mayes	5-8	Jr.	F	Columbia, S.C. / Hutchinson (Kan.) CC
21	Carena Thomas	5-6	Fr.	G	Hinesville, Ga. / Bradwell Institute
22	Shanetra Hodge	5-9	Sr.	G/F	Carthage, Texas / Odessa (Texas) JC
23	Alicia Durham	5-6	Fr.	G	Macon, Ga. / Southwest HS
25	Lee Gloyd	6-2	Jr.	С	Savannah, Ga. / Morris Brown
30	Marloes Renskers	5-7	Sr.	G	Enschede, The Netherlands / Southern Idaho
32	Zandrique Cason	6-0	Sr.	F/C	Mesa, Ariz. / Liberty University
33	Vandy Noldon	5-11	Jr.	F	Wasco, Calif. / Porterville CC
34	Shaletra Hodge	5-10	Sr.	F	Carthage, Texas / Odessa (Texas) JC
40	Tishay Lewis	5-9	Jr.	F	Savannah, Ga. / UT-Chattanooga
45	Emily Perpich	6-0	Jr.	F	Coldspring, N.Y. / Monroe CC

*Head Coach:* Roger Hodge *Assistant Coaches:* Mandy Kinder, Dawn Cason

# Table of Contents

### Contents

2002-03 Roster/Team Photo	IFC
2002-03 Outlook	
Head Coach Roger Hodge	4
Assistant Coaches Mandy Kinder and Dawn Cason	5
2002-03 Player Profiles	6-15
Armstrong Atlantic State University	
AASU Administration	
Athletic Department Staff	
Alumni Arena	
AASU Athletic Training	
2002-03 Opponents	21-23
AASU Basketball Media Services	
2001-02 Season Review	
2001-02 Results/Statistics	
2001-02 AASU Player/Team Highs	
The Peach Belt Conference	
AASU Records	32-35
Honors	
All-Time Records	
All-Time Results	
This Is Savannah	
Media Spot Chart	IBC

# **Quick Facts**

Location	Savannah, Ga. 31419
Founded	
Enrollment	
Nickname	Pirates
Colors	Maroon and Gold
Athletics Webpage	www.athletics.armstrong.edu
Affiliation	NCAA Division II
Conference	Peach Belt
Home Gym	Alumni Arena
Capacity	
President	Dr. Thomas Z. Jones
Athletic Director	Dr. Eddie Aenchbacher
Women's Basketball Head Coach	Roger Hodge
Record at AASU (Years)	
Overall Coaching Record (Years)	
2001-02 Overall Record	
2001-02 PBC Record (Finish)	
Assistant Coaches	Mandy Kinder, Dawn Cason

### On the Cover

The 2002-03 AASU women's basketball squad poses by the fountain at the center of Armstrong Atlantic State University's "quad" - a scenic section of campus containing several sections of flora unique to the Savannah area.

### Credits

The 2002-03 Armstrong Atlantic State University media guide was published by the AASU Office of Sports Communications, Chad Jackson, director. AASU head coach Roger Hodge and assistant coaches Mandy Kinder and Dawn Cason also contributed to this publication. For more information regarding the AASU women's basketball program, please contact:

**Chad Jackson Director of Sports Communications** Phone: 912-961-3255 Fax: 912-921-5571 E-Mail: jacksoch@mail.armstrong.edu E-Mail: hodgerog@mail.armstrong.edu

**Roger Hodge** Head Women's Basketball Coach Phone: 912-921-5861 Fax: 912-921-5571



# AASU Athletic Department **Phone Directory**

Main Numbers	
Athletic Department	912-927-5336
Athletics FAX	912-921-5571
	912-921-5852
Administration	
Dr. Eddie Aenchbacher, A.D.	912-921-5854
Dr. Donald Anderson, Asst. A.D.	912-921-5863
Chad Jackson, Sports Communications	912-961-3255
Mylene Benito, Athletic Trainer	912-927-5200
Dianne Lane, Athletic Secretary	912-921-5849
Coaching Staff	
Joe Roberts, Baseball	912-921-5686
Calvain Culberson, Asst. Baseball	912-921-5687
Jeff Burkhamer, Basketball (Men's)	912-921-5683
Steve Ray, Asst. Men's Basketball	912-921-5684
Travis Priddy, Asst. Men's Basketball	912-921-7311
Roger Hodge, Basketball (Women's)	912-921-5861
Mandy Kinder, Asst. Wm. Basketball	912-921-7310
Dawn Cason, Grad Asst. WBKB	912-921-5862
Michael Butler, Men's Golf	912-921-5841
Simon Earnshaw, Tennis	912-921-5842
Natalia Alekhova, Asst. Tennis	912-921-5842
Marty McDaniel, Softball	912-921-2391
Ansley Paschal, Asst. Softball	912-921-2391
Alan Segal, Volleyball	912-921-3785
Jen Michael, Asst. Volleyball	912-921-3786
Other Numbers	
Press Table (Basketball)	912-921-5473
	912-921-5572
AASU Training Room	912-921-5860
Sports Center Weight Room	912-921-5858

Zandrique Cason has led the PBC in rebounding the last two seasons



# 2002-03 Season Preview




# Lady Pirates Ready To Build On

Last season, the Armstrong Atlantic State women's basketball squad captured lightning in a bottle, becoming the first No. 6 seed in Peach Belt Conference Tournament history - men's or women's - to reach the semifinals.

The Lady Pirates are hoping to keep that lightning in order to make a charge to the top of the PBC standings this season.

It will be a monumental task for a program that hasn't had a winning record in six seasons and plays in the tougher half of perhaps the toughest Division II women's basketball conference in the nation, but head coach Roger Hodge and the Lady Pirates feel they have the pieces in place.

Only four players return from last season's squad that finished 11-18 last season, but went 7-12 in the Peach Belt. The seven league wins were the most




Senior Zandrique Cason has led the Peach Belt Conference in rebounding each of the last two seasons and last year ranked 21st in NCAA Division II in rebounds.

AASU has collected since 1996-97 and the trip to the PBC Semifinals was the first for the Lady Pirates since 1995.

The list of returnees begins and ends with two-time All-Peach Belt Conference forward Zandrique **Cason** (6-0, Sr., Mesa, Ariz.). Cason again led the Peach Belt Conference in rebounding,

averaging 10.6 per game, and led the Lady Pirates offensively, averaging 15.4 points per game. Already the Liberty transfer has made her presence felt in the league and on the AASU charts, scoring 881 points in two seasons. Two other

Two other returnees had opponents seeing double most of last season as twins **Shaletra** 



Senior Shaletra Hodge averaged 5.2 rebounds per game and helped AASU to its best rebounding margin (+4.4) since 1984-85.

**Hodge** (5-10, Sr., Carthage, Texas) and **Shanetra Hodge** (5-9, Sr., Carthage, Texas) combined to average 16.1 points and 9.8 rebounds per game for AASU in their first season with the Lady Pirates.

The final returner for AASU is senior point guard **Marloes Renskers** (5-7, Sr., Enschede, The Netherlands). Renskers led the Lady Pirates in assists for the second straight season, collecting 98 in 2001-02, and in two seasons already ranks eighth on the all-time AASU assist chart.

Coach Hodge and the Lady Pirates welcome 10 newcomers for the 2002-03 season, led by a trio of players who are making a "homecoming," returning to Savannah to continue their collegiate careers.

Senior point guard **Anita Griffin** (5-5, Sr., Savannah, Ga.), junior center **Lee Gloyd** (6-2, Jr., Savannah, Ga.) and junior forward **Tishay Lewis** (5-9, Jr., Savannah, Ga.) all starred at A.E. Beach High School in Savannah, then left the Coastal Empire area to begin



# 2002-03 Season Preview

# Late Season Success In 2002-03



Senior Shanetra Hodge was AASU's second-leading scorer in 2001-02, averaging 8.9 points per game.

their collegiate careers. All three return to join the Lady Pirates for this season -Griffin, from Fort Valley State, where she was a three-time team defensive player of the year; Gloyd, from Morris Brown, where she averaged 13 points and 10 rebounds a game in her freshman season; and Tishay Lewis, who earned All-Southern Conference Freshman Team honors at UT-Chattanooga and recorded just the third triple-double in school history.

Griffin and Renskers will handle the point guard duties in 2002-03, along with **Briana Milam** (5-8, Jr., Wittmann, Ariz.), who transfers to AASU from Yavapai College.

The two-guard position looks to be in the capable

hands of another Arizona transfer, **Tasha Washington** (5-8, Jr., Phoenix, Ariz.). Washington averaged 15.7 points and 6.8 rebounds last season at Scottsdale CC, earning All-Region and All-Conference honors. A pair of freshmen - **Alicia Durham** (5-6, Fr., Macon, Ga.) and **Carena Thomas** (5-6, Fr., Hinesville, Ga.) will also see time at the position.

Lewis and Shanetra Hodge are the Lady Pirates' small forwards, but Hutchinson CC transfer **Pam Mayes** (5-8, Jr., Columbia, S.C.) will also see action. Mayes averaged 12.7 points and 6.8 rebounds per game as a sophomore for the Lady Dragons.

The power forward spot will see immense competition between Shaletra Hodge and two transfers, **Vandy Noldon** (5-11, Jr., Wasco, Calif.) and **Emily Perpich** (6-0, Jr., Coldspring, N.Y.). Noldon was an All-Conference honoree at Porterville College in California, averaging 17.8 points and 11.1 rebounds per game, while Perpich ranked 9th in the NJCAA Division II in field goal percentage for Monroe CC last season.

Gloyd and Cason will man the five spot in the lineup as the Lady Pirates sport 10 players on their roster that are 5-8 or taller.

The 2002-03 schedule includes 19 league games and several tough non-conference matchups, including opening the season at the FMU/Sleep Inn Classic on Nov. 22-23 against Pfeiffer and Anderson. The Lady Pirates also welcome back intra-state rival Valdosta State to the schedule, as well as taking road trips to perennial NCAA participants Shaw and Rollins.

AASU will also host the Chatham Orthopaedics Basketball Classic for a third-straight season, this year making the tournament a combined men's and women's event. The Lady Pirates will face Fort Valley State and Wingate in the Dec. 20-21 tournament.

The Peach Belt Conference coaches have picked the Lady Pirates to finish sixth in the league, the same place they picked AASU to finish last season, with Kennesaw State picked to knock off defending PBC champion USC Aiken for the league crown.

With a tough conference, a challenging schedule and plenty of depth, the Lady Pirates hope to improve on last season's late-year success and crack the top half of the league standings in 2002-03!



First-place votes in parenthesis. As voted on by the PBC Women's Coaches; Coaches could not vote for own team.

# 2002-2003 Peach Belt Preseason Women's Basketball Poll

Rk	School	Votes
1.	Kennesaw State	110 (4)
2.	USC Aiken	108 (4)
3.	North Florida	103 (3)
4.	Columbus State	92 (1)
5.	GC&SU	76
6.	Armstrong Atlantic State	73
7.	Clayton State	55
8.	UNC Pembroke	53
9.	Francis Marion	42
10.	USC Spartanburg	34
11.	Lander	24
12.	Augusta State	22





# Head Coach Roger Hodge



# Roger Hodge Head Women's Basketball Coach

Roger Hodge begins his third season at the helm of the Armstrong Atlantic State women's basketball program after leading the Lady Pirates to an 11-18 mark in 2001-2002 and taking the team to the Peach Belt Conference tournament semifinals, becoming the first No. 6 seed - men or women - to win two games in the league's tournament.

Led by two-time All-PBC selection Zandrique Cason, coach Hodge has improved the Lady Pirates' win total each season and this year brings in an intriguing mix of talent, including luring back former Savannah high school stars Tishay Lewis, Lee Gloyd and Anita Griffin from the powerhouse A.E. Beach program to play for the hometown Pirates in 2002-2003.

The sixth AASU women's basketball coach in school history, Hodge succeeded Lynn Jarrett in 2000-2001 and was hired from Division I Liberty University, where he served as an assistant on the highly successful Flames program.

Coach Hodge led the Lady Pirates to a 10-16 record in his first season - a three-win improvement over the previous season - and also registered the program's first win over a ranked team in over four years with a 75-72 win over



program's first win over a ranked team in over four years with a 75-72 win over No. 22 Francis Marion on January 3, 2001.

Entering the collegiate coaching ranks in 1997 with Liberty University, Hodge assisted Lady Flames head coach Rick Reeves on two Big South Conference championship squads in 1997-98 and 1998-99 and last year assisted head coach Carey Green. Liberty finished the 1999-2000 season with a 23-8 overall record and a 12-2 mark in the Big South, capturing the conference tournament for the fourth straight season and advancing to the NCAA Championships.

Prior to Liberty, Hodge was an assistant coach at Mercer Christian Academy in Princeton, W. Va., and helped lead the



school to the 1996 Class A state championship. Hodge also assisted at Hinton/Summers County High School from 1987-1994 and 1997, while the school captured three West Virginia Class AA State Championships in 1988, 1992 and 1994. Hodge also directed the Southern West Virginia AAU team that finished runner-up in the YBOA National Championships in 1990 and finished second in the state of West Virginia in 1990 and 1992.

A graduate of Concord College in Athens, W.Va., Hodge received a bachelor of arts degree in 1992. He also received a bachelor's of science degree in education with a concentration in business principles in 1997. Hodge and his wife, Kristen, have one daughter, Madison.



# Assistant Coaches Mandy Kinder and Dawn Cason

# Mandy Kinder Assistant Women's Basketball Coach

Mandy Kinder, daughter of former Armstrong Atlantic State baseball head coach Tom Kinder, begins her first season as the Lady Pirates' head assistant coach.

Kinder joins the Pirates from the University of Charleston (W.Va.), where she was a standout four-year player for the Golden Eagles. A native of Bridgewater, Va., Kinder graduated in May, 2002 with a double major in mass media/broadcasting and sport science/management.

As a player, she was named to the West Virginia Intercollegiate Athletic Conference's all-freshman team in 1998-99.

Kinder is an active member of the Fellowship of Christian Athletes and currently resides in Savannah.

# Dawn Cason Graduate Assistant Coach

Dawn Cason begins her second year with the AASU women's basketball program in 2000-2001, serving as the Lady Pirates' graduate assistant coach.

A two-year standout at California Baptist University, Cason graduated from CBU with a bachelor's degree in business administration in 2001 after averaging 13.3 points and 5.6 rebounds for the Lancers as a senior.

A native of Tempe, Ariz., and the sister of current Lady Pirate center Zandrique Cason, Dawn is currently pursuing a master's degree in public health administration at Armstrong Atlantic State.

# AASU Women's Basketball Support Staff



Ebony Thompson Team Manager



*LaQutia Crawford* Team Manager



Becky Dyson Strength & Conditioning Coach







# Senior Zandrique Cason



# #32 Zandrique Cason Senior Forward/Center

Senior Forwara/Center

6-0 • Tempe, Ariz. • Liberty University

# 2001-02

Earned second-team All-Peach Belt Conference honors, becoming the first AASU player to earn back-to-back all-Conference honors since Yolanda Oliver (1992-94) ... Averaged 15.4 points and a PBC-leading 10.6 rebounds per game, leading the league in rebounds for the second straight season ... Ranked 21st in NCAA in rebounding ... PBC Player of the Week on Jan. 14, 2002 ... Also earned All-PBC Tournament honors in helping lead the No. 6-seeded Lady Pirates to the Quarterfinals ... Scored in double figures in last 27 consecutive games ... Tallied season-high 25 points at Kennesaw State on 2/2 ... Grabbed career-high 24 rebounds at Fort Valley State on 11/21.

# 2000-01

Started in all 26 games for the Lady Pirates ... Averaged a team-best 16.7 points and 10.3 rebounds per game ... Ranked 18th nationally in rebounding and 63rd in scoring ... Led the Peach Belt Conference in rebounding and ranked fourth in the league in scoring ... Earned first-team All-PBC honors, the first Lady Pirate to do so since Nicole Smith in 1994-95 ... Two-time PBC Player of the Week (12/4/00, 12/18/00) ... Scored in double figures in 23 of 26 contests and reached double figures in rebounds 15 times ... Set an AASU and PBC record with 18 defensive rebounds vs. Lenoir-Rhyne on 12/15/00 ... Scored 31 points at Spelman on 11/29/00 ... Scored 27 points against Gardner-Webb on



12/30/00 ... Scored 24 points and grabbed 12 rebounds in the Lady Pirates' 75-72 overtime win over No. 22 Francis Marion on 1/3/01.

# AT LIBERTY

Played in 31 games, starting 20, as a freshman for the Liberty University Lady Flames ... Averaged 6.9 points, 4.6 rebounds and 1.0 steals per game ... Scored season-high 18 points in 72-58 win over Winthrop on 1/20 ... Collected season-high 12 rebounds in win over West Virginia on 1/2 ... Scored 17 points against No. 8 Notre Dame on 12/5 ... Named to the Dean's List.

# HIGH SCHOOL

Played for three seasons at Mesa Mountain View HS in Mesa, Ariz. ... Started for two seasons for coach Greg Sessions and the Toros ... Second-team All-East Valley honors, averaging 15 points and 7.8 rebounds per game as a senior ... Also lettered in volleyball and track and field.

# PERSONAL

Born Zandrique Cason on June 28, 1981, in Mesa, Ariz., her hometown ... Daughter of Dalton and Ann Cason ... Majoring in psychology/health science ... Enjoys cooking and shopping ... Lisa Leslie and Delisha Milton are favorite sports personalities.

# Zandrique Cason's Career Statistics

Year	GP-GS	MIN	FG-FGA	РСТ	3PM-3PA	РСТ	FTM-FTA	РСТ	OR-DR-TR RPG	ТР	PPG	AST	то	BS	ST
2000-2001	26-26	871	147-317	.464	0-3	.000	139-212	.656	93-176-269 10.3	433	16.7	36	90	26	46
2001-2002	29-29	925	154-373	.413	8-25	.320	132-200	.660	97-211-308 10.6	448	15.4	46	111	31	37
2 Years	55-55	1796	301-690	.436	8-28	.286	271-412	.658	190-387-577 10.5	881	16.0	82	201	57	83



Cason is AASU's first two-time All-PBC selection since 1993-94




# Cason's Game Highs

Points:
31 at Spelman, 11/29/00
Rebounds:
24 at Fort Valley State, 11/21/01
Assists:
6 vs. USC Aiken, 2/10/01
Blocked Shots:
3, four times.
Last vs. USC Spartanburg, 1/5/01
Steals:
5 vs. Clayton State, 2/24/01

# Senior Zandrique Cason

# The Cason File ...



• Led the Peach Belt Conference in rebounds in the last two seasons, just the third player in conference history to accomplish that feat

• Ranked among NCAA Division II leaders in rebounds each of her two seasons

• Three-time PBC Player of the Week

• Two-time All-PBC Honoree, the first for AASU since Yolanda Oliver in 1992-93 and 1993-94

• AASU and Peach Belt Conference record-holder for most defensive rebounds (18) in a single game

• Has scored in double figures in 51 of 55 career games at AASU, including her last 27 of the 2001-2002 season

• Has reached double figures in rebounds in 28 of 55 career games at AASU

• In just two seasons, already ranks in the AASU career top 10 charts in six categories

• Averaged 17.0 points and 8.0 rebounds per game during the 2002 Peach Belt Conference tournament, earning All-Tournament honors - the first AASU player to earn All-Tournament honors since 1995

• Only second player in school history to average a double-double a game in back-to-back seasons (Gigi Gibson, 1981-82 and 1982-83)

• Preseason *Women's Division II Bulletin* All-America candidate in 2001-2002

# The Rebounding Machine

Zandrique Cason has grabbed 20 or more rebounds in three career contests, including 24 at Fort Valley State (11/17/01) and 23 at North Florida (2/13/02) last season, two of the top three single-game rebounding performances in the nation. Cason has also recorded 14 or more rebounds an astounding 11 times in two seasons, or one-fifth of her total games played at AASU. So every fifth game, you can count on Cason getting 14 or more boards.

# Cason on the AASU Charts

- Ranks ninth in points with 881 and needs just 119 to become the seventh player in AASU history to record 1,000 points scored
- Already ranks fourth in rebounds with 557 and fifth in rebounds per game (10.5)
- Has two of the 10 best single-season points and rebounding totals in school history
- Needs just six blocked shots to become AASU's all-time leader in that category
- Second all-time in free throws made (271) and needs 91 to become the all-time leader

• Can crack into the top 10s in field goals made (has 301, needs 32) and steals (has 83, needs 44) this season

# Cason needs just 119 points to reach 1,000 points scored at AASU



# Senior Shaletra Hodge



# #34 Shaletra Hodge

5-10 • Carthage, Texas • Odessa JC

# 2001-02

Averaged 7.2 points and 5.2 rebounds per game as a junior for the Pirates ... Played in all 29 games, starting 28, and ranked second on the team in rebounds ... Scored season-high 17 points in Pirates' regular season finale, a 75-68 win over Kennesaw State on 2/23 ... Recorded first double-double with 10 points and 10 rebounds in AASU's 57-52 win over Lander on 12/1 ... Hit 7-of-10 shots from the floor in the Pirates' 66-52 win over USC Spartanburg on 1/5, then also hit 7-of-10 shots in AASU's PBC Quarterfinal win over Kennesaw State on 2/28.

# AT ODESSA JC

All-WJCAA and All-Region honoree as a sophomore ... Averaged 11.4 points, 5.2 rebounds and shot 50 percent from the floor for the Wranglers.

# HIGH SCHOOL

Academic All-America honoree at Carthage HS in Carthage, Texas ... Also earned second team All-District honors for the Bulldogs.



# PERSONAL

Born Shaletra Hodge on April 1, 1981, in Longview, Texas ... Hometown is Carthage ...

Daughter of Carlton and Delois Wall ... Majoring in nursing ... Enjoys playing basketball ... Shaquille O'Neal is a favorite sports personalities.

## Shaletra Hodge's Career Statistics

Year G	GP-GS	MIN	FG-FGA	PCT	3PM-3PA	РСТ	FTM-FTA	PCT	OR-DR-TR	RPG	ТР	PPG	AST	то	BS	ST
2001-2002 29	9-28	706	86-183	.470	3-7	.429	33-67	.493	59-105-164	5.7	208	7.2	27	62	7	25
1 Year 29	9-28	706	86-183	.470	3-7	.429	33-67	.493	59-105-164	5.7	208	7.2	27	62	7	25



Shaletra Hodge averaged 13.6 points in three games vs. KSU



# Hodge's Game Highs

Points:
17 vs. Kennesaw State, 2/23/02
Rebounds:
15 at Fort Valley State, 11/21/01
Field Goal Percentage:
.700 (7-for-10) twice, last vs. Kennesaw
State, 2/28/02 (PBC Quarterfinals)
Steals:
3, four times. Last at Clayton State, 2/4/02

# Senior Shanetra Hodge

# #22 Shanetra Hodge Senior Guard/Forward

5-9 • Carthage, Texas • Odessa JC

# 2001-02

Averaged 8.9 points, second-best on the squad, and 4.1 rebounds per game as a junior for the Pirates ... Started all 29 games and played the second-most minutes of anybody on the team ... Tallied a season-high 23 points on 10-of-14 shooting from the floor in the Pirates' 82-73 win over UNC Pembroke in the first round of the PBC Tournament ... Scored 19 points on 8-of-10 shooting from the floor in AASU's 69-48 win over cross-town rival Savannah State ... Earned All-Tournament honors for the Pirates in their season-opening tournament, the 2001 AASU/Chatham Orthopaedics TipOff Classic ... Reached double-figures in scoring 12 times in 2001-2002 and failed to score a point in only one game during the season.

# AT ODESSA JC

Earned honorable mention All-WJCAA honors for Odessa JC in Odessa, Texas, as a sophomore ... Averaged 11.6 points, 3.1 rebounds and 2.3 steals last season for the Wranglers.

# HIGH SCHOOL



Academic All-America honoree at Carthage HS in Carthage, Texas ... Also earned honorable mention All-District honors for the Bulldogs.

# PERSONAL

Born Shanetra Hodge on April 1, 1981, in Longview, Texas ...

Hometown is Carthage ... Daughter of Carlton and Delois Wall ... Majoring in nursing ... Enjoys playing basketball and hanging out with friends ... Allen Iverson and Vince Carter are favorite sports personalities.

## Shaletra Hodge's Career Statistics

Year	GP-GS	MIN	FG-FGA	РСТ	3PM-3PA	РСТ	FTM-FTA	РСТ	OR-DR-TR	RPG	ТР	PPG	AST	то	BS	ST
2001-2002	29-29	829	95-249	.382	27-95	.284	41-61	.672	45-74-119	4.1	258	8.9	37	78	1	32
1 Year	29-29	829	95-249	.382	27-95	.284	41-61	.672	45-74-119	4.1	258	8.9	37	78	1	32

Shanetra Hodge scored 25 points in her first two games for AASU



# Hodge's Game Highs

Points:

23 vs. UNC Pembroke, 2/26/02 (PBC Tournament First Round) **Rebounds:** 8, twice. Last vs. GC&SU, 3/2/02 (PBC Tournament Semifinals) **Field Goal Percentage:** .800 (8-for-10) vs. Savannah State, 12/4/01 **Steals:** 4 vs. Kennesaw State, 2/23/02 **Assists:** 4, three times. Last at UNCP, 1/7/02



# Senior Marloes Renskers



# **#30** Marloes Renskers

5-7 • Enschede, Netherlands • Southern Idaho

# 2001-02

Averaged 5.0 points, 3.2 rebounds and a team-best 3.4 assists per game as a junior for the Pirates ... 98 assists ranks as the 10th-best single-season assist performance in school history ... Played in all 29 games, starting 25, and ranked second on the squad in steals with 49 ... Tied her career high with 12 points in AASU's 57-52 win over Lander on 12/1 ... Scored eight points and dished out six assists at Francis Marion on 11/28 ... Reached double figures in points two other occasions, scoring 10 points against USC Spartanburg (1/5) and against Clayton State (2/9) ... Recorded five steals and a career-high nine rebounds against Ferris State on 11/17.

# 2000-01

Played in all 26 games, starting 25, for the Lady Pirates as a sophomore ... Averaged 3.6 points, 2.7 rebounds and 2.5 assists per game ... Scored a season-high 12 points and dished out five assists in her first game as a Lady Pirate, an 81-68 win over Mount Olive on 11/17/00 ... Collected 11 points and seven steals in AASU's 76-74 win at Lander on 1/6/01 ... Hit all four shots from the floor and tallied five assists in the Lady Pirates' 84-71 win over Nova Southeastern on 1/8/01.



# Renskers' Game Highs

Points:
12, twice. Last vs. Lander, 12/1/01
Rebounds:
9 vs. Ferris State, 11/17/01
Field Goal Percentage:
.667 (6-of-9) vs. Lander, 12/1/01
Assists:
6, twice. Last at Francis Marion, 11/28/01
Steals:
7 at Lander, 1/6/01



# AT COLLEGE OF SOUTHERN IDAHO

Played for the Golden Eagles as a freshman ... Played in six games before sustaining an ACL knee injury ... CSI went 14-17 during the 1999-2000 season.

# DUTCH NATIONAL TEAM EXPERIENCE

Played for the 1999 Dutch National team and the 1997 Dutch Junior National team.

## PERSONAL

Born Marloes Renskers on April 3, 1981, in Enschede, The Netherlands, her hometown ... Daughter of Jan and Anneke Renskers ... Majoring in general studies ... Played club ball from 1997-99 with the Jolly Jumpers, a club that travelled all over the country ... Allen Iverson is a favorite sports personality.

# Marloes Renskers' Career Statistics

Year	GP-GS	MIN	FG-FGA	РСТ	3PM-3PA	РСТ	FTM-FTA	РСТ	OR-DR-TR	RPG	ТР	PPG	AST	то	BS	ST
2000-2001	26-25	619	30-81	.370	0-11	.000	33-47	.702	28-43-71	2.7	93	3.6	66	58	4	39
2001-2002	29-25	826	61-123	.496	3-21	.143	20-36	.556	20-73-93	3.2	145	5.0	98	87	4	49
2 Years	55-50	1445	91-204	.446	3-32	.094	53-83	.639	48-116-164	3.0	238	4.3	164	145	8	88



Marloes Renskers ranks eighth all-time in assists for AASU

# Senior Anita Griffin and Junior Lee Gloyd

# **#10** Anita Griffin

5-5 • Savannah, Ga. • Fort Valley State

### AT FVSU

Three-time defensive Player of the Year for the Wildcats from 1998-2001.

### **HIGH SCHOOL**

Former GHSA Player of the Year at A.E. Beach High School in Savannah, Ga. ... Participated in the GACA North/South All-Star Game for the South squad ... Three-time defensive player of the year for the Bulldogs ... High school teammate of Lee Gloyd and Tishay Lewis, both Pirate players this season.

### PERSONAL

Born Anita Patrice Griffin on June 15, 1980, in Montgomery, Ala. ... Hometown is Savannah ... Daughter of Paulette and Aaron Griffin ... Majoring in art ... Enjoys drawing and would like to be an art director after college ... Dawn Staley is a favorite sports personality.

# #25 Lee Gloyd

6-2 • Savannah, Ga. • Morris Brown

### AT MORRIS BROWN

Played for two seasons for the Lady Wolverines ... Averaged 13 points and 10 rebounds a game as a freshman in 1998-99, earning team Rookie of the Year honors.

### HIGH SCHOOL

Played for A.E. Beach High School in Savannah, Ga. ... Averaged 12 points and 10 rebounds as a senior for the Bulldogs in 1997-98 ... High school teammate of Anita Griffin and Tishay Lewis, both Pirate players this season.

### PERSONAL

Born Lee Antoinette Gloyd on December 3, 1979, in Savannah, Ga., her hometown. ... Daughter of Anthony and Patricia Gloyd ... Majoring in Spanish ... Would like to pursue a professional basketball career after college ... Tracy McGrady and Kobe Bryant are favorite sports personalities.





Anita Griffin was the GHSA Player of the Year in 1997-98



# Juniors Tishay Lewis and Pam Mayes

# #40 Tishay Lewis

5-9 • Savannah, Ga. • UT-Chattanooga

## AT UT-CHATTANOOGA

Played for two seasons for the Mocs ... Earned Southern Conference All-Freshman honors in 1999-2000, averaging 10.4 points and 7.3 rebounds per game in helping the Mocs to the 2000 NCAA Division I Championships ... Recorded only the third triple-double in school history on 2/19/00 against UNC Greensboro (18 points, 14 rebounds, 10 assists) ... Played in all 31 games as a sophomore, averaging 8.7 points and 6.2 rebounds per game in 2000-2001 ... Named to the Southern Conference All-Tournament team after averaging 13 points and nearly eight rebounds in three games.



### HIGH SCHOOL

Played for four seasons at A.E. Beach High School in Savannah ... Averaged 22 points a game as a senior in leading the Bulldogs to the state quarterfinals ... Named one of the top 50 high school seniors in the country by the WBCA ... Named All-Coastal Empire Player of the Year by the *Savannah News* and also earned All-State honors ... High school teammate of Lee Gloyd and Anita Griffin, both Pirate players this season.

### PERSONAL

Born Tishay Lewis on August 2, 1981, in Savannah, Ga., her hometown ... Daughter of Wanda Armstrong ... Majoring in criminal justice ... Enjoys shopping ... Lists Muhammad Ali as a favorite sports personality and Maya Angelou as an influential figure.

# #20 Pam Mayes Junior Foward

5-8 • Columbia, S.C. • Hutchinson (Kan.) CC

## AT HUTCHINSON CC

Averaged 12.7 points and 6.8 rebounds a game as a sophomore for the Lady Dragons ... Led the Jayhawk Conference and ranked third in the NJCAA in three-point field goal shooting (42-of-80, 52 percent).

### HIGH SCHOOL

Played three seasons at Columbia High School in Columbia, S.C. ... Member of the two-time South Carolina state champions (1998 and 2000) ... Also a star volleyball player for the Capitals ... Earned "Best Hustle" award as a senior.

### PERSONAL

Born Pamela Vanessa Mayes on February 16, 1981, in Columbia, S.C., her hometown ... Daughter of Alvin and Valyrie Mayes ... Majoring in preeducation ... Tina Thompson is a favorite sports personality.



Lewis was named to the Southern Conference All-Freshman Team in 2000



# Juniors Briana Milam and Vandy Noldon

# #15 Briana Milam Junior Guard

5-8 • Wittmann, Ariz. • Yavapai College

### AT YAVAPAI

Played for two seasons for the Rough Riders ... Named team MVP in 2000-2001 after averaging 14.6 points, 3.5 rebounds, 5.0 assists and 4.2 steals per game ... 97 steals in 2000-2001 ranks as the fifth-best single-season steal performance at Yavapai and she collected 169 career steals in her two-year career.

### **HIGH SCHOOL**

Played for four seasons at Centennial High School in Peoria, Ariz.... All-time leading scorer in Centennial HS history with 1,497 ... Averaged 22 points per game as a senior, earning All-Region honors ... Three-time team MVP and All-Region honoree for the Coyotes.

## PERSONAL

Born Briana Milam on July 8, 1981, in Kansas City, Mo. ... Hometown is Wittmann, Ariz. ... Daughter of Paula and Lee Milam ... Majoring in sports medicine ... Enjoys skateboarding and playing pool ... Lists Michael Jordan and Kobe Bryant as favorite sports personalities.

# 3 Vandy Noldon Junior Forward #3

5-11 • Wasco, Calif. • Porterville College

## AT PORTERVILLE

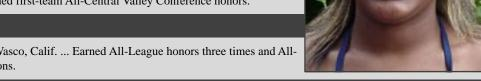
Played for two seasons at Porterville College in Porterville, Calif. ... Averaged 17.8 points, 11.1 rebounds and 4.6 assists as a sophomore for the Pirates ... Earned first-team All-Central Valley Conference honors.

## **HIGH SCHOOL**

Played for four years at Wasco High School in Wasco, Calif. ... Earned All-League honors three times and All-Area honors twice, in her junior and senior seasons.

## PERSONAL

Born Vaniesha Noldon on December 9, 1982, in Bakersfield, Calif..... Hometown is Wasco ... Daughter of Marla Roberts ... Majoring in health science ... Would like to become a doctor after college ... Magic Johnson is a favorite sports personality...





The Lady Pirates have five seniors, seven juniors and two freshmen





# Juniors Emily Perpich and Tasha Washington

# #45 Emily Perpich

# 6-0 • Coldspring, N.Y. • Monroe CC

### AT MONROE CC

Played for two seasons at Monroe CC ... Averaged 14 points and 11 rebounds per game for the No. 1-ranked team in NJCAA Division II in 2001-2002 ... Named MVP of the 2002 NJCAA Region III Tournament ... Ranked 9th in NJCAA DII in field goal percentage, hitting 60.8 percent of her shots (124-204) ... As a freshman, was a member of the 2000-2001 NJCAA DII Champions ... Earned All-Conference and All-Region honors as a freshman for the Tribunes.



### HIGH SCHOOL

Played for two seasons at Haldane HS in Poughkeepsie, N.Y. ... Two-time All-State and All-Region honoree for the Devils ... Also competed at Glynn Academy in Brunswick, Ga., as a sophomore.

### PERSONAL

Born Emily Dianne Perpich on February 15, 1982, in Lansing, Mich. ... Hometown is Coldspring, N.Y. ... Daughter of Pete and Dianne Perpich ... Majoring in physical education and early childhood education ... Enjoys working with children ... Lists Sheryl Swoopes and Shaquille O'Neal as favorite sports personalities.

# **#14** Tasha Washington

5-8 • Phoenix, Ariz. • Scottsdale CC

## AT SCOTTSDALE CC

Played for two seasons for Scottsdale CC ... Averaged 15.7 points, 6.8 rebounds, 5.8 steals and 4.7 assists per game as a sophomore for the Artichokes, earning first-team All-Region and All-Conference honors ... Averaged 9.7 points and 4.3 rebounds per game as a freshman.

### HIGH SCHOOL

Played for two years for South Mountain HS in Phoenix, Ariz. ... Named 5A Metro Player of the Year in Phoenix for the Jaguars.

### PERSONAL

Born Latasha Juanita Washington on May 17, 1980, in Munday, Texas ... Hometown is Phoenix, Ariz ... Daughter of Linda K. Hill ... Majoring in communications ... Enjoys hanging out with friends ... Michael Jordan and Dirk Nowitzki are favorite sports personalities.





Emily Perpich hit 60.8 percent of her shots last season at Monroe CC

# Freshmen Alicia Durham and Carena Thomas

# #23 Alicia Durham Freshman Guard

5-6 • Macon, Ga. • Southwest HS

### HIGH SCHOOL

Played for four years at Southwest High School in Macon, Ga. ... Earned All-City and All-Middle Georgia honors for the district champion Patriots ... Averaged 15 points, eight rebounds, three assists and five steals as a senior ... Named team MVP as a senior and also competed on the Patriot track and softball squads.

### PERSONAL

Born Alicia Marie Durham on December 20, 1984, in Macon, Ga., her hometown ... Daughter of Eddie and Carolyn Durham ... Majoring in physical therapy ... Enjoys hanging out with friends and going to the movies ... Sheryl Swoopes and Vince Carter are favorite sports personalities.



# #21 Carena Thomas Freshman Guard 5-6 • Hinesville, Ga. • Bradwell Institute

### HIGH SCHOOL

Played for four seasons for the Bradwell Institute in Hinesville, Ga. ... Earned first-team All-League honors for the Tigers.

### PERSONAL

Born Carena Nichelle Thomas on January 7, 1984, in St. Thomas, US Virgin Islands. ... Hometown is Hinesville ... Daughter of Humphrey and Renee' Thomas ... Majoring in computer science ... Enjoys dancing, drawing and performing arts ... Tamika Dixon and Nikki Teasley are favorite sports personalities.







# Armstrong Atlantic State University

Since its founding in 1935, Armstrong Atlantic State University has continued to develop to meet the Savannah community's educational needs. From its first location in Armstrong House in downtown Savannah to its current home on a scenic 250-acre lot off of Abercorn, the university has become one of the finest educational institutions in the Southeastern United States.

Armstrong Junior College was established by the Mayor of Savannah and other public officials in 1935. Housed in the beautiful and historic Armstrong House, a gift to the city from the family of George F. Armstrong, Armstrong Junior College grew over the years to occupy eight additional buildings in the Forsyth Park and Monterey Square areas.

In 1959, as Armstrong College of Savannah, it became a two-year unit of the University System.

The Board of Regents conferred four-year status

on Armstrong in 1964 and the college moved to its present 250-acre location, a gift from Donald Livingston and the Mills B. Lane Foundation, in December of 1965. Additional buildings joined the eight original structures as Armstrong added professional and graduate programs and tripled in size.

In July of 1996, the Board of Regents voted to rename the college to Armstrong Atlantic State University to reflect its mission and identity. The university's reputation of excellence is still evident in its dedication to students, with a supportive environment.

Armstrong Atlantic State University was fully accredited as a senior institution by the Southern Association of Colleges and Schools in December, 1968, with accreditation retroactive to January 1, 1968, and was last reaccredited in December, 2001.

The university offers over seventy-five academic programs and majors in its School of Arts and Sciences, School of Health Professions and School of Education.

The academic community includes approximately 5,800 students and more than 250 faculty members. Enrollment has more than doubled in the last 15 years, from 2,740 students in 1987 to its current number.

Across campus, evidence of the university's growth can be





found in its facilities. A Fine Arts Center, including a 1,000 seat theatre/auditorium, the Health Professions Building and an academic computing center are recent completed buildings, along with 84,400 square foot University Hall, built to make room for a student population of 8,000. A new 115,000 square foot, \$28 million dollar science building has opened and this fall the campus welcomes Compass Point, a brand new dormitory building - the first of its kind at AASU - which provides living quarters for 275 students. A second phase of Compass Point will begin construction in the fall to add another 275 beds to the complex.

The athletic department of Armstrong Atlantic State University is housed in the Armstrong Sports Center, completed in 1995. The Sports Center includes offices for the physical education department, training room and weight room areas, basketball courts, indoor track and offices for coaches and athletic department personnel. The building played host to the Peach Belt Conference's basketball tournament in 1998 and 1999 and hosts several in-season tournaments each year. AASU sponsors eight intercollegiate sports and is a charter member of the Peach Belt Conference, formed in 1991.

Continuing a mission begun in 1935, Armstrong Atlantic State University today serves a rich gamut of traditional and non-traditional students. Sixty percent of AASU's student body are from the Savannah-Chatham area, while others come from around the state, nation and world. All have come to Savannah to experience and thrive on the campus of one of the fastest developing higher learning institutions in the nation all have come to be a part of Armstrong Atlantic State University.

10

AASU first sponsored intercollegiate women's basketball in 1976-77

# AASU Administration

# Dr. Thomas Z. Jones University President

Thomas Z. Jones, the sixth president to serve at Armstrong Atlantic State University, begins his second year at AASU. Hired on August 1, 2000, Jones was selected by the Board of Regents and University System of Georgia Chancellor Stephen R. Portch after an exhaustive national search.

Dr. Jones served on the faculty and administration at Columbus State University, as its vice president for academic affairs from 1988-2000, prior to coming to Armstrong Atlantic State. A 30-year veteran of university teaching and administration, Dr. Jones has taught at Indiana State University, Emory and Henry College and the West Virginia Institute of Technology. While at West Virginia Tech, Dr. Jones served as the Westmoreland Professor of Mining, an endowed professorship, and vice president of academic affairs.

Dr. Jones received his Bachelor's degree in physics from Fairmont State College, his Master's of Arts degree in geology from West Virginia University and his Ph.D in Geology from Miami (Ohio) University.

From 1980-1988, he owned and served as president of Technical Evaluation Consultants, Inc., a privately owned business specializing in providing science, technical and engineering services for business, industry, government agencies and the legal community.

Dr. Jones and his wife, Joyce, have two sons, Matthew and Michael.

# Dr. Eddie Aenchbacher Athletic Director



Dr. Eddie Aenchbacher begins his seventh full year as the athletic director for Armstrong Atlantic State University.

Dr. Aenchbacher's responsibilities include overseeing the entire athletic department and promoting Armstrong Atlantic State athletics in the community of Savannah.

Dr. Aenchbacher received his Bachelor's degree in physical education from Armstrong Atlantic State in 1979, where he was a standout student-athlete for the baseball team as a pitcher. He received his Master's degree and Doctorate of Education from the University of Georgia.

Along with his student-athlete experience at AASU, Dr. Aenchbacher also coached the Pirate cross country teams for five years and started the first AASU men's soccer team, which he coached for seven years.

During Dr. Aenchbacher's tenure as athletic director, AASU's athletic programs have had tremendous success in the classroom and on the playing field. Student-athletes

at AASU have excelled in academics with 48 percent earning a 3.0 grade point average or better. The overall grade point average of AASU student-athletes is 2.84, higher than the overall institutional GPA. AASU athletic teams are consistently ranked near the top of one of the nation's premier NCAA Division II conferences, the Peach Belt Conference, and in 2001-2002, sent five of eight athletic teams to the NCAA Championships and achieved a third-place ranking among PBC schools in the Sears Director's Cup, a national all-sports competition.

Dr. Aenchbacher has been married for 11 years to Michele and together they are the proud parents of two children, Jesse and Lainey.







# AASU Athletic Staff



### Dr. Donald Anderson Asst. Athletic **Director / Services**

Dr. Anderson's association with AASU since 1966 includes stints as an Associate Professor, Acting Head of the

Department of Education, Dean for Community Services and Registrar/Director of Admissions. Dr. Anderson joined the Athletic Department in 1992 and currently assists the AD with athletic eligibility and serves as academic advisor to AASU studentathletes. He was inducted to the AASU Athletic Hall of Fame as a Citation Award winner in 1996.

### Chad Jackson Director of Sports Communications

Chad Jackson begins his fourth year at AASU as Director of Sports Communications. A Jacksonville, Fla.,



native, Jackson joined the Pirates from UNC Wilmington, where he served as assistant SID for the 1998-99 year. He graduated from the University of North Florida in 1995 with a Bachelor's Degree in history and served as the primary matrix board operator for the NFL's Jacksonville Jaguars in the team's first three seasons.

### Dianne Lane Athletic Secretary

A native Savannahian, Dianne Lane has been at AASU for the past fifteen years. Lane attended the University of



Georgia and has been married to Ken Lane for 36 years. She has three children and five grandchildren, including two sets of twins - Tyler and Evan, and Parker and Dylan.

### Mylene Benito Head Athletic Trainer

Mylene Benito begins her second season as the head athletic trainer for AASU. A former AASU student-

athlete, Benito played for the Pirate volleyball squad from 1992 to 1996 and earned her bachelor's of science degree in health and physical education in 1998.

### Dr. Will Lynch Faculty Athletic Representative

Dr. Will Lynch begins his fifth full year as AASU's Faculty Athletic Representative. A native

of northern Michigan, Dr. Lynch came to AASU in 1993 and serves as an assistant professor in the Department of Chemistry and Physics. A three-year men's basketball starter and all-conference performer at Kalamazoo College, he earned undergraduate degrees in mathematics and chemistry in 1986, then received his Doctorate from Wayne State in 1991.

### Lynn **Roberts** Senior Women's Administrator

Lynn Roberts begins her third year as the Senior Women's Administrator for the AASU athletic department. A former

women's tennis coach from 1988-1991 for the Pirates, she currently serves as an assistant professor in the Department of Health and Physical Education and also serves as the chair of AASU's Student Athlete Advisory Committee. She is married to current AASU baseball coach Joe Roberts and together the couple have two sons, Brian and Eric.

### Joe Roberts Head Baseball Coach

Joe Roberts begins his 24th season as head baseball coach. Compiling an overall record of 945-427 (.689) in 23 seasons,

Roberts became the NCAA's youngest coach to reach 900 wins in 2001. A graduate of St. Andrews College, Roberts has led the Pirates to NCAA Division II regional play nine times, three trips to the DII College World Series and 23 consecutive winning seasons.

### Jeff Burkhamer Head Men's Basketball Coach

Jeff Burkhamer begins his first season as head coach of the AASU men's basketball squad. Burkhamer joins the Pirates

from Marshall University, where he served as associate head coach for the last three seasons, and is a former junior college Coach of the Year while at Santa Fe Community College in Gainesville, Fla.



### Marty **McDaniel** Head Softball Coach



Marty McDaniel is in his sixth season as AASU's head softball coach. In five years. McDaniel's teams have

compiled a 193-60 mark and earned two NCAA Championships berths in 2000 and 2002. McDaniel joined the AASU coaching ranks from UT-Chattanooga, where he served as an assistant coach to U.S. Olympic assistant Ralph Weekly for three seasons. McDaniel received his Bachelor's of Science degree from Carson Newman in 1989.

### Simon Earnshaw Head Tennis Coach

Simon Earnshaw begins his fourth season as the head coach of the highly successful men's and women's tennis programs.

A talented player, Earnshaw competed collegiately at Georgia College & State University and helped the Bobcats to four Top 10 seasons. Earnshaw earned his Bachelor's of Science degree in chemistry and Master's of Education in health and physical education from Georgia College & State.

### Alan Segal Head Volleyball Coach



Alan Segal begins his fourth season as head volleyball coach after leading AASU to back-toback NCAA Championships

appearance in 2000 and 2001, the first postseason volleyball appearances in school history. A graduate of Cal-State Sacramento, Segal is active in officiating as well, serving as one of the AVP's toprated officials over the past 10 years.


### Michael Butler Head Men's Golf Coach

Michael Butler begins his third year as head men's golf coach, leading the Pirates to a 2002 NCAA Championships

appearance. A former junior college All-America, Butler also runs the Southbridge Golf Academy at Southbridge Golf Club. A native of Savannah, Butler was recently named the 2001 Georgia PGA East Chapter Teacher of the Year.











Zandrique Cason has reached double figures in 51 of 55 career games

# Alumni Arena @ Armstrong Sports Center

The Armstrong Atlantic State University's athletic department prides itself on having one of the finest athletic facilities not only in the conference, but in the region as well.

AASU's Sports Center, completed in July of 1995, immediately became a top basketball complex by hosting the 1998 and 1999 Peach Belt Conference basketball tournaments.

This 82,000 square foot multipurpose building provides expanded academic offerings in spacious, modern surroundings. Students have

a three-station computer lab, a 1,965 square foot weight training/fitness center with 21 Cybex machine exercise stations and a free weight area; four new classrooms, and two 3,535 square foot activity areas.

AASU's athletic teams play home events in a 4,000 seat arena that contains theatre-type seating for all spectators, and also plays host to a wide variety of social and sporting events.

# Armstrong Sports Center Events

- 1998 & 1999 Peach Belt Conference Basketball Championships
- Georgia Special Olympics
- Georgia High School Basketball Regional Tournament
- Atlanta Hawks training camp
- Chamber of Commerce South Side Socials
- 5A Region Championships (Featuring 2001 No. 1 NBA pick Kwame Brown)
- 2002 AASU/Chatham Orthopaedic Basketball Classic

# Alumni Arena Women's Basketball Highs

### Individual

Most Points: 43 Demetria McClouden vs. Florida Tech, 12/3/98 Most Rebounds: 18 Demetria McClouden vs. Savannah St., 12/5/98 Most Points by Opposing Player: 38 Joanna Cuprys (KSU), 1/4/97 Most Rebounds by Opposing Player: 17 Tisha London (UNCP), 1/28/98

### Team

Most Points: 103 AASU vs. USC Aiken, 2/13/99 Most Points, Both Teams, Overtime: 200 Augusta St. (102) vs. Clayton St. (98), 2/19/99 Most Points, Both Teams, Regulation: 164 AASU (103) vs. USC Aiken (61), 2/13/99 Largest Victory Margin: 49 Francis Marion (92) vs. Clayton State (43), 2/24/98 Largest Victory Margin, AASU: 42 AASU (103) vs. USC Aiken (61), 2/13/99

# Lady Pirates @ Alumni Arena

Year	Record
1995-96	5-8
1996-97	8-5
1997-98	6-6
1998-99	9-6
1999-2000	6-6
2000-01	7-8
2001-02	7-6
7 Years	48-45



AASU's last three wins over ranked squads have come at Alumni Arena



# AASU Athletic Training



AASU athletic teams benefit from the fine athletic training staff, headed by medical director Dr. Spencer Wheeler and head athletic trainer Mylene Benito.

AASU's training room, part of the Armstrong Sports Center, sits adjacent to the fitness center and across the hall from the Pirate locker rooms. The room offers the most modern and advanced equipment to help players deal with injuries and rehabilitation.

# Training Center Administration





# Dr. Spencer Wheeler Team Physician

Dr. Spencer Wheeler is the medical director and team physician for Armstrong Atlantic's athletic teams. Dr. Wheeler completed his medical school training at the Medical College of Georgia in 1985, and his orthopaedic training at the University of Florida. Wheeler served two sports medicine fellowships; one at Johns Hopkins Institute and one in Sydney, Australia. Dr. Wheeler served as the head of athletic care in Atlanta for the 1996 Summer Olympics.



# Mylene Benito, ATC Head Athletic Trainer

Mylene Benito begins her second season as the head athletic trainer for AASU. A member of the National Athletic Trainers Association (N.A.T.A.), Benito's responsibilities include the rehabilitation and prevention of injuries to AASU athletes, and assigning athletic training coverage for all practices and games of the Pirates eight intercollegiate athletic teams.

A former AASU student-athlete, Benito played for the Pirate volleyball squad in 1992 and from 1994-1997 and earned her bachelor's of science degree in health and physical education in 1998. From Georgetown, Ontario, Mylene worked as a student and graduate assistant trainer in AASU's athletic training room from 1996-2000 and earned her master's degree in health science in 2000.

# Training Room Staff



J.C. Anderson, PT, ATC Curriculum Advisor



Mike Burns, ATC Graduate Assistant



Kristen Gibson, ATC Graduate Assistant



AASU outrebounded opponents by 4.4 per game last season

# 2002-03 Opponents - Peach Belt Conference



# Augusta State

Wednesday, February 5, 2003 5:30 p.m. Alumni Arena @ Armstrong Sports Center

Location: Augusta, GA Enrollment: 5,500 Colors: Royal Blue and White Conference: Peach Belt President: Dr. William A. Bloodworth Athletic Director: Clint Bryant Home Court (capacity): ASU Athletic Complex (2,216) 2001-2002 Record: 10-17 2001-2002 PBC Record: 5-14 (4th - North) Letterwinners Returning/Lost: 3/8 Head Coach: Greg Wilson Career Record: 82-54 Record at ASU: 32-47, 3 years Coach's Office Phone: (706) 731-7915 Assistant Coach: Temekia Morton SID: Joey Warren SID Phone: (706) 731-7925 SID FAX: (706) 737-1782 Web Address: www.aug.edu Series Record: ASU leads 21-18 Last Meeting: AASU 70-69 (1/30/02)

# Francis Marion

Thursday, January 2, 2003 5:30 p.m. Alumni Arena @ Armstrong Sports Center

Wednesday, January 22, 2003 5:30 p.m. Smith University Center, Florence, S.C.

Location: Florence, SC Enrollment: 3,513 Colors: Red, White and Blue **Conference:** Peach Belt President: Dr. Fred Carter Athletic Director: Murray Hartzler Home Court (capacity): Smith University Center (3,027) 2001-2002 Record: 16-11 2001-2002 PBC Record: 12-7 (T2nd - North) Letterwinners Returning/Lost: 4/7 Head Coach: Valecia Tedder Career Record: First Season Record at FMU: First Season Coach's Office Phone: (803) 661-1249 Assistant Coach: Janna Magette SID: Michael G. Hawkins SID Phone: (803) 661-1222 SID FAX: (803) 661-1219 Web Address: www.fmarion.edu Series Record: FMU leads 11-8 Last Meeting: AASU 50-48 (1/16/02)

# **Clayton State**

Saturday, December 7, 2002 5:30 p.m. Alumni Arena @ Armstrong Sports Center

Saturday, February 15, 2003 5:30 p.m. CC&SU Athletic Center, Morrow, Ga.

Location: Morrow, GA Enrollment: 5,000 Colors: Blue and Orange Conference: Peach Belt President: Dr. Thomas K. Harden Athletic Director: Mason Barfield Home Court (capacity): Athletic Center (2,000) 2001-2002 Record: 13-15 2001-2002 PBC Record: 8-11 (5th - South) Letterwinners Returning/Lost: 7/5 Head Coach: A.C. McCullers Career Record: 27-53 Record at CC&SU: 27-53, 3 years Coach's Office Phone: (770) 961-3669 **Assistant Coaches:** Greg Shook, Doug Crane SID: Gid Rowell SID Phone: (770) 960-4319 SID FAX: (770) 960-5127 Web Address: www.athletics.clayton.edu Series Record: CCSU leads 8-5 Last Meeting: AASU 65-53 (2/9/02)

# GC&SU

Wednesday, January 29, 2003 5:30 p.m. Centennial Center, Milledgeville, Ga.

Wednesday, February 26, 2003 5:30 p.m. Alumni Arena @ Armstrong Sports Center

Location: Milledgeville, GA Enrollment: 5,200 Colors: Hunter Green and Navy Blue **Conference:** Peach Belt President: Dr. Rosemary DePaolo Athletic Director: Dr. J. Stanley Aldridge Home Court (capacity): Centennial Center (4,071) 2001-2002 Record: 19-12 2001-2002 PBC Record: 11-8 (4th - South) Letterwinners Returning/Lost: 7/5 Head Coach: John Carrick Career Record: 327-214 Record at GC&SU: 327-214, 19 years Coach's Office Phone: (478) 445-1788 Assistant Coach: Jonathon Babaree SID: Brad Muller SID Phone: (478) 445-1779 SID FAX: (478) 445-1790 Web Address: www.gcsu.edu Series Record: GC&SU leads 36-15 Last Meeting: GC&SU 72-64 (3/2/02)

# Columbus State

Saturday, January 18, 2003 1:00 p.m. Frank G. Lumpkin Jr. Center, Columbus, Ga.

Saturday, February 22, 2003 5:30 p.m. Alumni Arena @ Armstrong Sports Center

Location: Columbus, GA Enrollment: 5,500 Colors: Red, White and Blue **Conference:** Peach Belt President: Dr. Frank D. Brown Athletic Director: Herbert Greene Home Court (capacity): Frank G. Lumpkin Jr. Center (4,500) 2001-2002 Record: 21-11 2001-2002 PBC Record: 12-7 (3rd - South) Letterwinners Returning/Lost: 5/4 Head Coach: Jay Sparks Career Record: 235-147 Record at CSU: 235-147, 13 years Coach's Office Phone: (706) 565-3669 **Assistant Coaches:** Samantha Williams, Rachel Young **SID:** Mike Peacock SID Phone: (706) 569-3434 SID FAX: (706) 569-3435 Web Address: athletics.colstate.edu Series Record: CSU leads 20-9 Last Meeting: CSU 73-63 (2/16/02)

# Kennesaw State

Saturday, February 8, 2003 2:00 p.m. Alumni Arena @ Armstrong Sports Center

Saturday, March 1, 2003 2:00 p.m. Spec Landrum Centre, Kennesaw, Ga.

Location: Kennesaw, GA Enrollment: 13,700 Colors: Black and Gold Conference: Peach Belt President: Dr. Betty L. Siegel Athletic Director: Dr. Dave Waples Home Court (capacity): Spec Landrum Centre (1,008) 2001-2002 Record: 17-10 2001-2002 PBC Record: 13-6 (T1st - South) Letterwinners Returning/Lost: 5/5 Head Coach: Colby Tilley Career Record: 606-171 Record at KSU: 154-51, 7 years Coach's Office Phone: (770) 423-6413 **Assistant Coaches:** Paula Skinner, Sarah Coleman SID: Mark Toma SID Phone: (770) 499-3217 SID FAX: (770) 423-6665 Web Address: www.ksuowls.com Series Record: KSU leads 16-10 Last Meeting: AASU 62-57 (2/28/02)

The Lady Pirates defeated KSU twice in one week last season





# Lander

Saturday, January 4, 2003 5:30 p.m. Finis Horne Arena, Greenwood, S.C.

Location: Greenwood, SC Enrollment: 2,900 Colors: Royal Blue and Gold **Conference:** Peach Belt President: Dr. Daniel W. Ball Athletic Director: Dr. Jeff May Home Court (capacity): Finis Horne Arena (2,500) 2001-2002 Record: 2-25 2001-2002 PBC Record: 1-18 (6th - North) Letterwinners Returning/Lost: 3/8 Head Coach: Jonathan Norton Career Record: First Season Record at LU: First Season Coach's Office Phone: (864) 388-8257 Assistant Coach: NVERSI La'Tocshia Campfield SID: Bob Stoner SID Phone: (864) 388-8962 SID FAX: (864) 388-8889 Web Address: www.lander.edu Series Record: AASU leads 17-3 Last Meeting: AASU 57-52 (12/1/01)

# USC Aiken

Wednesday, January 15, 2003 5:30 p.m. The Courthouse, Aiken, S.C.

Location: Aiken, SC Enrollment: 3,200 Colors: Cardinal, Navy and White Conference: Peach Belt Chancellor: Dr. Thomas Hallman Athletic Director: Randy Warrick Home Court (capacity): The Courthouse (2,500) 2001-2002 Record: 22-6 2001-2002 PBC Record: 16-3 (1st - North) Letterwinners Returning/Lost: 7/7 Head Coach: Mike Brandt Career Record: First Season Record at USCA: First Season Coach's Office Phone: (803) 641-3491 Assistant Coach: Dana Richter SID: Brad Fields SID Phone: (803) 641-3252 SID FAX: (803) 641-3759 Web Address: www.usca.edu Series Record: AASU leads 13-11 Last Meeting: USCA 74-61 (1/9/02)

# North Florida

Wednesday, February 12, 2003 5:30 p.m. UNF Arena, Jacksonville, Fla.

Wednesday, February 19, 2003 5:30 p.m. Alumni Arena @ Armstrong Sports Center

Location: Jacksonville, FL Enrollment: 13,500 Colors: Navy Blue and Gray **Conference:** Peach Belt Interim President: David Kline Athletic Director: Dr. Richard Gropper Home Court (capacity): UNF Arena (5,800) 2001-2002 Record: 20-9 2001-2002 PBC Record: 13-8 (T1st - South) Letterwinners Returning/Lost: 7/5 Head Coach: Mary Tappmeyer Career Record: 375-330 Record at UNF: 150-127, 10 years Coach's Office Phone: (904) 620-4667 **Assistant Coach:** Nancy Miller SID: B.J. Sohn SID Phone: (904) 620-4025 SID FAX: (904) 620-2836 Web Address: www.unf.edu Series Record: UNF leads 9-3 Last Meeting: UNF 67-59 (2/13/02)

# **USC Spartanburg**

Saturday, January 11, 2003 2:00 p.m. G.B. Hodge Center, Spartanburg, S.C.

Saturday, January 25, 2003 5:30 p.m. Alumni Arena @ Armstrong Sports Center

Location: Spartanburg, SC Enrollment: 3,800 Colors: Green, Black and White **Conference:** Peach Belt Chancellor: Dr. John C. Stockwell Athletic Director: Mike Hall Home Court (capacity): G.B. Hodge Center (1,535) 2001-2002 Record: 6-21 2001-2002 PBC Record: 4-15 (5th - North) Letterwinners Returning/Lost: 6/7 Head Coach: Laura Timmons Career Record: 50-56 Record at USCS: First Season Coach's Office Phone: (864) 503-5173 **Assistant Coaches:** Nikki Blassingame, Kristy Ray SID: Bill English SID Phone: (864) 503-5129 SID FAX: (864) 503-5127 Web Address: www.uscs.edu Series Record: USCS leads 15-9 Last Meeting: USCS 67-54 (1/19/02)

# UNC Pembroke

Monday, January 13, 2003 5:30 p.m. Alumni Arena @ Armstrong Sports Center

Saturday, February 1, 2003 5:30 p.m. Jones Athletic Complex, Pembroke, N.C.

Location: Pembroke, NC Enrollment: 3,900 Colors: Black and Gold **Conference:** Peach Belt Chancellor: Dr. Allen C. Meadors Athletic Director: Dr. Dan Kenney Home Court (capacity): Jones Athletic Complex (3,000) 2001-2002 Record: 18-9 2001-2002 PBC Record: 12-7 (T2nd - North) Letterwinners Returning/Lost: 4/4 Head Coach: Sandi Mitchell Career Record: 43-37 Record at UNCP: 43-37, 4 years Coach's Office Phone: (910) 521-6348 **Assistant Coach:** Temekia Morton SID: Pamela Mason SID Phone: (910) 521-6371 SID FAX: (910) 521-6551 Web Address: www.uncp.edu Series Record: AASU leads 12-6 Last Meeting: AASU 82-73 (2/23/02)

# FMU Sleep Inn Classic

## Tournament Pairings

Friday, Nov. 22 AASU vs. Pfeiffer, 5:00 p.m. Francis Marion vs. Anderson, 7:00 p.m. <u>Saturday, Nov.23</u> AASU vs. Anderson, 2:00 p.m. Francis Marion vs. Pfeiffer, 4:00 p.m.

# Pfeiffer

Location: Misenheimer, NC Nickname: Falcons Head Coach: Angie Morton 2001-2002 Record: 20-8 Series Record: First Meeting

### Anderson

Location: Spartanburg, SC Nickname: Trojans Head Coach: Russ Gregg 2001-2002 Record: 15-14 Series Record: First Meeting



AASU meets four teams for the first time ever in 2002-03

# 2002-03 Opponents - Non-Conference



# Fort Valley State

Saturday, December 21, 2002 6:00 p.m. Alumni Arena @ Armstrong Sports Center 2002 AASU/Chatham Orthopaedics Basketball Classic

Location: Fort Valley, GA Enrollment: 3,000 Colors: Royal Blue & Old Gold **Conference:** Southern Intercollegiate President: Dr. Kofi Lomotey Athletic Director: Gwendolyn Reeves Home Court (capacity): George N. Woodward Gym (2,500) 2001-2002 Record: 24-9 2001-2002 SIAC Record: 11-4 (2nd) Letterwinners Returning/Lost: 4/6 Head Coach: Lonnie Bartley Career Record: 380-143 Record at FVSU: 380-143, 18 years Coach's Office Phone: (912) 825-6622 SID: Russell Boone, Jr. SID Phone: (912) 825-6437 SID FAX: (912) 825-6106 Web Address: www.fvsu.edu Series Record: FVSU leads 10-0 Last Meeting: FVSU 53-47 (11/21/01)

# Spelman

Wednesday, January 8, 2003 6:00 p.m. Alumni Arena @ Armstrong Sports Center

Location: Atlanta, Ga. Enrollment: 3,000 Colors: Columbia Blue and White **Conference:** Independent President: Dr. Audrey F. Manley Athletic Director: La Von Mercer Home Court (capacity): Read Hall (350) 2001-2002 Record: 4-18 Letterwinners Returning/Lost: 4/7 Head Coach: LaVon Mercer Career Record: 36-56 Record at SC: 36-56, 3 years Coach's Office Phone: (404) 215-7924 SID: Shermeka Terry SID Phone: (404) 223-7595 SID FAX: (404) 223-7646 Web Address: www.spelman.edu Series Record: AASU leads 4-2 Last Meeting: AASU 90-56 (12/6/00)

# Rollins

Wednesday, December 4, 2002 7:00 p.m. Rollins Athletic Complex, Winter Park, Fla.

Location: Winter Park, FL Enrollment: 1,670 Colors: Royal Blue and Gold **Conference:** Sunshine State President: Dr. Rita Bornstein Athletic Director: Dr. J. Phillip Roach Home Court (capacity): Rollins Athletic Complex (5,000) 2001-2002 Record: 23-6 2001-2002 SSC Record: 11-3 (1st) Letterwinners Returning/Lost: 7/5 Head Coach: Glen Wilkes, Jr. Career Record: 346-116 **Record at RC: 346-116, 17 years** Coach's Office Phone: (407) 646-2476 **Assistant Coaches:** Tami Stark, Eddie Cole SID: Dean Hybl SID Phone: (407) 646-2661 SID FAX: (407) 646-1555 Web Address: www.rollins.edu Series Record: Rollins leads 4-3 Last Meeting: Rollins 89-66 (12/18/02)

# Valdosta State

Monday, December 30, 2002 7:00 p.m. Alumni Arena @ Armstrong Sports Center

Location: Valdosta, Ga. Enrollment: 9.250 Colors: Red and Black **Conference:** Gulf South President: Dr. Ronald M. Zaccari Athletic Director: Herb Reinhard Home Court (capacity): The Complex (5,350) 2001-2002 Record: 10-16 2001-2002 GSC Record: 4-12 (8th - East) Letterwinners Returning/Lost: 5/7 Head Coach: Kiley Hill Career Record: 40-39 Record at VSU: 25-28, 2 years Coach's Office Phone: (229) 333-5892 **Assistant Coaches:** Jennifer Head, Jennifer Acree **SID:** Steve Roberts SID Phone: (229) 333-5903 SID FAX: (229) 333-5972 Web Address: www.valdosta.edu Series Record: VSU leads 6-1 Last Meeting: AASU 58-56 (11/23/99)

# Shaw

Tuesday, December 17 7:00 p.m. C.C. Spaulding Gym, Raleigh, N.C.

Location: Raleigh, N.C. Enrollment: 3.500 Colors: Maroon and White Conference: CIAA President: Dr. Talbert O. Shaw Athletic Director: Alfonza L. Carter Home Court (capacity): C.C. Spaulding Gym (900) 2001-2002 Record: 15-13 2001-2002 CIAA Record: 8-8 (3rd - East) Letterwinners Returning/Lost: 7/3 Head Coach: Jacques Curtis Career Record: First Season Record at Shaw: First Season Coach's Office Phone: (919) 546-8597 **Assistant Coach:** Paulette King, James Hill SID: Donal Ware SID Phone: (919) 546-8279 SID FAX: (919) 546-8299 Web Address: www.shawbears.com Series Record: First Meeting

# Wingate

Friday, December 20, 2002 6:00 p.m. Alumni Arena @ Armstrong Sports Center 2002 AASU/Chatham Orthopaedics Basketball Classic

Location: Wingate, N.C. Enrollment: 1,400 Colors: Navy Blue and Old Gold **Conference:** South Atlantic President: Dr. Jerry McGee Athletic Director: Steve Poston Home Court (capacity): Cuddy Arena (2,300) 2001-2002 Record: 15-11 2001-2002 SAC Record: 6-8 (6th) Letterwinners Returning/Lost: 7/8 Head Coach: Johnny Jacumin Career Record: 483-172 Record at WU: 483-173, 22 years Coach's Office Phone: (704) 233-8172 **Assistant Coach:** Lacey Hart, Tricia Peckham SID: David Sherwood SID Phone: (704) 233-8186 **SID FAX:** (704) 233-5390 Web Address: www.wingate.edu Series Record: First Meeting

AASU has yet to win against Fort Valley State in 10 previous tries





# AASU Women's Basketball Media Services

The Office of Sports Communications at Armstrong Atlantic State University thank you for your interest in AASU women's basketball. Should you need any further assistance in covering the Pirates during the 2002-2003 season, please do not hesitate to contact us:

> Office of Sports Communications Armstrong Atlantic State University Chad Jackson, Director 11935 Abercorn Street Savannah, GA 31419 Phone: (912) 961-3255 Fax: (912) 921-5571 email: jacksoch@mail.armstrong.edu

Thanks again for your coverage of the Pirates throughout the season.

Chad Jackson Director of Sports Communications

# Media Credentials

Media credentials for photo and press are not needed, however seating on press row is limited. Requests for press row seating must be made in advance to Director of Sports Communications Chad Jackson via fax, email or phone at least two (2) days prior to each contest.

## Radio Broadcasts

Opposing teams wishing to broadcast from Alumni Arena at the Armstrong Sports Center are welcome, however lines are limited. If you are planning on broadcasting an upcoming game, please contact Chad Jackson at least two (2) days prior to your contest.

## Pre-Game Interviews

Requests for interviews with Armstrong Atlantic State players and coaches should be directed to Director of Sports Communications Chad Jackson. Arrangements will be made for players to call media members if a phone interview is requested - it is the AASU Athletic Department policy not to publicize student-athlete's home phone numbers.

## Game Services

The Office of Sports Communications staff will furnish media representatives with game programs, pregame notes and statistics, in addition to halftime and final game statistics and play-by-play.



### Press Area

The designated press area for Alumni Arena at the Armstrong Sports Center are on either side of the court. Seats are marked prior to each game and we ask that members of the media adhere to seating arrangements during the contest. Photo areas are at the baseline of either basket, but not directly behind the basket. The balconies above each

basket are also accessible for photographers - an elevator is located at the southeast corner of the Arena.

Two press row phone lines are available for media members wishing to file from courtside. The numbers are (912) 921-5572 and (912) 921-5473. One phone will be provided on the officials' side of the court for each contest.

# Post-Game Interviews

The Armstrong Atlantic State women's basketball locker rooms are closed to the media. Head coach Roger Hodge and requested players will be brought out for postgame interviews following a 10-minute cooling off period.

# AASU Local Media Coverage

### **Print:**

Savannah Morning News Beat Writer: Jim Thomas Phone: (912) 652-0350 Fax: (912) 234-6522

### **Broadcast:**

WSAV-TV 3 (NBC) Sports Director: Jesse Blanco Phone: (912) 651-0300 WTOC-TV 11 (CBS) Sports Director: Rick Snow Phone: (912) 234-1111 WJCL-TV 22 (ABC) / WTGS-TV 28 (Fox) Sports Director: Brady Poscik / Rick Nyman Phone: (912) 921-222 / (912) 925-2287





# 2002-03 Season Review

Ò

The AASU women's basketball team finished the 2001-2002 season with an 11-18 overall record, but won seven Peach Belt Conference games, the most in the last five seasons, and made Conference history by becoming the first No. 6 seed - men or women - to advance to the PBC Tournament semifinals.

The Lady Pirates struggled out of the gate, dropping their first five games, but rebounded to win four of their next five, including a season-series sweep of cross-town rival Savannah State.

AASU then pulled off its second win over a ranked team in as many seasons as the Lady Pirates shocked defending PBC champion and NCAA Division II Final Four participant Columbus State, 61-45, at home on January 12.

The Lady Pirates would endure three separate threegame losing streaks in conference play after that, but sandwiched around the streaks were some exciting victories - a 50-48 win against perennial PBC power Francis



Senior Lexie Martin scored her 1,000th point at Kennesaw State on February 2, 2002. Martin finished her AASU career as the Lady Pirates' fourth all-time leading scorer with 1,119 career points.

Marion and a last-second 70-69 win at Augusta State in which senior Lexie Martin drained a baseline shot with no time left for the victory.

On the final day of the regular season, the Lady Pirates picked up some needed momentum heading into the PBC tournament with a 75-68 win over Kennesaw State. AASU's first win over the Lady Owls since 1996-



Shaletra and Shanetra Hodge combined to average 16.1 points and 9.8 rebounds per game in their first season with AASU.

97, a span of 11 contests.

The Lady Pirates entered the PBC Tournament as the No. 6 seed from the South Division and knocked off the No. 3 seed from the North Division. UNC Pembroke, 82-73 in the first round. AASU then followed up their victory with their second win over the South Division's No. 1 seed, Kennesaw State, in a span of six days, defeating the Lady Owls, 62-57.

The wins represented the first time a

No. 6 seed had won two games at the league championships and gave the Lady Pirates their fourth trip to the PBC Tournament semifinals in school history. AASU played hard in the semifinals but fell short to eventual PBC Tournament champion Georgia College & State University, 72-64.

Junior Zandrique Cason capped another standout year for the Lady Pirates, earning All-PBC and All-PBC Tournament honors as she led the league in rebounding for the second consecutive season, averaging 10.6 boards per game to go along with her 15.4 points per game. Cason's 448 points were the eighth-most single-season total in school history and her 308 rebounds were the fourth-most in school history. In just two seasons, Cason already ranks in the top 10 in six separate categories for the Lady Pirates and needs just 119 points for 1,000 in her AASU career.

Senior Lexie Martin reached the magical plateau of 1,000 career points on February 2 at Kennesaw State and ended her four-year career at AASU with 1,119 career points, fourth-best all-time. Martin also finished as the Lady Pirates' all-time leading free throw shooter, hitting 76.8 percent of her career free throws.

The Houma, La., native also finished as AASU's second-leading three-point shooter and steals artist, while also finishing third in assists and fourth in games played.

The Lady Pirates also said good-bye to Melissa Germany, who graduated from AASU in 2002 and ended her three-year playing career as the school's fifth-leading shot blocker all-time.

Lexie Martin became AASU's sixth 1,000 point scorer on Feb. 2, 2002



# **2001-2002** Armstrong Atlantic State Game Results Overall: 10-16 • Home: 7-8 • Away: 3-7 • Neutral: 0-1 • PBC: 5-11

•••		, , , , , , , , , , , , , , , , , , ,		
DATE	OPPONENT	SCORE	HIGH SCORER	HIGH REBOUNDER
11/16/01	% FAYETTEVILLE STATE	L 76-91	Becky Tompkins (16)	Zandrique Cason (7)
11/17/01	% FERRIS STATE	L 65-76	Shanetra Hodge (12)	Marloes Renskers (9)
11/21/01	at Fort Valley State	L 47-53	Zandrique Cason (20)	Zandrique Cason (24)
11/24/01	at Nicholls State	L 51-62	Zandrique Cason (16)	Zandrique Cason (8)
11/28/01	* at Francis Marion	L 56-80	Zandrique Cason (11)	Zandrique Cason (9)
12/1/01	* LANDER	W 57-52	Zandrique Cason (14)	Zandrique Cason (15)
12/4/01	SAVANNAH STATE	W 69-48	Shanetra Hodge (19)	Zandrique Cason (9)
12/10/01	at Savannah State	W 46-45	Zandrique Cason (16)	Renskers and Cason (8)
12/19/01	at Lenoir-Rhyne	L 62-76	Zandrique Cason (14)	Zandrique Cason (14)
1/5/02	* USC SPARTANBURG	W 66-52	Shaletra Hodge (14)	Ebony McMullen (9)
1/7/02	* at UNC Pembroke	L 75-77 OT	Zandrique Cason (23)	Zandrique Cason (14)
1/9/02	* USC AIKEN	L 61-74	Zandrique Cason (18)	Zandrique Cason (14)
1/12/02	* COLUMBUS STATE	W 61-45	Zandrique Cason (17)	Zandrique Cason (14)
1/16/02	* FRANCIS MARION	W 50-48	Lexie Martin (14)	Shaletra Hodge (12)
1/19/02	* at USC Spartanburg	L 54-67	Lexie Martin (22)	Zandrique Cason (6)
1/23/02	* GC&SU	L 58-66	Lexie Martin (17)	Zandrique Cason (10)
1/26/02	* UNC PEMBROKE	L 53-56	Zandrique Cason (21)	Zandrique Cason (13)
1/30/02	* at Augusta State	W 70-69	Lexie Martin (22)	Zandrique Cason (14)
2/2/02	* at Kennesaw State	L 69-72	Zandrique Cason (25)	Zandrique Cason (8)
2/4/02	* at Clayton State	L 50-64	Zandrique Cason (12)	Lexie Martin (8)
2/6/02	* NORTH FLORIDA	L 64-71	Lexie Martin (16)	Shaletra Hodge (7)
2/9/02	* CLAYTON STATE	W 65-53	Shanetra Hodge (16)	Shan. Hodge and Cason (6)
2/13/02	* at North Florida	L 59-67	Zandrique Cason (14)	Zandrique Cason (23)
2/16/02	* at Columbus State	L 63-73	Zandrique Cason (18)	Zandrique Cason (13)
2/20/02	* at GC&SU	L 65-68	Zandrique Cason (21)	Zandrique Cason (13)
2/23/02	* KENNESAW STATE	W 75-68	Shaletra Hodge (17)	Zandrique Cason (9)
2/26/02	\$ vs. UNC Pembroke	W 82-73	Shanetra Hodge (23)	Shaletra Hodge (8)
2/28/02	\$ vs. Kennesaw State	W 62-57	Cason and Shal. Hodge (16	5)Kristin Brewer (10)
3/2/02	\$ vs. GC&SU	L 64-72	Zandrique Cason (19)	Zandrique Cason (9)
* - Peach Be	elt Conference Games			

% - AASU Lady Pirate/Chatham Orthopaedic TipOff Classic

\$ - Peach Belt Conference Championships (Columbus, Ga.)

# 2001-2002 Lady Pirate Cumulative Statistics

Player	GP/GS	MIN	FG-FGA	РСТ	3PMG-3PA	РСТ	FT-FTA	РСТ	OR-DR-TR	RPG	ТР	PPG	AST	то	BS	ST
Zandrique Cason	29/29	925	154-373	.413	8-25	.320	132-200	.660	97-211-308	10.6	448	15.4	46	111	31	37
Shanetra Hodge	29/29	829	95-249	.382	27-95	.284	41-61	.672	45-74-119	4.1	258	8.9	37	78	1	32
Lexie Martin	27/24	786	71-211	.336	32-104	.308	66-86	.767	26-50-76	2.8	240	8.9	66	93	0	59
Shaletra Hodge	29/28	706	86-183	.470	3-7	.429	33-67	.493	59-105-164	5.7	208	7.2	27	62	7	25
Kristin Brewer	29/1	522	52-159	.327	31-101	.307	45-61	.738	26-49-75	2.6	180	6.2	41	49	1	12
Marloes Renskers	29/25	826	61-123	.496	3-21	.143	20-36	.556	20-73-93	3.2	145	5.0	98	87	4	49
Becky Thrift	29/4	491	51-155	.329	6-34	.176	27-48	.563	24-61-85	2.9	135	4.7	29	53	8	22
Ebony McMullen	25/0	227	25-44	.568	0-0	.000	5-12	.417	34-40-74	3.0	55	2.2	9	15	10	6
Rachel Baker	25/0	191	18-35	.514	0-1	.000	7-12	.583	13-30-43	1.7	43	1.7	7	15	26	3
Becky Tompkins	5/4	132	14-36	.389	6-19	.316	7-12	.583	10-15-25	5.0	41	8.2	5	26	1	2
Eliza Kucharska	16/0	62	9-14	.643	2-3	.667	1-6	.167	2-8-10	0.6	21	1.3	3	15	0	2
Bethany Sales	20/0	67	3-8	.375	0-0	.000	6-12	.500	6-8-14	0.7	12	0.6	2	12	0	7
Melissa Germany	13/1	61	3-13	.231	2-7	.286	1-4	.250	1-5-6	0.5	9	0.7	1	11	0	1
TOTALS	29/29	5825	642-1603	.400	120-417	.288	391-617	.634	410-791-1201	41.4	1795	61.9	371	641	89	257



AASU shocked No. 13-ranked Columbus State, 61-45, on Jan. 12



# 2000-2001 Player Highs

POINTS	25	Zandrique Cason at Kennesaw State (2/2/02)
FIELD GOALS MADE	10	Shanetra Hodge vs. UNC Pembroke (2/26/02)
FIELD GOALS ATTEMPTED	25	Zandrique Cason at Fort Valley State (11/21/01)
3 PT FIELD GOALS MADE	5	Kristin Brewer vs. USCA (1/9/02) and Lexie Martin at ASU (1/30/02)
3 PT FIELD GOAL ATTEMPTED	10	Kristin Brewer at Columbus State (2/16/02)
FREE THROWS MADE	12	Lexie Martin at USC Spartanburg (1/19/02)
FREE THROW ATTEMPTS	15	Zandrique Cason vs. Columbus State (1/12/02)
REBOUNDS	24	Zandrique Cason at Fort Valley State (11/21/01)
ASSISTS	8	Lexie Martin vs. USC Aiken (1/9/02)
STEALS	6	Lexie Martin vs. UNC Pembroke (2/26/02)
BLOCKED SHOTS	5	Rachel Baker vs. GC&SU (3/2/02)
TURNOVERS	13	Lexie Martin vs. Fayetteville State (11/16/01)
FOULS	5	Five times.

# 2000-2001 Team Highs

### **Armstrong Atlantic State**

POINTS	82
FIELD GOALS MADE	3
FIELD GOAL ATTEMPTS	70
FIELD GOAL PERCENTAGE	.5
3 PT FIELD GOALS MADE	9
	9
3 PT FG ATTEMPTS	23
3 PT FG PERCENTAGE	.5
FREE THROWS MADE	29
FREE THROW ATTEMPTS	30
	30
FREE THROW PERCENTAGE	.8
REBOUNDS	6
ASSISTS	20
STEALS	1'
TURNOVERS	3
	3
FOULS	2
<b>OPPONENTS</b>	
DOINTO	0
POINTS	9
FIELD GOALS MADE	34
FIELD GOALS MADE FIELD GOAL ATTEMPTS	34 7.
FIELD GOALS MADE	34 71 .5
FIELD GOALS MADE FIELD GOAL ATTEMPTS FIELD GOAL PERCENTAGE	34 7. .5 .5
FIELD GOALS MADE FIELD GOAL ATTEMPTS FIELD GOAL PERCENTAGE 3 PT FIELD GOALS MADE	34 7. .5 .5 1.
FIELD GOALS MADE FIELD GOAL ATTEMPTS FIELD GOAL PERCENTAGE 3 PT FIELD GOALS MADE 3 PT FG ATTEMPTS	34 7. .5 .5 1. 2
FIELD GOALS MADE FIELD GOAL ATTEMPTS FIELD GOAL PERCENTAGE 3 PT FIELD GOALS MADE 3 PT FG ATTEMPTS 3 PT FG PERCENTAGE	34 7: .5 .5 1: 2'
FIELD GOALS MADE FIELD GOAL ATTEMPTS FIELD GOAL PERCENTAGE 3 PT FIELD GOALS MADE 3 PT FG ATTEMPTS 3 PT FG PERCENTAGE FREE THROWS MADE	34 73 .5 .5 12 27 .5 22
FIELD GOALS MADE FIELD GOAL ATTEMPTS FIELD GOAL PERCENTAGE 3 PT FIELD GOALS MADE 3 PT FG ATTEMPTS 3 PT FG PERCENTAGE FREE THROWS MADE FREE THROW ATTEMPTS	34 7. .5 .5 1. 2' .5 2. 3
FIELD GOALS MADE FIELD GOAL ATTEMPTS FIELD GOAL PERCENTAGE 3 PT FIELD GOALS MADE 3 PT FG ATTEMPTS 3 PT FG PERCENTAGE FREE THROWS MADE FREE THROW ATTEMPTS FREE THROW PERCENTAGE	34 7: .5 .5 1: 2' .5 2: 3 .9
FIELD GOALS MADE FIELD GOAL ATTEMPTS FIELD GOAL PERCENTAGE 3 PT FIELD GOALS MADE 3 PT FG ATTEMPTS 3 PT FG PERCENTAGE FREE THROWS MADE FREE THROW ATTEMPTS FREE THROW PERCENTAGE REBOUNDS	34 7. .5 .5 .5 .5 .5 .5 .5 .5 .5 .5 .5 .5 .5
FIELD GOALS MADE FIELD GOAL ATTEMPTS FIELD GOAL PERCENTAGE 3 PT FIELD GOALS MADE 3 PT FG ATTEMPTS 3 PT FG PERCENTAGE FREE THROWS MADE FREE THROW ATTEMPTS FREE THROW PERCENTAGE REBOUNDS ASSISTS	34 7. .5 .5 .5 .5 .5 .5 .5 .5 .5 .5 .5 .5 .5
FIELD GOALS MADE FIELD GOAL ATTEMPTS FIELD GOAL PERCENTAGE 3 PT FIELD GOALS MADE 3 PT FG ATTEMPTS 3 PT FG PERCENTAGE FREE THROWS MADE FREE THROW ATTEMPTS FREE THROW PERCENTAGE REBOUNDS ASSISTS STEALS	34 7. .5 .5 .5 .5 .5 .5 .5 .5 .5 .5 .5 .5 .5
FIELD GOALS MADE FIELD GOAL ATTEMPTS FIELD GOAL PERCENTAGE 3 PT FIELD GOALS MADE 3 PT FG ATTEMPTS 3 PT FG PERCENTAGE FREE THROWS MADE FREE THROW ATTEMPTS FREE THROW PERCENTAGE FREE THROW PERCENTAGE STEALS TURNOVERS	34 7. .5 .5 1. 22 .5 22 3 .5 22 3 .9 49 20 20 21
FIELD GOALS MADE FIELD GOAL ATTEMPTS FIELD GOAL PERCENTAGE 3 PT FIELD GOALS MADE 3 PT FG ATTEMPTS 3 PT FG PERCENTAGE FREE THROWS MADE FREE THROW ATTEMPTS FREE THROW PERCENTAGE REBOUNDS ASSISTS STEALS	34 7. .5 .5 .5 .5 .5 .5 .5 .5 .5 .5 .5 .5 .5

82	VS.	UNC Pembroke	2/26/02	AASU 82-73
31	at	UNC Pembroke	1/7/02	UNCP 77-75 ot
70	at	GC&SU	2/20/02	GC&SU 68-65
.536	vs.	UNC Pembroke	2/26/02	AASU 82-73 (30-of-56)
9	vs.	USC Aiken	1/9/02	USCA 74-61
9	at	Augusta State	1/30/02	AASU 70-69
23	at	Clayton State	2/4/02	CCSU 64-50
.563	at	Augusta State	1/30/02	AASU 70-69 (9-of-16)
29	at	USC Spartanburg	1/19/02	USCS 67-54
36	vs.	Ferris State	11/17/01	FSU 76-65
36	at	USC Spartanburg	1/19/02	USCS 67-54
.806	at	USC Spartanburg	1/19/02	USCS 67-54 (29-of-36)
61	at	Fort Valley State	11/21/01	FVSU 53-47
20	vs.	Fayetteville State	11/16/01	FSU 91-76
17	vs.	Lander	12/1/01	AASU 57-52
38	vs.	Fayetteville State	11/16/01	FSU 91-76
38	at	Fort Valley State	11/21/01	FVSU 53-47
25	vs.	Fayetteville State	11/16/01	FSU 91-76
		-		
91	vs.	Fayetteville State	11/16/01	FSU 91-76
34	vs. vs.	Fayetteville State	11/16/01	FSU 91-76
73	at	UNC Pembroke	1/7/02	UNCP 77-75 ot
.500	at	Francis Marion	11/28/01	FMU 80-56 (30-of-60)
.500	at	GC&SU	2/20/02	GC&SU 68-65 (27-of-54)
12	vs.	USC Aiken	1/9/02	USCA 74-61
27	vs.	USC Aiken	1/9/02	USCA 74-61
.500	at	GC&SU	2/20/02	GC&SU 68-65 (9-of-18)
22	at	Lenoir-Rhyne	12/19/01	LRC 76-62
31	vs.	Fayetteville State	11/16/01	FSU 91-76
.944	vs.	GC&SU	1/23/02	GC&SU 66-58 (17-of-18)
49	at	Savannah State	12/10/01	AASU 46-45
21	vs.	Kennesaw State	2/28/02	AASU 62-57
20	vs.	Fayetteville State	11/16/01	FSU 91-76
28	vs.	Lander	12/1/01	AASU 57-52
27	vs.	Ferris State	11/17/01	FSU 76-65
27	at	USC Spartanburg	1/19/02	USCS 67-54

Cason's 24 rebounds vs. FVSU were the second most in DII last season 🦉



# The Peach Belt Conference

Since its inception in 1991, the Peach Belt Conference has worked tirelessly to become one of the elite conferences in NCAA Division II. Now entering its 12th season with 17 national championships and 15 national finalists, the PBC has accomplished that goal.

Starting with only two championships in 1991, in men's and women's basketball, the conference has expanded to 12 championship sports with the addition of women's soccer in the fall of 2000.

The conference traces its roots back to November of 1988 when 11 schools first met in Greenville, S.C. to form a Division II conference. Following a second meeting on Dec. 3, 1989, five of those 11 schools, plus two others, formed the Peach Belt and begin play in 1991.

The Peach Belt was less than a year old before capturing a national championship. The Columbus State golf team took the honor by winning the 1992 national crown, the first of three golf championships the Cougars own.

The PBC has seen continued success in all sports with national rankings and multiple NCAA appearances in every sport last season, including a national championship for the Columbus State baseball team and a national championship finals appearance by the Armstrong Atlantic State women's tennis team.

The seven charter members of the conference were Armstrong Atlantic State University, Columbus State University, Francis Marion University, Georgia College & State University, Lander University, USC Aiken and USC Spartanburg. The name Peach Belt Athletic Conference was adopted in January of 1990 and modified to Peach Belt Conference in May of 2000.

Augusta State joined the conference in 1991 and UNC Pembroke became the ninth member on July 1, 1992. They were followed by Kennesaw State University on July 1, 1994, Clayton College & State University on July 1, 1995 and the University of North Florida on July 1, 1997, to bring the current membership to 12 institutions.

Former Augusta State basketball coach and athletic director Marvin Vanover was named the interim commissioner in April, 1990, and served in that capacity until his appointment as the conference's first full-time commissioner in July of 1991. He established the conference office in Augusta, Ga., which houses the commissioner and his staff.

Dr. Allen C. Meadors, chancellor of the University of North Carolina at Pembroke, is the president of the Peach Belt in 2002-03.

The conference currently holds championships in 12 sports, six for men and six for women. They are men's and women's cross country, men's and women's soccer, volleyball, men's and women's basketball, men's and women's tennis, baseball, softball and men's golf.

### Peach Belt Members

Armstrong Atlantic State University Augusta State University Clayton State College & University Columbus State University Francis Marion University Georgia College & State University Kennesaw State University Lander University University of North Carolina at Pembroke University of North Florida University of South Carolina at Aiken University of South Carolina at Spartanburg



# Peach Belt Conference Quick Facts

Address: P.O. Box 204290 Augusta, GA 30917-4290 Founded: December 3, 1989 Phone Number: (706) 860-8499 Fax Number: (706) 650-8113 Website: www.peachbelt.com

Commissioner Marvin Vanover Director of Media Relations Ken Gerlinger Administrative Assistant Susan Curwen

# Peach Belt Conference National Champions

## Baseball

Kennesaw State	1994
Kennesaw State	1996
Columbus State	2002

### Men's Golf

Columbus College	1992
Columbus College	1994
Columbus State	1997

## Men's Tennis

1995

1996

1997

1998

1999 2000

Lander University
Lander University

## Women's Tennis

Armstrong State	1995
Armstrong State	1996

# Softball

1995

1996

Kennesaw State Kennesaw State

# The Peach Belt Conference





South Atlantic Regional					
First Round					
N.C. Central 74, GC&SU 56					
Semifinals					
N.C. Central 79, USCA 61					
Championship					
Mars Hill 69, N.C. Central 64					

# 2001-02 Peach Belt Conference Standings

### North Division

School	PBC Games	Home	Away	All Games	Home	Away	Neut
USC Aiken	16-3 .842	10-0	6-3	22-6 .786	13-1	7-3	2-2
Francis Marion	12-7 .632	8-3	4-4	16-11 .593	12-3	4-8	0-0
UNC Pembroke	12-7 .632	7-2	5-5	18-9 .667	9-2	7-6	2-1
Augusta State	5-14 .263	2-7	3-7	10-17 .370	5-7	3-7	2-3
USC Spartanburg	4-15 .211	4-6	0-9	6-21 .222	5-8	1-12	0-1
Lander	1-18 .053	1-8	0-10	2-25 .074	2-11	0-13	0-1
South Divisio	n						
School	PBC Games	Home	Away	All Games	Home	Away	Neut
Kennesaw State	13-6 .684	8-2	5-4	17-10.630	10-4	6-5	1-1
North Florida	13-6 .684	6-3	7-3	20-9 .690	10-4	9-4	1-1
Columbus State	12-7 .632	6-2	6-5	21-11 .656	13-3	6-6	2-2
GC&SU	11-8 .579	8-2	3-6	19-12 .613	11-2	3-7	5-3
Clayton State	8-11 .421	6-4	2-7	13-15 .464	9-5	3-8	1-2
Armstrong Atl. St	ate 7-12 .368	6-4	1-8	11-18 .379	7-6	2-11	2-1

# 2001-02 PBC Statistical Leaders

Scoring							
Player (Team)		G	FG	3FG	FT	Pts	PPG
1. Ginnell Curtis (UNCP)	)	26	219	30	115	583	22.4
2. Jennifer Lance (UNCP	)	27	191	0	114	496	18.4
3. Betsy Foy (GC&SU)		31	142	72	210	566	18.3
4. Skye Barber (UNF)		29	194	0	139	527	18.2
5. Julie Szabo (USCA)		28	146	83	101	476	17.0
6. Denisha Ferguson (KS	U)	27	181	0	79	441	16.3
7. Zandrique Cason (AA	ASU)	29	154	8	132	448	15.4
8. Catreia Shaw (CC&SU	ſ)	28	164	2	85	415	14.8
9. Krissy Hatfield (LU)		24	128	0	82	338	14.1
10. Malgorzata Morka (K	SU)	26	127	55	47	356	13.7
Rebounding		A	sists				
Player (Team)	RPG	Pl	ayer	(Team,	)	A	PG
1. Cason (AASU)	10.6	1.	Cornw	vell (US	SCA)	4	.96
2. Ferguson (KSU)	10.3	2.	Laven	der (UN	NF)	4	.55
3. Shaw (CC&SU)	9.8	3.	Cleave	eland (O	GC&S	U) 4	.52
4. Johnson (FMU)	9.7	4.	Curtis	(UNCI	<b>?</b> )	4	.38
5. Barber (UNF)	9.6	5.	Marsh	I (UNC	P)	4	.37
6. Lance (UNCP)	9.5						
7. White (LU)	8.1	St	eals				
8. Hatfield (LU)	8.0			(Team,		S	<b>PG</b>
9. Brown (CC&SU)	7.8			r (CSU)		3	.38
10. Foy (GC&SU)	7.5	2.	Cornv	vell (US	SCA)		.80
		3.	Barbe	r (UNF	)	2	.79
Blocked Shots		4.	Pucke	tt (CC&	zSU)	2	.67
Player (Team)	BPG	5.	Curtis	(UNCI	2)	2	.46
1. Johnson (FMU)	2.26						
2. Brown (CSU)	2.17			oal Pci			
3. White (LU)	2.07			(Team,		F	СТ
4. Shaw (CC&SU)	1.64			ld (LU)			512
5. Lance (UNCP)	1.59			(CC&S	· ·		599
				r (UNF			545
		4.	Lance	(UNCI	2)		526

# 2001-02 All-Peach Belt Team

### First Team

Skye Barber, North Florida Denisha Ferguson, Kennesaw State Ginnell Curtis, UNC Pembroke Jami Cornwell, USC Aiken Julie Szabo, USC Aiken Betsy Foy, GC&SU

### Second Team

Jennifer Lance, UNC Pembroke Zandrique Cason, Armstrong Atlantic State Christy Thomas, Francis Marion Mikel Taylor, North Florida Catreia Shaw, Clayton State Candace Turner, Columbus State

**Player of the Year:** Skye Barber, North Florida **Freshman of the Year:** Apryl Brown, Clayton State **Coach of the Year:** Phil Stern, USC Aiken

# 2001-02 Players of the Week

Nov. 27	Ginnell Curtis
Dec. 4	Catreia Shaw
Dec. 10	Skye Barber
Jan. 7	Ginnell Curtis
Jan. 14	Zandrique Cason
Jan. 21	Jami Cornwell
Jan. 28	Skye Barber
Feb. 4	Betsy Foy
Feb. 11	Denisha Ferguson
Feb. 18	Courtney Favors
Feb. 25	Julie Szabo

UNC Pembroke Clayton State North Florida UNC Pembroke **Armstrong Atlantic State** USC Aiken North Florida GC&SU Kennesaw State Columbus State USC Aiken

Cason is AASU's first two-time All-PBC player since Yolanda Oliver

.516

5. Johnson (FMU)





# Peach Belt Conference Year-By-Year

1990-1991	1991-1	992	1992-1993				
TEAMPBCYEAR1. USCA9-324-62. USCS7-518-10GC7-518-11GC7-518-114. ASC5-710-14Lander5-720-8FMU5-717-12Sherita Ballard, GCDeedra Howard, USCS7. Columbus3-98-17Player of the YearTisha England, USCASecond Team All-PBCAngelina Tate, USCABernadette Hill, GCCoach of the YearToni Bell-Yon, ASC	TEAM         PBC         YEAR           1. Augusta         12-2         23-6           GC         12-2         22-7           3. USCA         9-5         18-11           4. FMU         6-8         18-12           5. ASC         5-9         14-13           USCS         5-9         12-16           7. Columbus 4-10         10-16	First Team All-PBC Renee Rice, ASC Tisha England, USCA Mary Jackson, FMU Jametria Hannah, USCS Lorain Truesdale, LU Second Team All-PBC Allison Barry, GC Tracey Strange, AC Kay Sanders, AC	TEAM         PBC         YEAR           1. USCS *         16-0         28-3           2. Augusta         14-2         24-5         I           3. ASC         10-6         16-10         1           4. GC         8-8         17-11         1           5. Lander         7-9         11-16         10-17           6. Columbus         6-10         12-15         10-17           7. Pembroke         5-11         10-17         11-17           9. USCA         3-13         8-18         Kennesaw         0-0         19-11	First Team All-PBC Deedra Howard, USCS Lorian Truesdale, LU Jeanette Polk, AC LaTanya Sandifer, GC Valerie Scott, USCS Kay Sanders, AC Econd Team All-PBC April Haskins, CC Yolanda Oliver, ASC			
Tammy Holder, USCS Melissa Lewis, Lander Mary Jackson, FMU 1993-1994	Renee Rice, ASC Coach of the Year Lowell Barnhart, AC 1994-1	Angie Davis, CC Robin Edwards, AC Fenissa Rice, FMU <b>995</b>	Player of the Year Deedra Howard, USCS Coach of the Year Peggy Sells, USCS 1995-1	Tracey Strange, AC Iris Bethea, PSC Jennifer Teeple, ASC Vivian Edwards, CC			
TEAM PBC YEAR	TEAM PBC YEAR		TEAM PBC YEAR				
1. USCS *15-127-42. Columbus12-420-93. ASC11-517-94. Augusta9-716-11Valerie Scott, USCS5. GC8-816-12Iris Bethea, PSCUSCA8-815-12Jeanette Polk, AC7. Pembroke4-126-19Kathleen Shriver, CC8. Lander3-139-18Dwanna Gardner, AC9. FMU2-146-21Dwanna Gardner, ACKennesaw0-018-11Kim Moody, GCKockie of the YearMeredith Sisson, USCSSonya Cato, USCAValerie Scott, USCSAmy Totten, GC	4. Kennesaw 12-6 15-12 5. FMU 8-10 11-15 1 6. ASC 8-10 12-17 7. USCA 7-11 12-15 GC 7-11 11-17 9. Pembroke 5-13 8-18 10. Lander 1-17 4-22 1 * NCAA participant <b>Rookie of the Year</b> Se		4. Augusta 11-7 19-9 5. USCS 10-8 14-13 6. Pembroke 9-9 15-12 Columbus 9-9 13-15 8. ASC 7-11 9-18 9. Lander 3-15 9-15 10. USCA 2-16 3-23 Clayton 0-0 13-15 * NCAA participant Se Rookie of the Year Carrie Long, CC Player of the Year	First Team All-PBC Hayley Lystlund, AC Kisha Conway, FMU Andrea Cox, PSC Alicia Wilson, GC Sarah McAllister, KSC Lawanna Monday, AC Consty Walker, GC Rachel Garner, PSC Heather Abrams, USCS Jennifer Puckett, FMU			
Coach of the Year Jennifer Teeple, ASC Paula Blackwell USCS	Coach of the Year	Hayley Lystlund, AC Faye Wright, LU		Christa Vaughan, ASC Faye Wright, LU			
Jay Sparks, CC	Lowell Barnhart, AC	, , ,	Wes Moore, FMU				
1996-1997	1997-1	998	1998-1	999			
TEAMPBCYEAR1. KSU*17-130-22. FMU*14-421-83. GC&SU*13-523-84. CSU11-717-115. ASU10-818-9AASU10-814-137. USCS5-1311-17Lander5-138-199. USCA4-147-2110. UNCP1-71-25Clayton0-014-13* NCAA participantCoach of the Year	TEAM         PBC         YEAR           1. FMU*         15-1         30-3         7           2. ASU         9-7         18-10         C           3. USCS         7-9         14-13         7           Lander         7-9         12-14         7           5. USCA         6-10         10-17         6           6. UNCP         0-16         5-22         SOUTH         Sa           1. CSU*         16-0         25-6         2         Sa         Sa           1. CSU*         16-0         25-6         2         Sa         Sa         Sa           1. CSU*         16-0         25-6         3         3         Sa         Sa         Sa           3. KSU         11-5         19-8         3         KSU         10-6         18-10           4. UNF         6-10         11-17         5         AASU         5-11         12-16	First Team All-PBC Dion Thornton, KSU Tocshia Campfield, CSU chiffonia Adderson, FMU Gamarra Brown, GC&SU Que Gilliam, CSU Jennifer Brabson, FMU econd Team All-PBC Lawanna Monday, ASU Tracy Davis, GC&SU Janet Chadwick, KSU Christale Spain, USCA Tammy Smith, USCS	TEAM         PBC         YEAR CI           1. FMU*         16-0         27-3         1           2. Lander *         11-5         20-10         3           3. ASU         7-9         13-15         .         USCA           USCA         7-9         16-11         5         USCS         3-13         6-21           6. UNCP         0-16         5-22         SOUTH         See         1         KSU*         14-2         28-4           2. CSU         12-4         25-7         3         GC&SU         9-7         17-11         Q           4. UNF         7-9         18-10         5         AASU         6-10         13-15         De	First Team All-PBC hiffonia Adderson, FMU lennifer Brabson, FMU Rima Petronyte, KSU Justyna Stanioch, KSU Dion Thornton, KSU Christy Wright, FMU cond Team All-PBC Sylvia Allen, CSU Ginnell Curtis, UNCP vuintina Harris, GC&SU Reagan Housch, CSU emetria McClouden, AASU Cindu Yoora, LU			
Colby Tilley, KSU Christy Bromley, ASU Rookie of the Year Faye Wright, LU	6. Clayton 4-12 14-15 * NCAA participant <b>F</b>	Cindy Koone, LU reshman of the Year	6. Clayton 4-12 9-18 * NCAA participant <b>F</b>	Cindy Koone, LU reshman of the Year			
Chiffonia Adderson, FMU Player of the Year	Player of the Year	Damita Bullock, FMU	Player of the Year	Ginnell Curtis, UNCP			
Joanna Cuprys, KSU	Jemmer Brabson, Pwic	Coach of the Year Jay Sparks, CSU	Jenniter Brabson, FWIU	Coach of the Year Sheila Rhodes, LU			
1999-2000			2000-2001				
NORTH TEAM PBC YEARFirst Team All-PBC Chiffonia Adderson, FMU Jennifer Brabson, FMU Jennifer Brabson, FMU Jennifer Brabson, FMU Jennifer Brabson, FMU Jennifer Brabson, FMU Jackie Entzminger, LU Amie Kane, KSU Kinesha Harden, CSU1. KSU* 14-2 S. CSU* 12-4 4. GC&SU 10-65. Clayton 4-12 12-8-181. KSU* 14-2 G. CSU* 12-425-5 2. CSU* 12-4 2. Clayton 4-121. KSU* 14-2 G. CASU 10-617-10 17-102. Clayton 4-12 G. AASU17-19 4. GC&SU	Freshman of the Year Jami Cornwell, USCA Player of the Year Rima Brazenas, KSU Coach of the Year Phil Stern, USCA	NORTH TEAM PBC YEAR 1. USCA 14-2 22-7 2. FMU * 13-3 24-7 3. UNCP 6-10 14-13 4. ASU 5-11 12-15 5. Lander 2-14 6-17 6. USCS 2-14 7-19 SOUTH 1. CSU * 16-0 32-1 2. GC&SU 11-5 21-7 3. KSU 10-6 19-8 4. UNF 8-8 14-13 5. AASU 5-11 10-16 6. Clayton 4-12 6-20 * NCAA participant	First Team All-PBC Zandrique Cason, AASU Jami Cornwell, USCA Kinesha Harden, CSU Fre Amie Kane, KSU Shemika Turner, GC&SU Christy Wright, FMU Second Team All-PBC Abby Boone, CSU Ginnell Curtis, UNCP Monica Dajksler, KSU	eshman of the Year Kia Manuel, USCS Co-Players of the Year Kinesha Harden, CSU Amie Kane, KSU Coach of the Year Jay Sparks, CSU			
* NCAA participant Christy Wright, FMU	a Pico was th			•			



Renee Rice was the PBC Player of the Year in 1991-92

# Peach Belt Conference Tournament History



1992 (Augusta, Ga.)	1993 (Augusta, C	Ga.) 1994 (Augusta, Ga.)
Quarterfinals USCA 79, Columbus 56	First Round FMU 93, USCA 89 (2ot)	First Round Lander 58, FMU (ot)
ASC 72, USCS 53 Semifinals Augusta 71, ASC 63 GC 72, USCA 68 Championship Augusta 64, GC 46 Augusta 64 Augusta 64 Aug	Augusta 66, Pembroke 60Deedra HSemifinalsUserie 1USCS 80, GC 63Tracey StrAugusta 73, Columbus 60Dwanna GaChampionshipApril HaskAugusta 69, USCS 60TournaJeanette F	ament Team oward, USCS Scott, USCS ange, Augusta urdner, AugustaQuarterfinals Columbus 87, Pembroke 54 ASC 72, USCA 60 USCS 77, Lander 57 GC 72, Augusta 63All-Tournament Team Meredith Sisson, USCS Faye Wright, Lander Jennifer Teeple, ASC Columbus 71, ASC 64ment MVP Polk, AugustaChampionship USCS 61, Columbus 60Kathleen Shriver, Columbus Tournament MVP Katie Otis, Columbus
1995 (Augusta, Ga.)	1996 (Milledgeville	e, Ga.) 1997 (Milledgeville, Ga.)
First RoundGC 75, Lander 59Pembroke 73, USCA 54QuarterfinalsUSCS 70, GC 63Columbus 71, FMU 57ASC 67, KSC 65Augusta 84, Pembroke 71Heather Abrams, USCSSemifinalsUSCS 70, Columbus 63ASC 82, Augusta 65ChampionshipUSCS 69, ASC 49First RoundGraduationUSCS 69, ASC 49ChampionshipUSCS 69, ASC 49ChampionshipUSCS 69, ASC 49ChampionshipUSCS 69, ASC 49USCS 69, ASC 49ChampionshipUSCS 69, ASC 49Columbus	GC 69, Augusta 66 Championship GC 55, KSC 52 April Haski Claire Ser Christy V Kim W Alicia W Tournal	First Round USCA 58, Lander 47 USCS 73, UNCP 66Quarterfinals KSU 88, USCA 63 CSU 78, ASU 75 (ot) FMU 66, USCS 63 GC&SU 68, AASU 54All-Tournament Tea Que Gilliam, CSU Tamarra Brown, GC&SU Tamarra Brown, GC&SU Tamarra Brown, GC&SU Chiffonia Adderson, FMI Sarah McAllister, KSUWalker, GC atts, KSC Wilson, GCChampionship KSU 78, GC&SU 77All-Tournament Tea Que Gilliam, CSU Tamarra Brown, GC&SU Chiffonia Adderson, FMI Sarah McAllister, KSUMilister, KSCChampionship KSU 78, GC&SU 77Tournament MVP Joanna Cuprys, KSU
1998 (Savannah, Ga.)	1999 (Savannah,	Ga.) 2001 (Columbus, Ga.)
First RoundUNF 71, USCA 57Clayton 75, USCS 64KSU 56, UNCP 40AASU 71, Lander 65QuarterfinalsFMU 63, UNF 60Clayton 78, GC&SU 67ASU 77, KSU 71CSU 81, AASU 71SemifinalsFMU 92, Clayton 43CSU 97, ASU 96 (ot)ChampionshipFMU 71, CSU 67	First RoundUNF 71, USCS 58ASU 102, Clayton 98 (ot)GC&SU 90, USCA 73AASU 69, UNCP 60QuarterfinalsFMU 57, UNF 43Lander 90, GC&SU 72 (ot)KSU 78, AASU 75Reagan ISemifinalsCSU 67, FMU 65Lander 80, KSU 66Tourna	First Round GC&SU 72, USCS 50 AASU 83, UNCP 73 Clayton 68, ASU 65 CSU 83, Lander 76All-Tournament Tea Barabson, FMU GC&SU 69, USCA 60 AASU 62, KSU 57 UNF 64, Clayton 62 CSU 82, FMU 80 (ot)All-Tournament Tea Betsy Foy, GC&SU Skye Barber, UNF Mikel Taylor, UNF Zandrique Cason, AASU Ginnell Curtis, UNCP Miker Taylor, UNF Zandrique Cason, AASU Ginnell Curtis, UNCP Andrea Lee, GC&SUmament MVP loone, LanderChampionship GC&SU 68, UNF 66All-Tournament Tea Betsy Foy, GC&SU Skye Barber, UNF Mikel Taylor, UNF Zandrique Cason, AASU Ginnell Curtis, UNCP Andrea Lee, GC&SU

Records as Member of Peach Belt Conference

### Overall

W-L	РСТ.
145-178	
182-121	601
50-86	368
231-123	652
224-126	
221-123	
206-85	
136-187	421
74-53	583
104-161	392
161-170	486
172-164	512
	145-178 182-121 50-86 231-123 224-126 221-123 206-85 136-187 74-53 104-161 161-170

AASU has advanced to the PBC Semifinals four times

Conference Play W W-L PCT.

.426 .552 .289 .651 .615

.621 .744

.308

.308 .427 .462

IEAM	W-L
Armstrong Atlantic	78-105
Augusta Štate	101-82
Clayton State	
Columbus State	
Francis Marion	120-75
Georgia C&SU	121-74
Kennesaw State	
Lander	
North Florida	
UNC Pembroke	
USC Aiken	82-110
USC Spartanburg	

## PBC Tournament

TEAM	W-L	PCT.
Armstrong Atlantic		471
Augusta State		529
Clayton State	3-3	500
Columbus State		
Francis Marion	7-8	467
Georgia C&SU	15-8	652
Kennesaw State	7-6	538
Lander		400
North Florida		500
UNC Pembroke		100
USC Aiken	4-9	308
USC Spartanburg	9-7	563

9)



# Individual Records

### Most Points

First Half: 30, Renee Rice vs. Brewton-Parker, 2-19-92 Second Half: 23, Renee Rice vs. Brewton-Parker, 2-19-92 Game: 53, Renee Rice vs. Brewton-Parker, 2-19-92 Season: 653, Terralyn Edwards, 1981-82 Career: 1,360, Gigi Gibson, 1980-84

### Best Scoring Average

Season: 24.4, Terralyn Edwards, 1979-80 Career: 24.0, Renee Rice, 1991-92

### Most Field Goals Made

Game: 24, Renee Rice vs. Brewton-Parker, 2-19-92 Season: 276, Renee Rice, 1991-92 Career: 566, Gigi Gibson, 1980-84

### Most Consecutive Field Goals

Game: 13, Renee Rice at USC Spartanburg, 2-1-92 Season: 17, Renee Rice vs. GC&SU, 1-29-92 (4) and at USC Spartanburg, 2-1-92 (13)

### Most Field Goals Attempted

Game: 34, Renee Rice vs. Brewton-Parker, 2-19-92 Season: 667, Terralyn Edwards, 1981-82 Career: 1,376, Gigi Gibson, 1980-84

### Best Field Goal Percentage

Game (min. 8 attempts): 1.000 (8-8), Kim Pitts vs. ASU, 1-20-86 Kim Pitts vs. GC&SU, 2-21-86 (min. 10 attempts):

.933 (14-15), Demetria McClouden vs. Fla. Tech, 12-3-98 Season: .643 (137-213), Christa Vaughan, 1995-96 Career: .601 (302-502), Christa Vaughan, 1995-98



The PBC Freshman of the Year in 1991-92, Yolanda Oliver made a school record 99 career starts.

# Most 3-Pointers Made

Game: 9, Debra Morrell vs. Lander, 1-28-95 Season: 82, Debra Morrell, 1994-95 Career: 183, Michelle Hubbard, 1995-98, 00-01

### Most 3-Pointers Attempted

Game: 18, Debra Morrell vs. Lander, 1-28-95 Season: 240, Debra Morrell, 1994-95 Career: 543, Michelle Hubbard, 1995-98, 00-01

### Best 3-Point Percentage

Game (min. 6 att.): .857 (6-7), Sheri Hanners vs. USC Aiken, 2-13-99 Season: .436 (41-94), Jamie Townsend, 1996-97 Career: .384 (56-146), Duanda Ball, 1999-2000

### Most Free Throws

Game: 17, Terralyn Edwards vs. Savannah State, 2-18-80 Season: 199, Terralyn Edwards, 1981-82 Career: 361, Terralyn Edwards, 1978-82

### Most Free Throws Attempted

Game: 20, Terralyn Edwards vs. Savannah State, 2-18-80 Season: 263, Terralyn Edwards, 1981-82 Career: 484, Terralyn Edwards, 1979-83

### Best Free Throw Percentage

Game (min. 10 attempts): 1.000 (12-12), Debra Danielson vs. Edward Waters, 11-21-83 Season: .810 (85-105), Norma Faison, 1984-85 Career: .768 (228-297), Lexie Martin, 1998-02

### Most Rebounds

Offensive: 14, Renee Rice at Lander, 1-11-92 Defensive: 18, Zandrique Cason vs. Lenoir-Rhyne, 12-15-00 Game: 27, Cindy Pound at Tift, 1-12-79 Season: 373, Gigi Gibson, 1981-82 Career: 963, Gigi Gibson, 1980-84

### Best Rebound Average

Season: 17.0, Cindy Pound, 1978-79 Career: 14.1, Cindy Pound, 1978-80

### Most Assists

Game: 15, Yolanda Oliver vs. Kennesaw State, 12-13-94 Season: 174, Yolanda Oliver, 1994-95 Career: 448, Yolanda Oliver, 1991-95

### Most Steals

Game: 10, Norma Faison at Tift, 11-17-84 Season: 97, Marva Lindsay, 1992-93 Career: 302, Yolanda Oliver, 1991-95

### Most Blocked Shots

Game: 6, Michelle Phillips at Georgia Southern, 2-26-88 Dina Mulholland vs. Francis Marion, 2-16-91 Season: 59, Michelle Phillips, 1987-88 Career: 62, Dina Mulholland, 1989-91

### Most Games

Season: 32, Beth Benefield, Gigi Gibson, Lee Harmer, 1981-82 Career: 109, Gigi Gibson, 1980-84

### Most Minutes Played

Game: 49, Toni Bell-Yon at Francis Marion, 1-26-91 (2ot) Season: 1,000 (29 games), Debra Morrell, 1994-95 Career: 3,511 (108 games), Yolanda Oliver, 1991-95

Most Consecutive Starts

Career: 99, Yolanda Oliver, 1991-95

# Scoring Records

Most Games w/20 Or More Points

Season: 22, Terralyn Edwards, 1981-1982 Career: 38, Terralyn Edwards, 1979-1983

### Most Games In Double Figures

Season: 29 (30 games), Terralyn Edwards, 1981-1982 Career: 73 (109 games), Gigi Gibson, 1980-1984

### **Consecutive Games In Double Figures**

29, Cindy Pound, 1978-1979 (last 5) & 1979-1980 (first 24)

### 30-Point Games

Date	Player	Pts.	Against	Score
1/27/78	Carmen Escartin	38	0	W 85-75
1/12/79	Cindy Pound	34	Tift	W 79-69
2/20/79	Cindy Pound	38	at Charleston So.	W 76-63
11/19/79	Cindy Pound	38	at Savannah St.	W 80-71
	Cindy Pound	41	at Central Fla.	W 98-77
1/5/80	Terralyn Edwards	31	Ga. Southwestrn	W 71-59
1/14/80	Terralyn Edwards	32	at GC&SU	L 68-59
2/8/80	Terralyn Edwards	31	Fort Valley State	L 84-77
2/9/80	Terralyn Edwards	37	at Charleston So.	W 82-55
2/18/80	Terralyn Edwards	39	Savannah State	W 98-75
12/19/80	Debra David	35	at North Georgia	W 81-74
1/8/82	Terralyn Edwards	36	Shorter	W 70-62
1/23/82	Gigi Gibson	30	at Shorter	W 74-70
3/11/82	Terralyn Edwards	31	Fla. International	L 81-77
2/2/85	Cynthia Hargrove	38	Tift	W 105-66
11/23/85	Norma Faison	33	Rollins	W 72-51
11/26/85	Norma Faison	32	Flagler	W 105-68
12/8/85	Norma Faison	30	North Georgia	W 83-78
12/8/87	Heather Poppell	38	at West Georgia	L 95-69
1/18/88	Heather Poppell	31	Flagler	W 74-68
2/13/88	Heather Poppell	35	at Columbia	W 79-67
2/16/88	Heather Poppell	30	Fort Valley State	L 109-68
2/22/88	Heather Poppell	36	Savannah State	L 78-66
12/9/88	Melissa Pettway	31	at West Georgia	L 96-68
1/8/92	Renee Rice	31	Francis Marion	L 66-64
2/1/92	Renee Rice	42	at USC Spartanburg	W 69-56
2/5/92	Renee Rice	37	Columbus State	W 60-52
2/17/92	Renee Rice	31	Spelman	W 79-49
2/19/92	Renee Rice	53	Brewton-Parker	W 89-84
12/11/93	Jennifer Teeple	34	Florida Tech	W 69-60
1/31/94	Jennifer Teeple	30	at Augusta State	W 66-59
12/13/94	Nicole Smith	34	Kennesaw State	L 87-86
1/31/98	Demetria McClouden	31	at Augusta State	L 83-79
12/3/98	Demetria McClouden	43	Florida Tech	W 78-72
1/2/99	Demetria McClouden	30	at GC&SU	L 85-73
2/19/99	Demetria McClouden	33	UNC Pembroke	W 69-60
11/29/00	Zandrique Cason	31	at Spelman	W 79-61

### 20-Rebound Games

Date	Player	Reb.	Against	Score
1/31/78	Carmen Escartin	20	at Augusta State	L 87-67
2/17/78	Patty Rountree	23	Georgia Baptist	W 74-59
11/18/78	Cindy Pound	20	Spartanburg Meth.	W 79-64
12/4/78	Cindy Pound	24	at GC&SU	W 77-44
1/12/79	Cindy Pound	27	Tift	W 79-69
1/27/79	Cindy Pound	23	at Georgia Tech	W 61-51
2/11/79	Cindy Pound	23	Ga. Southwestrn	W 70-54
2/14/79	Cindy Pound	23	at Augusta State	L 79-76
2/20/79	Cindy Pound	23	at Baptist	W 76-63
11/26/79	Cindy Pound	25	at Central Florida	aW 98-77
11/17/80	Debra David	20	Savannah State	L 74-54
1/13/84	Debra Danielson	20	Shorter	L 86-71
1/28/84	Debra Danielson	22	North Georgia	W 76-69
2/4/84	Debra Danielson	20	at Tift	W 82-76
	Gigi Gibson	20	at Tift	W 82-76
1/29/92	Renee Rice	23	at GC&SU	L 66-59
12/15/00	Zandrique Cason	20	Lenoir-Rhyne	L 69-56
11/21/01	Zandrique Cason	24	at Fort Valley St.	L 53-47
2/13/02	Zandrique Cason	23	at North Florida	L 67-59



Zandrique Cason has scored in double figures in her last 27 games

# Season Top 10s



Double-Double Seasons	Field Goal
Carmen Escartin, 77-78 17.2 ppg 10.6 rpg Cindy Pound, 78-79 19.7 ppg 17.0 rpg Terralyn Edwards, 79-80 24.4 ppg 11.8 rpg Cindy Pound, 79-80 20.6 ppg 11.7 rpg Gigi Gibson, 81-82 13.8 ppg 11.6 rpg Gigi Gibson, 82-83 17.4 ppg 10.4 rpg Debra Danielson, 83-84 15.6 ppg 11.4 rpg Dee Burns, 85-86 15.3 ppg 10.5 rpg Renee Rice, 91-92 24.0 ppg 13.1 rpg Zandrique Cason, 00-01 16.7 ppg 10.3 rpg Zandrique Cason, 01-02 15.4 ppg 10.6 rpg	<ol> <li>Renee Rice, 91-92</li> <li>Terralyn Edwards, 81</li> <li>Terralyn Edwards, 79</li> <li>Demetria McClouden</li> <li>Cindy Pound, 79-80 .</li> <li>Gigi Gibson, 82-83</li> <li>Norma Faison, 84-85</li> <li>Heather Poppell, 87-8</li> <li>Nicole Smith, 94-95 .</li> <li>Gigi Gibson, 81-82</li> </ol>
Points	Field Goal % (M
1. Terralyn Edwards, 81-82       653         2. Renee Rice, 91-92       648         3. Terralyn Edwards, 79-80       585         4. Heather Poppell, 87-88       511         5. Demetria McClouden, 98-99       492         6. Gigi Gibson, 82-83       470         7. Norma Faison, 84-85       463         8. Zandrique Cason, 01-02       448         9. Gigi Gibson, 81-82       442         10. Zandrique Cason, 00-01       433	<ol> <li>Christa Vaughan, 95-</li> <li>Demetria McClouden, 9</li> <li>Dee Burns, 85-86</li> <li>Christa Vaughan, 96-</li> <li>Renee Rice, 91-92</li> <li>Sonia Oliver, 97-98</li> <li>Angela Foote, 93-94</li> <li>Sonia Oliver, 96-97</li> <li>Debra Danielson, 83-</li> <li>Sonya Mintz, 99-00</li> </ol>
Points Per Game	3-Point Field (
1. Terralyn Edwards, 79-80       24.4         2. Renee Rice, 91-92       24.0         3. Heather Poppell, 87-88       22.2         4. Terralyn Edwards, 81-82       21.8         5. Cindy Pound, 79-80       20.6         6. Cindy Pound, 78-79       19.7         7. Norma Faison, 85-86       19.2         8. Demetria McClouden, 98-99       17.6         9. Gigi Gibson, 82-83       17.4         10. Carmen Escartin, 77-78       17.2	<ol> <li>Debra Morrell, 94-95</li> <li>Jennifer Teeple, 93-94</li> <li>Jennifer Teeple, 92-92</li> <li>Michelle Hubbard, 95</li> <li>Duanda Ball, 99-00</li> <li>Michelle Hubbard, 96</li> <li>Lexie Martin, 98-99</li> <li>Toni Bell-Yon, 89-90</li> <li>Lexie Martin, 00-01.</li> <li>Lexie Martin, 99-00</li> </ol>
Rebounds	3-Point % (min
1. Gigi Gibson, 81-82	<ol> <li>Jamie Townsend, 96-</li> <li>Duanda Ball, 99-00</li> <li>Toni Bell-Yon, 89-90</li> <li>Jennifer Teeple, 92-91</li> <li>Lexie Martin, 98-99 .</li> <li>Lexie Martin, 00-01 .</li> <li>Michelle Hubbard, 96</li> <li>Lexie Martin, 99-00 .</li> <li>Debra Morrell, 94-95</li> <li>Michelle Hubbard, 97</li> </ol>
Rebounds Per Game	Free Throw
1. Cindy Pound, 78-79       17.0         2. Patty Rountree, 77-78       13.8         3. Renee Rice, 91-92       13.1         4. Terralyn Edwards, 79-80       11.8         5. Cindy Pound, 79-80       11.7         6. Gigi Gibson, 81-82       11.6         7. Debra Danielson, 83-84       11.4         8. Carmen Escartin, 77-78       10.6         Zandrique Cason, 01-02       10.6         10. Dee Burns, 85-86       10.5	<ol> <li>Terralyn Edwards, 81</li> <li>Terralyn Edwards, 79 Heather Poppell, 87-8</li> <li>Zandrique Cason, 00</li> <li>Zandrique Cason, 01</li> <li>Cindy Pound, 79-80.</li> <li>Gigi Gibson, 81-82</li> <li>Renee Rice, 91-92</li> <li>Debra Danielson, 83-3</li> <li>Cindy Pound, 78-79</li> </ol>

	Field Goals Made
2. 3. 4. 5. 6. 7. 8. 9.	Renee Rice, 91-92       276         Terralyn Edwards, 81-82       227         Terralyn Edwards, 79-80       215         Demetria McClouden, 98-99       201         Cindy Pound, 79-80       196         Gigi Gibson, 82-83       193         Norma Faison, 84-85       189         Heather Poppell, 87-88       178         Nicole Smith, 94-95       173         Gigi Gibson, 81-82       170
	Field Goal % (Min. 150 att.)
1. 2. 3. 4. 5. 6. 7. 8. 9.	Christa Vaughan, 95-96643 (137-213) Demetria McClouden, 98-99 .604 (201-333) Dee Burns, 85-86
	3-Point Field Goals Made
2. 3. 4. 5. 6. 7. 8. 9.	Debra Morrell, 94-95       82         Jennifer Teeple, 93-94       62         Jennifer Teeple, 92-93       59         Michelle Hubbard, 95-96       58         Duanda Ball, 99-00       56         Michelle Hubbard, 96-97       53         Lexie Martin, 98-99       52         Toni Bell-Yon, 89-90       49         Lexie Martin, 00-01       48         Lexie Martin, 99-00       47

### 1 3PM/gm)

	``	<b>3</b> /
1.	Jamie Townsend, 96-97	.436 (41-94)
2.	Duanda Ball, 99-00	.384 (56-146)
3.	Toni Bell-Yon, 89-90	.383 (49-128)
4.	Jennifer Teeple, 92-93	.381 (59-155)
5.	Lexie Martin, 98-99	.371 (52-140)
6.	Lexie Martin, 00-01	.369 (48-130)
7.	Michelle Hubbard, 96-97	.356 (53-149)
8.	Lexie Martin, 99-00	.346 (47-136)
9.	Debra Morrell, 94-95	.342 (82-240)
0.	Michelle Hubbard, 97-98	.340 (34-100)

### vs Made

	Terralyn Edwards, 81-82 Terralyn Edwards, 79-80	
	Heather Poppell, 87-88	155
4.	Zandrique Cason, 00-01	139
5.	Zandrique Cason, 01-02	132
6.	Cindy Pound, 79-80	103
7.	Gigi Gibson, 81-82	102
8.	Renee Rice, 91-92	96
9.	Debra Danielson, 83-84	94
10.	Cindy Pound, 78-79	92
	-	

### 8. Terralyn Edwards, 79-80 .. .738 (155-210) 9. Carmen Escartin, 77-78 .... .736 (53-72) 10. Michelle Hubbard, 97-98 ... .732 (60-82) Assists 1. Yolanda Oliver, 94-95 ..... 174 2. Catherine Shields, 95-96 ..... 130 3. Michelle Hubbard, 95-96 ..... 120 4. Michelle Hubbard, 97-98 ..... 118 5. Michelle Hubbard, 96-97 ..... 117 6. Renee Johnson, 83-84 ..... 115 7. Cheryl Pierce, 90-91 ..... 105 Andrea Poppell, 91-92 ..... 105 9. Yolanda Oliver, 92-93 ...... 99 10. Marloes Renskers, 01-02 ...... 98 Steals

Free Throw % (min. 2 FTM/gm) 

5. Terralyn Edwards, 81-82 ....757 (199-263)

2. 3. 4.	Marva Lindsay, 92-93       97         Yolanda Oliver, 94-95       93         Yolanda Oliver, 92-93       89         Norma Faison, 83-84       87         Renee Rice, 91-92       80	
7. 9.	Marva Lindsay, 93-94         78           Norma Faison, 83-84         76           Cynthia Hargrove, 84-85         76           Angela Daniels, 82-83         74           Tee Dixon, 82-83         69	

### Blocked Shots

	Brocked Shots	
1.	Michelle Phillips, 87-88	. 59
2.	Dina Mulholland, 90-91	. 45
3.	Aurora Campbell, 81-82	. 33
4.	Zandrique Cason, 01-02	. 31
5.	Terralyn Edwards, 81-82	. 30
6.	Zandrique Cason, 00-01	. 26
	Rachel Baker, 01-02	. 26
8.	Dorthell Little, 99-00	. 24
9.	Renee Rice, 91-92	. 22
10.	Christa Vaughan, 95-96	. 19
	Melissa Germany, 99-00	. 19





Lexie Martin has three of the top 10 three-point shooting seasons





### Career Top 10s

#### Games Played

1.	Gigi Gibson, 80-84	109
2.	Yolanda Oliver, 91-95	108
	Kristi Steele, 92-96	108
4.	Michelle Hubbard, 95-98, 00-01	106
	Lexie Martin, 98-02	
	Becky Dyson, 95-99	
7.	Robin Gray, 94-98	101
8.	Lee Harmer, 78-82	99
9.	Wallette Widener, 88-92	98
10.	Tee Dixon, 82-86	97
	Detra Thomas, 80-84	97
	Sonia Oliver, 94-98	97

#### Points

1.	Gigi Gibson, 80-84	1360
	Terralyn Edwards, 79-83	
	Yolanda Oliver, 91-95	1275
4.	Lexie Martin, 98-02	1119
5.	Michelle Hubbard, 95-98, 00-01	1114
6.	Norma Faison, 83-86	1091
7.	Lee Harmer, 78-82	921
8.	Cindy Pound, 78-80	889
9.	Zandrique Cason, 00	881
10.	Debra Danielson, 83-85	847

#### Points Per Game

1.	Renee Rice, 91-92	24.0
2.	Heather Poppell, 87-88	22.2
3.	Terralyn Edwards, 79-83	22.0
4.	Cindy Pound, 78-80	20.2
5.	Carmen Escartin, 77-78	17.2
6.	Debra David, 78-80	16.3
7.	Kim Pitts, 85-86	16.0
	Zandrique Cason, 00	16.0
9.	Debra Danielson, 83-85	15.7
10.	Norma Faison, 83-86	15.6

#### Rebounds

1.	Gigi Gibson, 80-84	963
	Cindy Pound, 78-80	
	Sonia Oliver, 94-98	
4.	Zandrique Cason, 00	577
5.	Terralyn Edwards, 79-83	555
6.	Kristi Steele, 92-96	547
7.	Debra Danielson, 83-85	496
8.	Sharleen Hamilton, 80-83	490
9.	Yolanda Oliver, 91-95	448
10	Patty Rountree 76-78	431

#### **Rebounds Per Game**

1.	Cindy Pound, 78-80	14.1
2.	Renee Rice, 91-92	13.1
3.	Patty Rountree, 76-78	12.3
4.	Carmen Escartin, 77-78	10.6
5.	Zandrique Cason, 00	10.5
6.	Terralyn Edwards, 79-83	9.6
7.	Sharleen Hamilton, 80-83	9.2
	Debra Danielson, 83-85	9.2
9.	Gigi Gibson, 80-84	8.8
	Kim Pitts, 85-86	
	Marva Lindsay, 92-94	82

ield Goals Mac
----------------

1.	Gigi Gibson, 80-84	566
2.	Yolanda Oliver, 91-95	520
3.	Terralyn Edwards, 79-83	457
4.	Norma Faison, 83-86	443
5.	Michelle Hubbard, 95-98, 00-01	374
6.	Lexie Martin, 98-02	356
7.	Lee Harmer, 78-82	355
8.	Wallette Widener, 88-92	348
9.	Cindy Pound, 78-80	347
	Demetria McClouden, 97-99	
	Field Coal & (Min 250 att	>

#### Field Goal % (Min. 250 att.)

1.	Christa Vaughan, 95-98601 (302-502)
2.	Renee Rice, 91-92
3.	Dee Burns, 84-86
4.	Demetria McClouden, 97-99 .566 (341-602)
5.	Sonia Oliver, 95-99559 (313-559)
6.	Debra Danielson, 83-85528 (333-631)
7.	Marva Lindsay, 92-94475 (215-453)
8.	Cindy Pound, 78-80
9.	Heather Poppell, 87-88460 (178-387)
10.	Linda Waters, 83-85

#### 3-Point Field Goals Made

1.	Michelle Hubbard, 95-98, 00-01	183
2.	Lexie Martin, 98-02	179
3.	Debra Morrell, 90-95	123
4.	Jennifer Teeple, 92-94	121
5.	Toni Bell-Yon, 89-91	94
6.	Jamie Townsend, 94-98	87
7.	Kristin Brewer, 99-02	60
8.	Duanda Ball, 99-00	56
9.	Dana Cummings, 95-97	52
10.	Cherie Conner, 87-88	33

#### 3-Point % (min. 20 made)

	Duanda Ball, 99-00
2.	Lexie Martin, 98-02
3.	Jamie Townsend, 94-98348 (87-250)
	Jennifer Teeple, 92-94339 (121-357)
6.	Michelle Hubbard, 95-01337 (183-543)
7.	Toni Bell-Yon, 89-91331 (94-284)
8.	Kristin Brewer, 99-02324 (60-185)
	Nicole Joffrion, 00-01324 (23-71)
9.	Debra Morrell, 90-95326 (123-377)
0.	Rebecca Hubbard, 98-00312 (29-93)

#### Free Throws Made

<ol> <li>2.</li> <li>3.</li> <li>4.</li> <li>5.</li> <li>6.</li> <li>7.</li> </ol>	Terralyn Edwards, 79-83 Zandrique Cason, 00 Gigi Gibson, 80-84 Lexie Martin, 98-02 Yolanda Oliver, 91-95 Lee Harmer, 78-82 Marie Dotson, 76-79 Norma Faison, 83-86	<b> 271</b> 258 228 226 217 213
8. 9.	Marie Dotson, 76-79 Norma Faison, 83-86 Cindy Pound, 78-80 Michelle Hubbard, 95-98, 00-01	205 195

### Free Throw % (min. 100 att.)

1.	Lexie Martin, 98-02
2.	Terralyn Edwards, 79-83746 (361-484)
3.	Michelle Hubbard, 95-01732 (183-250)
4.	Kristin Brewer, 99-02731 (95-130)
5.	Norma Faison, 83-86
6.	Lee Harmer, 78-82
	Heather Poppell, 87-88695 (155-223)
8.	Katy Ballance, 83-88
9.	Aurora Campbell, 80-82673 (101-150)
0.	Toni Bell-Yon, 89-91664 (87-131)

#### Assists

1.	Yolanda Oliver, 91-95	448
2.	Michelle Hubbard, 95-98, 00-01	413
3.	Lexie Martin, 98-02	291
	Lee Harmer, 78-82	
5.	Katy Ballance, 83-88	174
6.	Wallette Widener, 88-92	166
7.	Norma Faison, 83-86	165
8.	Marloes Renskers, 00	164
9.	Marva Lindsay, 92-94	143
10.	Toni Bell-Yon, 89-91	139


#### Steals

1. Yolanda Oliver, 91-95	302
2. Lexie Martin, 98-02	213
3. Norma Faison, 83-86	197
4. Michelle Hubbard, 95-98, 00-01	179
5. Marva Lindsay, 92-94	175
6. Lee Harmer, 78-82	162
7. Gigi Gibson, 80-84	153
8. Tee Dixon, 82-86	151
9. Michelle Shinholster, 89-92	134
10. Marie Dotson, 76-79	127

#### **Blocked Shots**

	Dina Mulholland, 89-91	
2.	Michelle Phillips, 85-88	61
3.	Zandrique Cason, 00	57
4.	Rachel Baker, 00-02	37
5.	Melissa Germany, 98-02	36
6.	Aurora Campbell, 80-82	33
7.	Kristi Steele, 92-96	32
8.	Terralyn Edwards, 79-83	30
9.	Misty DeGross, 82-85	29
0.	Dee Burns, 84-86	27
	,	







Zandrique Cason already ranks in the top 10 in six career categories

### Team Records



#### Scoring

#### Most Points

First Half: 58, vs. USC Aiken, 2-13-99 Second Half: 58, vs Columbia, 1-23-88 Overtime: 19, vs Augusta, 1-12-85 Game: 105, vs Tift, 2-2-85 and vs Flagler, 11-26-85 Season: 2,259 (28 games), 1984-1985

#### Fewest Points

First Half: 7, at Valdosta State (52), 2-11-89 Second Half: 4, vs West Georgia (40), 1-27-88 Overtime: 2, at Savannah State, 12-5-87 Game: 24, vs West Georgia, 1-27-88 Season: 757 (15 games), 1976-1977

#### Most Points Allowed

First Half: 63, at Georgia College, 2-20-88 Second Half: 67, vs Fort Valley State, 2-16-88 Overtime: 16 (10t), at Georgia College, 2-27-93 19 (20t) at Francis Marion, 1-26-91

Game: 114, at Georgia College, 2-20-88 Season: 2,176, 1981-1982

#### Fewest Points Allowed

First Half: 10, at Rollins, 11-14-80 Second Half: 15, at Voorhees, 12-12-92 Overtime: 4, vs. Augusta, 1-12-85 and at Brewton-Parker, 1-6-92 Game: 26, at Rollins, 11-14-80 Season: 1,046, 1976-1977

#### Points

Most Points Game, Both Teams: 201, AASU (102), at Tift (99) ot, 2-17-79 Fewest Points Game, Both Teams: 85, AASU (48) at Coker (37), 12-8-93 Largest margin of victory: 57, AASU (83) at Rollins (26), 11-14-80 Largest margin of defeat: 64, AASU (28) at Valdosta State (92), 2-11-89 Most Points in a win: 105, vs Tift, 2-2-85 and vs Flagler, 11-26-85 Most Points in a road win: 102 at Tift (99) ot, 2-17-79 Fewest Points in a win: 46, AASU (46) at Savannah State (45), 12-10-01 Fewest Points in a home win: 52, AASU (52) Francis Marion (42), 2-11-93 Most Points in a loss: 86, AASU (86) at Augusta (96), 2-22-85 AASU (86) vs Kennesaw State (87), 12-13-94 Most Points in a home loss: 86, AASU (86) vs Kennesaw State (87), 12-13-94 Most Points in a road loss: 86, AASU (86) at Augusta (96), 2-22-85 Fewest Points in a loss: 24, AASU (24) vs West Georgia (79), 1-27-88 Fewest Points in a road loss: 28, AASU (28) at Valdosta State (92), 2-11-89

#### Wins and Losses

Most Wins: 21, 1984-1985 Best Winning Percentage: .750 (21-7), 1984-1985 Most Consecutive Wins: 8, 1981-1982 & 1984-1985 (twice) Most Consecutive Season Opening Wins: 5, 1978 to 1982 Most Consecutive Wins to start a season: 8, 1984-1985 Most Consecutive Home Wins: 12, 12-19-81 to 2-26-82 Most Consecutive Road Wins: 6,

2-17-79 to 12-8-79 and 1-25-80 to 11-15-80 Most Losses: 21, 1988-1989 Worst Winning Percentage: .125 (3-21), 1988-89

Most Consecutive Losses: 22, 1987-88 & 1988-89 Most Consecutive Losses in Season Openers: 2, 1976 to 1977 & 1993 to 1994

Most Consecutive Losses to start a season: 17, 1988-1989 Most Consecutive Home Losses: 13, 1-27-88 to 2-4-89 Most Consecutive Road Losses: 12, 1-27-86 to 1-9-88

### Field Goals

Most Field Goals

Game: 45, vs Tift, 2-2-85 Season: 930, (28 games), 1984-1985

Most Field Goals Attempted

Game: 108, vs Tift, 2-2-85 Season: 2,304 (32 games), 1981-1982

#### Best Field Goal Percentage

Half: .810 (17-21), 1st Half vs Augusta, 1-20-86 Game: .636 (28-44) at Lynn University, 11-29-97 (28-44) at GC&SU, 1-24-98 Season: .4464 (708-1,586), 1985-1986

#### Fewest Field Goals

Game: 6, at Valdosta State, 2-11-89 Season: 275 (15 games), 1976-1977

#### Fewest Field Goals Attempted

Game: 30, at Florida Atlantic, 12-9-89 Season: 937 (15 games), 1976-1977

#### Lowest Field Goal Percentage

First Half: .056 (1-18), at Valdosta State, 2-11-89 Second Half: .087 (2-23), vs West Georgia, 1-27-88 Game: .154 (6-39), at Valdosta State, 2-11-89 Season: .293 (275-937), 1976-1977

#### **3-Point Field Goals**

Most 3-Pointers Made Game: 10, three times. Last vs USC Spartanburg, 1-18-97 Season: 133 (26 Games) 2000-2001

Most 3-Pointers Attempted Game: 26, twice. Last at GC&SU, 1-20-01 Season: 428 (27 games), 1995-1996

**Best 3-Point Percentage** Game: .750 (6-8), vs. Mount Olive, 11-17-00 Season: .369 (69-187), 1989-1990

#### Free Throws

Most Free Throws Made Game: 44, vs South Florida, 1-30-82 Season: 516 (32 games), 1981-1982

Most Free Throws Attempted Game: 57, vs South Florida, 1-30-82 Season: 836 (32 games), 1981-1982

**Best Free Throw Percentage** Game: .900 (9-10), at Piedmont, 2-10-90 Season: .673, 1979-1980

**Fewest Free Throws Made** Game: 1, at Barry, 2-18-84 Season: 201 (27 games), 1995-96

Fewest Free Throws Attempted Game: 3, at Berry, 2-18-84 and vs Ala.-Huntsville, 12-6-96 Season: 343 (27 games), 1995-96

Lowest Free Throw Percentage Game: .222 (4-18), at Rollins, 12-10-94 Season: .516 (330-640), 1982-1983

### Rebounds

Most Offensive Rebounds Game: 45, vs Tift, 2-4-84 Season: 571 (28 games), 1984-1985

**Most Defensive Rebounds** Game: 45, vs Tift, 2-4-84 Season: 876 (28 games), 1984-1985

**Most Rebounds** Game: 90, vs Tift, 2-4-84 Season: 1,447 (28 games), 1984-1985

Fewest Offensive Rebounds Game: 0, vs Valdosta State, 12-14-87 Season: 196 (15 games), 1976-1977

Fewest Defensive Rebounds Game: 11, at Georgia College, 2-20-88 Season: 291 (15 games), 1976-1977

**Fewest Total Rebounds** Game: 14, vs Valdosta State, 12-14-87 Season: 487 (15 games), 1976-1977

**Rebound Margin** Game: 50, AASU (62), Atlanta Christian (12), 2-12-77 Season: 4.6, AASU (51.7), Opp (47.1), 1984-1985

#### **Other Records**

**Most Personal Fouls** Game: 32, vs Gardner-Webb, 12/30/00 Season: 576 (28 games), 1984-1985

*Fewest Personal Fouls* Game: 8, vs Spelman, 2-17-92 and vs FMU, 2-10-97 Season: 337 (15 games), 1976-1977

**Most Assists** Game: 30, vs USC Aiken, 1-3-96 Season: 422 (29 games), 1994-1995

**Most Steals** Game: 29, at Tift, 11-17-84 Season: 414 (26 games), 1980-1981

**Most Blocked Shots** Game: 8, twice. Last at USC Spartanburg, 2-17-01 Season: 117 (32 games), 1981-1982

**Most Turnovers** Game: 45 vs. Fayetteville State, 11-26-99 Season: 652 (23 games), 1987-1988

**Fewest Turnovers** Game: 6, at USC Spartanburg, 2-1-92 Season: 354 (24 games), 1985-1986

#### Season Averages

Highest Offensive Average: 80.7, 1984-1985 Lowest Offensive Average: 50.5, 1976-1977 Best Defensive Average: 56.5, 1990-1991 Worst Defensive Average: 84.8, 1987-1988 Victory Margin: 11.0 (AASU: 80.7 Opp: 69.7), 1984-1985 Losing Margin: 28.5 (AASU: 52.3 Opp: 80.8), 1988-1989 Best Rebound Average: 51.7, 1984-1985 Best Assist Average: 15.5, 1991-1992 Best Steals Average: 15.9, 1980-1981

AASU's 46-45 win at SSU was the lowest-scoring win in school history



### Honor Roll



### Peach Belt Conference Honors

First Team Renee Rice (1991-92) Nicole Smith (1994-95) Zandrique Cason (2000-2001)

#### Second Team

Toni Bell-Yon (1990-91) Yolanda Oliver (1992-93, 1993-94) Jennifer Teeple (1993-94) Christa Vaughan (1995-96) Demetria McClouden (1998-99) Zandrique Cason (2001-2002)

Player of the Year Renee Rice (1991-92)

Rookie of the Year Yolanda Oliver (1991-92)

#### All-Tournament Team

Jennifer Teeple (1993-94) Mary Ann Merritt (1994-95) Yolanda Oliver (1994-95) Zandrique Cason (2001-02)

#### PBC Player of the Week

Renee Rice

Nicole Smith

Demetria McClouden **Zandrique** Cason

Jan. 20, 1992 Feb. 3, 1992 Feb. 17, 1992 Feb. 24, 1992 Dec. 5, 1994 Dec. 19, 1994 Jan. 4, 1999 Dec. 4, 2000 Dec. 18, 2000 Jan. 14, 2002


Dec. 15, 1991

Jan. 6, 1992

Jan. 13, 1992

### **GIAC Honors**

All-Conference Debra Danielson (1983-84, 1984-85) Norma Faison (1984-85)



1991-92 PBC Player of the Year

### All-Region Honors

A.I.A.W. All-Region III Terralyn Edwards (1981-82) Aurora Campbell (1981-82)

#### NAIA All-District 25

Gigi Gibson (1982-83) Debra Danielson (1983-84, 1984-85) Norma Faison (1984-85)



AASU's first head coach, **B.J. Ford** led the AASU Lady Pirates to NAIA National Tournament appearances in four straight seasons from 1982 to 1985.

Years Coach B.J. Ford 10 Larry Tapp 2 Lenny Passink 5 2 Kim Bynum Lynn Jarrett 4 Roger Hodge 2 25 Total

ing neu	.or u.
Record	Pct
121-121	.500
8-39	.170
72-55	.567
21-35	.389
46-63	.422
21-34	.382
289-347	.454

t.



Cindy Pound was AASU's first conference Player of the Year in 1979-80

### **GAIAW Honors**


#### All-Conference

Cindy Pound (1978-79, 1979-80) Terralyn Edwards (1979-80, 1981-82) Sharleen Hamilton (1980-81) Lee Harmer (1981-82)

All-Tournament Team Terralyn Edwards (1981-82) Aurora Campbell (1981-82)

Player of the Year Cindy Pound (1979-80) Terralyn Edwards (1981-82)

Coach of the Year B.J. Ford (1978-79, 1981-82)



**Cindy Pound** 1979-80 GAIAW Player of the Year

### AASU Coaching Records

# All-Time Records

Year

76-77

77-78

78-79

79-80

80-81

81-82

82-83

83-84

84-85 85-86

86-87

87-88

88-89

89-90

90-91 91-92

92-93

93-94 94-95

95-96

96-97

97-98

98-99

99-00

2000-01

2001-02



### Season-By-Season Records Home-Away-Neutral

uson-by-seuson Records					
Record	Pct.	Conference	Coach	Year	Home
2-13	.133	GIAIW	B.J. Ford	76-77	1-3
4-16	.202	2-6	B.J. Ford	77-78	2-6
12-8	.600	7-3	B.J. Ford	78-79	7-3
17-7	.708	11-4	B.J. Ford	79-80	9-2
10-16	.385	3-9	B.J. Ford	80-81	6-6
20-12	.625	5-3	B.J. Ford	81-82	11-3
11-16	.407	GIAC	B.J. Ford	82-83	6-7
15-11	.577	5-7	B.J. Ford	83-84	7-4
21-7	.750		B.J. Ford	84-85	11-3
9-15	.375		B.J. Ford	85-86	6-6
		ГЕАМ		86-87	•
5-18	.217		Larry Tapp	87-88	3-8
3-21	.125		Larry Tapp	88-89	2-10
15-9	.625	PBC	Lenny Passink	89-90	10-2
10-14	.417	5-7 (T4th)	Lenny Passink	90-91	5-6
14-13	.519	5-9 (T5th)	Lenny Passink	91-92	8-5
16-10	.615	10-6 (3rd)	Lenny Passink	92-93	9-3
17-9	.654	11-5 (3rd)	Lenny Passink	93-94	8-3
12-17	.414	8-10 (T5th)	Kim Bynum	94-95	8-4
9-18	.333	7-11 (T8th)	Kim Bynum	95-96	5-8
14-13	.519	10-9 (T5th)	Lynn Jarrett	96-97	8-5
12-16	.429	6-12 (T5th)	Lynn Jarrett	97-98	6-6
13-15	.464	6-10 (T4th-S)	Lynn Jarrett	98-99	9-6
7-19	.269	4-12 (T5th-S)	Lynn Jarrett	99-00	6-6
10-16	.385	5-11 (5th-S)	Roger Hodge	2000-01	7-8
11-18	.379	7-12 (6th-S)	Roger Hodge	2001-02	7-6
289-347	.454	84-104			167-128
					.566

# AASU Women's Basketball All-Time Vs. Opponents

Alabama-Huntsville	1-4
Anderson	
Atlanta Christian	1-0
Augusta State	19-20
Barry University	
Barton	0-2
Bellarmine	0-1
Belmont Abbey	0-1
Berry College	3-10
Brewton-Parker	
Brunswick CC	2-0
Carson Newman	0-1
Catawba	0-2
Central Florida	
Charleston Southern	7-4
Claflin	
Clayton College & State	5-8
Coker	4-2
Columbia	3-1
Columbus State	9-20
Converse	0-2
Cumberland (Ky.)	0-2
Davis & Elkins	1-0
Eckerd	
Edinboro (Pa.)	
Edward Waters	6-1
Elizabeth City State	0-1
Fayetteville State	0-2
Ferris State	0-1
Fort Valley State	0-10

Flagler 15	5-2
Florida 0-	
Florida Atlantic 0-2	2
Florida Memorial 3-	
Florida Tech 5-	7
Francis Marion 8-	12
Gardner-Webb 0-	1
Georgia Baptist 1-	1
Georgia College & State 15	
Georgia Southern 0-7	
Georgia Southwestern 7-	
Georgia Tech 1	
Kennesaw State 10	
Knoxville 0-2	2
Lander 17	-3
Lenoir-Rhyne 0-4	4
Livingstone 0-	1
Lynn 1-	0
Mars Hill 0-	1
Miami Dade North 0-	1
Michigan-Dearborn 0-	1
Morris College 1-	1
Mount Olive 1-	
Nicholls State 0-	1
North Alabama 1-	1
North Florida 3-9	9
North Georgia 14	-6
Northern Michigan 0-	
Nova Southeastern 1-	
Paine 2-	5

Pfeiffer	0-0
Piedmont	13-4
Presbyterian (S.C.)	1-3
Quincy	1-0
Rollins	3-4
Savannah State	14-20
Shaw	0-0
Shorter	3-6
South Florida	1-1
Spartanburg Methodist	1-1
Spelman	4-2
Stetson	2-0
Saint Leo	9-2
Татра	1-2
Tennessee Wesleyan	
Tift	14-4
Troy State	
UNC Asheville	1-2
UNC Pembroke	12-6
USC Aiken	13-11
USC Spartanburg	9-15
Valdosta State	1-6
Voorhees	1-0
West Georgia	1-11
Wingate	0-0
Winthrop	3-4
Overall	289-347

Away

1-7 2-10

5-2

7-2

3-8

9-4

5-8

8-6

9-4

3-9

NO TEAM

2-8

1-10

5-7

5-8

6-8

7-5

7-4

3-11

2-10

5-7

3-9

3-8

1-10

3-7

2-11

105-187

.360

Neutral

0-3

0-0

0-3

1-3

1-2 1-0

0-1

0-1

1-0

0-0

0-2

0-1

0-0

0-0

0-0

0-2

2-2

1-2

2-0

1-1

3-1

1-1

0-3

0-1

2-1

17-32

.347

Bold indicates 2002-2003 opponent.

AASU opens the 2002-03 season against two first-time opponents





#### 1976-77 (2-13)

Nov. 16	Paine	L 48-59
Dec. 1	at Paine	L 53-80
Jan. 8	Tift	W 62-61
Jan. 14	at Claflin	L 50-103
Jan. 17	at Georgia Southern	L 48-74
Jan. 27	at Georgia Tech	L 54-57
Jan. 28	at Piedmont	L 57-70
Flagler Invitati	onal	
Feb. 4	vs. Miami Dade North	L 59-73
Feb. 5	vs. Central Florida	L 48-62
Feb. 5	vs. Florida	L 47-82
Feb. 11	at Spelman	L 44-48 of
Feb. 12	at Atlanta Christian	W 76-38
Feb. 15	Georgia Southern	L 40-58
Feb. 19	at Tift	L 39-98
Feb. 22	Claflin	L 32-83

#### 1977-78 (4-16, 2-6 GAIAW)

Nov. 12	at Tift *	L 68-83
Nov. 18	Piedmont	L 39-62
Nov. 19	Georgia Baptist	L 52-57
Dec. 2	Georgia College *	W 71-69
Dec. 3	at Georgia Tech *	L 36-90
Dec. 9	at Charleston Baptist	L 42-61
Jan. 7	North Georgia	L 46-82
Jan. 13	Georgia Tech *	L 73-90
Jan. 17	Augusta *	L 64-75
Jan. 20	at Spartanburg Methodist	L 60-77
Jan. 21	at Converse	L 58-63
Jan. 27	at Piedmont	W 85-75
Jan. 28	at North Georgia	L 52-60
Jan. 31	at Augusta *	L 67-87
Feb. 3	Tift *	W 71-55
Feb. 4	at Georgia College *	L 57-71
Feb. 9	at USC Aiken	L 47-75
Feb. 10	Charleston Baptist	L 39-49
Feb. 17	at Georgia Baptist	W 70-59
Feb. 18	at Spelman	L 66-76
* GAIAW Cont	ference	

#### 1978-79 (12-8, 7-3 GAIAW)

N 10		NU 70 CA	
Nov. 18	Spartanburg Methodist	W 79-64	
Dec. 2	at Georgia Southwestern *	W 83-59	
Dec. 4	at Georgia College *	W 77-44	
Dec. 9	USC Aiken	L 63-66	
North Georgia	Christmas Invitational		
Dec. 11	vs. Berry	L 67-79	
Dec. 12	vs. Troy State	L 55-81	
Jan. 5	Berry	W 79-73	
Jan. 6	Georgia Tech *	L 71-80	
Jan. 10	Augusta *	L 57-60	
Jan. 12	Tift *	W 79-69	
Jan. 13	North Georgia	W 62-59	
Jan. 25	Georgia College *	W 78-66	
Jan. 27	at Georgia Tech *	W 61-51	
Jan. 29	Charleston Baptist	W 71-55	
Feb. 2	at USC Aiken	L 79-88	
Feb. 11	Georgia Southwestern *	W 70-54	
Feb. 14	at Augusta *	L 76-79	
Feb. 17	at Tift *	W 102-99	
Feb. 20	at Charleston Baptist	W 76-63	
GAIAW State Tournament			
Feb. 22	vs. North Georgia	L 60-85	
	0		

#### 1979-80 (17-7, 11-4 GAIAW)

) ot

Nov. 19	at Savannah State	W 80-71
Nov. 26	at Central Florida	W 98-77
Nov. 28	Georgia College *	L 65-73
Dec. 1	at Georgia Southwestern *	W 84-64
Dec. 8	Winthrop	W 78-70
North Georg	gia Christmas Invitational	
Dec. 13	vs. Georgia Southern	L 78-87

Dec. 14	vs. Tennessee Wesleyan	L 75-90	
Jan. 5	Georgia Southwestern *	W 71-59	
Jan. 8	Augusta **	W 80-72	
Jan. 12	West Georgia **	W 73-62	
Jan. 14	at Georgia College *	L 59-68	
Jan. 16	at Fort Valley State *	L 71-82	
Jan. 22	Central Florida	W 87-74	
Jan. 25	at Tift *	W 81-62	
Jan. 26	at Berry **	W 76-73	
Feb. 1	Tift *	W 78-67	
Feb. 2	North Georgia **	W 65-52	
Feb. 8	Fort Valley State *	L 77-84	
Feb. 9	at Charleston Baptist	W 86-56	
Feb. 13	at Augusta **	W 77-76	
Feb. 16	Charleston Baptist	W 86-56	
Feb. 18	Savannah State *	W 98-75	
GAIAW State Tournament (Rome)			
Feb. 20	vs. Piedmont	W 78-77	
Feb. 21	vs. West Georgia	L 64-67	
* GAIAW Sout	th Conference		
** GAIAW No	rth Conference		

#### 1980-81 (10-16 , 3-9 GAIAW)

	· · ·		
Nov. 14	at Rollins	W 83-26	
Nov. 14	vs. Tampa	L 45-50	
Nov. 15	at Stetson	W 78-68	
Nov. 17	Savannah State	L 54-74	
Dec. 5	Berry *	L 72-84	
Dec. 11	Fort Valley State *	L 71-75	
Dec. 13	at Winthrop	L 51-81	
North Georgia	Christmas Invitational		
Dec. 18	vs. North Alabama	L 60-70	
Dec. 19	at North Georgia	W 81-74 ot	
Jan. 5	Augusta *	W 66-61	
Jan. 9	Shorter *	L 61-66	
Jan. 10	Winthrop	W 70-52	
Jan. 12	at Savannah State	L 61-77	
Jan. 16	Georgia Southwestern *	W 77-74 ot	
Jan. 17	Flagler	W 82-67	
Jan. 23	Georgia College *	L 78-79	
Jan. 30	Tift *	W 79-76	
Feb. 6	at Fort Valley State *	L 62-63	
Feb. 7	West Georgia *	L 54-71	
Feb. 9	Charleston Baptist	W 55-48	
Feb. 13	at Tift *	L 67-80	
Feb. 14	at Georgia College *	L 60-62	
Feb. 16	at Charleston Baptist	L 57-69	
Feb. 20	at Georgia Southwestern *	L 58-63	
GAIAW State Tournament (Carrollton)			
Feb. 25	vs. North Georgia	W 63-56	
Feb. 26	vs. Fort Valley State	L 56-82	
* GAIAW Conference			

#### 1981-82 (20-12, 5-3 GAIAW)

Nov. 17	at Savannah State	W 90-86	
Georgia Southern Tipoff Tournament			
Nov. 20	vs. North Georgia	W 65-63	
Nov. 21	at Georgia Southern	L 49-74	
Nov. 23	at Georgia Southwestern	L 65-84	
Nov. 30	at Winthrop	L 74-88	
Dec. 3	at Georgia Southern	L 58-73	
Dec. 5	West Georgia *	L 70-89	
Dec. 10	at Stetson	W 85-80	
Dec. 11	at South Florida	L 58-65	
Dec. 16	at Augusta *	W 60-57	
Dec. 17	Winthrop	L 59-69	
Dec. 19	North Georgia	W 72-59	
Jan. 8	Shorter *	W 70-62	
Jan. 11	Augusta *	W 77-70	
Jan. 13	Brewton-Parker	W 71-52	
Jan. 16	Piedmont	W 74-58	
Jan. 20	Savannah State	W 65-60	
Jan. 22	at Berry	L 54-77	
Jan. 23	at Shorter *	W 74-70	
Jan. 25	at Brewton-Parker	W 67-56	

#### Jan. 29 Tift \* W 60-45 Jan. 30 South Florida W 78-74 Feb. 1 Georgia Southwestern W 79-71 Feb. 5 Georgia College W 69-60 Feb. 8 at Charleston Baptist W 65-53 Feb. 12 at Georgia College W 75-61 Feb. 13 at Tift \* L 68-72 L 69-77 Feb. 19 at West Georgia \* Feb. 22 Charleston Baptist W 68-61 GAIAW State Tournament (Savannah) Feb. 26 Augusta W 64-59 Feb. 27 West Georgia L 57-70 AIAW Region III Tournament (Orlando) Mar. 12 vs. Florida International L 77-81 \* GAIAW Conference

#### 1982-83 (11-16)

Nov. 20	at Brunswick JC	W 53-52
Nov. 22	Edward Waters	W 70-63
Nov. 27	at Florida International	L 59-83
Nov. 29	at Flagler	W 80-58
Dec. 1	Piedmont	L 51-70
Dec. 4	Georgia Southwestern	L 52-65
Dec. 6	Savannah State	L 44-63
Dec. 8	at Augusta	W 70-68
Dec. 13	Kennesaw State	W 66-53
Dec. 14	North Georgia	W 62-58
lan. 7	at North Georgia	L 65-79
lan. 8	at Kennesaw State	L 50-65
lan. 11	at Edward Waters	W 66-58
lan. 14	UNC Asheville	L 58-67
lan. 17	Augusta	L 63-77
lan. 24	Brunswick JC	W 62-43
lan. 28	Tift	W 78-51
lan. 29	West Georgia	L 56-67
Feb. 1	at Savannah State	L 41-71
Feb. 4	Georgia College	W 68-56
Feb. 5	Knoxville	L 65-85
Feb. 12	at Knoxville	L 78-96
Feb. 18	at Tift	W 87-64
Feb. 19	at Piedmont	L 69-82
Feb. 25	at West Georgia	L 66-89
Feb. 26	at Georgia Southwestern	L 51-71
VAIA District 2	25 Playoffs	
Feb. 28	at Berry	L 59-82
1003		
1983	8-84 (15-11, 5-7)	GIAC)
Nov. 16	Georgia Southwestern	L 64-72
Nov. 21	Edward Waters	W 83-72
Nov. 29	Berry *	L 64-79
Dec. 1	Georgia College *	L 79-88

1101.10	Georgia Boathwestern	L 01 / 2	
Nov. 21	Edward Waters	W 83-72	
Nov. 29	Berry *	L 64-79	
Dec. 1	Georgia College *	L 79-88	
Dec. 9	at Central Florida	L 60-85	
Dec. 10	at Flagler	W 77-72 2ot	
Dec. 14	at Augusta	L 68-80	
Dec. 15	Kennesaw State	W 71-62	
Jan. 6	at Piedmont *	W 88-63	
Jan. 7	at North Georgia *	W 71-59	
Jan. 11	Augusta	W 87-85	
Jan. 13	Shorter *	L 71-86	
Jan. 14	Tift	W 85-72	
Jan. 16	at Edward Waters	W 87-72	
Jan. 18	Savannah State	W 83-80	
Jan. 21	at Eckerd	W 79-47	
Jan. 22	at Saint Leo	W 70-68	
Jan. 28	North Georgia *	W 76-69	
Jan. 30	at Georgia Southwestern *	L 55-86	
Feb. 3	at Georgia College *	W 91-76	
Feb. 4	at Tift	W 82-76	
Feb. 6	at Savannah State	L 62-79	
Feb. 17	at Shorter *	L 63-78	
Feb. 18	at Berry *	L 51-81	
Feb. 25	Piedmont *	W 76-59	
NAIA District 25 Playoffs			
Feb. 28	at Paine	L 66-72	
* GIAC Conference	ence		



AASU's first winning season came in just its third year, 1978-79

# All-Time Results

# All-Time Results

	1984-85 (21-7)	
Nov. 16	at Georgia College	W 85-76
Nov. 17	at Tift	W 78-59
Nov. 27	Berry	W 66-65
Dec. 7	at Rollins	W 86-61
Dec. 8	at Flagler	W 96-46
Dec. 10	North Georgia	W 92-52
Dec. 12	Kennesaw State	W 93-55
Jan. 4	at Kennesaw State	W 80-68
Jan. 5	at Georgia Southwestern	L 62-75
Jan. 7	Carson Newman	L 63-73
Jan. 11	Winthrop	W 78-67
Jan. 12	Paine	W 82-65
Jan. 15	Augusta	W 92-77 ot
Jan. 18	at North Georgia	W 74-59
Jan. 19	at Piedmont	W 90-72
Jan. 22	Edward Waters	W 86-75
Jan. 25	Piedmont	W 98-70
Jan. 26	Flagler	W 83-47
Feb. 1	Shorter	L 68-87
Feb. 2	Tift	W 105-66
Feb. 6	Georgia Southwestern	L 66-69
Feb. 8	at Paine	W 79-70
Feb. 13	Georgia College	W 95-86
Feb. 15	at Shorter	W 69-68
Feb. 16	at Berry	L 67-98
Feb. 22	at Augusta	L 86-96
NAIA District 2	25 Playoffs	
Feb. 25	Georgia College	W 79-77
Feb. 27	at Berry	L 61-72
	1985-86 (9-15)	
Nov. 23	Rollins	W 72-51
Nov. 26	Flagler	W 105-68
Nov. 30	Piedmont	W 62-59
Dec. 2	Georgia Southwestern	L 66-83
Dec. 8	North Georgia	W 83-78
Dec. 10	Berry	L 69-92
Dec. 13	at UNC Asheville	L 72-77
Ion 4	Chouton	1 72 94

Jan. 4

Jan. 8 Jan. 10

Jan. 11

Jan. 13

Jan. 18

Jan. 20

Jan. 24

Jan. 25

Jan. 27

Jan. 30

Feb 1

Feb. 5

Feb. 15

Feb. 17

Feb. 21

Feb. 22

Shorter Fort Valley State

at Piedmont

at Flagler

Augusta

at Berry

at Shorter

at Winthrop

at Augusta

at North Georgia

at Kennesaw State

Kennesaw State

UNC Asheville

at Fort Valley State

at Georgia College

Georgia College

at Georgia Southwestern

#### 1986-87 NO TEAM

1987-88	(5-18)
---------	--------

Nov. 21	Florida Memorial	L 56-65
Nov. 24	at Fort Valley State	L 52-90
Dec. 5	at Savannah State	L 70-76 ot
Dec. 8	at West Georgia	L 69-95
Dec. 12	at Edward Waters	L 70-91
Dec. 14	Valdosta State	L 62-113
Jan. 8	Paine	L 49-77
Jan. 9	at Valdosta State	L 42-103
Jan. 14	Edward Waters	W 62-51
Jan. 18	Flagler	W 74-68
Jan. 21	Georgia Southern	L 55-93
Jan. 23	Columbia	W 98-84
Jan. 27	West Georgia	L 24-79
Jan. 30	Georgia College	L 51-102
Feb. 4	Savannah State	L 48-81

Feb. 13	at Columbia	W 79-67
Feb. 16	Fort Valley State	L 68-109
Feb. 18	at Paine	L 47-108
Feb. 20	at Georgia College	L 76-114
Feb. 22	N Savannah State	L 66-78
Feb. 25	at Georgia Southern	L 34-89
	1988-89 (3-21)	
	1700-07 (3-21)	
North Georgia	Invitational	
Nov. 18	at North Georgia	L 56-84
Nov. 19	vs. Cumberland (Ky.)	L 55-112
Nov. 21	Georgia College	L 65-97
Nov. 23	Florida Atlantic	L 43-106
Nov. 26 Dec. 6	Valdosta State at Savannah State	L 48-98 L 42-60
Dec. 9	at West Georgia	L 42-00 L 68-96
Dec. 10	at Alabama-Huntsville	L 45-59
Jan. 7	Converse	L 44-88
Jan. 13	Edinboro (Pa.)	L 48-97
Jan. 17	at Eckerd	L 43-77
Jan. 18	at Tampa	L 69-81
Jan. 21	West Georgia	L 32-95
Jan. 24	Flagler	L 56-67
Jan. 25	at Savannah State	L 44-71
Jan. 28	Columbia	L 66-73
Feb. 4	Alabama-Huntsville	L 51-81
Feb. 6	Savannah State	W 67-60
Feb. 8	at Columbia	W 54-53
Feb. 11 Feb. 14	at Valdosta State at Flagler	L 28-92 L 52-65
Feb. 16	Florida Memorial	W 84-81
Feb. 18	at Georgia College	L 36-79
Feb. 21	Savannah State	L 60-67
	1989-90 (15-9)	
Nev 21	Elorido Tech	W 92 79 of
Nov. 21 Nov. 25	Florida Tech Saint Leo	W 83-78 ot W 67-45
1101.25		
	at Coker	
Nov. 30	at Coker at Tampa	W 67-59
Nov. 30 Dec. 3	at Coker at Tampa Florida Atlantic	
Nov. 30	at Tampa	W 67-59 W 56-52
Nov. 30 Dec. 3 Dec. 9	at Tampa Florida Atlantic	W 67-59 W 56-52 L 35-73
Nov. 30 Dec. 3 Dec. 9 Dec. 11	at Tampa Florida Atlantic at Saint Leo at Florida Tech Savannah State	W 67-59 W 56-52 L 35-73 W 78-56
Nov. 30 Dec. 3 Dec. 9 Dec. 11 Dec. 13 Jan. 11 Jan. 13	at Tampa Florida Atlantic at Saint Leo at Florida Tech Savannah State at Rollins	W 67-59 W 56-52 L 35-73 W 78-56 L 46-69 W 63-57 L 63-87
Nov. 30 Dec. 3 Dec. 9 Dec. 11 Dec. 13 Jan. 11 Jan. 13 Jan. 20	at Tampa Florida Atlantic at Saint Leo at Florida Tech Savannah State at Rollins at Columbus	W 67-59 W 56-52 L 35-73 W 78-56 L 46-69 W 63-57 L 63-87 L 76-79
Nov. 30 Dec. 3 Dec. 9 Dec. 11 Dec. 13 Jan. 13 Jan. 20 Jan. 22	at Tampa Florida Atlantic at Saint Leo at Florida Tech Savannah State at Rollins at Columbus Eckerd	W 67-59 W 56-52 L 35-73 W 78-56 L 46-69 W 63-57 L 63-87 L 63-87 L 76-79 W 75-65
Nov. 30 Dec. 3 Dec. 9 Dec. 11 Dec. 13 Jan. 13 Jan. 20 Jan. 22 Jan. 24	at Tampa Florida Atlantic at Saint Leo at Florida Tech Savannah State at Rollins at Columbus Eckerd USC Spartanburg	W 67-59 W 56-52 L 35-73 W 78-56 L 46-69 W 63-57 L 63-87 L 63-87 L 76-79 W 75-65 L 57-70
Nov. 30 Dec. 3 Dec. 9 Dec. 11 Dec. 13 Jan. 11 Jan. 13 Jan. 20 Jan. 22 Jan. 24 Jan. 27	at Tampa Florida Atlantic at Saint Leo at Florida Tech Savannah State at Rollins at Columbus Eckerd USC Spartanburg Alabama-Huntsville	W 67-59 W 56-52 L 35-73 W 78-56 L 46-69 W 63-57 L 63-87 L 76-79 W 75-65 L 57-70 W 64-45
Nov. 30 Dec. 3 Dec. 9 Dec. 11 Dec. 13 Jan. 11 Jan. 13 Jan. 20 Jan. 22 Jan. 22 Jan. 27 Jan. 30	at Tampa Florida Atlantic at Saint Leo at Florida Tech Savannah State at Rollins at Columbus Eckerd USC Spartanburg Alabama-Huntsville Coker	W 67-59 W 56-52 L 35-73 W 78-56 L 46-69 W 63-57 L 63-87 L 76-79 W 75-65 L 57-70 W 64-45 W 70-62
Nov. 30 Dec. 3 Dec. 9 Dec. 11 Dec. 13 Jan. 11 Jan. 13 Jan. 20 Jan. 22 Jan. 24 Jan. 24 Jan. 30 Feb. 3	at Tampa Florida Atlantic at Saint Leo at Florida Tech Savannah State at Rollins at Columbus Eckerd USC Spartanburg Alabama-Huntsville Coker at USC Spartanburg	W 67-59 W 56-52 L 35-73 W 78-56 L 46-69 W 63-57 L 63-87 L 76-79 W 75-65 L 57-70 W 64-45 W 70-62 L 38-63
Nov. 30 Dec. 3 Dec. 9 Dec. 11 Dec. 13 Jan. 11 Jan. 13 Jan. 20 Jan. 22 Jan. 22 Jan. 27 Jan. 30	at Tampa Florida Atlantic at Saint Leo at Florida Tech Savannah State at Rollins at Columbus Eckerd USC Spartanburg Alabama-Huntsville Coker at USC Spartanburg Georgia College	W 67-59 W 56-52 L 35-73 W 78-56 L 46-69 W 63-57 L 63-87 L 76-79 W 75-65 L 57-70 W 64-45 W 70-62 L 38-63 W 73-65
Nov. 30 Dec. 3 Dec. 9 Dec. 11 Dec. 13 Jan. 11 Jan. 13 Jan. 20 Jan. 20 Jan. 22 Jan. 24 Jan. 27 Jan. 30 Feb. 3 Feb. 5	at Tampa Florida Atlantic at Saint Leo at Florida Tech Savannah State at Rollins at Columbus Eckerd USC Spartanburg Alabama-Huntsville Coker at USC Spartanburg	W 67-59 W 56-52 L 35-73 W 78-56 L 46-69 W 63-57 L 63-87 L 76-79 W 75-65 L 57-70 W 64-45 W 70-62 L 38-63
Nov. 30 Dec. 3 Dec. 9 Dec. 11 Dec. 13 Jan. 11 Jan. 13 Jan. 20 Jan. 22 Jan. 24 Jan. 27 Jan. 30 Feb. 3 Feb. 5 Feb. 7	at Tampa Florida Atlantic at Saint Leo at Florida Tech Savannah State at Rollins at Columbus Eckerd USC Spartanburg Alabama-Huntsville Coker at USC Spartanburg Georgia College at Flagler	W 67-59 W 56-52 L 35-73 W 78-56 L 46-69 W 63-57 L 63-87 L 76-79 W 75-65 L 57-70 W 64-45 W 70-62 L 38-63 W 73-65 W 76-44
Nov. 30 Dec. 3 Dec. 9 Dec. 11 Dec. 13 Jan. 11 Jan. 13 Jan. 20 Jan. 22 Jan. 22 Jan. 22 Jan. 24 Jan. 27 Jan. 30 Feb. 3 Feb. 5 Feb. 7 Feb. 10 Feb. 12 Feb. 15	at Tampa Florida Atlantic at Saint Leo at Florida Tech Savannah State at Rollins at Columbus Eckerd USC Spartanburg Alabama-Huntsville Coker at USC Spartanburg Georgia College at Flagler at Piedmont at USC Aiken at Savannah State	$\begin{array}{l} {\rm W}\ 67-59\\ {\rm W}\ 56-52\\ {\rm L}\ 35-73\\ {\rm W}\ 78-56\\ {\rm L}\ 46-69\\ {\rm W}\ 63-57\\ {\rm L}\ 63-87\\ {\rm L}\ 76-79\\ {\rm W}\ 75-65\\ {\rm L}\ 57-70\\ {\rm W}\ W\ 64-45\\ {\rm W}\ 70-62\\ {\rm L}\ 38-63\\ {\rm W}\ 73-65\\ {\rm W}\ 76-44\\ {\rm W}\ 64-46\\ {\rm L}\ 49-70\\ {\rm L}\ 52-66\\ \end{array}$
Nov. 30 Dec. 3 Dec. 9 Dec. 11 Dec. 13 Jan. 11 Jan. 13 Jan. 20 Jan. 22 Jan. 22 Jan. 24 Jan. 24 Jan. 27 Jan. 30 Feb. 3 Feb. 7 Feb. 10 Feb. 12 Feb. 15 Feb. 17	at Tampa Florida Atlantic at Saint Leo at Florida Tech Savannah State at Rollins at Columbus Eckerd USC Spartanburg Alabama-Huntsville Coker at USC Spartanburg Georgia College at Flagler at Flagler at Flagler at Flagler at Savannah State Piedmont	$\begin{array}{l} {\rm W}\ 67-59\\ {\rm W}\ 56-52\\ {\rm L}\ 35-73\\ {\rm W}\ 78-56\\ {\rm L}\ 46-69\\ {\rm W}\ 63-57\\ {\rm L}\ 63-87\\ {\rm L}\ 76-79\\ {\rm W}\ 75-65\\ {\rm L}\ 57-70\\ {\rm W}\ W\ 64-45\\ {\rm W}\ 70-62\\ {\rm L}\ 38-63\\ {\rm W}\ 73-65\\ {\rm W}\ 73-65\\ {\rm W}\ 76-44\\ {\rm W}\ 64-46\\ {\rm L}\ 49-70\\ {\rm L}\ 52-66\\ {\rm W}\ 72-40\\ \end{array}$
Nov. 30 Dec. 3 Dec. 9 Dec. 11 Dec. 13 Jan. 11 Jan. 13 Jan. 20 Jan. 20 Jan. 22 Jan. 22 Jan. 24 Jan. 24 Jan. 27 Jan. 30 Feb. 3 Feb. 5 Feb. 7 Feb. 10 Feb. 12 Feb. 15 Feb. 17 Feb. 19	at Tampa Florida Atlantic at Saint Leo at Florida Tech Savannah State at Rollins at Columbus Eckerd USC Spartanburg Alabama-Huntsville Coker at USC Spartanburg Georgia College at Flagler at Flagler at Flagler at Piedmont at USC Aiken at Savannah State Piedmont at Georgia College	$\begin{array}{l} {\rm W}\ 67-59\\ {\rm W}\ 56-52\\ {\rm L}\ 35-73\\ {\rm W}\ 78-56\\ {\rm L}\ 46-69\\ {\rm W}\ 63-57\\ {\rm L}\ 63-87\\ {\rm L}\ 76-79\\ {\rm W}\ 75-65\\ {\rm L}\ 57-70\\ {\rm W}\ 64-45\\ {\rm W}\ 70-62\\ {\rm L}\ 38-63\\ {\rm W}\ 70-62\\ {\rm L}\ 38-63\\ {\rm W}\ 70-62\\ {\rm L}\ 38-63\\ {\rm W}\ 70-62\\ {\rm L}\ 48-70\\ {\rm L}\ 52-66\\ {\rm W}\ 72-40\\ {\rm L}\ 52-71\\ {\rm W}\ 54-71\\ {\rm W}\ 54$
Nov. 30 Dec. 3 Dec. 9 Dec. 11 Dec. 13 Jan. 11 Jan. 20 Jan. 20 Jan. 22 Jan. 24 Jan. 27 Jan. 30 Feb. 3 Feb. 3 Feb. 5 Feb. 7 Feb. 10 Feb. 15 Feb. 15 Feb. 17 Feb. 19 Feb. 21	at Tampa Florida Atlantic at Saint Leo at Florida Tech Savannah State at Rollins at Columbus Eckerd USC Spartanburg Alabama-Huntsville Coker at USC Spartanburg Georgia College at Flagler at Flagler at Piedmont at USC Aiken at Savannah State Piedmont at Georgia College Flagler	$\begin{array}{l} {\rm W}\ 67-59\\ {\rm W}\ 56-52\\ {\rm L}\ 35-73\\ {\rm W}\ 78-56\\ {\rm L}\ 46-69\\ {\rm W}\ 63-57\\ {\rm L}\ 63-87\\ {\rm L}\ 76-79\\ {\rm W}\ 75-65\\ {\rm L}\ 57-70\\ {\rm W}\ 64-45\\ {\rm W}\ 70-62\\ {\rm L}\ 38-63\\ {\rm W}\ 73-65\\ {\rm W}\ 76-54\\ {\rm W}\ 76-64\\ {\rm L}\ 49-70\\ {\rm L}\ 52-66\\ {\rm W}\ 72-40\\ {\rm L}\ 54-71\\ {\rm W}\ 69-51\\ \end{array}$
Nov. 30 Dec. 3 Dec. 9 Dec. 11 Dec. 13 Jan. 11 Jan. 13 Jan. 20 Jan. 20 Jan. 22 Jan. 22 Jan. 24 Jan. 24 Jan. 27 Jan. 30 Feb. 3 Feb. 5 Feb. 7 Feb. 10 Feb. 12 Feb. 15 Feb. 17 Feb. 19	at Tampa Florida Atlantic at Saint Leo at Florida Tech Savannah State at Rollins at Columbus Eckerd USC Spartanburg Alabama-Huntsville Coker at USC Spartanburg Georgia College at Flagler at Flagler at Flagler at Piedmont at USC Aiken at Savannah State Piedmont at Georgia College	$\begin{array}{l} {\rm W}\ 67-59\\ {\rm W}\ 56-52\\ {\rm L}\ 35-73\\ {\rm W}\ 78-56\\ {\rm L}\ 46-69\\ {\rm W}\ 63-57\\ {\rm L}\ 63-87\\ {\rm L}\ 76-79\\ {\rm W}\ 75-65\\ {\rm L}\ 57-70\\ {\rm W}\ 64-45\\ {\rm W}\ 70-62\\ {\rm L}\ 38-63\\ {\rm W}\ 70-62\\ {\rm L}\ 38-63\\ {\rm W}\ 70-62\\ {\rm L}\ 38-63\\ {\rm W}\ 70-62\\ {\rm L}\ 48-70\\ {\rm L}\ 52-66\\ {\rm W}\ 72-40\\ {\rm L}\ 52-71\\ {\rm W}\ 54-71\\ {\rm W}\ 54$
Nov. 30 Dec. 3 Dec. 9 Dec. 11 Dec. 13 Jan. 11 Jan. 13 Jan. 20 Jan. 22 Jan. 22 Jan. 22 Jan. 24 Jan. 27 Jan. 30 Feb. 3 Feb. 5 Feb. 7 Feb. 10 Feb. 12 Feb. 15 Feb. 17 Feb. 19 Feb. 21 Feb. 24	at Tampa Florida Atlantic at Saint Leo at Florida Tech Savannah State at Rollins at Columbus Eckerd USC Spartanburg Alabama-Huntsville Coker at USC Spartanburg Georgia College at Flagler at Flagler at Piedmont at USC Aiken at Savannah State Piedmont at Georgia College Flagler	$\begin{array}{l} {\rm W}\ 67-59\\ {\rm W}\ 56-52\\ {\rm L}\ 35-73\\ {\rm W}\ 78-56\\ {\rm L}\ 46-69\\ {\rm W}\ 63-57\\ {\rm L}\ 63-87\\ {\rm L}\ 76-79\\ {\rm W}\ 75-65\\ {\rm L}\ 57-70\\ {\rm W}\ 70-62\\ {\rm L}\ 38-63\\ {\rm W}\ 73-65\\ {\rm W}\ 70-62\\ {\rm L}\ 38-63\\ {\rm W}\ 73-65\\ {\rm W}\ 76-44\\ {\rm W}\ 64-46\\ {\rm L}\ 49-70\\ {\rm L}\ 52-66\\ {\rm W}\ 72-40\\ {\rm L}\ 54-71\\ {\rm W}\ 69-51\\ {\rm W}\ 75-57\\ \end{array}$
Nov. 30 Dec. 3 Dec. 9 Dec. 11 Dec. 13 Jan. 11 Jan. 13 Jan. 20 Jan. 22 Jan. 22 Jan. 22 Jan. 24 Jan. 27 Jan. 30 Feb. 3 Feb. 5 Feb. 7 Feb. 10 Feb. 12 Feb. 15 Feb. 17 Feb. 19 Feb. 21 Feb. 24	at Tampa Florida Atlantic at Saint Leo at Florida Tech Savannah State at Rollins at Columbus Eckerd USC Spartanburg Alabama-Huntsville Coker at USC Spartanburg Georgia College at Flagler at Piedmont at USC Aiken at Savannah State Piedmont at Georgia College Flagler Columbus	$\begin{array}{l} {\rm W}\ 67-59\\ {\rm W}\ 56-52\\ {\rm L}\ 35-73\\ {\rm W}\ 78-56\\ {\rm L}\ 46-69\\ {\rm W}\ 63-57\\ {\rm L}\ 63-87\\ {\rm L}\ 76-79\\ {\rm W}\ 75-65\\ {\rm L}\ 57-70\\ {\rm W}\ 70-62\\ {\rm L}\ 38-63\\ {\rm W}\ 73-65\\ {\rm W}\ 70-62\\ {\rm L}\ 38-63\\ {\rm W}\ 73-65\\ {\rm W}\ 76-44\\ {\rm W}\ 64-46\\ {\rm L}\ 49-70\\ {\rm L}\ 52-66\\ {\rm W}\ 72-40\\ {\rm L}\ 54-71\\ {\rm W}\ 69-51\\ {\rm W}\ 75-57\\ \end{array}$
Nov. 30 Dec. 3 Dec. 9 Dec. 11 Dec. 13 Jan. 11 Jan. 13 Jan. 20 Jan. 22 Jan. 22 Jan. 24 Jan. 27 Jan. 30 Feb. 3 Feb. 7 Feb. 7 Feb. 7 Feb. 7 Feb. 10 Feb. 12 Feb. 15 Feb. 17 Feb. 19 Feb. 21 Feb. 24	at Tampa Florida Atlantic at Saint Leo at Florida Tech Savannah State at columbus Eckerd USC Spartanburg Alabama-Huntsville Coker at USC Spartanburg Georgia College at Flagler at Piedmont at USC Aiken at Savannah State Piedmont at Georgia College Flagler Columbus	W 67-59 W 56-52 L 35-73 W 78-56 L 46-69 W 63-57 L 63-87 L 76-79 W 75-65 L 57-70 W 64-45 W 70-62 L 38-63 W 73-65 W 76-44 W 64-46 L 49-70 L 52-66 W 72-40 L 52-66 W 72-40 L 54-71 W 69-51 W 75-57 <b>(T-4th))</b>
Nov. 30 Dec. 3 Dec. 9 Dec. 11 Dec. 13 Jan. 11 Jan. 13 Jan. 20 Jan. 22 Jan. 22 Jan. 22 Jan. 24 Jan. 27 Jan. 24 Jan. 27 Jan. 30 Feb. 3 Feb. 5 Feb. 7 Feb. 10 Feb. 12 Feb. 15 Feb. 17 Feb. 19 Feb. 21 Feb. 24 <b>1990-91</b> Nov. 17	at Tampa Florida Atlantic at Saint Leo at Florida Tech Savannah State at columbus Eckerd USC Spartanburg Alabama-Huntsville Coker at USC Spartanburg Georgia College at Flagler at Flagler at Piedmont at USC Aiken at Savannah State Piedmont at Georgia College Flagler Columbus <b>(10-14, 5-7 PBCC</b> ) at Coker	W 67-59 W 56-52 L 35-73 W 78-56 L 46-69 W 63-57 L 63-87 L 76-79 W 75-65 L 57-70 W 64-45 W 70-62 L 38-63 W 70-62 L 38-63 W 70-62 L 38-63 W 70-62 L 38-63 W 70-62 L 54-66 W 72-40 L 52-66 W 72-40 L 52-66 W 75-57 W 75-57 L 57-68
Nov. 30 Dec. 3 Dec. 9 Dec. 11 Dec. 13 Jan. 11 Jan. 20 Jan. 22 Jan. 22 Jan. 22 Jan. 24 Jan. 27 Jan. 30 Feb. 3 Feb. 3 Feb. 7 Feb. 10 Feb. 12 Feb. 15 Feb. 17 Feb. 19 Feb. 21 Feb. 21 Feb. 24 <b>1990-91</b> Nov. 17 Nov. 20	at Tampa Florida Atlantic at Saint Leo at Florida Tech Savannah State at Rollins at Columbus Eckerd USC Spartanburg Alabama-Huntsville Coker at USC Spartanburg Georgia College at Flagler at Piedmont at USC Aiken at Savannah State Piedmont at Georgia College Flagler Columbus	W 67-59 W 56-52 L 35-73 W 78-56 L 46-69 W 63-57 L 63-87 L 76-79 W 75-65 L 57-70 W 64-45 W 70-62 L 38-63 W 73-65 W 76-44 W 64-46 L 49-70 L 52-66 W 72-40 L 52-75 W 75-57 <b>(T-4th))</b> L 57-68 L 46-49
Nov. 30 Dec. 3 Dec. 9 Dec. 11 Dec. 13 Jan. 11 Jan. 13 Jan. 20 Jan. 22 Jan. 22 Jan. 22 Jan. 30 Feb. 3 Feb. 5 Feb. 7 Feb. 10 Feb. 12 Feb. 12 Feb. 15 Feb. 17 Feb. 19 Feb. 21 Feb. 20 Feb. 21 Feb. 21 Feb. 20 Feb. 21 Feb. 21 Feb. 20 Feb. 20 Feb	at Tampa Florida Atlantic at Saint Leo at Florida Tech Savannah State at columbus Eckerd USC Spartanburg Alabama-Huntsville Coker at USC Spartanburg Georgia College at Flagler at Piedmont at USC Aiken at Savannah State Piedmont at Georgia College Flagler Columbus <b>IDOUMANTION</b> Coker State Stat	$ \begin{array}{l} \mathbb{W} \ 67-59 \\ \mathbb{W} \ 56-52 \\ \mathbb{L} \ 35-73 \\ \mathbb{W} \ 78-56 \\ \mathbb{L} \ 46-69 \\ \mathbb{W} \ 63-57 \\ \mathbb{L} \ 63-87 \\ \mathbb{L} \ 76-79 \\ \mathbb{W} \ 75-65 \\ \mathbb{L} \ 57-70 \\ \mathbb{W} \ 70-62 \\ \mathbb{L} \ 38-63 \\ \mathbb{W} \ 70-62 \\ \mathbb{L} \ 38-63 \\ \mathbb{W} \ 70-62 \\ \mathbb{L} \ 38-63 \\ \mathbb{W} \ 70-62 \\ \mathbb{L} \ 52-66 \\ \mathbb{W} \ 72-40 \\ \mathbb{L} \ 52-66 \\ \mathbb{W} \ 72-40 \\ \mathbb{L} \ 52-66 \\ \mathbb{W} \ 72-40 \\ \mathbb{L} \ 52-57 \\ \hline \hline \left( \begin{array}{c} \textbf{T-4th} \right) \\ \mathbb{W} \ 69-51 \\ \mathbb{W} \ 75-57 \\ \hline \hline \\ \textbf{L} \ 57-68 \\ \mathbb{L} \ 46-49 \\ \mathbb{L} \ 66-72 \\ \mathbb{L} \ 52-53 \\ \mathbb{L} \ 42-62 \\ \end{array} } $
Nov. 30 Dec. 3 Dec. 9 Dec. 11 Dec. 13 Jan. 11 Jan. 13 Jan. 20 Jan. 22 Jan. 22 Jan. 24 Jan. 27 Jan. 30 Feb. 3 Feb. 7 Feb. 7 Feb. 7 Feb. 7 Feb. 7 Feb. 10 Feb. 12 Feb. 15 Feb. 7 Feb. 17 Feb. 19 Feb. 21 Feb. 24 <b>1990-91</b> Nov. 17 Nov. 20 Nov. 27 Dec. 1 Dec. 6 Dec. 8	at Tampa Florida Atlantic at Saint Leo at Florida Tech Savannah State at columbus Eckerd USC Spartanburg Alabama-Huntsville Coker at USC Spartanburg Georgia College at Flagler at Piedmont at USC Aiken at Savannah State Piedmont at Georgia College Flagler Columbus <b>I (10-114, 5-7 PBC)</b> at Coker Florida Tech at Savannah State Coker at Savannah State Coker at Savannah State	W 67-59 W 56-52 L 35-73 W 78-56 L 46-69 W 63-57 L 63-87 L 76-79 W 75-65 L 57-70 W 70-62 L 38-63 W 70-62 L 38-63 W 70-62 L 38-63 W 76-44 W 64-46 L 49-70 L 52-66 W 72-40 L 52-66 W 72-40 L 52-757 <b>(T-4th))</b> L 57-68 L 46-49 L 66-72 L 52-53 L 42-62 W 73-48
Nov. 30 Dec. 3 Dec. 9 Dec. 11 Dec. 13 Jan. 11 Jan. 20 Jan. 22 Jan. 24 Jan. 27 Jan. 30 Feb. 3 Feb. 7 Feb. 10 Feb. 12 Feb. 15 Feb. 7 Feb. 10 Feb. 15 Feb. 17 Feb. 19 Feb. 21 Feb. 24 <b>1990-91</b> Nov. 17 Nov. 20 Nov. 27 Dec. 1 Dec. 6 Dec. 8 Dec. 12	at Tampa Florida Atlantic at Saint Leo at Florida Tech Savannah State at columbus Eckerd USC Spartanburg Alabama-Huntsville Coker at USC Spartanburg Georgia College at Flagler at Piedmont at USC Aiken at USC Aiken at Georgia College Flagler Columbus <b>I (10-114, 5-7 PBC</b> ) at Coker Florida Tech at Savannah State Coker at Savannah State Coker at Savannah State Coker florida Tech at Savannah State Coker at Alabama-Huntsville Saint Leo at Saint Leo at Saint Leo	W 67-59 W 56-52 L 35-73 W 78-56 L 46-69 W 63-57 L 63-87 L 76-79 W 75-65 L 57-70 W 64-45 W 70-62 L 38-63 W 73-65 W 76-44 W 64-46 L 49-70 L 52-66 W 72-40 L 52-76 W 75-57 <b>(T-4th))</b> L 57-68 L 46-49 L 66-72 L 52-53 L 42-62 W 73-48 W 73-48 W 73-48 W 73-48 W 73-48
Nov. 30 Dec. 3 Dec. 9 Dec. 11 Dec. 13 Jan. 11 Jan. 13 Jan. 20 Jan. 22 Jan. 22 Jan. 22 Jan. 22 Jan. 30 Feb. 3 Feb. 5 Feb. 7 Feb. 10 Feb. 12 Feb. 15 Feb. 17 Feb. 19 Feb. 21 Feb. 21 Feb. 21 Feb. 21 Feb. 24 <b>1990-91</b> Nov. 17 Nov. 20 Nov. 27 Dec. 1 Dec. 6 Dec. 8 Dec. 12 Dec. 14	at Tampa Florida Atlantic at Saint Leo at Florida Tech Savannah State at Rollins at Columbus Eckerd USC Spartanburg Alabama-Huntsville Coker at USC Spartanburg Georgia College at Flagler at Flagler at Georgia College flagler Columbus <b>I (10-114, 5-7 PBC)</b> at Coker Florida Tech at Savannah State Coker at Alabama-Huntsville Saint Leo at Saint Leo at Saint Leo at Saint Leo at Florida Tech	W 67-59 W 56-52 L 35-73 W 78-56 L 46-69 W 63-57 L 63-87 L 76-79 W 75-65 L 57-70 W 64-45 W 70-62 L 38-63 W 73-65 W 76-44 W 64-46 L 49-70 L 52-66 W 72-40 L 54-71 W 69-51 W 75-57 <b>(T-4th))</b> L 57-68 L 46-49 L 57-68 L 46-49 L 52-53 L 42-62 W 73-48 W 83-48 W 54-53
Nov. 30 Dec. 3 Dec. 9 Dec. 11 Dec. 13 Jan. 11 Jan. 13 Jan. 20 Jan. 22 Jan. 22 Jan. 22 Jan. 27 Jan. 30 Feb. 3 Feb. 5 Feb. 7 Feb. 10 Feb. 12 Feb. 15 Feb. 7 Feb. 10 Feb. 12 Feb. 15 Feb. 7 Feb. 19 Feb. 21 Feb. 22 Feb. 21 Feb. 21 Feb. 21 Feb. 21 Feb. 21 Feb. 21 Feb. 21 Feb. 21 Feb. 22 Feb. 21 Feb. 21 Feb. 21 Feb. 21 Feb. 22 Feb. 21 Feb. 22 Feb. 21 Feb. 22 Feb. 21 Feb. 21 Feb. 21 Feb. 22 Feb.	at Tampa Florida Atlantic at Saint Leo at Florida Tech Savannah State at Rollins at Columbus Eckerd USC Spartanburg Alabama-Huntsville Coker at USC Spartanburg Georgia College at Flagler at Piedmont at USC Aiken at Savannah State Piedmont at Georgia College Flagler Columbus <b>I (JO-14, 5-7 PBC)</b> at Coker Florida Tech at Savannah State Coker at Alabama-Huntsville Saint Leo at Saint Leo at Saint Leo at Saint Leo at Saint Leo at Gorgia College *	$ \begin{array}{l} \mathbb{W} \ 67-59 \\ \mathbb{W} \ 56-52 \\ \mathbb{L} \ 35-73 \\ \mathbb{W} \ 78-56 \\ \mathbb{L} \ 46-69 \\ \mathbb{W} \ 63-57 \\ \mathbb{L} \ 63-87 \\ \mathbb{L} \ 76-79 \\ \mathbb{W} \ 75-65 \\ \mathbb{L} \ 57-70 \\ \mathbb{W} \ 70-62 \\ \mathbb{L} \ 38-63 \\ \mathbb{W} \ 70-62 \\ \mathbb{L} \ 38-63 \\ \mathbb{W} \ 70-62 \\ \mathbb{L} \ 38-63 \\ \mathbb{W} \ 70-62 \\ \mathbb{L} \ 52-66 \\ \mathbb{W} \ 72-40 \\ \mathbb{L} \ 52-57 \\ \hline \left( {\color{blue} {T-4th}} \right) \\ \mathbb{L} \ 57-68 \\ \mathbb{L} \ 46-49 \\ \mathbb{L} \ 66-72 \\ \mathbb{L} \ 52-53 \\ \mathbb{L} \ 42-62 \\ \mathbb{W} \ 73-48 \\ \mathbb{W} \ 83-48 \\ \mathbb{W} \ 54-53 \\ \mathbb{L} \ 50-62 \\ \end{array} $
Nov. 30 Dec. 3 Dec. 9 Dec. 11 Dec. 13 Jan. 11 Jan. 13 Jan. 20 Jan. 22 Jan. 22 Jan. 24 Jan. 27 Jan. 30 Feb. 3 Feb. 5 Feb. 7 Feb. 10 Feb. 12 Feb. 15 Feb. 7 Feb. 10 Feb. 12 Feb. 15 Feb. 17 Feb. 19 Feb. 21 Feb. 21 Feb. 24 <b>1990-91</b> Nov. 17 Nov. 20 Nov. 27 Dec. 1 Dec. 6 Dec. 8 Dec. 12 Dec. 14 Dec. 29 Jan. 5	at Tampa Florida Atlantic at Saint Leo at Florida Tech Savannah State at Rollins at Columbus Eckerd USC Spartanburg Alabama-Huntsville Coker at USC Spartanburg Georgia College at Flagler at Piedmont at USC Aiken at Savannah State Piedmont at Georgia College Flagler Columbus <b>I (D-114, 5-7 PBC)</b> at Coker Florida Tech at Savannah State Coker at Alabama-Huntsville Saint Leo at Saint Leo at Georgia College * at Georgia College Saint Leo at Savannah State Coker at Alabama-Huntsville Saint Leo at Saint Leo at Georgia College * at Lander *	$ \begin{array}{l} \mathbb{W} \ 67-59 \\ \mathbb{W} \ 56-52 \\ \mathbb{L} \ 35-73 \\ \mathbb{W} \ 78-56 \\ \mathbb{L} \ 46-69 \\ \mathbb{W} \ 63-57 \\ \mathbb{L} \ 63-87 \\ \mathbb{L} \ 76-79 \\ \mathbb{W} \ 75-65 \\ \mathbb{L} \ 57-70 \\ \mathbb{W} \ 70-62 \\ \mathbb{L} \ 38-63 \\ \mathbb{W} \ 70-62 \\ \mathbb{L} \ 38-63 \\ \mathbb{W} \ 70-62 \\ \mathbb{L} \ 38-63 \\ \mathbb{W} \ 70-62 \\ \mathbb{L} \ 52-66 \\ \mathbb{W} \ 72-40 \\ \mathbb{L} \ 52-66 \\ \mathbb{W} \ 72-40 \\ \mathbb{L} \ 52-66 \\ \mathbb{W} \ 72-40 \\ \mathbb{L} \ 52-57 \\ \hline { (T-4th) ) } \\ \mathbb{L} \ 57-68 \\ \mathbb{L} \ 46-72 \\ \mathbb{L} \ 52-53 \\ \mathbb{L} \ 42-62 \\ \mathbb{W} \ 73-48 \\ \mathbb{W} \ 83-48 \\ \mathbb{W} \ 83-48 \\ \mathbb{W} \ 54-53 \\ \mathbb{L} \ 50-62 \\ \mathbb{W} \ 64-54 \\ \end{array} $
Nov. 30 Dec. 3 Dec. 9 Dec. 11 Dec. 13 Jan. 11 Jan. 13 Jan. 20 Jan. 22 Jan. 22 Jan. 24 Jan. 27 Jan. 30 Feb. 3 Feb. 5 Feb. 7 Feb. 10 Feb. 12 Feb. 12 Feb. 15 Feb. 7 Feb. 10 Feb. 12 Feb. 12 Feb. 21 Feb.	at Tampa Florida Atlantic at Saint Leo at Florida Tech Savannah State at columbus Eckerd USC Spartanburg Alabama-Huntsville Coker at USC Spartanburg Georgia College at Flagler at Piedmont at USC Aiken at Savannah State Piedmont at Georgia College Flagler columbus <b>IDO-114, 5-7 PBC</b> at Coker Florida Tech at Savannah State Coker at Jabama-Huntsville Coker Saint Leo at Alabama-Huntsville Saint Leo at Florida Tech at Georgia College * at Alabama-Huntsville Saint Leo at Florida Tech at Georgia College * at Lander * USC Spartanburg *	$ \begin{array}{l} \mathbb{W} \ 67-59 \\ \mathbb{W} \ 56-52 \\ \mathbb{L} \ 35-73 \\ \mathbb{W} \ 78-56 \\ \mathbb{L} \ 46-69 \\ \mathbb{W} \ 63-57 \\ \mathbb{L} \ 63-87 \\ \mathbb{L} \ 76-79 \\ \mathbb{W} \ 75-65 \\ \mathbb{L} \ 57-70 \\ \mathbb{W} \ 64-45 \\ \mathbb{W} \ 70-62 \\ \mathbb{L} \ 38-63 \\ \mathbb{W} \ 73-65 \\ \mathbb{W} \ 73-57 \\ \mathbb{W} \ 69-51 \\ \mathbb{W} \ 75-57 \\ \mathbb{W} \ 89-51 \\ \mathbb{W} \ 80-51 $
Nov. 30 Dec. 3 Dec. 9 Dec. 11 Dec. 13 Jan. 11 Jan. 13 Jan. 20 Jan. 22 Jan. 22 Jan. 24 Jan. 27 Jan. 30 Feb. 3 Feb. 5 Feb. 7 Feb. 10 Feb. 12 Feb. 15 Feb. 7 Feb. 10 Feb. 12 Feb. 15 Feb. 17 Feb. 19 Feb. 21 Feb. 21 Feb. 24 <b>1990-91</b> Nov. 17 Nov. 20 Nov. 27 Dec. 1 Dec. 6 Dec. 8 Dec. 12 Dec. 14 Dec. 29 Jan. 5	at Tampa Florida Atlantic at Saint Leo at Florida Tech Savannah State at Rollins at Columbus Eckerd USC Spartanburg Alabama-Huntsville Coker at USC Spartanburg Georgia College at Flagler at Piedmont at USC Aiken at Savannah State Piedmont at Georgia College Flagler Columbus <b>I (D-114, 5-7 PBC)</b> at Coker Florida Tech at Savannah State Coker at Alabama-Huntsville Saint Leo at Saint Leo at Georgia College * at Georgia College Saint Leo at Savannah State Coker at Alabama-Huntsville Saint Leo at Saint Leo at Georgia College * at Lander *	$ \begin{array}{l} \mathbb{W} \ 67-59 \\ \mathbb{W} \ 56-52 \\ \mathbb{L} \ 35-73 \\ \mathbb{W} \ 78-56 \\ \mathbb{L} \ 46-69 \\ \mathbb{W} \ 63-57 \\ \mathbb{L} \ 63-87 \\ \mathbb{L} \ 76-79 \\ \mathbb{W} \ 75-65 \\ \mathbb{L} \ 57-70 \\ \mathbb{W} \ 70-62 \\ \mathbb{L} \ 38-63 \\ \mathbb{W} \ 70-62 \\ \mathbb{L} \ 38-63 \\ \mathbb{W} \ 70-62 \\ \mathbb{L} \ 38-63 \\ \mathbb{W} \ 70-62 \\ \mathbb{L} \ 52-66 \\ \mathbb{W} \ 72-40 \\ \mathbb{L} \ 52-66 \\ \mathbb{W} \ 72-40 \\ \mathbb{L} \ 52-66 \\ \mathbb{W} \ 72-40 \\ \mathbb{L} \ 52-57 \\ \hline { (T-4th) ) } \\ \mathbb{L} \ 57-68 \\ \mathbb{L} \ 46-72 \\ \mathbb{L} \ 52-53 \\ \mathbb{L} \ 46-72 \\ \mathbb{L} \ 52-53 \\ \mathbb{L} \ 42-62 \\ \mathbb{W} \ 73-48 \\ \mathbb{W} \ 83-48 \\ \mathbb{W} \ 83-48 \\ \mathbb{W} \ 54-53 \\ \mathbb{L} \ 50-62 \\ \mathbb{W} \ 64-54 \\ \end{array} $

at Flagler

N Savannah State

Feb. 6

Feb. 11

L 72-84

L 65-89

W 86-78

L 53-61

W 94-86

W 88-54

W 88-82

L 77-78

W 85-71

L 79-80

L 71-83

L 61-62

L 68-88

L 77-84

L 52-72 L 78-87

L 57-63

W 58-49

L 52-69



#### 1991-92 (14-13, 5-9 PBC (T-5th))

	· · · ·	
Nov. 24	Saint Leo	L 74-77
Nov. 27	at Spelman	W 70-51
Dec. 9	at Flagler	W 63-38
Dec. 11	at Saint Leo	W 76-60
Dec. 14	at Florida Tech	L 55-72
Jan. 4	Georgia College *	L 68-76
Jan. 6	at Brewton-Parker	W 70-69 ot
Jan. 8	Francis Marion *	L 64-66
Jan. 11	at Lander *	L 61-63 ot
Jan. 13	Savannah State	W 69-64
Jan. 15	at Augusta *	L 45-61
Jan. 18	USC Aiken *	L 69-75
Jan. 22	at Columbus *	L 59-81
Jan. 25	USC Spartanburg *	L 58-75
Jan. 27	Savannah State	L 62-63
Jan. 29	at Georgia College *	L 59-66
Feb. 1	at USC Spartanburg *	W 69-56
Feb. 5	Columbus *	W 60-52
Feb. 8	Lander *	W 81-44
Feb. 10	Flagler	W 66-38
Feb. 12	Augusta *	W 63-46
Feb. 15	at Francis Marion *	L 54-58
Feb. 17	Spelman	W 79-49
Feb. 19	Brewton-Parker	W 89-84
Feb. 22	at USC Aiken *	W 56-53
Peach Belt Athl	etic Conference Tmt	
Feb. 26	USC Spartanburg	W 72-53
Feb. 28	at Augusta	L 63-71
	-	

#### 1992-93 (16-10, 10-6 PBC (3rd))

North Georgia Invitational		
Nov. 20	North Georgia	W 68-53
Nov. 21	vs. Cumberland (Ky.)	L 67-68
Nov. 24	Brewton-Parker	W 62-55
Nov. 29	Presbyterian	L 70-74 ot
Dec. 3	at Brewton-Parker	L 58-80
Dec. 5	Saint Leo	W 75-53
Dec. 10	North Georgia	W 69-65
Dec. 12	at Voorhees	W 58-33
Dec. 17	at Saint Leo	W 67-49
Jan. 7	Georgia College *	W 68-51
Jan. 9	at USC Spartanburg *	L 57-83
Jan. 11	at Lander *	W 63-53
Jan. 16	at Columbus *	L 62-69
Jan. 18	Augusta *	L 49-62
Jan. 23	UNC Pembroke *	W 73-61
Jan. 25	at Francis Marion *	W 56-39
Jan. 30	at USC Aiken *	W 65-57
Feb. 1	at Augusta *	L 57-69
Feb. 6	USC Spartanburg *	L 68-79
Feb. 8	Columbus *	W 82-56
Feb. 11	Francis Marion *	W 52-42
Feb. 15	Lander *	W 75-44
Feb. 20	at UNC Pembroke *	W 74-42
Feb. 22	USC Aiken *	W 71-59
Feb. 27	at Georgia College *	L 63-69 ot
Peach Belt Athletic Conference Tmt		
Mar. 4	vs. Columbus	L 60-70

AASU won its first PBC game, 64-54, over Lander on 1/5/91





# All-Time Results

#### 1993-94 (17-9, 11-5 PBC (3rd))

North Georgia Rotary Classic		
Nov. 19	vs. Claflin	L 71-92
Nov. 20	vs. Piedmont	W 78-60
Nov. 23	at Savannah State	L 68-75 ot
Dec. 2	Brewton-Parker	W 54-45
Dec. 6	at Brewton-Parker	W 53-44
Dec. 8	at Coker	W 48-37
Dec. 11	Florida Tech	W 69-60
Jan. 6	at Georgia College *	L 60-62
Jan. 8	USC Spartanburg *	L 56-70
Jan. 10	Lander *	W 83-35
Jan. 15	Columbus *	L 56-63
Jan. 17	Augusta *	W 67-56
Jan. 22	at UNC Pembroke *	W 64-55
Jan. 24	at Francis Marion *	L 43-45
Jan. 26	Savannah State	L 77-79 ot
Jan. 29	USC Aiken *	W 61-55
Jan. 31	at Augusta *	W 66-59
Feb. 5	at USC Spartanburg *	L 42-69
Feb. 10	Francis Marion *	W 72-56
Feb. 14	at Lander *	W 60-59
Feb. 16	at Columbus *	W 62-61
Feb. 19	UNC Pembroke *	W 74-44
Feb. 21	at USC Aiken *	W 59-48
Feb. 26	Georgia College *	W 66-64
Peach Belt Athletic Conference Tmt		
Mar. 3	vs. USC Aiken	W 72-60
Mar. 5	vs. Columbus	L 64-71
* Peach Belt Athletic Conference		

#### 1994-95 (12-17, 8-10 PBC (6th))

Savannah News Press Holiday Classic			
Nov. 23	vs. Savannah State	L 65-82	
Nov. 26	at North Florida	L 59-76	
Nov. 30	Coker	W 77-75	
Dec. 3	at Valdosta State	L 62-80	
Dec. 10	at Rollins	L 53-80	
Dec. 13	Kennesaw State *	L 86-87	
Lady Pirate Inv	vitational		
Dec. 17	North Florida	W 79-70	
Dec. 18	Mars Hill	L 56-81	
Dec. 30	at Georgia Southern	L 47-97	
Jan. 4	at USC Aiken *	W 58-53	
Jan. 11	Augusta *	L 77-74	
Jan. 14	at Francis Marion *	L 58-76	
Jan. 16	Georgia College *	W 75-45	
Jan. 18	at Columbus *	L 53-70	
Jan. 21	USC Spartanburg *	L 72-77	
Jan. 25	at UNC Pembroke *	L 78-79	
Jan. 28	Lander *	W 69-59	
Feb. 1	USC Aiken *	W 67-55	
Feb. 4	at Kennesaw State *	L 70-80	
Feb. 8	at Augusta *	L 65-72	
Feb. 11	Francis Marion *	W 59-54	
Feb. 13	at Georgia College *	L 70-75	
Feb. 15	Columbus *	L 70-75	
Feb. 18	at USC Spartanburg *	L 46-68	
Feb. 22	UNC Pembroke *	W 63-60	
Feb. 25	at Lander *	W 64-61	
Peach Belt Athletic Conference Tmt			
Mar. 1	vs. Kennesaw State	W 67-65	
Mar. 3	at Augusta	W 82-65	
Mar. 4	vs. USC Spartanburg	L 49-69	

#### 1995-96 (9-18, 7-11 PBC (8th))

Jan. 21

Jan. 24

Jan. 28

North Florida \*

at Georgia C&SU \*

UNC Pembroke \*

Bellarmine	Invitational				
Nov. 18	vs. North Alabama	W 69-6.			
Nov. 29	at Bellarmine	L 50-83			
Savannah News Press Holiday Classic					
Nov. 22	vs. Savannah State	W 71-5			
Nov. 29	Lenoir-Rhyne	L 75-80			
Lady Pirate	Invitational				
Dec. 2	Barton	L 70-73			
Dec. 3	Clayton State	L 55-70			

Dec. 16	at Saint Leo	L 71-78
Dec. 31	Michigan - Dearborn	L 63-67 ot
Jan. 3	USC Aiken *	W 85-50
Jan. 6	at Kennesaw State *	L 59-80
Jan. 10	at Augusta *	L 59-68
Jan. 13	Francis Marion *	L 54-69
Jan. 15	at Georgia College *	L 70-74
Jan. 17	Columbus *	L 53-59
Jan. 20	at USC Spartanburg * UNC Pembroke *	L 61-95
Jan. 24 Jan. 27	at Lander *	W 80-71 W 57-55
Jan. 31	at USC Aiken *	W 69-59
Feb. 3	Kennesaw State *	W 74-63
Feb. 7	Augusta *	L 72-74
Feb. 10	at Francis Marion *	L 57-65
Feb. 12	Georgia College *	W 75-65
Feb. 14	at Columbus *	L 62-88
Feb. 17	USC Spartanburg *	L 70-73 ot
Feb. 21	at UNC Pembroke *	L 81-82
Feb. 24	Lander *	W 69-60
	letic Conference Tmt	
Feb. 28	at Georgia College	L 60-76
1996-97	7 (14-13, 10-8 PB	C (T-5th))
Nov. 22	at Charlaston Southarn	I 44 67
Nov. 23 Nov. 25	at Charleston Southern Saint Leo	L 44-67 W 65-62
Nov. 25 Dec. 1	Saint Leo Barry	W 65-62 W 59-51
North Florida	· · · · · · · · · · · · · · · · · · ·	
Dec. 6	vs. Alabama-Huntsville	L 53-68
Dec. 7	vs. Brewton-Parker	W 75-57
Dec. 10	at Clayton State	L 67-76
Dec. 14	Presbyterian	W 58-54
Dec. 17	Clayton State	L 43-52
Jan. 2	at USC Aiken *	W 64-47
Jan. 4	Kennesaw State *	W 78-63
Jan. 8	Augusta State *	L 61-76
Jan. 11	at Francis Marion *	L 33-69
Jan. 13	Georgia C&SU *	L 54-72
Jan. 15	at Columbus State *	W 70-65
Jan. 18	USC Spartanburg *	L 63-72
Jan. 22	at UNC Pembroke *	W 80-72
Jan. 25 Jan. 29	Lander * USC Aiken *	W 54-46 L 51-79
Feb. 1	at Kennesaw State *	L 58-76
Feb. 6	at Augusta State *	L 61-63
Feb. 8	Francis Marion *	W 61-58
Feb. 10	at Georgia C&SU *	L 60-79
Feb. 12	Columbus State *	W 58-56
Feb. 15	at USC Spartanburg *	W 84-78
Feb. 19	UNC Pembroke *	W 78-62
Feb. 22	at Lander *	W 68-52
	letic Conference Tmt	1.54.60
Feb. 26	vs. Georgia C&SU	L 54-68
	(12-16, 5-11 PBC	(T-5th S))
	(12-16, 5-11 PBC at Presbyterian	(T-5th S)) L 55-69
1997-98		
<b>1997-98</b> Nov. 19	at Presbyterian	L 55-69
<b>1997-98</b> Nov. 19 Nov. 22 Nov. 24 Nov. 29	at Presbyterian at Savannah State	L 55-69 W 66-61
<b>1997-98</b> Nov. 19 Nov. 22 Nov. 24 Nov. 29 Nov. 30	at Presbyterian at Savannah State Barton at Lynn at Barry	L 55-69 W 66-61 L 60-65
<b>1997-98</b> Nov. 19 Nov. 22 Nov. 24 Nov. 29 Nov. 30 <i>Horton Home 6</i>	at Presbyterian at Savannah State Barton at Lynn at Barry Christmas Classic	L 55-69 W 66-61 L 60-65 W 74-56 L 40-82
<b>1997-98</b> Nov. 19 Nov. 22 Nov. 24 Nov. 29 Nov. 30 <b>Horton Home (</b> Dec. 5	at Presbyterian at Savannah State Barton at Lynn at Barry Christmas Classic vs. Georgia Southwestern	L 55-69 W 66-61 L 60-65 W 74-56 L 40-82 W 66-59
<b>1997-98</b> Nov. 19 Nov. 22 Nov. 24 Nov. 29 Nov. 30 <b>Horton Home (</b> Dec. 5 Dec. 6	at Presbyterian at Savannah State Barton at Lynn at Barry Christmas Classic vs. Georgia Southwestern vs. Piedmont	L 55-69 W 66-61 L 60-65 W 74-56 L 40-82 W 66-59 W 54-43
<b>1997-98</b> Nov. 19 Nov. 22 Nov. 24 Nov. 29 Nov. 30 <i>Horton Home O</i> <i>Dec. 5</i> <i>Dec. 6</i> Dec. 10	at Presbyterian at Savannah State Barton at Lynn at Barry <i>Christmas Classic</i> <i>vs. Georgia Southwestern</i> <i>vs. Piedmont</i> at Kennesaw State *	L 55-69 W 66-61 L 60-65 W 74-56 L 40-82 W 66-59 W 54-43 L 59-81
<b>1997-98</b> Nov. 19 Nov. 22 Nov. 29 Nov. 30 <i>Horton Home (</i> <i>Dec. 5</i> <i>Dec. 6</i> Dec. 10 Dec. 13	at Presbyterian at Savannah State Barton at Lynn at Barry Christmas Classic vs. Georgia Southwestern vs. Piedmont at Kennesaw State * Clayton C&SU *	L 55-69 W 66-61 L 60-65 W 74-56 L 40-82 W 66-59 W 54-43 L 59-81 W 58-49
<b>1997-98</b> Nov. 19 Nov. 22 Nov. 24 Nov. 29 Nov. 30 <i>Horton Home O</i> <i>Dec. 5</i> <i>Dec. 6</i> Dec. 10 Dec. 13 Dec. 15	at Presbyterian at Savannah State Barton at Lynn at Barry Christmas Classic vs. Georgia Southwestern vs. Piedmont at Kennesaw State * Clayton C&SU * Florida Tech	L 55-69 W 66-61 L 60-65 W 74-56 L 40-82 W 66-59 W 54-43 L 59-81 W 58-49 W 58-49 W 59-47
<b>1997-98</b> Nov. 19 Nov. 22 Nov. 24 Nov. 29 Nov. 30 <i>Horton Home O</i> <i>Dec. 5</i> <i>Dec. 6</i> Dec. 10 Dec. 13 Dec. 15 Dec. 17	at Presbyterian at Savannah State Barton at Lynn at Barry Christmas Classic vs. Georgia Southwestern vs. Piedmont at Kennesaw State * Clayton C&SU * Florida Tech Augusta State *	L 55-69 W 66-61 L 60-65 W 74-56 L 40-82 W 66-59 W 54-43 L 59-81 W 58-49 W 58-49 W 59-47 L 56-80
<b>1997-98</b> Nov. 19 Nov. 22 Nov. 24 Nov. 29 Nov. 30 <i>Horton Home O</i> <i>Dec. 5</i> <i>Dec. 6</i> Dec. 10 Dec. 13 Dec. 15	at Presbyterian at Savannah State Barton at Lynn at Barry Christmas Classic vs. Georgia Southwestern vs. Piedmont at Kennesaw State * Clayton C&SU * Florida Tech Augusta State * Davis & Elkins	L 55-69 W 66-61 L 60-65 W 74-56 L 40-82 W 66-59 W 54-43 L 59-81 W 58-49 W 58-49 W 59-47
<b>1997-98</b> Nov. 19 Nov. 22 Nov. 24 Nov. 29 Nov. 30 <i>Horton Home O</i> <i>Dec. 5</i> <i>Dec. 6</i> Dec. 10 Dec. 13 Dec. 15 Dec. 17 Dec. 30	at Presbyterian at Savannah State Barton at Lynn at Barry Christmas Classic vs. Georgia Southwestern vs. Piedmont at Kennesaw State * Clayton C&SU * Florida Tech Augusta State *	L 55-69 W 66-61 L 60-65 W 74-56 L 40-82 W 66-59 W 54-43 L 59-81 W 58-49 W 59-47 L 56-80 W 69-55 L 55-74
<b>1997-98</b> Nov. 19 Nov. 22 Nov. 24 Nov. 29 Nov. 30 <i>Horton Home (</i> <i>Dec.</i> 5 <i>Dec.</i> 6 Dec. 10 Dec. 13 Dec. 15 Dec. 17 Dec. 30 Jan. 3	at Presbyterian at Savannah State Barton at Lynn at Barry Christmas Classic vs. Georgia Southwestern vs. Piedmont at Kennesaw State * Clayton C&SU * Florida Tech Augusta State * Davis & Elkins Georgia C&SU *	L 55-69 W 66-61 L 60-65 W 74-56 L 40-82 W 66-59 W 54-43 L 59-81 W 59-81 W 59-47 L 56-80 W 69-55

at Augusta State *	L 79-83		
USC Spartanburg *	W 75-64		
at North Florida *	L 42-58		
Columbus State *	L 82-84		
Kennesaw State *	L 50-74		
at USC Aiken *	W 58-50		
at Clayton C&SU *	L 58-61		
Peach Belt Athletic Conference Tmt			
Lander	W 71-65		
Columbus State	L 71-81		
	USC Spartanburg * at North Florida * Columbus State * Kennesaw State * at USC Aiken * at Clayton C&SU * Iletic Conference Tmt Lander		

#### 1998-99 (13-15, 6-10 PBC (5th S))

North Florida Tip-Off Classic			
Nov. 14	vs. Florida Tech	L 78-80	
Nov. 15	vs. Florida Memorial	W 69-56	
Nov. 18	at Augusta State *	W 58-54	
Nov. 22	at Valdosta State	L 60-78	
Nov. 24	Morris College	W 59-56	
Nov. 28	at Belmont Abbey	L 58-79	
Dec. 3	Florida Tech	W 78-72	
Dec. 5	Savannah State	W 74-61	
Dec. 9	Kennesaw State *	L 52-76	
Dec. 12	at Clayton C&SU *	W 75-41	
Dec. 18	Quincy	W 71-62	
Dec. 19	Lenoir-Rhyne	L 57-60	
Jan. 2	at Georgia C&SU *	L 73-85	
Jan. 6	Francis Marion *	L 65-76	
Jan. 9	at Lander *	L 56-69	
Jan. 16	Columbus State *	L 78-85	
Jan. 20	at North Florida *	L 61-64	
Jan. 23	Georgia C&SU *	L 41-68	
Jan. 27	at UNC Pembroke *	L 67-71	
Jan. 30	Augusta State *	W 68-52	
Feb. 1	at USC Spartanburg *	W 59-44	
Feb. 3	North Florida *	W 51-50	
Feb. 6	at Columbus State *	L 59-96	
Feb. 10	at Kennesaw State *	L 39-60	
Feb. 13	USC Aiken *	W 103-61	
Feb. 17	Clayton C&SU *	W 84-62	
Peach Belt Athletic Conference Tmt			
Feb. 19	UNC Pembroke	W 69-60	
Feb. 21	Kennesaw State	L 75-78	

#### 1999-2000 (7-19, 4-12 PBC (T-5th S))

Lady Pirate/Chatham Orthopaedic TipOff Classic			
Nov. 19	Florida Memorial	W 86-53	
Nov. 20	Presbyterian	L 51-61	
Nov. 23	Valdosta State	W 58-56	
Mount Olive T	hanksgiving Classic (Mt. Olive,	N.C.)	
Nov. 26	vs. Fayetteville State	L 58-69	
Nov. 27	vs. Elizabeth City State	L 51-59	
Dec. 1	at Morris College	L 67-70	
Dec. 4	at Savannah State	L 58-64	
Dec. 11	at Kennesaw State *	L 57-70	
Eckerd College	Holiday Sunspree Classic		
Dec. 17	at Eckerd	W 74-57	
Dec. 18	vs. Rollins	L 66-89	
Dec. 30	Catawba	L 44-57	
Jan. 2	Georgia College & State *	L 78-82	
Jan. 5	at Francis Marion *	L 56-76	
Jan. 8	Lander *	L 58-62	
Jan. 15	at Columbus State *	L 56-75	
Jan. 19	North Florida *	L 68-77	
Jan. 22	at Georgia College & State *	L 64-69	
Jan. 26	UNC Pembroke *	W 64-63	
Jan. 29	Kennesaw State *	L 59-68	
Feb. 2	at North Florida *	L 54-60	
Feb. 5	Columbus State *	W 77-75	
Feb. 12	at USC Aiken *	L 76-87	
Feb. 16	at Clayton College & State *	L 76-78	
Feb. 19	USC Spartanburg *	W 53-45	
Feb. 23	at Augusta State *	L 59-62	
Feb. 26	Clayton College & State *	W 74-65	



AASU advanced to the PBC Championship game in 1994-95

L 38-52

L 77-93

W 56-48

# All-Time Results



#### 2000-01 (10-16, 5-11 PBC (5th S))

	(,	(		
Lady Pirate/Chatham Orthopaedic TipOff Classic				
Nov. 17	Mount Olive	W 81-68		
Nov. 18	Northern Michigan	L 64-80		
Catawba AllSport Classic				
Nov. 24	at Catawba	L 63-75		
Nov. 25	vs. Livingstone	L 48-66		
Nov. 29	at Spelman	W 79-61		
Dec. 6	Spelman	W 90-56		
Dec. 9	Kennesaw State *	L 54-78		
Dec. 12	Savannah State	W 78-64		
Dec. 15	Lenoir-Rhyne	L 56-69		
Dec. 30	Gardner-Webb	L 81-88		
Jan. 3	Francis Marion *	W 75-72 o		
Jan. 6	at Lander *	W 76-74		
Jan. 8	Nova Southeastern	W 84-71		
Jan. 13	Columbus State *	L 58-84		
Jan. 17	at North Florida *	L 69-71		
Jan. 20	at Georgia College & State *	L 64-75		
Jan. 24	at UNC Pembroke *	L 72-77		
Jan. 27	at Kennesaw State *	L 60-87		
Jan. 31	North Florida *	W 57-54		
Feb. 3	at Columbus State *	L 41-96		
Feb. 5	Georgia College & State *	L 67-83		
Feb. 10	USC Aiken *	L 60-61		
Feb. 14	Clayton College & State *	L 51-76		
Feb. 17	at USC Spartanburg *	W 73-58		
Feb. 21	Augusta State *	W 66-61		
Feb. 24	at Clayton College & State *	L 58-61		

#### 2001-02 (11-18, 7-12 PBC (6th S))

2001 AASU/Chatham Orthopaedics TipOff Classic			
Nov. 16	Fayetteville State	L 76-91	
Nov. 17	Ferris State	L 65-76	
Nov. 21	at Fort Valley State	L 47-53	
Nov. 24	at Nicholls State	L 51-62	
Nov. 28	at Francis Marion *	L 56-80	
Dec. 1	Lander *	W 57-52	
Dec. 4	Savannah State	W 69-48	
Dec. 10	at Savannah State	W 46-45	
Dec. 19	at Lenoir-Rhyne	L 62-76	
Jan. 5	USC Spartanburg *	W 66-52	
Jan. 7	at UNC Pembroke *	L 75-77 ot	
Jan. 9	USC Aiken *	L 61-74	
Jan. 12	Columbus State *	W 61-45	
Jan. 16	Francis Marion *	W 50-48	
Jan. 19	at USC Spartanburg *	L 54-67	
Jan. 23	GC&SU *	L 58-66	
Jan. 26	UNC Pembroke *	L 53-56	
Jan. 30	at Augusta State *	W 70-69	
Feb. 2	at Kennesaw State *	L 69-72	
Feb. 4	at Clayton State *	L 50-64	
Feb. 6	North Florida *	L 64-71	
Feb. 9	Clayton State *	W 65-53	
Feb. 13	at North Florida *	L 59-67	
Feb. 16	at Columbus State *	L 63-73	
Feb. 20	at GC&SU *	L 65-68	
Feb. 23	Kennesaw State *	W 75-68	
Peach Belt Conference Tournament (Columbus, Ga.)			
Feb. 26	vs. UNC Pembroke	W 82-73	
Feb. 28	vs. Kennesaw State	W 62-57	
Mar. 2	vs. GC&SU	L 64-72	









Memorial H e a L T H



Better Pizza.

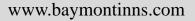
feel better.

# Worth Checking Into.

- Spacious, comfortable room, complete with coffeemaker, hair dryer and more
- Complimentary breakfast bar
- Guest voice mail and free local calls
- Pay-per-view movies and free cable TV
- Outdoor pool



Savannah • 8484 Abercorn Street I-95 Exit 94 to Hwy 204 E (912) 927-7660



The Lady Pirates were the first No. 6 seed to reach the PBC Semifinals

# 2002 Chatham Orthopaedics Christmas Classic



AASU/Chatham Orthopaedic Christmas Basketball Classic

# Friday, Dec. 20 and Saturday, Dec. 21 Alumni Arena at Armstrong Sports Center

Special thanks to the Chatham Orthopaedic Associates for sponsoring this exciting men's and women's basketball tournament !

# Men's Pairings

### Friday, December 21

UNC Pembroke vs. Lenoir-Rhyne, 4:00 p.m. AASU vs. Eckerd, 8:00 p.m.

# Saturday, December 22

UNC Pembroke vs. Eckerd, 4:00 p.m. AASU vs. Lenoir-Rhyne, 8:00 p.m.

**About The Field:** AASU, behind first-year head coach Jeff Burkhamer, looks to improve on last season's 13-15 record ... Eckerd College finished 21-7 last season and returns two double-digit scorers, center Cerwin Thompson and guard Sharrod McCree ... Lenoir-Rhyne finished 10-17 last season and played AASU to an exciting 58-57 overtime game at Alumni Arena on 12/22/01 .. UNC Pembroke tied for second in the PBC's North Division and also debuts a new head coach, Bryan Gamroth, in 2002-03.

# Women's Pairings

### Friday, December 21

Francis Marion vs. Fort Valley State, 2:00 p.m. AASU vs. Wingate, 6:00 p.m.

# Saturday, December 22

Francis Marion vs. Wingate, 2:00 p.m. AASU vs. Fort Valley State, 8:00 p.m.

**About The Field:** AASU is looking for their first-ever win against Fort Valley State (0-10) and has never faced Wingate ... Fort Valley State went 24-9 last season and will have to face former guard Anita Griffin, now a member of the Lady Pirates ... Wingate finished 15-11 last season and head coach Johnny Jacumin is 17 wins shy of 500 for his collegiate coaching career ... Francis Marion finished 16-11 last season and debuts former Patriot standout Valecia Tedder as head coach this season.



# Advertising/Webcasting

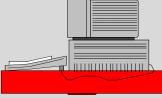


# Abercorn at I-95 (Exit 94) 961-0424

# 6 am to 10 pm Daily Meetings • Banquets • Parties • Catering

# Armstrong Atlantic State University Continues Webcasting For 2002-2003





The Armstrong Atlantic State athletic department will continue to bring home all of the exciting basketball action in 2002-2003 right to your computer as the Pirates will stream live audio and video of all 12 home games over the internet.

Fans will be able to catch all of the action from the official website of Armstrong Atlantic State University Athletics, www.athletics.armstrong.edu, and using the power of Windows Media Player.

Also, Pirate fans will be able to keep up with all of the in-game statistics during the games as well from the Pirates' website.

AASU debuts its internet broadcasting system in 2001-2002 with incredible success as every home men's and women's basketball games, plus the majority of the Pirates' baseball and softball games were available last season.

For more information about the AASU web broadcast, visit the AASU Athletics Web Site or contact Director of Sports Communications Chad Jackson at jacksoch@mail.armstrong.edu





Cingular Wireless is proud to be a sponsor of Armstrong Atlantic State Women's Basketball !

For all your wireless needs, contact:

Allison Yates Cingular Wireless 7426 Hodgson Memorial Drive Savannah, GA 31406

mobile office fax 912-398-1999 912-644-5435 912-398-1938

Cingular says, "GO PIRATES!!"



11750 Abercorn Street (912) 927-7720

# Proud to be the official hotel of Armstrong Atlantic Women's Basketball

Located in the busy Southside of Savannah, nestled away from all the traffic, surrounded by oak trees, crape myrtles, magnolia trees and azaleas. Adjacent to St. Joseph's Hospital and 1/4 mile from Armstrong Atlantic State University. One mile from Savannah Mall, four miles from Oglethorpe Mall and within walking distance of several restaurants. We pride ourselves in taking care of our guests!

#### ARCHITECTS, ENGINEERS & BUSINESS FRIENDS WORKING FOR THE FUTURE OF AASU Aiken, Aiken, Beauchamp & Sheetz Architects, Inc. Stewart W. Aiken President P.O. Box 52639 • Atlanta, Ga. 30355 2722 Piedmont Rd., N.E. • Atlanta, Ga. 30305 Fax 404-233-7396 CONSULTING ENGINEERS 404-233-4466 E Mail: genoffice @aabsarchitects.com 333 Commercial Drive, Savannah, GA 31406 Phone: 912-355-0235 • Fax: 912-355-7807 • jdulohery@dwginc.ccom saiken@aabsarchitects.com 406 Willow Avenue SSC Knoxville, TN 37915 P.O. Box 8122 124 Barnard Street, Rm. B110 Savannah, GA 31412 Savannah, GA 31401 865 546 8880 Phone (912) 234-8978 Fax (912) 234-5023 www.sscservicesolutions.com NATIONWIDE FACILITY SUPPORT Fax: 865-523-5560 B THE "Savannah's Leading Brick Supplier **BRICK** Boral Brick Cherokee Richtex Brick Pavers SON COMPANY, INC. Neil Dawson, AIA Locally Owned & Operated Blue Circle & Holman Morters Masonry Fireplace Supplies Foundation Materials ndawson@dwarch.com East **Bay Street** 964-9000 rgia 31401 ah. G Block 912.201.0111 912.201.0143 128 Prosperity Dr. "Competitive Prices & Superior Service" ww.dwarch.com Next Door To U.P.S SHREVE LAND CONSTRUCTION The General Contractor who brought you

PHASE 2 IN 2003

76 Apartments Room for 176 People





SHREVE LAND CONSTRUCTION - www.shreveland.com

### CONTRACTORS BUILDING FOR THE FUTURE OF AASU



### This Is Savannah

Historic Savannah, Georgia, is located on the Atlantic Coast, at the confluence of the Savannah River and the Atlantic Ocean. Throughout its history, there has been one adjective consistently used to describe Savannah: beautiful.


The reason? There's something about the unique beauty of Savannah that cannot be forgotten. Streets with canopies of mossladen trees are honored venues for scores of historic homes. The town squares that Savannah's founding father, James Oglethorpe, laid out as public meeting places are now treasured "pocket parks" located throughout the downtown area.

A renovated waterfront area serves as the hub for shopping and entertainment. Nearby sandy beaches draw streams of visitors with persistent cool breezes and the endless lure of the rolling sea. Finally, there's an indescribable - but readily

discernible - feeling in the air that pervades Savannah, a kind of "laid back" approach to the world, a "rootedness" that makes living or working in Savannah an experience second to none.

By way of affirmation, *Le Monde*, the leading French newspaper, called Savannah "the most beautiful city in North America."

Savannah has recently captured the imagination of a nation through its history and its appearance in several feature films, including "Glory," "Forrest Gump," "Something to Talk About," "Midnight In The Garden of Good and Evil" and the 2000 hit film "The Legend of Bagger Vance" starring Will Smith and Matt



Damon. Also, Savannah hosted the yachting events of the 1996 Summer Olympics. As a result, tourism has become one of the leading industries in the area.

Savannah hosts over six million tourists each year. Tourism impacts the Savannah area by over \$634 million. The city boasts over 7,000 rooms and more than 100 restaurants as folks have learned that Savannah is more than just a convenient rest stop on the interstate to Florida.

The climate of Savannah features warm, and sometimes hot, weather for most of the year. There are seven months in which the average temperature is 70 degrees or higher. The lowest average high is in January at 60.3 degrees.

The population in Savannah is roughly 130,000 and Chatham County is the fifth most populous county in the state of Georgia.

Savannah also sits centrally located to some of the southeast's finest beaches. Tybee Island, located less than 30 minutes from Armstrong Atlantic State's campus, offers six miles of unspoiled sands, tempting seafood and gracious accommodations. Resort areas such as Hilton Head, South Carolina, are less than one hour away and provide even more relaxing getaway options.

Whether it's the lure of historical settings, the friendliness of a southern community or the beautiful climate of southeast Georgia, Savannah is the place for you.




The Armstrong Atlantic State women's basketball team enjoys a walk on the beach at Tybee Island. Just minutes away from downtown Savannah, Tybee Island is a popular attraction for Savannah natives and tourists alike, adding to the six million visitors that experience the Coastal Empire area each year.



# Media Spot Chart







-	and the second second		the second second
Date	Day	Opponent	Time
Nov. 22-23	FriSat.	at FMU / Sleep Inn Classic (Florence, S.C.)	
Nov. 22	Fri.	vs. Pfeiffer	5:00 p.m.
Nov. 23	Sat.	vs. Anderson	2:00 p.m.
Dec. 4	Wed.	at Rollins	7:00 p.m.
<b>Dec. 7</b>	Sat.	Clayton College & State *	5:30 p.m.
Dec. 17	Tues.	at Shaw	7:00 p.m.
Dec. 20-21	FriSat.	2002 AASU/Chatham Orthopaedics Baske	tball Classic
Dec. 20	Fri.	Fort Valley State vs. Francis Marion	2:00 p.m.
		AASU vs. Wingate	6:00 p.m.
Dec. 21	Sat.	Wingate vs. Francis Marion	2:00 p.m.
		AASU vs. Fort Valley State	6:00 p.m.
<b>Dec. 30</b>	Mon.	Valdosta State	7:00 p.m.
Jan. 2	Thurs.	Francis Marion *	5:30 p.m.
Jan. 4	Sat.	at Lander *	5:30 p.m.
Jan. 8	Wed.	Spelman	6:00 p.m.
Jan. 11	Sat.	at USC Spartanburg *	2:00 p.m.
Jan. 13	Mon.	UNC Pembroke *	5:30 p.m.
Jan. 15	Wed.	at USC Aiken *	5:30 p.m.
Jan. 18	Sat.	at Columbus State *	1:00 p.m.
Jan. 22	Wed.	at Francis Marion *	5:30 p.m.
Jan. 25	Sat.	USC Spartanburg *	5:30 p.m.
Jan. 29	Wed.	at GC&SU *	5:30 p.m.
Feb. 1	Sat.	at UNC Pembroke *	5:30 p.m.
Feb. 5	Wed.	Augusta State *	5:30 p.m.
Feb. 8	Sat.	Kennesaw State *	2:00 p.m.
Feb. 12	Wed.	at North Florida *	5:30 p.m.
Feb. 15	Sat.	at Clayton College & State *	5:30 p.m.
Feb. 19	Wed.	North Florida *	5:30 p.m.
Feb. 22	Sat.	Columbus State *	5:30 p.m.
Feb. 26	Wed.	GC&SU *	5:30 p.m.
Mar. 1	Sat.	at Kennesaw State *	2:00 p.m.
Mar. 4-9	TuesSun.	PBC Tournament (Columbus, Ga.)	TBA

**Bold** denotes home game. \* - Peach Belt Conference game

All home games webcast live on the internet at: http://www.athletics.armstrong.edu.